



EMPL	
	ł
CINCINNATI BENGAL	S
One Bengals Drive, Cincinnati, Ohio 45204 (513) 621-3550	
FAX: (513) 621-3570	

DAY DATE **OPPONENT** TIME Aug. 1 Fri. at Indianapolis 7:30 P.M. Aug. 8 Fri. at Detroit 7:30 P.M. Aug. 16 Sat. **MINNESOTA** 7:30 P.M. Fri. Aug. 22 SEATTLE 7:30 P.M.

REGULAR SEASON

DAY	DATE	OPPONENT	TIME
Sun.	Aug. 31	ARIZONA	1:00 P.M.
Sun.	Sept. 7	at Baltimore	1:00 P.M.
Sun.	Sept. 14	- Bye Week -	
Sun.	Sept. 21	at Denver	4:00 P.M.
Sun.	Sept. 28	N.Y. JETS	4:00 P.M.
Sun.	Oct. 5	at Jacksonville	1:00 P.M.
Sun.	Oct. 12	at Tennessee	1:00 P.M.
Sun.	Oct. 19	PITTSBURGH	4:00 P.M.
Sun.	Oct. 26	at N.Y. Giants	1:00 P.M.
Sun.	Nov. 2	SAN DIEGO	1:00 P.M.
Sun.	Nov. 9	at Indianapolis	1:00 P.M.
Sun.	Nov. 16	at Pittsburgh	1:00 P.M.
Sun.	Nov. 23	JACKSONVILLE	4:00 P.M.
Sun.	Nov. 30	at Philadelphia	1:00 P.M.
Thu.	Dec. 4	TENNESSEE	8:00 P.M.
Sun.	Dec. 14	DALLAS .	1:00 P.M.
Sun.	Dec. 21	BALTIMORE	1:00 P.M.

HOME GAMES IN ORANGE All times listed are Eastern

BENGALS 1997 MEDIA GUIDE

TABLE OF CONTENTS

SECTION 1: GENERAL INFORMATION/STAFF	
Assistant Coach Biographies	
Brown, Mike	
Coslet. Bruce	
Front Office Staff Biographies	
Paul Brown Stadium	
Schedule, Bengals 1997 Insi	de Front Cover
Staff Directory	24.95
Staff Photos	
	11000000000 21
SECTION 2: THE PLAYERS Depth Chart	20
Draft Choice Biographies	149,160
Rookie Free Agent Biographies	161-166
Rosters	28-29
Rosters Veteran Player Biographies	31-147
SECTION 3: BENGALS '96 IN REVIEW	
Daily Log (Transactions)	100-101
Game-By-Game Team Statistics	191
Game Summaries	
NFL Standings	
Participation Chart	
Red Zone Report	
Statistics, Preseason	
Statistics, Regular Season	
SECTION 4: BENGALS HISTORY	
Alumni List	
Chronology	
Cincinnati Pro Football History	262
Coaching History Draft Choices 1968-97	233-239
Last Times	210-223
Longest Plays	
Offense/Defense Year-By-Year	246
100-Yard Club (100-Yard Rushing Games)	
Overtime Results	
Playoff Results	
Pro Bowl Players	
Results, All-Time Preseason Results, All-Time Regular Season and Postseason	204-205
Hesults, All-Time Hegular Season and Postseason	
Roster, All-Time Series Records vs. NFL	
Statistics, All-Time Individual	
Super Bowls XVI and XXIII	206-207
Superlative Individual Seasons	
Year-by-Year Final Statistics	264-292
Year-by-Year Leaders (Rushing, Passing, Receiving, etc.)	
SECTION 5: THE RECORD BOOK	
SECTION 5: THE RECORD BOOK Individual Records	294-304
Team Records	
SECTION 6: LEAGUE INFORMATION	
Preseason NFL Schedule, 1997 Regular Season NFL Schedule, 1997	
Statistics, 1996 NFL	
MISCELLANEOUS	
Attendance Data	6-204, 264-292
Broadcasting — Bengals Radio Network, Preseason TV	
Cinergy Field	ide Back Cover
Media Information	320
Ticket Information Ins	IDe Back Cover
The Cincinnati Bennals 1997 Media Guide was neenared by the	Rennals Public

The Cincinnati Bengals 1997 Media Guide was prepared by the Bengals Public Relations Department based on information through June 23, 1997. Copyright © 1997 by The Cincinnati Bengals. Editors: Jack Brennan and Patrick J. Combs. Typography, editing, research and layout: Jon Braude. Individual and team records compiled by Jim Blount, Research and statistical assistance provided by Elias Sports Bureau. The Sporting News and the Pro Football Hall of Fame. Players and coaches pholographs by Greg Rust. Additional photography by Mike Hoftbauer, Tony Tribble and Dennis Landwehr. Printing: The C.J. Krehbiel Company.

BENGALS DIRECTORY

– ADMINISTRATION –

President/General Manager Mike Brown Chairman of the Board Austin E. Knowitón Vice President John Sawyer Assistant General Manager/ Director of Player Personnel

Pete Brown General Counsel/ Corporate Secretary Katherine Blackburn

Assistant Secretary/Treasurer; Scouling/Player Personnel Paul Brown Administration Assistant Jan Sutton

— STADIUM DEVELOPMENT –

Director of Stadium Development Troy Blackburn Director of Community Affairs Jeff Berding Stadium Sales/Marketing Jennifer L. McNally

- FINANCE -

Comptroller Jay Reis Director of Finance Bill Scanlon

- PUBLIC RELATIONS -

Public Relations Director Jack Brennan Assistant Public Relations Director Patrick J, Combs Public Relations Assistant Inky Studiey

- MARKETING -

Director of Marketing Mike Hollbauer Assistant Director of Marketing/ Entertainment Director Dave Slyby Director of Group Sales/ Corporate Entertainment Michael Alford

- TICKET OFFICE -

Ticket Manager Paul Kelly Ticket Office Tim Kelly, JoAcn Meyer

- PLAYER PERSONNEL -Director of Pro/College Personnel

Jim Lippincolt Personnel Assistant Debbie LaRopco Scouts Kale Ane, Farl Biederman, Frank Smouse, Frank Uible

- TRAINING STAFF -

Trainer Paul Spaning Assistant Trainers Billy Brooks, Rob Recker

Teri Moratschek

- COACHING STAFF* -

Head Coach Bruce Coslel Defensive Coordinator/Asst. Head Coach. Dick LeBeau Offensive Coordinator Ken Anderson Running Backs Jim Anderson **Tight Ends** Bob Wylie Offensive Line Paul Alexander **Defensive Line** Tim Kremtie Linebackers Mark Duffner **Delensive Backs** Ray Horton Special Teams Al Roberts Offensive Staff Assistant John Garrett Defensive Staff Assistant Louie Cloff Strength and Conditioning Kim Wood. - SUPPORT STAFE -Team Physicians

Robert Heidt Jr., Walter Timperman,

Michael Wulch, Doug Logan **Community Liaison Rick Richardson** Publications Jon Braude Statistics/Records Don McMillan, Jim Blount Security Howard Whitson, Gene Pettyrohn Public Address Announcer Tom Kinder Cheerleader Coordinator Charlotte Jacol Who-Dey" Mascot Brent Claibonne Front Office Assistant Leo Slater Video Tony Long, Rob Ramby Equipment Hank "Tiny" Johnson, Denny Bross Photographer

Greg Bust

*CDACHING STAFF NOTE: Quinterbacks and wide receivers are concluded by more than one staff member, and thus do not fit under the job tille of any individual coach

-2-

BENGALS ADMINISTRATIVE STAFF



AUSTIN E. KNOWLTON

Chairman of the Board

GENERAL INFORMATION/STAFF

Austin E. Knowlton is Chairman of the Board of the Cincinnati Bengals, and has been a firm supporter since the franchise's inception. Knowlton, well-known builder and sports-

man, has been a founder, owner and director since the franchise began, and often can be found watching his team play at some of the farthest way stops on the NFL map, in addition to his regular attendance at games at Cinergy Field.

Knowlton's avid interest in sports has not been limited to the Bengals. During the glorious days of the '70s, he was the largest shareholder in the Cincinnati Reds. He is also a trustee of the Brown Jug Society, which runs the Triple Crown for standardbred pacing horses.

After receiving a degree in architecture and civil engineering from Ohlo State University, Knowlton joined his father's construction company and later assumed ownership of the construction business, operating it under the name of Knowlton Construction Company.

In 1995, the Board of Trustees of Ohio State University conferred upon Mr. Knowlton a Doctorate of Architecture.

During the expansion of the state college program, he designed, built and financed 54 college dormitories and other buildings for various colleges and universities in several states. He built the major portion of Ohio University and Bowling Green State University, and many college buildings at Ohio State University, Miami University, Capital University, Otterbein College and numerous other schools and universities.

His office is located in Dublin, Ohio, and he resides at Emerald Farms in Delaware County, Ohio.

CINCINNATI BENGALS OWNERS

Katherine Blackburn Michael Brown Nancy L. Brown Paul H. Brown Peter D. Brown Harriette R. Downey Robert Fite Virginia Fite Austin E. Knowlton Charles Lindberg Dr. & Mrs. Edison H. Miyawaki Louise Nippert John Sawyer William J. Williams

BOARD OF DIRECTORS

-3-

Katherine Blackburn Troy Blackburn Michael Brown Nancy L. Brown Paul H. Brown Peter D. Brown Robert Fite Virginia Fite Austin E. Knowlton Charles Lindberg John Lindberg John Sawyer Jack Schiff, Jr. **MIKE BROWN**



President & General Manager

Mike Brown is in daily charge of the Bengals franchise. He works closely with the team's coaches and administrative staff, leading the effort to keep the club thriving as a football-only, family-owned enterprise.

While maintaining his input on the operation of the team itself. Brown has been deeply involved throughout this decade in an effort to secure the franchise's future in Cincinnati. He helped form a broad coalition of Hamilton County interests to work for the March, 1996 passage of public funding for stadiums and downtown redevelopment. Voters approved by a margin of 61 to 39 percent, and after another 14 months of painstaking work, on May 29 of this year. Brown and county leaders signed a lease for the construction and team occupancy of Paul Brown Stadium, to be completed on the western Cincinnati riverfront in time for the 2000 NFL season.

A former Dartmouth quarterback, Brown was instrumental in bringing the NFL to Cincinnati. He worked with his father, football legend Paul Brown, to close the deal which brought Cincinnati a pro franchise for the 1968 season. Mike Brown's efforts with civic leaders also made a reality of construction plans for Riverfront Stadium (now Cinergy Field), which opened in 1970.

From the Bengals' inception until August of 1991, Brown was assistant general manager, supervising the team's day-to-day operations. He assumed the role of general manager after his father's death on Aug. 5, 1991. He played a major role in the building of the Bengals teams which reached the Super Bowl following the 1981 and 1988 seasons.

Since 1994, Brown has been a member of the NFL's Competition Committee, the primary body for analysis and consideration of rules changes. He also is a longtime member of the NFL Management Council's Executive Committee.

Mike and his wife, Nancy, have a daughter, Katherine Brown Blackburn, and a son, Paul H. Brown. Katie is the team's general counsel/corporate secretary, and Paul works with scouting and personnel as well as joining Katie on the team's Board of Directors.



JOHN SAWYER

Vice President

John Sawyer was one of the founders of the Bengals. He joined Paul Brown and Mike Brown in representing Cincinnati during the city's bid to gain the franchise, logging much hard work and travel. He played a part in the 1970 NFL-

AFL realignment plan, which created the Bengals' divisional home, the AFC Central.

He does not play a daily role in management of the Bengals, but has long been one of the Brown family's key advisors, and he rarely misses a game at home or on the road.

He is president of the J. Sawyer Company, a multi-faceted agricultural and real estate firm. He recently formed and is chairman of Sawyer Industries, Inc., a national company marketing Boomer's Heroes BBQ Sauce, raising money to help find a cure for Cystic Fibrosis.

Sawyer was a B-17 pilot in World War II, and was a pioneer in the aerial application of crop pesticides. In 1983, he was inducted into the Ohio Agricultural Hall of Fame.

John and his wife, Ruth, have been instrumental in the creation and development of The Ensemble Theatre of Cincinnati, and both serve on the board of directors. He is a past president of Easter Seals, and a member of the board of trustees of Children's Hospital. He's also active with Springer School, the Boy Scouts and the Episcopal Diocese of Southern Ohio.

Sawyer is a graduate of Princeton University, and is the son of the late Charles Sawyer, former U.S. Secretary of Commerce. John and Ruth live in Indian Hill, and have four daughters — Anne Wetherill, Elizabeth Selnick, Catherine Ryall and Mary Stephens. They enjoy 12 grandchildren — John Putnam, Meredilh, Daniel and Matthew Wetherill; William III and Anna Selnick; Nicholas, Christina, Jonathan and Patrick Ryall; and Robert IV and Charles Stephens.



PETE BROWN

Assistant General Manager; Director of Player Personnel

Pete Brown is the architect of the Bengals' annual draft of college players. He supervises the year-round effort to prepare for the team's

most important source of player talent.

Brown keeps tabs on the efforts of the Bengals' scouting staff from his Spinney Field office, and scouts players himself when time allows. In the 1980s, his draft selections led the team to two Super Bowls.

He added the role of assistant general manager in August, 1991. Brown is also among the club's owners, and is a member of the Board of Directors.

A graduate of Denison University, Brown is the son of football legend Paul Brown and the brother of Mike Brown, Bengals president and general manager.



KATHERINE BLACKBURN

General Counsel/ Corporate Secretary

Katle Blackburn joined the Bengals in October, 1991, following her graduation from the University of Cincinnati law school and a period

of practicing law with the Cincinnati firm of Taft, Stettinius and Hollister.

Her role in the management of club affairs has grown steadily, and that trend will continue in seasons to come. She played a key role in lease negotiations for the new Paul Brown Stadium, which were concluded May 29 of this year, and she oversees the complex assignment of maximizing the team's player acquisition opportunities under the NFL salary cap.

She personally handles many high-profile contract negotiations, and also supervises the team's radio and television networks.

Named in March of 1996 to the board of the United Way & Community Chest, she is active in events supporting the United Way and will serve on the board at least through 1999.

She is the daughter of Mike Brown, Bengals president and general manager. She received her bachelor's degree from Dartmouth.

Katie's husband. Troy, also has practiced law for the Talt firm, and in 1996, Troy joined the Bengals as Director of Stadium Development. The Blackburns have two daughters, Elizabeth, 4½, and Caroline, 2



PAUL H. BROWN

Assistant Secretary/Treasurer; Scouting/Player Personnel

Paul Brown enters his fifth full season in the Bengals' front office in 1997. His two primary responsibilities are evaluating college talent and

negotiating player contracts.

Brown works closely with Pete Brown in the team's scouting efforts in preparation for the NFL draft each April. He visits colleges to work out potential Bengal players, travels to numerous college games to survey football skill, and attends the NFL combine to assess future pro talent. He also handles contract negotiations with prominent free agents as well as draft choices.

Brown, a graduate of Purcell Marian HS in Cincinnati and Regis University in Denver, Colo., has been close to pro football his entire life. His father, Mike Brown, is currently the Bengals' president and general manager. His grandfather, Paul E. Brown, founded the Bengals in 1967 and doubled as the team's first head coach (1968-75) and its first general manager (1968-91).



TROY BLACKBURN

Director of Stadium Development

Troy Blackburn joined the Bengals in May of 1996 to coordinate planning and construction of the new football stadium approved in March of that year by Hamilton County voters.

Blackburn worked with architects to create plans for a cutting-edge NFL facility, then joined key Bengals advisors in lease negotiations with Hamilton County. That complex task was completed on May 29 of this year, when team president Mike Brown signed a lease committing the team to the new Paul Brown Stadium until the year 2026. Blackburn's next step is to oversee the actual construction, which is to be completed in time for the 2000 NFL season.

He also has played a lead role in negotiating the Bengals' transfer of their training camp to Georgetown (Ky.) College, beginning this season.

A Cincinnati native, Blackburn attended St. Xavier HS. He graduated from Duke University in 1989, and from the University of Cincinnati law school in 1992. From 1992 until joining the Bengals, he practiced law for the Cincinnati firm of Taft, Stettinius & Hollister.

Blackburn's wife, Katie, is the Bengals' general counsel and corporate secretary. The couple has two daughters, Elizabeth, 41/2, and Caroline, 2.

PERFECT IN CRUNCH TIME

Former Bengal Jim Breech never missed a field goal attempt in overtime. He provided the winning kick nine times in OT, more than any kicker in NFL history.

"In that type of situation (overtime), your adrenaline is pumping so much that you just want to make sure not to overkick the ball," Breech said. "The key is to be real deliberate on that first step to just gather everything together."

- 6 --

BENGALS COACHING STAFF



BRUCE COSLET

Head Coach

Bruce Coslet begins his first full season as head coach of the Bengals in 1997, fresh off a partial-season performance that could hardly have been more impressive.

With a 7-2 record under Coslet in 1996, the Bengals were more than just the turnaround story of the NFL season.

They were the comeback kids of the era. The Coslet mark reflects the best job by a head coach appointed during a regular season since 1970, when the league took its present form with the NFL-AFL merger.

Among 43 coaches appointed in-season since 1970, only Ron Meyer with the 1987 Colts had a winning percentage better than Coslet's. But Meyer's 1.000 percentage covered only three games (3-0).

Coslet finished his nine games with a .778 winning percentage, and his victory total of seven also ranks second among the 43 coaches in this category. Don Coryell posted eight wins with the 1978 Chargers, but Coryell lost four. His winning percentage (.667) was more than 100 points below Coslet's.

Most importantly, Coslet took over a 1-6 learn from Dave Shula on Oct. 21 and kept it alive for the playoffs into the 16th week of the 17-week season. By going 5-0 at Cinergy Field, Coslet began rebuilding the spirit of "The Jungle" at Bengals home games. Even with a 1-2 start at home before Coslet's appointment, the Bengals posted their best overall home record (6-2) since the Super Bowl season of 1988 (8-0).

Coslet got no break from the schedule. Five of his nine games were against clubs bound for the playoffs. He went 3-2 against those teams, and posted a 4-0 sweep of non-playoff foes.

In 1996, only Denver (8-1) and Carolina (8-1) did better than Cincinnati over the final nine games. And only Green Bay, New England and San Francisco matched Cincinnati's 7-2 mark. Among the six teams to close 7-2 or better, only Cincinnati did not make the playoffs.

"Bottom line, we didn't win enough games to make the playoffs, but at the end of the season, we were playing well enough to compete at that level," Coslet said. "I'm tremendously proud of the way our players responded, and emotionally, we have a little springboard for 1997. We now have confidence we will win.

"But in another sense, what we did last season won't mean a thing in '97 unless we continue to move forward. We'll have to work even harder, because we've made some people take notice."

Upon assuming the head coaching reins, Coslet personally challenged players to give a winning effort. He physically challenged them with post-practice conditioning drills. And suddenly, a team which had been blowing leads was playing its best football in the fourth quarter. The Bengals outscored opponents 108-45 in the final period in their nine games under Coslet, this after being outscored 63-31 in the fourth quarter of Games 1-7

"Even the physical part is mental," Coslet said of his approach to players. "Obviously, we couldn't make a huge difference in a player's physical condition in the space of a couple weeks. But if you make yourself do those gassers and grass drills after practice, when your body is telling you it doesn't want to, you'll believe you can make the effort in the fourth quarter on Sunday, even when you're fired."

(Bruce Coslet - cont'd)

Coslet is not a new arrival on the local scene. Though he was in New York as Jets head coach for four seasons before his appointment as Cincinnati's offensive coordinator, he has deep roots in the Bengals organization.

He played eight seasons (1969-76) as a Bengals tight end, catching 61 passes for 878 yards and nine touchdowns. He began his coaching career with the San Francisco 49ers in 1980, but moved the following year to the Bengals, where he would spend the next nine seasons.



He was special teams and tight ends coach from 1981-83, wide receivers coach in 1984-85, and added the tille of offensive coordinator from 1986-89. He was on the staffs of both Bengals AFC Championship teams (1981 and '88 seasons).

During his first term as offensive coordinator, the Bengals twice had the NFL's No. 1 offense (1986 and '88), twice led the league in rushing (1988–

89) and three times led the AFC in total offense (1986, '88 and '89).

As Jets head coach from 1990-93, Coslet oversaw an offense that finished in the NFL's top-10 two of his last three years. Posting a 26-39 record in New York, he led the 1991 Jets to the playoffs, which stands as their only post-season appearance of the last 10 years.

Coslet returned to the Bengals in 1994 as offensive coordinator, charged with rebuilding an attack which had fallen in 1993 to a franchiselow in overall punch. Two seasons later, the Bengals offense under Coslet stood as the NFL's most-improved unit.

The 1994 Bengals scored 89 more points than the '93 club, and the 1995 team topped the '94 total by another 73 points. The 162-point difference between the 1993 total (187 points) and the 1995 total (349) represented the biggest gain in the league during that period.

Also, Coslet's offense tied Chicago for the biggest climb (16 places) in the NFL's passing yardage rankings from 1993-95. Cincinnati ranked 27th in passing in '93, but moved up to 18th the following season and up again to 11th in 1995.

In 1996, the changes Coslet effected with the Bengals were evident in many ways beyond the bottom-line improvement in won-lost record. Among them:

 Over the season's last eight games, the Bengals had the league's No. 1 offense, with an average of 372.8 yards per outing.

 The team averaged 27.1 points per game under Coslet, almost nine more than the 18.3 mark of the first seven games.

 The offense averaged 361 total yards and 241 passing yards per game for the nine games under Coslet. For the first seven games, the corresponding figures were 282 (total) and 180 (passing).

 The offense converted 53.5% of its third-down opportunities under Coslet (61 of 114). The figure for the first seven games was 36.1% (44 of 122).

 The Bengals averaged three fewer penalties per game under Coslet (4.3 compared to 7.3), and a corresponding 20 fewer penalty yards per game (33.7 compared to 53.6).

"Bruce did a splendid job, better really than anyone could have expected," said Mike Brown, Bengals president and general manager

- 8 --

GENERAL INFORMATION/STAFF

"He's someone whose football knowledge I greatly respect, and he's one of us, a true Bengal. I look forward to him being our head coach for a long time to come."

On Dec. 15, 1996, Brown announced an agreement to extend Coslet's contract for four years, through the 2000 season. The contract automatically extends through 2001 if the Bengals make the playoffs in 1999 or 2000.

Coslet's birthdate is Aug. 5, 1946. He was a football standout at Joint High in his hometown of Oakdale, Calif., and he played in college from 1965-67 at the University of the Pacific.

Coslet is an avid golfer. He's a member of the Oakdale Sportsman

	Regular	Se	asc	n	
YEAR	TEAM	W	L	T	PCT.
1990	N.Y. Jets	6	10	0	.375
1991	N.Y. Jets	8	8	0	.500
1992	N.Y. Jets	4	12	0	.250
1993	N.Y. Jets	8	8	0	.500
1996	BENGALS	7	2	0	778
CAREE	R	33	40	0	.452
	Play	/off	s		
YEAR	TEAM	W	6	L	PCT.
1991	N.Y. Jets	0		1	.000

Hall of Fame, and also a member of the University of the Pacific Sports Hall of Fame.

Coslet's wife, Kathy, is a Cincinnati native. They have two children, son J.J., 22, and daughter Amy, 20. In 1996, J.J. was a member of Dartmouth College's undefeated lvy League champion football team.

PLAYING AND COACHING HISTORY — 1965-67: Tight end at University of the Pacific. 1969-76: Pro tight end, Bengals. 1980: Assistant coach (AC), San Francisco 49ers. 1981-85: AC, Bengals. 1986-89: Offensive coordinator, Bengals. 1990-93: Head coach, New York Jets. 1994-96: Offensive coordinator, Bengals. Oct. 21, 1996: Promoted to Bengals head coach.

REPEATED RALLIES

The Bengals came from behind in the second half in five of coach Bruce Coslet's seven victories in 1996. In three of the five wins, Cincinnati trailed in the fourth guarter as well.

Three of the five comeback victories took place at Cinergy Field, helping the Bengals post a 5-0 record at home after Coslet took over as head coach.

Oct. 27: Bengals trailed at home to Jacksonville 14-7 with 14:55 left in the fourth quarter; rallied to win 28-21. The Bengals took the lead for good at 21-14 on Ki-Jana Carter's 1-yard TD run with 6:10 remaining in the fourth guarter.

Nov. 3: Bengals trailed at Baltimore 21-10 at 14:18 of the tourth quarter; rallied to win 24-21. Doug Pelfrey's 34-yard field goal at the final gun broke a 21-21 tie.

Nov. 10: Bengals trailed at home to Pittsburgh 24–17 at 4:29 of the third quarter; rallied to win 34–24. The Bengals took the lead for good at 31–24 on Jeff Blake's 12-yard TD pass to Ki-Jana Carter with 6:39 remaining in the fourth period.

Dec. 8: Bengals trailed Baltimore 14-13 at 3:10 of the fourth quarter at Cinergy Field; rallied to win 21-14. Cincinnati overcame the one-point deficit on Jeft Blake's 1-yard TD pass to Tony McGee, followed by a two-point conversion run by Garrison Hearst.

Dec. 15: Bengals trailed at Houston 6-0 at 4:35 of the third quarter; rallied to win 21-13. Cincinnati went ahead to stay at 7-6 in the third period on Jeff Blake's 14-yard TD pass to James Hundon.

9 -



DICK LeBEAU

Assistant Head Coach/ Defensive Coordinator

The Bengals welcome the return of Dick LeBeau, an Ohio native who has played on an Ohio State national championship team, starred as an

All-Pro defensive back, coached the Bengals defense in a Super Bowl and later coached the Pittsburgh Steelers defense in another Super Bowl.

"He's basically going to be the head coach of the defense," head coach Bruce Coslet said in announcing LeBeau's hiring.

LeBeau spent the past five seasons with the Steelers, including 1995-96 as defensive coordinator. Employing a 3-4 alignment with an unpredictable zone blitz, he made the Steelers the NFL's third-ranked defense in their Super Bowl season of 1995 (285.1 yards allowed per game). Last season under LeBeau, Pittsburgh ranked second to eventual world champion Green Bay with 272.6 yards allowed per game, and the Steelers also ranked second in takeaways with 40.

"Il gives people fits," Coslet said of LeBeau's scheme. "It limits what you can do on offense. Il creates one-on-one matchups continuously, and if you can bring the right people, you can create havoc. We want to build the same type of aggressive, take-the-ball-away type defense."

LeBeau was closeted with his Bengals defensive staff by the end of January, outlining their duties in teaching the zone blitz concept.

"How far and how fast we go with it will be determined by how fast the players can assimilate the ideas," LeBeau said, just after taking the job. "It's not something we could go out and do tomorrow, but the learning aspect of it is doable,"

Free safety Bo Orlando, the Bengals' 1996 tackling leader, promised LeBeau will have a classroom full of motivated students.

"The first thing you think about Pittsburgh's defense is how much they blitz, how much they score and how many turnovers they cause," Orlando said. "Anyone would love to play under this system,"

LeBeau is in his 39th NFL season, and his 25th in NFL coaching.

Born Sept. 9, 1937, in London, Ohio, he played at Ohio State from 1956-58, closing his career on a national championship team. He went on to become a top NFL cornerback, playing 14 seasons (1959-72) for the Detroit Lions and being voted to three Pro Bowls.

He set an all-time durability record for cornerbacks by playing in 171 consecutive games for the Lions, and at the time of his retirement, his 62 interceptions ranked third in NFL history.

He began his NFL coaching career as special teams coach for Philadelphia from 1973-75, and coached defensive backs at Green Bay for four years before accepting the same position with the Bengals under Forrest Gregg in 1980. He was promoted to defensive coordinator in 1984, when Sam Wyche was hired as Bengals head coach, and his unit allowed an average of only 11 points per outing in three playoff games as the Bengals reached Super Bowl XXIII after the '88 season.

LeBeau left the Bengals after the 1991 season, in conjunction with the departure of Wyche.

Dick and his wife, Nancy, have a son, Brandon Grant, 18.

PLAYING AND COACHING HISTORY — 1956-58: Played ollensive and defensive back at Ohio State. 1959-72: Pro cornerback, Detroit Lions. 1973-75: Assistant coach (AC), Philadelphia Eagles. 1976-79: AC, Green Bay Packers. 1980-83: AC, Bengals. 1984-91: Defensive coordinator, Bengals. 1992-94: AC, Pittsburgh Steelers. 1995-96: Defensive coordinator, Pittsburgh Steelers. 1997: Joins Bengals as assistant head coach/defensive coordinator.



KEN ANDERSON

Offensive Coordinator

Ken Anderson's fifth year as a pro coach, all with the Bengals, will be his first full season in a coordinator's role. The former Bengals Pro Bowl quarterback was promoted from the position of

quarterbacks coach on Ocf. 21, 1996, when Bruce Coslet look over as Cincinnati head coach.

Anderson's increased input with the offense was a key ingredient as the Bengals railied for a 7-2 record under Coslet. The Bengals averaged 27.1 points per game over the final nine weeks, almost nine points more than the 18.3 mark of the first seven games. The offense's average yardage jumped from 282 to 361, and the average passing yardage went from 180 to 241.

In the key area of third-down plays, the Bengals' percentage of successful conversions took a leap from 36.1% prior to Anderson's appointment to 53.5% after it.

"Kenny did one heck of a job," said Coslet. "Our offensive numbers were way up after he took over, and he was calling most of our thirddown plays near the end of the year. He's well on his way to establishing himself as one of the best offensive coaches in the league, and he'll be taking a greater responsibility for play-calling (in 1997)."

As a player, Anderson had a career passing performance that dominates the Bengals record book. He leads the club in completions (2654), passing yards (32,838) and touchdown passes (197). His career computer passing rating of 81.9 ranks 12th in NFL history, and is the highest in Bengals history for players with 125 or more completions. He holds the NFL record for highest completion percentage in a season — 70.55 in 1982.

He won four NFL passing tilles, which is tied for second-most alltime behind Sammy Baugh, and was named four times to the Pro Bowl. He led the league three times in lowest interception percentage, which also is tied for second-most all-time behind Sammy Baugh.

Anderson joined the pro coaching ranks as Bengals quarterbacks coach in 1993, and in that role he helped Jeff Blake chip away at a few of his own Cincinnati marks. In 1995, Blake supplanted Anderson in the categories of most completions in a season (326) and most consecutive games with a TD pass (21).

"I like Kenny; he's helped me pay more attention to detail," says Blake, "Where he helps the most is with his experience. Any situation you might face as a quarterback, you know he's been there."

Anderson has played and coached only for the Bengals since completing his college career at Augustana (III.) in 1970. He was a thirdround draft pick from the small school, the 67th selection overall.

His 16 years of service as a player (1971-86) are the most in team history. Prior to joining the Bengals as a coach, he worked six years in Cincinnati as a sportscaster.

"Kenny is very cool, very calm, almost emotionless in his approach to the game, and I don't mean that in a negative way." says NBC analyst Cris Collinsworth, for years a favorite passing target of Anderson. "He's going to do very well with the Xs and Os of being a coordinator."

Anderson's birthdate is Feb. 15, 1949. He was born in Batavia, III. Ken has a son, Matt, 22, and two daughters, Megan, 18, and Molly, 14.

PLAYING AND COACHING HISTORY — 1967-70: Played quarterback at Augustana (III.). 1971-86: Pro quarterback, Bengals. 1993-96: Assistant coach, Bengals, Oct. 21, 1996: Named Bengals offensive coordinator.

11



PAUL ALEXANDER

Offensive Line

At age 37, Paul Alexander is a young veteran of the pro coaching ranks, entering his sixth season on an NFL staff and his third as an offensive line coach.

Alexander has always said his first love in football was coaching the offensive line, and that remains the case, even though the 1996 season was one to test a line coach's patience. Alexander lost two of his most solid players to injuries during training camp — Kevin Sargent for the entire season and Darrick Britz through the month of September. The progress of top draft pick Willie Anderson was slowed by a late signing and a preseason injury, and midway through the season, the Bengals lost veteran starting guard Scott Brumfield to a spinal cord concussion.

The upshot of the above was plenty of lineup shifts, and plenty of action for inexperienced players.

But Alexander kept plugging away, and by the time the Bengals hit their stride under head coach Bruce Coslet, the line was right in step. It paved the way for an average offensive output of 373 yards during the second half of the season, a well-balanced 128 rushing and 245 passing. Bengals QBs were sacked only seven times over the final five games. Willie Anderson, despite his delayed start, was named to NFL All-Rookie teams by *Football News* and *College & Pro Newsweekly*.

In 1995, Alexander's first year as Bengals line coach, his unit set a club record for lewest sacks allowed — 1.6 per game.

Alexander began his NFL coaching career in 1992 with the New York Jets, where he was instrumental in the development of tight end Johnny Mitchell, a rookie All-Pro in 1992. Alexander's first Bengals season was 1994, when he was named tight ends coach.

This will be Alexander's sixth season in the offensive system of Bruce Coslet, the Bengals' head coach who was the Jets' head coach when Alexander was in New York.

Alexander is a product of distinguished teachers. Before joining Coslet, he coached under Joe Paterno at Penn State and Bo Schembechler at Michigan. He also was offensive line coach at Central Michigan, a school whose head coach, Herb Deromedi, ranks with Paterno and Schembechler among the winningest coaches in NCAA Division I history.

Alexander's birthdate is Feb. 12, 1960. He's a native of Rochester, N.Y., where he attended Cardinal Mooney High School. He was an academic All-American at Cortland State (N.Y.) and holds a master's degree in physiology from Penn State. He and his wife, Kathy, have two daughters, Mary Beth, 6, and Carolyn, 1.

PLAYING AND COACHING HISTORY — 1979-81: Played offensive tackle at Cortland State. 1982-84: Assistant coach (AC), Penn State. 1985-86: AC, Michigan. 1987-91: AC, Central Michigan. 1992-93: AC, New York Jets. 1994-97; AC, Bengals.

TYING 'TIGER'

The 7-2 start posted by Bruce Coslet as Bengals head coach ties the best 9-game opening in Cincinnati coaching history. Bill "Tiger" Johnson started 7-2 in 1976 en route to a 10-4 finish. Johnson's first team went 9-2 before suffering a third loss.



JIM ANDERSON

Running Backs

The dean of Bengals position coaches in years of service, Jim Anderson enters his 14th Cincinnati season with a reputation for handling all types of running backs.

He quickly worked halfback Garrison Hearst into the Bengals' offense after the team acquired Hearst in late August, 1996, and Hearst was a boon for the rushing game as KI-Jana Carter worked to overcome rustiness from a 1995 season lost to a knee injury.

Hearst finished the season with 847 yards, the highest rushing lotal by a Bengal since 1992, and Carter continued to improve as the season went on. Carter was given the role of goal-line runner, and responded with 8 rushing touchdowns.

"Jim has served under three head coaches for us now, and it's clear he knows how to make things work," said Mike Brown, Bengals president and general manager. "He's a pleasure to be around, because his enthusiasm for the job is evident in everything he does."

Anderson's go-getter attitude led head coach Bruce Coslet to choose him as "drill sergeant" for the post-practice conditioning drills that seemed instrumental in making the Bengals a tougher fourthguarter team the second half of last season.

In six of nine seasons between 1986-94, Anderson's backs led the Bengals to finishes among the NFL's top ten teams in rushing yardage.

Anderson's troops won NFL rushing titles in 1988 and '89, and copped an AFC rushing championship in '86, From 1986-90, the Bengals finished 2-4-1-1-5 in league rushing.

James Brooks, Cincinnati's all-time leading rusher, blossomed under Anderson. Brooks and Anderson both came to the Bengals in 1984. Brooks set a Bengals record with 1,239 yards in 1989, and Harold Green, another Anderson pupil, had the runner-up total of 1,170 yards in 1992.

Anderson also oversaw the brief but spectacular career of Ickey Woods, which was derailed by a 1989 knee injury.

Only one position coach in Bengals history — former offensive line coach Jim McNally — has served more years on the Cincinnati staff. Anderson can tie McNally's mark of 15 years next season.

Anderson's birthdate is March 27, 1948. He was born in Harrisburg, Pa. He graduated from Cal Western with a degree in physical education, and holds a lifetime teaching certificate in California. Jim and his wife, Marcia, have a son, Derek, 22.

PLAYING AND COACHING HISTORY — 1967-70: Linebackerdefensive end at Cal Western (U.S. International) 1970-71: Assistant coach (AC), Cal Western. 1973: AC, Scottsdale (Ariz.) Community College. 1974-75: AC, Nevada-Las Vegas. 1976-80: AC, Southern Methodist. 1981-83: AC, Stanford. 1984-97: AC, Bengals.

TDs BY LAND

The Bengals had 14 rushing touchdowns last season, the best performance since 1990, when the AFC Central champs had 16. HB Ki-Jana Carter scored 8 of the 14, the most by a Bengal since Ickey Woods' club-record 15 in 1988.



SIGISMONDO CIOFFI

Defensive Staff Assistant

Sigismondo "Louie" Cioffi moves up to the role of defensive staff assistant at the NFL level in 1997, re-establishing his link with Bengals head coach Bruce Coslet. It's believed that at age 23 entering training camp, he is the

youngest full-time assistant coach in the NFL in 1997.

Cioffi (pronounced CHO-fee) will be charged with supervising the weekly breakdown of information regarding how to attack the upcoming opponent's offense. He also will work daily on the practice field with all facets of the defense.

Cioffi was a coaching assistant under Coslet with the New York Jets in 1993 and 1994, responsible for assembling play books and running video printers on game days.

He was wide receivers coach at C.W. Post from 1995-96. The '96 team employed a run-and-shoot offense and posted a 7-3 record en route to the ECAC Division II championship.

In addition to his on-field responsibilities at C.W. Post, Cioffi prepared computer game analyses and scouting reports. He did all the computer work at Post for the offense and defense.

Cioffi's birthdate is Sept. 21, 1973. His hometown is Greenlawn, N.Y. He graduated from the State University of New York at Stony Brook in 1995 with a degree in political science.

COACHING HISTORY — 1993-94: Coaching assistant, New York Jets. 1995-96: Assistant coach, C.W. Post, 1997: Joins Bengals.



MARK DUFFNER

Linebackers

Mark Duffner, 44, a college head coach for the past 11 seasons, makes his NFL debut in 1997 as Bengals linebackers coach.

Duffner was head coach the past five seasons at Maryland, compiling a 20-35 record, including 11-11 in his final two seasons, Maryland's best two-season record since 1984-85. From 1986-91, he led the most successful era in Holy Cross football history, posting a 60-5-1 record that included two 11-0 marks.

"I am just real pleased to get this guy," Bengals head coach Bruce Coslet said "He's a coach who has gotten a wealth of experience at a relatively young age. Bottom line, he's a winner."

Duffner also has Ohio ties. He was a graduate assistant under Woody Hayes at Ohio State from 1975-76. In 1977, he was named defensive coordinator at the University of Cincinnati, becoming at age 23 the youngest defensive coordinator in the Division I ranks. He was with the Bearcats through 1980 before moving to Holy Cross as defensive coordinator and recruiting coordinator.

At Maryland in 1995, Duffner oversaw the Terps' first national ranking in nine years when his team climbed as high as No. 17. His teams set more than 100 offensive school records, and his defensive units steadily improved to an eventual No. 26 national ranking in fewest yards allowed. He landed several nationally ranked recruiting classes, and improved Maryland's player graduation rate with three classes in a row in the national Top 20 (1994-96).

14 -

His term at Holy Cross was nothing short of remarkable. He took over a team which had been 4-6-1 in 1985, and immediately posted a 10-1 mark in '86. The Crusaders were 11-0 in 1987, and had their "down" year under Duffner with a 9-2 mark in '88. They went 30-2-1 in Duffner's final three seasons, posting marks of 10-1, 9-1-1, and 11-0.

Duffner was chosen for five national Coach of the Year honors at Holy Cross, won two Division I-AA national titles, and was chosen New England Coach of the Year five times.

At Ohio State, Dulfner got an early lesson in winning from the legendary Hayes. The Buckeyes went 21-3 during Duffner's two seasons as graduate assistant, playing in the Rose and Orange bowls.

A native of Annandale, Va., Duffner played college football as a defensive lineman at William & Mary, and was chosen All-Academic Southern Conference as a senior. He graduated with a degree in physical education, and was inducted into the William & Mary Hall of Fame in 1990. His birthdate is July 19, 1953. He and his wife, Kathy, have three children, Christina, 18, Carolyn, 16, and John, 13.

PLAYING AND COACHING HISTORY — 1971-74: Played defensive line at William & Mary. 1975-76: Graduate assistant coach, Ohio State. 1977-80: Defensive coordinator, University of Cincinnati, 1981-85: Defensive coordinator, Holy Cross. 1986-91: Head coach, Holy Cross, 1992-96: Head coach, Maryland, 1997: Joins Bengals.

JOHN GARRETT

Offensive Staff Assistant

John Garrett enters his third season as a full-time pro coach in 1997. He takes over the role of offensive staff assistant, and will supervise the weekly breakdown of information

regarding how to attack the upcoming opponent. On the field during practice, he'll work primarily with the wide receivers.

Garrett played a daily role in 1995 and 1996 in the resurgence of the Bengals passing game. He was offensive assistant/wide receivers in '95, and wide receivers coach last season. The Bengals moved up seven spots in the NFL passing yardage rankings in 1995, rising from 18th to 11th place, and last season the Cincinnati offense was No. 12 in passing yardage as Carl Pickens re-wrote the team's season receptions record for a third consecutive year.

Also last year, the Bengals had a third-straight season of 800-plus yards for WR Darnay Scott, and second-year David Dunn had the most productive season of any No. 3 wideout for the Bengals since 1983, gaining 509 yards on 32 catches.

Garrett has become known for his ability to break the game of football into small parts that make it easy for players to study and improve.

A former Bengals wide receiver with three years experience as a pro personnel assistant at Tampa Bay (1992-94), Garrett comes from a football background. His father, Jim, played pro football and coached in the NFL from 1970-84. Brother Jason has played the last four seasons as a quarterback with the Dallas Cowboys, and brother Judd played running back with Dallas and in the Canadian League, and is currently the offensive staff assistant for the New Orleans Saints.

John Garrett played in college at Columbia and Princeton, and is a Princeton graduate. He played for the Bengals in 1989 after signing as a free agent. In 1991, he was one of the top receivers for the San Antonio Riders of the World League, and he also was with the Bulfalo Bills in '91.



(John Garrett - cont'd)

In addition to his duties on the personnel staff at Tampa Bay, Garrett prepared for a coaching career by assisting with on-field coaching of wide receivers, assisting offensive coaches with game plans and assisting defensive coaches in the press box on game days.

Garrett's birthdate is March 2, 1965. He was born in Danville, Pa. He and his wife, Honor, have a son, John Morgan, 2, and a daughter, Honor, 1.

PLAYING AND COACHING HISTORY — 1983-85: Played wide receiver at Columbia. 1986-87: Played wide receiver at Princeton. 1989: Wide receiver, Bengals. 1991: Wide receiver, San Antonio Riders (WLAF) and Buffalo Bills. 1992-94: Pro personnel assistant, Tampa Bay Buccaneers. 1995-97: Assistant coach, Bengals.



RAY HORTON

Defensive Backs

Ray Horton signed with the Bengals as defensive backs coach on Jan. 28, 1997, bringing to five the number of former Bengals players on the coaching staff. The others are head

coach Bruce Coslet, offensive coordinator Ken Anderson, defensive line coach Tim Krumrie and offensive staff assistant John Garrett.

"As a former player, I think I have certain things I can bring to the lob," Horton said. "I understand the psyche of what players are going through, maybe more so than a coach who hasn't played in the NFL."

Horton is entering his fourth season in NFL coaching, having served the past three seasons as assistant defensive backs coach with the Washington Redskins.

"Ray's the perfect guy for us," said Bengals defensive coordinator Dick LeBeau, Horton's position coach during Horton's six seasons as a Bengals player. "He was like a coach on the field when he played. He played cornerback for us, and then was a safety for the Super Bowl team in Dallas. You can't beat a guy with the experience of having played both positions."

Horton played in two Super Bowls. He was on the 1988 Bengals learn that lost a close decision to San Francisco in Super Bowl XXIII, and was on the 1992 Dallas team that deteated Buffalo in Super Bowl XXVII. Horton left the Bengals as a free agent following the 1988 season, and his Dallas career spanned 1989-92. He was a Bengals starter at cornerback from 1984-85 and in '87, and a Dallas starter at free safety from 1989-91.

Horton's 14 interceptions as a Bengal place him 10th on Cincinnati's all-time list, and he had two returns for touchdowns. He had five interceptions with Dallas, two for TDs, and also had a fumble recovery for a touchdown with the Cowboys. In 1991, he became the first player in Cowboys history to score defensive TDs in back-to-back games, and during his term as a Dallas starter, he led the team in fumbles caused and recovered.

Born April 12, 1960, in Tacoma, Wash., Horton played at the Univ. of Washington, where he earned All Pac-10 honors. He was a secondround Bengals selection in the 1983 draft, the 53rd overall choice.

Ray and his wife, Leslie, have a daughter, Taylor, 9, and a son, Jarren, 5,

PLAYING AND COACHING HISTORY — 1979-82: Played DB at University of Washington. 1983-88: Defensive back, Bengals. 1989-92: Defensive back, Dallas Cowboys. 1994-96: Assistant coach, Washington Redskins. 1997: Joins Bengals.



Defensive Line

Tim Krumrie enters his third year in the coaching ranks and his second as a position coach, following a 12-year Bengals playing career during which his relentless work at nose

tackle made him one of the most admired players in club history. Krumrie made his coaching debut in 1995 as a defensive staff assistant, and was promoted in 1996 to defensive line coach.

Krumrie's intense and aggressive nature as a player has a way of rubbing off on his pupils, and the Bengals clearly saw an improvement last season in the toughness of their defensive line play. Cincinnati allowed only 102.7 rushing yards per game, 12th-best among the 30 teams, and the best in more than a decade by a Bengals club.

The last Cincinnati defense to do better was the 1983 team, which allowed 93.7 rushing yards per game. That was Krumrie's rookie season as a Bengals player.

Krumrie's primary individual project last season was defensive tackle Dan Wilkinson, a third-year pro whose image in some quarters was that of an underachiever. Wilkinson showed up for training camp in by far the best shape of his pro career and stayed in trim all season, with excellent results. He led the team in sacks (6.5) and the line in tackles (59). This season, Krumrie again faces a key challenge — switching Wilkinson from tackle to defensive end as the Bengals become a 3-4 defense under new coordinator Dick LeBeau.

Krumrie never missed a game during his Bengals playing career (excluding the 1987 players strike). He started 166 of his 193 games (including playoffs), and at one point had a streak of 160 starts in 161 games. He led the team in tackles five times — a most unusual feat for an interior lineman — and was selected as a starter for two Pro Bowls.

He suffered a severe leg fracture at the height of his career — during Super Bowl XXIII — but returned from the injury to start the opening game of the next season.

Summing up Krumrie's attitude, Bengals general manager Mike Brown once said:

"It wouldn't matter if you put Timmy out there with 10 nuns on his side. He'd still be playing just as hard, and be just as confident he was going to win."

It's an attitude Krumrie has taken into his coaching career.

Krumrie's birthdate is May 20, 1960. He was born in Menomonie, Wis., and grew up in Mondovi, Wis., where he attended Mondovi HS. He and his wife, Cheryl, have a daughter, Kelly, 13, and a son, Dexter, 8. Tim's hobbies include riding his Harley Davidson motorcycles and spending time at his home in Cody, Wyo.

PLAYING AND COACHING HISTORY — 1979-82: Played defensive tackle at Wisconsin. 1983-94: Pro defensive tackle, Bengals. 1995-97: Assistant coach, Bengals.

SEND 'EM HOME HAPPY

The Bengals have won their final game in Cinergy Field/ Riverfront Stadium in eight of the last nine seasons, and in 13 of the last 15.

Cincinnati's only home finale loss since 1987 was a 21-17 setback to Indianapolis on Dec. 27, 1992. The Bengals have won the other eight games by an aggregate score of 264-133.

17.



AL ROBERTS

Special Teams

A veteran of 10 years as an NFL special teams coach, Al Roberts returns to that role with the 1997 Bengals after spending the 1996 season as running backs and special teams

coach at the University of Washington. One of Roberts' NFL special teams assignments was from 1991-93.

with the New York Jets, when Bengals head coach Bruce Coslet was Jets head coach.

"Al is a no-nonsense, take-no-prisoners kind of guy," Coslet said. "I know how he works, and how he'll fit in here. He's my kind of guy."

During Roberts' term in New York, Jets special teams were known for their excellent kick coverage. New York led the NFL in kickoff coverage (15.4 avg. yards allowed) and was second in punt coverage (5.7) in 1991. In 1992, the kickoff coverage (16.7) and punt coverage (7.3) were both in the league's top five. And in '93, the punt coverage ranked fourth in the league at 6.0 yards.

Roberts was special feams coach for the Arizona Cardinals in 1994 and '95. Arizona's 1994 special feams performance included blocking a field goal attempt in three consecutive games, as well as the NFL's fifthbest punt coverage (6.8). In five of Arizona's eight wins in '94, Roberts' kickers provided the deciding points. In 1995, Arizona ranked sixth in the NFL in punt coverage at 7.5 yards per return.

The Washington Huskies earned a Holiday Bowl berth with Roberts on board last season, and it marked his seventh bowl trip in 11 seasons of college coaching. He coached on Washington teams which went to the Rose Bowl after the 1977, 1980 and 1981 seasons.

Roberts broke into the NFL in 1984-85 as running backs and special teams coach with the Houston Oilers. He was in the NFL again from 1988-90 as special teams coach at Philadelphia under Buddy Ryan. Coslet is the second NFL coach to ask Roberts back for an encore stint on his staff, as it was Ryan who brought Roberts to Arizona in 1994.

Born in Fresno, Calif., on Jan. 6, 1944, Roberts played high school football in Merced, Calif., and played in college at Washington (1964-65) and Puget Sound (1967-68). He holds a Bachelor of Arts degree from Puget Sound. He and his wife, Arvella, have two sons, Kali, 27, and Kyle, 22, and a daughter, Genesis, 21.

PLAYING AND COACHING HISTORY — 1964-65: Played at Univ. of Washington. 1967-68: Played at Univ. of Puget Sound. 1969-72: Assistant coach (AC), Mercer Island (Wash.) High School. 1973-76: Head coach, Garlield High School (Wash.). 1977-82: AC, Univ. of Washington. 1983-84: AC, L.A. Express (USFL). 1984-85: AC, Houston Oilers. 1986-87: AC, Purdue. 1988-90: AC, Philadelphia Eagles. 1991-93: AC, New York Jets. 1994-95: AC, Arizona Cardinals 1996: AC, Univ. of Washington. 1997: Joins Bengals.

DOING IT ALL

The 1996 contribution of Bengals CB Ashley Ambrose can't be measured only by his team-leading totals in interceptions (8) and defensive snaps played (1031).

The Pro Bowl starter also logged 182 snaps on special teams, 41% percent of the total. No other regular starter on offense or defense saw as much special teams duty.

- 18 —



KIM WOOD

Strength & Conditioning

Entering his 23rd season with the Bengals, Kim Wood is the dean of NFL strength and conditioning coaches. A hard-driving coach who still maintains an easy rapport with his

players, Wood has set up strength and conditioning programs for a number of NFL teams.

He is known nationwide for his outspoken pleas against the use of steroids in strength training. The Bengals' training program was aggressively steroid-free long before official sanctions against the drugs became a nationwide norm.

Wood has seen many of his athletes perform impressive feats in the weight room, but that's not his goal.

"We train very hard, but we're not training our people to be weight litters or power lifters," Wood says. "We always keep the perspective that we're working with these guys to be the best football players they can be."

An outstanding running back at the University of Wisconsin during his college days, Wood has also been connected with Hammer Strength corporation, a leading strength and training equipment manufacturer.

Wood's birthdate is July 12, 1945. His hometown is Barrington, III. He has four children: John, 17; twin daughters, Becky and Alyssa, 15; and Jacqueline, 13.

PLAYING AND COACHING HISTORY — 1965-68: Played running back at Wisconsin. 1975-97: Strength coach, Bengals.



BOB WYLIE

Tight Ends

Bob Wylie returns to the NFL in 1997 as Bengals tight ends coach, following a season of directing a much-improved offensive line performance at the University of Cincinnati.

Wylie spent the previous six seasons in the NFL, coaching tight ends for the New York Jets from 1990-91 and the offensive line for Tampa Bay from 1992-95. He was sought for the tight ends job by Bengals head coach Bruce Coslet, under whom Wylie coached during his two years with the Jets.

"Bob is a known quantity to me, and it's a pleasure to be working with him again," Coslet said. "He's going to fit in very well to the staff we've got assembled for 1997."

Wylie is entering his 24th year in the coaching profession, with the last 17 at the college or pro level. In his last pro stop, Tampa Bay's oftensive line helped produce three 1000-yard seasons by a back in four years, including consecutive seasons by Errict Rhett, who became one of only 12 backs to accomplish the feat in the NFL.

In 1996, the University of Cincinnati offensive line paved the way for the Bearcats to lead Conference USA in rushing with 181.4 yards per game, and four Cincinnati linemen were included in post-season allconference honors. Wylie had entered fall camp with only six linemen with any experience, and only three who had started.

Though last year marked Wylie's first official employment in the Cincinnati area, he has unofficial roots in the Bengals organization. For nine years (1981-89), he spent his summer vacation at Bengals training

19-

(Bob Wylie - cont'd)

camp in Wilmington, Ohio. It was an NFL internship of sorts for Wylie, then a college coach, as he learned football from the professional side by observing and assisting Jim McNally, the highly respected former Bengals offensive line coach.

A native of West Warwick, R.I., Wylie played three years of football at Colorado before transferring to Roger Williams (R.I.) College in 1972. He began his coaching career in 1980 as offensive line coach at Brown, moved to Holy Cross in 1983, and landed his tirst Ohio assignment as offensive coordinator at Ohio University in 1985. He left the Bobcats in 1988 to begin a two-year stint as offensive line coach at Colorado State.

Wylie holds a bachelor's degree in American Studies from Roger Williams, and a master's degree in economics from Rhode Island. He was a teacher and administrative director in the West Warwick, R.I., school system from 1973-80.

Wylie's birthdate is Feb. 16, 1951. He and his wife, Kay, have a daughter, Jennifer, 19.

PLAYING AND COACHING HISTORY — 1969-71: Played at the University of Colorado. 1980-82: AC (assistant coach), Brown. 1983-84: AC, Holy Cross. 1985-87: Offensive coordinator, Ohio U. 1988-89: AC, Colorado State. 1990-91: AC, New York Jets. 1992-95: AC, Tampa Bay Buccaneers. 1996: AC, University of Cincinnati. 1997: Joins Bengals.

CINERGY FIELD

Situated on a 48-acre site on the banks of the Ohio River, Cinergy Field has been the home of the Bengals since its opening in 1970. Formerly Riverfront Stadium, the facility was re-named Cinergy Field in September, 1996.

Seating capacity is 60,389 when the field is in full football configuration. Capacity for football during dual-use periods with baseball is 56,750.

The stadium has a new AstroTurt-8 playing surface, installed in the early spring of 1997. This is the fourth AstroTurf surface in the stadium's history. The first surface was used from 1970-78, the second surface from 1979-87, and the third from 1988-96.

Parking facilities on the immediate site will hold 4,500 automobiles. The stadium is surrounded by three parking decks — each a 12-acre area — and the third parking deck is covered by the plaza level, where most fans enter the stadium.

There are an estimated 20,000 parking spaces within a 12block radius of the stadium. Cinergy Field has been named in major studies as one of the nation's best for incoming and outgoing fraffic flow.

The stadium has a main scoreboard 20 feet high by 180 feet long, with 24,000 lamps. In 1987, a Sony JumboTron video board was added for fans' enjoyment.

The largest crowd ever at a sporting event in Cincinnati was the 60,284 who saw the Bengals and Cleveland Browns at Riverfront on Oct. 17, 1971.

The Bengals played their lirst two seasons, 1968 and 1969, at Nippert Stadium on the University of Cincinnati campus.

20 -

GENERAL INFORMATION/STAFF

TRAINING CAMP – GEORGETOWN COLLEGE

On Aug. 20, 1996, the Cincinnati Bengals and Georgelown (Ky.) College announced a seven-year agreement that moved the team's training camp to the central Kentucky college after 29 years at Wilmington (Ohio) College. On Oct. 1, construction began on a new state-of-the-art athletic complex at Georgetown that would provide the team with one of the best training camp facilities in the NFL.

The complex is built on 52 acres on the college's campus, 12 miles north of Lexington — about a one-hour drive south from downtown Cincinnati. It features the new Rawlings Stadium and Applebees Field, as well as two full-size practice fields, a conference center, resident quads and four executive guest houses. The complex joins the already existing tennis courts, soccer field and Robert N. Wilson baseball field.



An architect's rendering of the new Rawlings Stadium at Georgetown College.

Rawlings Stadium was designed to provide fans with a festival-like atmosphere, concessions, merchandise, interactive pavilion areas and promotional activities developed by corporate sponsors. For the team, it houses locker rooms and showers, weight and aerobic rooms, training facilities, a press box and guest booths. The stadium offers permanent bleachers for 5,000, but is built in a bowl shape that can accommodate seating for up to 20,000 fans. The facility also features an "autograph alley," where fans can take pictures and get player autographs at scheduled times during camp.

Applebees Field, the main football field inside the stadium, has the newest advancement in playing surfaces — SportGrass, a combination of both natural grass and synthetic materials. SportGrass consists of three levels of materials — a natural sand base, a middle level of loosely woven artificial turf and a layer of natural grass on top. The natural grass is able to root itself into and become embedded in the loose synthetic turf, making a surface which is safer and softer than artificial turf and easier to maintain than natural grass. At the time of its installation, Applebees Field was only the third football site in the country to feature this new surface, the other two being Rice Stadium at the University of Utah and Memorial Stadium in Baltimore.

The Bengals will use the new conference center as a dining hall and for classroom instruction. The apartment-style resident quads and the executive guest townhouses will board the team's players and staff.

"Georgetown College has a training facility that is as good, or even better, than any in the NFL," said Bengals president and general manager Mike Brown. "There isn't a team in the league that wouldn't like to have its training camp in a facility like this one."

TRAINING CAMP DATES: July 17 - August 16.

DIRECTIONS: To get to training camp at Georgetown College from Cincinnali, take 1-75 South approximately 70 miles to exit 126. Turn right off ramp onto U.S. 460 West. Go through four traffic lights; turn right at the lifth traffic light onto Lemons Mill (U.S. 1962 West). Go approximately one-half mile and look for the large Bengals sign and driveway to the complex on the right. TRAINING CAMP TELEPHONE: (502) 863-7088.

21

A NEW 'JUNGLE' IN CINCINNATI'S FUTURE

Pro football in Cincinnati will enter a new era at the start of the 2000 season, when the Bengals begin play at Paul Brown Stadium. The 67,000-seat riverfront facility has been designed to provide fans with the nation's premier venue for enjoying America's most popular sport.

Mike Brown, Bengals president and general manager, joined Hamilton County leaders on May 29 of this year in announcing a 30year lease agreement. The deal was the product of 14 months of painstaking work by both sides, accomplished since the March 1996 passage of a stadiums funding measure. County voters approved a halfcent sales tax increase by a stunning margin of 61-to-39 percent, with *The Cincinnati Enquirer* reporting that "support cut across all lines geographic, age, sex, race and income levels."

Paul Brown Stadium will feature a futuristic design with metal and textured fabric canopies to cover portions of the upper seating area, and will break new ground with its superior sight-lines from the seating areas. The Bengals and county officials worked with designing architects NBBJ Sports and Entertainment to design a stadium with approximately 70 percent of the seats along the sidelines. All seats will be curved toward the center of the field.

"We didn't want to just march down the path other cities did and do what everyone else did," said Bob Bedinghaus, Hamilton County Commission president. "We set out to design a state-of-the-art stadium, one that other cities will be copying in years to come, and I believe we've done that."

The stadium, however, also carries a crucial link to the past. In an era when many new stadiums and arenas carry corporate names in payment for naming rights fees, the new Cincinnati stadium will bear the name of the late Paul Brown, the pro football Hall of Famer who capped an already glorious career by bringing pro football to Cincinnati in 1968 as Bengals founder, general manager and head coach.

"With so many stadiums being named for enterprises that don't have anything to do with the game, we decided it was time to make a statement," said Mike Brown. "This honors the tradition of our game, and I remember how my father never made a speech or endorsed a product for money. He did that for a principle, and we stood up for a principle by having the stadium reflect his name and the tradition he represents."

Additional facts and figures on Paul Brown Stadium:

LOCATION: The stadium site is on the downtown Cincinnati riverfront, approximately five blocks west of the current Cinergy Field. It will be bordered by Pete Rose Way on the north, Mehring Way on the south, Elm Street on the east and Central Avenue on the west. The southern border of the stadium will be one block from the Ohio River, and will be connected to the riverfront with a public park.

CONSTRUCTION TIMETABLE: Site work is to begin in the fall of 1997, with actual construction commencing in early 1998. The stadium is scheduled to open with the start of the 2000 NFL season.

22

DIMENSIONS: The stadium site covers approximately 22 acres, and the stadium itself will reach a height of 11 stories.

SEATING CAPACITY: 66,965 seats — all with unobstructed views – on three levels, with 7,600 club seats and 104 private suites.

PLAYING SURFACE: Heated natural grass.

PRIVATE SUITES: Each of the 104 suites will offer premium parking, an exclusive entrance, specialized catering, personalized concierge service and elegant interior designs. Suites include 12 spacious fixed stadium seats, four elevated seats at a drink rail overlooking the field, and fully retractable windows.

CLUB SEATING: Club patrons will enjoy extra-wide, p a d d e d seats at the prime foot-



ball viewing level with in-seat food and beverage service, and will have access to Club Level Lounges featuring fine dining as well as stunning views of the downtown skyline or riverfront.

OTHER AMENITIES: The stadium also will feature extra-wide concourses for fan convenience, two scoreboards with video screens, a state-of-the-art distributed sound system, ultra-convenient restroom access for men and women, and concession service ranging from traditional stadium fare to a wide range of new food options.

OFFICES/PRACTICE FACILITY: All Bengals offices will be located inside the stadium, and a practice facility, including three fullsize fields, will be constructed immediately west of the stadium.

PAUL BROWN

Paul Brown Stadium will honor not only the founder and first coach of the Bengals, but a man who was one of the great innovators in pro football history.

"Whether they know it or not, nearly everyone in football has been affected by Paul Brown," former NFL Commissioner Pete



Rozelle said in 1991. "His wealth of ideas changed the game."

Elected in 1967 to the Pro Football Hall of Fame, Brown also was founder and first coach of the Cleveland Browns, whom he guided to seven league championships in their first 12 seasons. He posted a .660 winning percentage over 25 years of pro

coaching (222-112-9, including playoffs). Earlier in his career, he created an Ohio dynasty at Massillon High School and coached Ohio State to a national championship (1942).

Brown pioneered coaching as a year-round profession, invented the draw play, introduced the use of face masks on helmets, initiated film study and classroom instruction of players, and was the first coach to call plays from the sidelines. He also broke the color barrier in modern American pro sports, as his Cleveland team featured black stars Marion Motley and Bill Willis in 1946, a year before Jackie Robinson's debut in major league baseball.

Born in Norwalk, Ohio, and reared in Massillon, Brown was Bengals coach and general manager from 1968-75. He stepped down as coach following an 11-3 season in 1975, and continued in the GM's role until his death at age 82 on Aug. 5, 1991.

23

BENGALS ADMINISTRATIVE STAFF



BILL CONNELLY Business Manager



JACK BRENNAN Public Relations Director



PATRICK J. COMBS Assistant Public Relations Director



JAY REIS Comptroller



BILL SCANLON Director of Finance



JIM LIPPINCOTT Director of Pro/College Personnel



JEFF BERDING Director of Community Affairs



JENNIFER L. McNALLY Stadium Sales/ Marketing



MIKE HOFFBAUER Director of Marketing



DAVE SLYBY Assistant Director of Marketing/ Entertainment Director



MICHAEL ALFORD Director of Group Sales/Corporate Entertainment

- 24 -



PAUL KELLY Ticket Manager

GENERAL INFORMATION/STAFF



RICK RICHARDSON Community Liaison



PAUL SPARLING Trainer



BILLY BROOKS Assistant Trainer



ROB RECKER Assistant Trainer



TOM GRAY Equipment Manager



AL DAVIS Video Director



TRAVIS BRAMMER Assistant Video Director



JAN SUTTON Administration Assistant



DEBBIE LaROCCO Personnel Assistant



JoANN MEYER Ticket Office



TIM KELLY Ticket Office

- 25 -



TERI MORATSCHEK Receptionist



SANDY SCHICK Coaching Staff Assistant



TERRI STEWART Business Assistant



INKY STUDLEY Public Relations Assistant



KALE ANE Scout



EARL BIEDERMAN Scout



FRANK SMOUSE Scout



FRANK UIBLE Scout



HOWARD WHITSON Security



GENE PETTYJOHN Security



P.A. Announcer



CHARLOTTE JACOBS Cheerleader Coordinator

- 26 -



LEO SLATER Front Office Assistant

SECTION 2

GALS•GINCIN

RF

ITA

INNATI

NNATI

GALS

BENGALS

ICINNATI

INCINNA

SOCINCINI

THE PLAYERS

BENGALS VETERAN ROSTER

(As of June 23, 1997)

NO		нт	WT	BIRTH		COLLEGE	HOW ACC
33	AMBROSE, ASHLEY, CE ANDERSON, WILLIE	5-10	185	9/17/70	6	COLLEGE Miss. Valley St. Auburn Rutgers Colorado Illinois East Carolina Cincinnati West Virginia Oregon State Utah Brigham Young Penn State Penn State Penn State Alabama Dhio State Army South Carolina	UFA(Ind)'96
71	ANDERSON, WILLIE	6-5	335	7/11/75	2	Auburn	D1'96
89	BATTAGLIA, MARCO TH	6-3	250	1/25/73	2	Rulaers	D2'96
21	BIENIEMY, ERIC	5-7	205	8/15/69	7	Colorado	UFA(SD)'95
56	BLACKMAN, KEN	6-6		11/8/72	. 5	Illinois	D3'96
8	BLAKE, JEFF DE	6-0	205	12/4/70	6	East Carolina	WLIAIST'9
38	BORGELLA, JOCELYN CE	5.10	191	9/26/71	1	Cincinnali	EA'O
74	BRAHAM, RICH	6-4	202	11/6/70	1	Wheel Virginia	M/(Aria)'O
65	DRADAW, NOT	6-3	295	11/0/70		Nest Virginia	UEA(Con)O
	BRILZ, DARRICK			2/19/09	11	Diedou 21916	UFA(368) 9
	BROWN, ANTHONY T/C		315	11/6/72	3	Utan	GFAS
	BRUMFIELD, SCOTT (325	8/19/70	- 5	Brigham Young	FAG
32	CARTER, KI-JANA HE		222	9/12/73	3	Penn State	D19
55	COLLINS, ANDRE LE	3 6-1	234	5/4/68	8	Penn State	FA'9
92	COPELAND, JOHN DI	E (j-3	280	9/20/70	5	Alabama	D1'9;
29	COTHRAN, JEFF	3 6-1	249	6/28/71	4	Ohio State	D3'9
58	DAVIS, JOEL	6-5	310	4/6/73	11	Army	CFA'9
51	DIXON, GERALD LE	6-3	250	6/20/69	6	South Carolina Fresno State Maryland Baylor Ohio State	UFA(Balt)'9
	DUNN DAVID	6.3	220	6/10/72	3	Fresno State	05.9
7	ESIASON, BOOMER OF	6-5	224	4/17/61	14	Maryland	FA'9
50	FRANCIS, JAMES LI	3 6-5	257	R/A/69	Q	Baulor	019
11	CDALLAN SCOTTLE	5.0	223	2/28/60	5	Ohio Stato	(EA/Adion)'O
52	GRAHAM, SCOTTLE FE GUTJERREZ, BROCK	0 0 9	304	0/20/03	2	Unio State Central Michiga Portland State Brigham Young Penn State UKansas Tennessee State UCLA Oklahoma State	DI AUVIIIII O
	GUITCHNEZ, DHUUK	0-3	304		4	Gentral Mitchiga	G GENS
34	HILL JEFF W	6-0	192	9/24/72	3	Purdue	GPA9
35	HUNDON, JAMESWI	8 6-1	173	4/9/71	1	Portland State	CFA9
1	HILL JEFF WF HUNDON, JAMES WF JOHNSON, LEE P/F	6-2	200	11/27/61	13	Brigham Young	W(Cle)'8
90	JOHNSON, TIM DE/N	6-3	286	1/29/65	11	Penn State L	JFA(Wash)'9
50	JONES, ROD	6-4	320	1/11/74	2	Kansas	D7'9
24	JONES, ROGER	5-9	177	4/22/69	7	Tennessee State	W(TB)9
33	JORDAN, KEVIN WI	6-2	195		2	UCLA	W(Ariz)'9
94	LANGFORD, JEVON DI		276	2/16/74	2	UCLA Oklahoma Stale Miami (Ohio) Pittsburgh Michigan Perin State Boston College Colorado State Virginia West Virginia Kentucky Tennessee Georgia Eastern Washini	D4'9
	McCULLOUGH, DELAND HE	3 5-11	202	19/1/72	2	Miami (Ohia)	CEA'9
56	McDONALD, RICARDO _ LI	3 6-2		11/8/60	Ē	Pittshurch	D4'9
32		E 6-3		1/0/0/	5	Michigan	02'0'
44	McGEE, TONY T MILNE, BRIAN	3 6-3	254	1/7/72	5	Boon Clata	W/India
	MILINE, DRIAN	0.0	2,04	10/1/13	2	Feini Suite	W(IIIU) 3
33	MORABITO, TIM N		290	10/12/73	2	Boston Conege	GFA 9
31	MYERS, GREG		202	9/30/72	2	Colorado State	175.9
52	NEAL, RANDY			12/29/72	1	Virginia	FA'9
26	ORLANDO BO FS	5 5-10	185	4/3/66	8	West Virginia	UFA(SD)'9
9	PELFREY, DOUG		185	9/25/70	5	Kentucky	D8'9
31	PICKENS, CARL WI	3 6-2	206	3/23/70	6	Tennessee	D2'9
37	SADOWSKI, TROY	6-5	252	12/8/65	8	Georgia	UFA(Jets)'9-
77	SARGENT, KEVIN	6-6	295	3/31/69	6	Eastern Washing	ton CFA'9
23	SAWYER, COREY CI		177			Florida State San Diego State Alabama Louisiana Tech	D4'9
36	SCOTT, DARNAY WI		180			San Dienn State	D2'9
35	SHADE, SAM	5 6-1	201			Alahama	04'9
70	CNAITE ADTIE DEMI	F 6-4	292			Higualina	W/CEVO
	SMITH, ARTIE DE/N SPENCER, JIMMY OI	5-9			2	LUUISIdiid leci)	W(SF) 9
22			0.00	3/29/69	0	Florida San Diego State	UFA(NU) 9
79	STALLINGS, RAMONDO DI	E 6-7	580	11/21/71	4	San Diego State	D79
57	SUTTER, EDDIE LI	3 6-3	239	10/3/69	- 5	Northwestern	UFA(Balt)'9
58	TOVAR, STEVE LI	3 6-3	244	4/25/70	5	Ohio State	D3'9
59	TRUITT, GREG	5 6-0	235	12/8/65	4	Penn State	FA'9
53	TUMUTLY, TOM	3 6-3	247	2/11/73	2	Pittsburgh	D6'9
51	TUTEN, MELVIN	6-6	315	11/11/71	3	Syracuse	D3'9
t7	TWYNER, GUNNARD WI	3 5-10	165	7/14/73	1	Western Illinnis	CEA'9
57	VON DELHOFFEN KIMO N	F 6-4	305	1/30/71	đ	Roise State	D6'9
27	WALKER BRACEY C	5.0	200	10/28/70	1	North Carolina	WIKCIO
53	WALTED INF	5 0-U	200	6/10/20/70	10	Toyan Tosh	n(no) 8
00	SIALINGS, RAMONDUDI SUTTER, EDDIE	1 1-7	230	11/10/03	13	Reves lecti	UEA/ IntelVa
4	WILFIELW, ERIK	5 0-3	-217	11/19/65	9	uregon State	UFA(Jets) 9
99	THE PROPERTY PARTY IN THE PROPERTY AND ADDRESS OF ADDRESS ADDRE						and the second sec

- 28 -

CFA — College Free Agent D — Dratt FA — Veteran Free Agent (Released) T — Trade UFA — Unrestricted Free Agent W — Wayers

BENGALS ROOKIE ROSTER

(As of June 23, 1997)							
NO	NAME P	os	HT	WT	BIRTH	COLLEGE	HOW
88	BUSH, STEVE	TE	6-3	258	7/4/74	Arizona State	CFA
36	CARR, WILLIAM	NT	6-0	314	1/13/75	Michigan	Di
18	COTTRELL, DANA	LB	6-3	234	1/11/74	Syracuse	CEA
86	CURTIS, CANUTE	LB	6-2	256	8/4/74	West Virginia	DE
18	DANIELS, DAMON	WR	6-0	185	12/13/74	Delaware State	CF/
28	DILLON, COREY	HB	6-1	220	10/24/75	Washington	Dá
5	DOUTHARD, TY	HB	6-1	214	5/27/73	Illinois	CEA
7	GRANVILLE, BILLY	LB	6-3	252	3/11/74	Duke	CF/
3	GROOVER, CHAD	. T	6-5	310	5/23/74	Appalachian State	CF/
9	JENKINS, MIKE		6-3	191	8/25/74	Hampton	CF4
5	KRESSER, ERIC		6-2	223	2/6/73	Marshall	CF4
0	LOTT, ANTHONE	CB	5-9	194	7/22/74	Florida	CFA
14	MACK, TREMAIN	SS	6-0	193	11/21/74	Miami (Fla.)	D4
6	MEDLEY, DARRELL	FB	6-2	237	1/3/74	Virginia	CFA
0	MESSAM, WAYNE	WR	6-4	206	8/7/74	Florida State	CFA
4	PAYNE, ROD	. C	6-4	295	6/14/74	Michigan	D3
7	PURVIS, ANDRE	NT	6-4	304	7/14/73	North Carolina	Df
6	SIMON, GEROY		6-0	183	9/11/75	Maryland	CFA
9	TERRY, TIM		6-3	248		Temple	CF/
6	WILKINS, KENNY		6-3	215	4/11/73	Colorado	CFA
11	WILSON, REINARD		6-2	251	12/12/73	Florida State	D1
12	WRIGHT, LAWRENCE		6-1	211	9/6/73	Florida	CEA

CFA — College Free Agent; D — Draft

TRAINING CAMP NUMERICAL ROSTER

(As of June 23, 1997)

4	Erik Wilhelm	56	Ricardo McDonald	18
7	Boomer Esiason QB	57	Eddie Sutter	
8	Jeff BlakeQB	58	Steve Tovar	
9	Doug Pelfrey K	59	Greg Truitt	
11	Lee Johnson P/K	60	Rod Jones	
15	Eric Kresser OB	61	Melvin Tuten	
16	Geroy Simon WR	62	Brock Gutierrez	C
17	Gunnard Twyner WR	63	Joe Walter	
18	Damon Daniels WR	64	Rod Payne	C
19	Mike Jenkins	65	Darrick Brilz	C
20	Wayne Messam WR	66	Ken Blackman	
21	Eric Bieniemy	67	Kimo von Delholfen	
22	Jimmy Spencer CB	68	Joel Davis	
23	Corey Sawyer CB	70	Artie Smith	
24	Roger Jones	71	Willie Anderson	
26	Bo Orlando FS	72	Scott Brumfield	
27	Bracey Walker SS	73	Chad Groover	
28	Corey Dillon HB	74	Rich Braham	
29	Jeff Cothran	75	Anthony Brown	
30	Anthone Lott	77	Kevin Sargent	
31	Greg Myers FS	79	Ramondo Stallings	
32	Ki-Jana Carter HB	80	David Dunn	
33	Ashley Ambrose CB	81	Carl Pickens	
34	Tremain Mack	82	Tony McGee	TE
35	Sam Shade SS	83	Kevin Jordan	WR
36	Kenny Wilkins FS	84	Jeff Hill	
38	Jocelyn Borgella CB	85	James Hundon	WR
40	Deland McCullough	86	Darnay Scott	
41	Scottie Graham FB	87	Troy Sadowski	
42	Lawrence Wright	88	Steve Bush	
44	Brian Milne FB	89	Marco Battaglia	
45	Ty Douthard	90	Tim Johnson	DE/NT
46	Darrell Medley FB	91	Reinard Wilson	LB
47	Billy Granville LB	92	John Copeland	DE
48	Dana Cottrell LB	93	Tim Morabito	
49	Tim Terry LB	94	Jevon Langford	DE
50	James Francis LB	96	William Carr	NT
51	Gerald Dixon LB	97	Andre Purvis	NT
52	Randy Neal LB	98	Canute Curtis	
53	Tom Tumulty LB	.99	Dan Wilkinson	DE
55	Andre Collins LB			

THE PLAYERS

- 29 -

BENGALS DEPTH CHART

(As of June 23, 1997)

OFFENSE -

WR	81-Carl Pickens		83 - Kevin Jordan 19 - <u>Mike Jenkins</u>
LT	77 - Kevin Sargent	61 - Melvin Tuten	20 - Wayne Messam
	74 - Rich Braham	60 - Rod Jones	68 - Joel Davis
	65 - Darrick Brilz	64 - Rod Payne	62 - Brock Gutierrez
RG	66 - Ken Blackman	72 - Scott Brumfield	73 - Chad Groover
RT	71 - Willie Anderson	63 - Joe Walter	75 - Anthony Brown
TE	82 - Tony McGee	89 - Marco Battaglia	87 - Troy Sadowski
			88 - Steve Bush
WR	86 - Darnay Scott	85 - James Hundon	84 - Jeff Hill
			17 - Gunnard Twyner
			16 - Geroy Simon
2.2	S DEFENSE		18 - Damon Daniels
QB	8 - Jeff Blake	7 - Boomer Esiason	
	The last of the second		15 - Eric Kresser
HB	32 - Ki-Jana Carter	21 - Eric Bieniemy	40 - Deland McCullough
			28 - Corey Dillon
	10		45 - Ty Douthard
FB	44 - Brian Milne	29 - Jeff Colhran	41 - Scottle Graham
			46 - Darrell Medley

- DEFENSE -

LE	92 - John Copeland	90 - Tim Johnson	79 - Ramondo Stallings
NT	67 - Kimo von Oelhotten	93 - Tim Morabito	97 - Andre Purvis
			96 - William Carr
RE	99 - Dan Wilkinson	94 - Jevon Langford	70 - Artie Smith
LOLB	50 - James Francis	51 - Gerald Dixon	49 - Tim Terry
LILB	58 - Steve Tovar	53 - Tom Tumulty	57 - Eddie Sutter
			48 - Dana Cottrell
RILB	56 - Ricardo McDonald	55 - Andre Collins*	47 - Billy Granville
ROLB	91 - Reinard Wilson	98 - Canute Curtis	52 - Randy Neal
LCB	33 - Ashley Ambrose	24 - Roger Jones	38 - Jocelyn Borgella
RCB	22 - Jimmy Spencer	23 - Corey Sawyer	30 - Anthone Lott
SS	34 - Tremain Mack	27 - Bracey Walker	35 - Sam Shade
			42 - Lawrence Wright
FS	26 - Bo Orlando	31 - Greg Myers	36 - Kenny Wilkins
		and the second second	

- SPECIALISTS -

P K	11 - Lee Johnson 9 - Doug Pelfrey	9 - Doug Peltrey 11 - Lee Johnson	
H	11 - Lee Johnson	4 - Erik Wilhelm	7 - Boomer Esiason
KO	11 - Lee Johnson	9 - Doug Pelfrey	
KR	34 - <u>Tremain Mack</u>	80 - David Dunn	85 - James Hundon 23 - Corey Sawyer 84 - Jeff Hill
PR	31 - Greg Myers	80 - David Dunn	34 - Tremain Mack 81 - Carl Pickens
KC PC	59 - Greg Truitt 59 - Greg Truitt	87 - Troy Sadowski 87 - Troy Sadowski	and a set of second se

Rookies & first-year players underlined "Unsigned at press time

VETERAN PLAYER BIOGRAPHIES



ASHLEY AMBROSE - CB

THE PLAYERS

Ht: 5-10 Wt: 185 College: Mississippi Valley State 6th year in NFL

1996 Games-Starts: 16-16 Career Games-Starts: 72-28 Acquired: UFA (Ind.) '96 Birthdate: 9/17/70

Ambrose returns for second Bengals season after proving himself the top prize among Cincinnati's 1996 crop of unrestricted free agents Earned a CB spot alongside Dallas' Deion Sanders on the '96 edition of prestigious Associated Press All-Pro team ... Also named an AFC starter for Pro Bowl, and had Pro Bowl-record 54-yard interception return for TD against Carolina's Kerry Collins to help spark AFC comeback victory ... Led Bengals with 8 interceptions, one short of the NFL lead and one short of Ken Riley's team record ... Sparked Bengals to a teamrecord and NFL-leading 34 interceptions on the season ... Contract status as of 6/23/97: In second season of a three-year deal.

COACH DICK LeBEAU SAYS: "As well as Ashley played last year, I think we'll still see some noticeable improvement. Last year was a breakthrough year for him, getting named to the Pro Bowl and playing well in the games. When a player gets into that environment and really sees for himself, 'Hey, I can play with anybody in this league,' there's a lift in confidence that can take his play up another notch."

1996 PARTICIPATION: Started every game, and led the team in total snaps played with 1229 ... Played 1031 snaps from scrimmage, most on the defense and third-most on the team behind OL Rich Braham and QB Jeff Blake ... Missed only 16 defensive snaps ... Played 182 special teams snaps, 41% of total and most special teams snaps of any regular starter ... Played in every game for third straight NFL season.

1996 HIGHLIGHTS: First Bengal since Anthony Munoz in 1990 to make the Associated Press All-Pro team ... Also named AFC Defensive Back of the Year by fellow players on NFL Players Association ballot (Mackey Award) ... Had most interceptions by a Cincinnali player since David Fulcher recorded 8 in 1989 ... Finished second on team in passes defensed (20), one behind CB Jimmy Spencer ... Made presence felt immediately, starring in season opener at St. Louis with an interception. a forced fumble, 4 passes defensed and 2 tackles (1 solo) ... In Game 2, Sept. 8 at San Diego, had 2 interceptions and 5 tackles (4 solo) Had 5 tackles and a pass defensed Sept. 29 vs. Denver ... Stopped Steeler scoring drive Oct. 13 at Pittsburgh with end-zone interception just before halftime ..., Set up game's first TD Oct. 20 at San Francisco with first-quarter interception at 49ers 29-yard line ... Helped key Bengals' comeback win Nov. 3 at Baltimore with end-zone interception in fourth quarter (Bengals overcame 21-3 halftime deficit to win 24-21, biggest road comeback in club history) Had an interception, 7 solo tackles and 3 passes defensed in Nov. 10 victory vs. Pittsburgh ... Scored TD on 31-yard interception return Nov. 17 at Bulfalo, cutting in front of WR Quinn Early on a sideline pattern ... Had 4 passes defensed and 2 solo tackles in Nov. 24 victory vs. Atlanta.

COACH RAY HORTON SAYS: "Ashley took his game to a new level last year, and we'll rely on him to keep it there. We see him as a dominant player who can change the outcome of a game."

- 31 -

(Ashley Ambrose - cont'd)

PREVIOUS SEASONS — 1992: Dratted by Colts in 2nd round (29th overall) ... Signed Aug. 11 ... Opened NFL career as a starter in Sept. 6 victory vs. Cleveland ... Also started Sept. 13 at Houston, but suffered fractured right ankle in that game ... Returned in reserve role Nov. 1 at San Diego, after missing five games ... Finished season with 8 tackles and 4 passes defensed. **1993:** Saw action in 14 games for Colts, and started Games 4 and 6-10 ... Had career-high 44 tackles and 5 passes defensed for the season, and had career-best game in tackles with 10 (9 solo) on Nov. 7 at Washington, **1994:** Played all 16 games for first time in career ... Started Games 1-3 at LCB and Game 8 at RCB

AMBROSE ON AMBROSE: "Making the Pro Bowl was a great feeling, and then to play well in the game was the icing on the cake. I like to set high goals, and mine is still the same — to be the best defensive back ever to play the game. But like it is with any honor, you've got to fell yourself not to be satisfied, to keep on working hard as ever."

COLLEGE: Four-year letterman at Mississippi Valley, with 17 INT for 300 yards, 40 passes defensed and 110 tackles ... Also had 7 kick returns for TDs (4 on punts, 3 on kickoffs), tying NCAA Division I-AA record ... Career averages of 28.9 yards on KOR and 17.8 yards on punt returns His 3 punt returns for TDs as a senior led nation.

PERSONAL: Hometown is New Orleans, where he attended Alcee Fortier HS ... Lettered in track as well as football ... Married (wife Monica) ... Off-season residence is Houston, Texas ... Hobbies include reading and playing video games ... Industrial technology major at MVSU ... Full name is Ashley Avery Ambrose.

	ASHL	EY AMI	BROSE	'S STA	TISTICS	3	
		In	tercept	tions			
YEAR	TEAM	G-S	NO	YDS	AVG	LG	TD
1992	Indianapolis	10-2	0	0		-	0
1993	Indianapolis	14-6	Ø	0	-	-	0
1994	Indianapolis	16-4	2	50	25.0	42	0
1995	Indianapolis	16-0	3	12	4.0	7	0
1996	Cincinnati	16-16	8	63	7.9	31	1
CARE	ER	72-28	13	125	9.6	42	1
			Defen	se			
				S	ACKS-		FR-
YEAR	TEAM	TKL	AST	TOT	YDS	FF	YDS
1992	Indianapolis	6	2	8	0-0	0	0-0
1993	Indianapolis	36	8	44	0-0	0	0-0
1994	Indianapolis	23	6	29	0-0	0	0-0
1995	Indianapolis	9	9	18	0-D	1	0-0

- 32 -

11

36

156

0-0

0-0

÷.

2

0-0

0-0

46

120

1996

CAREER

Cincinnati

YEAR	TEAM	TDs	Scoring TD-Int.Rt.	TD-FR.Rt.	s	PTS
1996	Cincinnati	1	1	0	0	6
CAREE	R	1	1	0	0	6

MISCELLANEOUS STATISTICS: Passes Defensed (52) — 1992 (4), 1993 (5), 1994 (14), 1995 (9), 1996 (20). Kickoff Returns No.-Yds. (8-126) — 1992 (8-126). Special Teams Tkl.-Ast.-Tot. (10-6-16) — 1992 (1-1-2), 1993 (0-1-1), 1994 (1-2-3), 1995 (1-1-2), 1996 (7-1-8) Special Teams Misc. — 1994 (1 FR for 0 yards).

					SACKS-	INT-			FR
OPPONENT	TKL	AST	TFL*	TOT	YDS	YDS	PD	FF	YDS
at St. Louis		1	D	2	0-0	1-0	4	1	(J-f
at San Diego		1	0	5	0-0	2.4	t	0	0-0
New Orleans:		0	0	-2	0-0	0-0	1	0	0-0
Denver		0	0	5	0-0	Ũ-0	I	0	CI-E
Houston		1	0	2	0-0	0.0	2	0	0-0
at Pittsburgh	1	0	0		0-0	1.0	1	0	0-0
at San Francisco	4	0	0	4	0-0	1-0	0	D	0-0
Jacksonville	2	10	0	2	0-0	0-0	0	.0	0-0
at Battimore	1	- 3	0	-2	0.0	1-28	1	0	0-0
Pittsburgh		D	0	7	0-0	1-0	-3	0	0-0
al Bullalo		2	0	7	0-0	1-31	0	0	0-0
Atlanta		0	D	2	0.0	0.0	4	0	0-0
at Jacksonville		1	0	2	0-0	0-0	0	0	0-0
Baltimore		1	0	3	0-0	0.0	1	0	0-0
at Houston		3	Ū	7	0-0	0-0	1	0	0-0
Indianapolis	4	0	0	4	0-0	0-0	D	D	0-0
TOTALS	46	11	0	57	0-0	8-63	20	1	0-0


THE PLAYERS

NOTE: Tackles for loss (TFL) count as solo tackles (TKL) in career statistics

— POSTSEASON — Defense

YEAR					SACKS-		IN1-		
	TEAM	G-S	TKL	AST	TOT	YDS	YDS	FF	FB
1995	Indianapolis	3-3	8	5	13	0-0	1-2	0	0
CAREE	R	3-3	8	5	13	0-0	1-2	0	0

MISCELLANEOUS POSTSEASON STATISTICS: Passes Defensed (8) — 1995 (8).



Bengals top pick from '96 draft brings rare combination of size, strength and agility to the offensive line ... Unlimited potential for allrookie selection who has just celebrated his 22nd birthday as '97 training camp begins ... Missed most of '96 preseason due to contract negotiations and an injury, but made up learning gap by mid-October and took over starting LT job for final 10 games Suffered expected rookie inconsistency, but was excellent as a run blocker and promising in pass protection ... Showed good instincts and ability to correct mistakes ... Enters '97 camp as starting RT due to run-blocking prowess ... Contract status as of 6/23/97: In second season of live-year deal.

COACH PAUL ALEXANDER SAYS: "Willie came on strong after a slow start and wound up with a terrific rookie season. He was a solid pass blocker, and showed us that he's already one of the best runblockers in the NFL. It's going to be exciting to work with him through his first full training camp."

(Willie Anderson - cont'd)

1996 PARTICIPATION: Missed first three weeks of training camp, signing Aug. 5 ... Played in Aug. 10 preseason game at Arizona, but suffered right knee and ankle sprain and missed final two preseason games ... Played in reserve role in Games 1-6 of regular season and started Games 7-16, ... Played 619 of a possible 622 offensive snaps in Games 7-15, but missed second half of Game 16 with knee bruise.

1996 HIGHLIGHTS: Named to NFL All-Rookie teams by Football News and by College & Pro Football Newsweekly ... Led the team in coaches ratings with 24 "pancake" blocks, though he played only the fifth-most snaps among offensive linemen ... Credited by coaches with 4 pancakes and overall dominant run blocking in first NFL start. Oct. 20 at San Francisco Had 4 pancakes Nov. 3 at Baltimore; cited by coaches for improved pass protection, and threw key block on Ki-Jana Carter 1-yard TD run that began biggest road comeback in Bengals history (from 21-3 deficit to 24-21 win) ... Buried Pittsburgh safety Randy Fuller in open field to key Eric Bieniemy's 33-yard TD run Nov. 10 vs. Pittsburgh, longest run of Bengals' season ... Excellent overall performance against Pittsburgh's Chad Brown and Bill Johnson in Nov. 10 win Playing with the flu, had most consistent game to date in offense's 41-point effort Nov. 24 vs. Atlanta ... Consistent again Dec. 1 at Jacksonville, with fine play against pass rushers Clyde Simmons and Tony Brackens ... Had 4 pancakes Dec. 8 vs. Baltimore and second straight game without a missed assignment ... Had 2 pancakes Dec. 22. vs. Indianapolis before knee bruise forced him out of game ... Played 70 snaps on special teams, second-most to Melvin Tuten among offensive linemen.

COLLEGE: Helped lead Auburn to 20-1-1 record in 1994 and '95 and to first 5000-vard offensive season in school history (5049 in '95)

... Entered draft after junior season ... Marked himself as a top prospect with an outstanding sophomore season performance against Florida star DE Kevin Carter, who was No. 6 overall pick in the following spring's draft ... Second-team All-American selection by Associated Press as a junior, when he was credited with 76 knockdown blocks Cited for only 20 missed assignments in 1356 snaps over final two seasons . Started as true freshman in 1993.

PERSONAL: Hometown is Whistler, Ala. Played at Vigor HS In Mobile, Ala., where he was an All-America first-team selection by *Parade Magazine* and *USA Today*... Marketing education major at Auburn Wears biggest shoe size (19-EEE) in Bengals history... Full name is Willie Aaron Anderson.

WILLIE ANDERSON'S STATISTICS

GAMES-STARTS (16-10): 1996 (16-10).

43 IN A ROW

The Bengals' longest sellout streak of regular and postseason games at Cinergy Field/Riverfront Stadium is 43. The sellout streak began with the opening game against Phoenix in 1988, the season the Bengals won the American Football Conference championship and met the San Francisco 49ers in Super Bowl XXIII. The final game of the streak was the home finale against Indianapolis in 1992.

34 -



MARCO BATTAGLIA – TE

Ht: 6-3 Wt: 250 College: Rutgers 2nd year in NFL

1996 Games-Starts: 16-0 Career Games-Starts: 16-0 Acquired: D2 '96 (39th overall) Birthdate: 1/25/73

Instinctive receiver with good speed and excellent cutting ability Played every game as a rookie, and aims for bigger role in Bengals passing attack in second pro season ... Spent '96 in backup role to Tony McGee, and as H-Back in two-tight end formations ... Ranked 9th on team with 203 special teams snaps ... Highest drafted player in Rutgers history ... Contract status as of 6/23/97: In second season of a threeyear deal.

COACH BOB WYLIE SAYS: "This guy was a highly productive player in a big-time college league, and we're anxious to see what he looks like with a full NFL season under his belt. He learned a lot last year, did a lot on special teams, and now he'll have a chance to make a bigger mark with the offense."

1996: Had 2 catches for 24 yards Sept. 8 at San Diego, including season-long 17-yarder on which he withstood jarring tackle by Rodney Harrison ... Had one catch in six other games: at St. Louis (5 yards), vs. New Orleans (9), at San Francisco (12), vs. Jacksonville (7), at Baltimore (13) and vs. Atlanta (9) ... Season high in offensive snaps was 36 in victory Nov. 10 vs. Pittsburgh ... Coaches rated Oct. 20 at San Francisco as his top blocking effort ... In coaches' special teams evaluations, tied for third on team in "key blocks" with 3 ... Tied for 9th in special teams tackles with 8 (7 solo) ... Recovered fumble at Falcons' 13-yard line in victory Nov. 24 vs. Atlanta, covering muffed punt by Eric Metcall ... Sidelined during game Nov. 29 vs. Denver with rib cage strain, but returned to play the following week.

COLLEGE: Finished Rutgers career as school's all-time receptions leader (171), and ranked second in receiving yards (2221) and TDs (16) ... Earned widespread first-team All-America honors as a senior, when he also was named Big East Offensive Player of the Year ... Set Rutgers season records as a senior with 69 catches and 894 yards, and both those marks led the nation for tight ends ... Had memorable game on network TV as a senior vs. Penn State, with 13 catches for 184 yards, including TD catches of 17, 35 and 4 yards ... Named Rutgers MVP as a junior, when his 58 catches led the Big East.

PERSONAL: Hometown is Queens, N.Y., where he earned All-State honors while playing for St. Francis HS as a safety, linebacker and wide receiver ... Sociology major at Rulgers,

Receiving											
YEAR	TEAM	G-S	NO	YDS	AVG	LG	TD				
1996	Cincinnati	16-0	8	79	9.9	17	0				

Special Teams Tkl.-Ast.-Tot. (7-1-8) — 1996 (7-1-8). Special Teams Misc. — 1996 (1 FR for 0 yards). THE PLAYERS



ERIC BIENIEMY – HB

Ht: 5-7 Wt: 205 College: Colorado 7th year in NFL

1996 Games-Starts: 16-0 Career Games-Starts: 94-1 Acquired: UFA (SD) '95 Birthdate: 8/15/69

Arguably the premier team player on Bengals roster, Bieniemy enjoyed a second straight productive Cincinnati season in '96 as a runner, receiver, special teams captain and overall leader ... Led the team in rushing average, led the RB corps in receiving, and led special teams in snaps played ... Made the most of his opportunities as a third-down back, often gaining key first downs in crucial situations ... Excellent blocker on blitz protection ... Contract status as of 6/23/97: In second season of a three-year deal.

COACH JIM ANDERSON SAYS: "Eric is a rough-and-ready guy, ready to do whatever you need, no matter what phase of the game you're talking about. The highlight, which he really showed last year, is his ability to pick up crucial yards on third down to keep a drive alive. He can do that as a runner or a receiver."

1996 PARTICIPATION: Played every game for the fourth straight season Playing time was limited in final three games as he played with a cast to protect a fractured right thumb suffered Dec. 1 at Jacksonville.

1996 HIGHLIGHTS: Named as Bengals Unsung Hero of 1996 by NFL Players Association His 4.8-yard rushing average edged QB Jeff Blake (4.4) for highest on the team ... Led RBs in receptions (32) and receiving vards (272) ... Played 275 special teams snaps (62% of total). most on the team by 7 over WR David Dunn ... Awarded offensive game ball Nov. 3 at Baltimore, when he made big plays during every offensive series of the second half as Bengals ralled from 21-3 deficit for 24-21 win; made three runs for first downs as Bengals rallied to tie score at 21, then made receptions of 14 and 8 yards for first downs as Bengals drove 56 yards to winning field goal at final gun; also drew a fourthdown pass interference penalty against Ravens LB Ray Lewis in the end zone, keeping alive 4th-quarter TD drive ... Had 33-yard run, Bengals' longest rushing gain of season, to erase 24-17 deficit in an eventual 34-24 victory Nov. 10 vs. Pittsburgh Had season-high 42-yard reception for fourth-quarter TD in victory Nov. 24 vs. Atlanta ... Later in 4th guarter of Atlanta game, had 10-yard reception on third-and-nine as Bengals ran out clock ... Iced victory Sept. 15 vs. New Orleans with five-vard TD run on third-and-goal with 4:00 to play ... Season rushing high game was 42 yards (on 4 carries) Nov. 10 vs. Pittsburgh Receptions high was 6 (for 47 yards) Oct. 27 vs. Jacksonville ... Season receiving yards high was 52 (on 2 catches) Nov. 24 vs. Atlanta ... Only Bengals player to gain more than 200 yards rushing and receiving Led special teams in coaches' ratings with 6 "key blocks" for season Credited with special teams Hit of the Week on kickoff return Dec: 15 at Houston Ranked 6th in special teams tackles with 11 (4 solo).

COACH AL ROBERTS SAYS: "If you want to know how to go about playing the game and just doing things in day-to-day living, just watch Eric Bieniemy play and handle his life. He's a model to young players on how to perform. He shows it physically and acts it mentally."

PREVIOUS SEASONS - 1991: Drafted by San Diego in second round (39th overall) ... Played mostly on special teams while backing up Marion Butts, Rod Bernstine and Ronnie Harmon, 1992: No. 3 ground-gainer in SD offense with 264 yards Got first NFL TD Oct. 18 at Indianapolis ... Season-high 49 yards on 10 carries in nationally televised 27-3 victory over Raiders ... Had 12 carries and 41 vards Dec. 13 vs. Bengals. 1993: Notched single-game career highs with 64 rushing yards on 13 carries Nov. 29 vs. Indianapolis ... Posted 4.1-vard. per-carry average and saw spot duty as kickoff returner. 1994: Finished second on Chargers with 295 rushing yards in regular season, and his 4.0-yard average was the highest among SD rushers with 10 or more carries ... Had Chargers' longest rush of season (36) ... Had 48 yards on 9 carries and seven-yard reception Sept. 11 vs. Bengals ... Played in all three playoff games ... 33 yards on four carries in playoff victory over Miami ... Had 33-yard reception vs. San Francisco in Super Bowl XXIX ... Super Bowl was his 42nd straight game played for San Diego. 1995: Signed with Bengals April 28 as unrestricted free agent after four seasons with San Diego ... Made first NFL start Nov. 12 at Houston in place of injured Harold Green ... Special teams starter on KO, KOR, punt and punt return teams ... Found new role as a receiver out of backfield. leading Bengals RBs with 43 catches and 424 yards after totaling just 11-for-97 in first four seasons with San Diego ... Was 2nd on Bengals with career-high 381 rushing vards; also career-high 98 carries ... Led team with 3 rushing TDs, most by a Bengal since Derrick Fenner had 7 in 1992 ... In tight race with Green and Jelf Cothran, posted highest percarry average among Bengals RBs (3.89) ... Had 144 combined yards from scrimmage Sept. 10 vs. Jacksonville (season-high 65 rushing, 79 receiving), highest game total of season by any Bengals player ... Led the team in rushing yards three games (Sept. 10 vs. Jacksonville, Nov. 12 at Houston, Dec. 24 vs. Minnesota) ... Led team in receptions three games (Sept. 10 vs. Jacksonville, Oct. 29 vs. Cleveland, Nov. 5 vs. Oakland) ... Led team in receiving yards with personal season-high 95. on Oct. 29 vs. Cleveland ... Season high in receptions was 7 on Sept. 10 vs. Jacksonville ..., Total yards from scrimmage was 805, just 3 yards short of his four-year total with San Diego ... TD run of 5 yards Dec. 24 vs. Minnesola started comeback from 24-3 deficit as Bengals rallied to win, 27-24, tving biggest comeback in team history ... Credited in coaches' evaluations with 5 "big plays" on special teams, second on team to P Lee Johnson ... Special teams "big play" awards included 26vard run for first down on fake punt Nov. 5 vs. Oakland.

THE PLAYERS

COLLEGE: Left Colorado with eight of school's all-time records, including touchdowns (42), points (254) and rushing yards (3490) ..., Consensus All-American and Heisman Trophy finalist as a senior ..., Missed half of 1989 season with broken Ilbula...Second in nation in rushing in 1990, averaging 148 yards per game.

PERSONAL: Born in New Orleans, but moved to La Puente, Calif., and played prep football at Bishop Amat ... Named USA Today secondteam All-American as a HS senior ... Off-season residence is San Diego ... Criminology major at Colorado ... Married (wife Mia), with one child, Eric III, 2 ... Favorite hobby is making music in his recording studio ... Full name is Eric Bieniemy Jr.

GOING FOR TWO

In the three seasons (1994-96) since the two-point conversion option was added to NFL rules, teams have converted 143 of 312 tries for a success rate of 45.8%.

The Bengals, however, have converted 5 of 7 tries for a success rate of 71.4% (2-for-2 in 1994; 1-for-3 in '95: 2-for-2 in '96).

- 37 -

	EH	IC BIEN	IIEMY	5 5	STAT	ISTICS	-	_
		1.00	Rusi				3.51	-
YEAR	TEAM	G-5	S AT		YDS	AVG		TD
1991	San Diego	15-()	3	17	5.7		0
1992	San Diego	15-('4	264	3.6		3
1993	San Diego	16-0		33	135	4.1		1
1994	San Diego	16-0) 7	73	295	4.0	36	0
1995	Cincinnati	16-		86	381	3.9		3
1996	Cincinnati	16-() 5	56	269	4.8	33	2
CAREE	R	94-1	33	7	1361	4.0	36	9
			Rece	ivín	q			
YEAR	TEAM	N	0	YDS	ŝ	AVG	LG	TD
1991	San Diego		0	1)	-	-	C
1992	San Diego		5	4	9	9.8	25	C
1993	San Diego		1	1)	0.0	0	C
1994	San Diego		5	48		9.6	25	0
1995	Cincinnati		43	42	4	9.9	33	0
1996	Cincinnati		32	273	2	8.5	42	0
CAREER		8	36	793	3	9.2	42	0
		Ki	ckoff	Retu	irns			
YEAR	TEAM	N	0	YDS	S	AVG	LG	TD
1992	San Diego		15.	25	7	17.1	30	C
1993	San Diego		7	110		15.7	18	0
1995	Cincinnati		8	16	В	21.0	34	C
CAREE	R	3	30	535		17.8	34	0
		F	unt R	etur	ns			
YEAR	TEAM	RET	FC	YD		AVG	LG	TD
1992	San Diego	30	3	22	29	7.6	21	C
1995	Cincinnati	7	1	1	17	6.7	10	0
CAREE	R	37	4	27	6	7.5	21	0
			Sco					
YEAR	TEAM	TDs	TD-R	T	D-P	TD-Rt	2-PtC	PTS
1992	San Diego	3	3		0	0	0	18
1993	San Diego	1	1		0	0	0	6
1995	Cincinnati	3	3		0	0	0	18
1996	Cincinnati	2	2	1	0	0	0	12
CAREE	B	9	9		0	0	0	54

SPECIAL MENTION

Fittingly, unit captain Eric Bieniemy led the 1996 Bengals in special teams snaps, with 275.

The team's special teams top 10 from '96, based on total snaps:

HB Eric Bieniemy	275
WR David Dunn	268
LB Gerald Dixon	238
CB/S Leonard Wheeler	216
P/H Lee Johnson	
FS Greg Myers	209
LB Andre Collins	
TE Troy Sadowski	204
TE Marco Battaglia	203
CB Roger Jones	195

- 38 --

MISCELLANEOUS STATISTICS: Passing Att.-Cmp.-Yds. (2-0-0) — 1995 (2-0-0). Special Teams Tkl.-Ast.-Tot. (14-9-23) — 1991 (1-0-1), 1992 (1-0-1), 1994 (3-1-4), 1995 (5-1-6), 1996 (4-7-11). Special Teams Misc. — 1995 (1 FR for 0 yards).

	Ru	shing			
OPPONENT	ATT	YDS	AVG	LG	TD
at St. Louis	2	12	6.0	7	0
at San Diego	1	-7	-7.0	-7	0
New Orleans	7.	33	4.7	t1	1
Deriver	2	-1	-0.5	2	.0
Houston	7	to	1.4	6	0
at Pittsburgh	3	16	5.3	6	0
at San Francisco	6	34	57	12	0
Jacksonville	5	8	16	6	0
at Baltimore		30	6.0	13	0
Pittsburgh	4	-42	10.5	:33	1
at Buffalo	4	34	8.5	18	0
Atlanta		37	93	10	0
at Jacksonville		8	2.7	6	0
Baltimore	0	0	_		0
at Houston	1	3	3.0	3	0
ndianapolis		10	5.0	10	Ő
TOTALS	56	269	4.8	33	2

THE PLAYERS

	Rec	eiving			
OPPONENT	NO	YDS	AVG	LG	TD
at St. Louis	2	10	5.0	8	0
at San Diego	1	9	9.0	9	0
New Orleans		17	5.7	15	0
Denver	3	24	8.0	13	0
Houston	2	9	4.5	5	0
at Piltsburgh	2	29	14.5	17	0
al San Francisco	1	7	7.0	7	0
Jacksonville	6	47	7.8	13	0
at Baitimore		37	9.3	14	0
Pittsburgh		D		_	0
at Bultalo	t	13	13.0	13	0
Atlanta	2	52	26.0	42	0
at Jacksonville	4	13	33	6	0
Baltimore	t	5	5.0	5	0
at Houston	0	0		-	0
Indianapolis	0	0	-	-	0
TOTALS	32	272	8.5	42	0

	-	- PO	STSEA	SON —	-						
Rushing											
YEAR	TEAM	G-S	ATT	YDS	AVG	LG	TD				
1992	San Diego	2-0	17	64	3.8	14	0				
1994	San Diego	3-0	5	36	7,2	17	0				
CAREE	R	5-0	22	100	4.5	17	0				

MISCELLANEOUS POSTSEASON STATISTICS: Receiving No.-Yds. (2-29) — 1992 (1-(-4)), 1994 (1-33). Kickoff Returns No.-Yds. (2-27) — 1992 (1-14), 1994 (1-13). Special Teams Tkl.-Ast.-Tot. (2-0-2) — 1994 (2-0-2).

WORST TO FIRST (FREQUENTLY)

Four times in their history, the Bengals have finished first in their division after finishing last the season before. The only other NFL franchise to make such a climb more than once is the Colts, who did it twice.

The Bengals followed a cellar season with a division title in 1970, 1981, 1988 and 1990.



KEN BLACKMAN – G

Ht: 6-6 Wt: 315 College: Illinois 2nd year in NFL

1996 Games-Starts: 14-10 Career Games-Starts: 14-10 Acquired: D3 '96 (69th overall) Birthdate: 11/8/72

Third-round pick carried his college reputation for toughness and tenacity into the pros, and heads into second Bengals season with 10 starts on his resume ... Has the size and strength to handle NFL defensive tackles, and an attitude coaches prize ... Opened last season as starting right guard, moved later to reserve role, and eventually returned to starting lineup ... Improvement on technique and overall game awareness are keys in '97 ... Contract status as of 6/23/97: In second season of a three-year deal.

COACH PAUL ALEXANDER SAYS: "Ken is tough and smart and very competitive. When he started last year, he couldn't make all the veteran decisions you'd like to see, but I didn't consider him a typical rookie. He's physical every play until the whistle, and he doesn't try to just block his man, he tries to humble his man. He's already a solid player, and he's going to get better."

1996 PARTICIPATION: Started Games 1-3 at RG ... In reserve role for Games 4-9, after Darrick Brilz returned to starting lineup from injury Played as reserve in Games 4, 6-7 and 9; inactive list for Game 5;

active but DNP for Game 8 Returned to starting lineup at RG for Games 10-16, following injury to Scott Brumfield.

1996 HIGHLIGHTS: Solid job against New Orleans DT Wayne Martin in Sept. 15 victory _____Credited by coaches with good play in reserve role Oct. 20 against San Francisco DT Bryant Young ... Replaced injured Scott Brumfield Nov. 3 vs. Baltimore and had 2 pancakes ... Returned to starting lineup Nov. 10 vs. Pittsburgh to aid 372-yard offensive output in victory over division champs ... Had 3 pancakes in 41-point offensive game Nov. 24 vs. Atlanta ... Credited with muchimproved technique and overall mistake-free play in victory Dec. 8 vs. Baltimore ... Had 2 pancakes Dec. 15 at Houston ... Played every offensive snap in last four games.

BLACKMAN ON BLACKMAN: "I am a real physical guy. I've got an attitude. It's the only attitude I've ever had, just a natural attitude. I play physical and with a lot of emotion."

COLLEGE: Played first two Illinois seasons at DT, then switched to offense and started 21 of 22 games next two seasons at LT ... As a junior and senior, worked regularly in practice against defensive linemen Simeon Rice and Kevin Hardy, both first-round picks in '96 NFL draft

Helped pave the way as a senior for 1000-yard rushing season by Robert Holcombe, first 1000-yard year by an Illini back since 1953 Made Illinois all-time weight room list with a 700-pound squat and 400pound bench press... Scored safety as a freshman with end-zone tackle of Ohio State's Robert Smith.

PERSONAL: Born in Georgia, but spent early school years in Monmouth, III. Moved to Abilene, Texas, in 7th grade and played HS football at Wylie High ... Hobbies include weight training, building custom Harley-Davidson motorcycles and outdoor activities.

KEN BLACKMAN'S STATISTICS

40 -

GAMES-STARTS (14-10): 1996 (14-10).



JEFF BLAKE - QB

Ht: 6-0 Wt: 205 College: East Carolina 6th year in NFL

1996 Games-Starts: 16-16 Career Games-Starts: 45-41 Acquired: W (Jets) '94 Birthdate: 12/4/70

Bengals offensive leader enters '97 with a head of steam, having excelled during team's 7-2 finish under head coach Bruce Coslet ... A heady player with excellent movement skills in the pocket, Blake directed offense to NFL-best 372.6 yards per outing over the final eight games of '96... Posted passer rating of 104.2 over final five games ... Ran streak of consecutive starts to 41, longest of any AFC quarterback ... Durability showed lurther as he missed only 29 offensive snaps despite rushing 19 times more than in 1995 season (72-53) and being sacked 20 more times (44-24) ... Topped 300-yard mark as rusher for second straight year ... Contract status as of 6/23/97: In third season of a five-year deal.

COACH KEN ANDERSON SAYS: "Jeff has put together two excellent back-to-back seasons. He's established himself as one of the premier quarterbacks in the league. He throws the deep ball as well as anybody, and he's a fine leader. We expect him to keep getting better."

1996 PARTICIPATION: Started every game, and played every offensive snap in 13 games ... Played 97.3% of total offensive snaps (1059 of 1088) ... 1059 scrimmage snaps played was second on team to OL Rich Braham ... Only time lost to injury came Oct. 27 vs. Jacksonville, when he missed game's final two series with abdominal and back bruising; returned Nov. 3 to start at Baltimore.

1996 HIGHLIGHTS: His 308 completions were second-most in club history, behind only his 326 in 1995 ... Passing yardage total of 3624 was 4th-best in club annals ... Differential between TD passes and interceptions (24-14) was plus-10 or higher for second straight season; only previous instance of a Bengals QB going plus-10 or better two straight years was Boomer Esiason in 1988-89 (further detail below) Has not missed a start since his debut in a starting role in Game 8 of 1994 season: AFC-leading streak of 41 straight starts is topped in NFL only by Green Bay's Brett Favre (77) ... Has teamed with WR Carl Pickens since 1994 to form NFL's top passing TD duo, with 37 scores; Steve Young and Jerry Rice of San Francisco are next-best during that span with 27 ... As Bengals went 4-1 over last 5 games, Blake completed 105 of 172 passes (61%) for 1376 yards (275.2 per game), 13 TDs and 3 INT ... Named AFC Offensive Player of Week after performance Dec. 8 vs. Baltimore, when he completed 26-of-42 (62%) for 272 yards, 2 TDs and no INT: 26 completions marked season-high ... Directed 11play, 68-yard drive for the winning touchdown in the fourth guarter vs. Baltimore, ending with a one-yard pass to Tony McGee ... Had season highs in yards (349) and TD passes (4) with no INT in victory Nov. 24 vs. Atlanta; passed for 183 yards in 1st guarter vs. Falcons; Atlanta game featured 61-yard TD pass from Blake to Carl Pickens, Bengals' longest pass play of season ... Threw for 313 yards and 3 TDs (2 INT) on Dec. 1 at Jacksonville ... Also had 3 TD passes on Oct. 20 at San Francisco and Dec. 22 vs. Indianapolis ... Led the offensive side of biggest road comeback in Bengals history on Nov. 3 at Baltimore, when Cincinnati overcame 21-3 deficit to win 24-21; Blake scored on a 4-yard run to narrow Baltimore lead to 21-16, passed to Carl Pickens for two-point conversion, then directed two field goal drives to complete team's

(Jeff Blake — cont'd)

comeback ... Had season-high 77% completions (23 of 30) on Oct. 13 at Pittsburgh ... Threw 9-yard TD pass to Tony McGee with 5:27 to play for winning score Dec. 22 vs. Indianapolis Led offense to four 400vard games, including 463 vs. Atlanta and 485 at Jacksonville on successive weeks; also led 433-yarder al Baltimore and 441-yarder vs. Indianapolis Averaged 249.4 passing yards per game in nine games under head coach Bruce Coslet, after averaging 197.0 in first seven games ... Passed for at least 1 TD in 13 games, and for his career has passed for at least 1 TD in 88% of starts (36 of 41) Season rushing vardage of 317 was second-most in club history by a QB, behind only Ken Anderson's 320 in 1981; Blake became first QB in Bengals history to rush for 300 yards in consecutive seasons, as he had 309 in 1995 Had rushing TDs of 2 yards on Sept. 29 vs. Denver and 4 yards on Nov. 3 at Baltimore ... Had 50 rushing yards on 6 carries Dec. 1 at Jacksonville, logging season highs for yards and yards-per-carry (8.3) ... Season-long rush was 18 yards on Dec. 22 vs. Indianapolis.

MORE ON DIFFERENTIAL: As noted above, Blake's differential between TD passes and interceptions has been excellent. He is plus-25 for his career (66 TDs, 41 INT). He has been in double digits on the plus side in the last two seasons, and he was plus-5 in 1994, when he played only slightly more than hall a season. Ken Anderson had a plus-10 or better differential only twice in 16 seasons with the Bengals, and Boomer Esiason was at plus-10 or better only 3 times in 9 seasons during his first term in a Cincinnati uniform.

PREVIOUS SEASONS - 1992: Drafted by Jets in sixth round (166th overall) ... Played in 3 games as a rookie, completing 4-of-9 passes ... Made NFL debut Nov. 29 vs. Kansas City and went 3-for-3 passing Inactive for Games 1-9 and Game 11 ..., Active but DNP in Games 10 and 14-15. 1993: Saw action in preseason, but was on Jets. inactive list for all 16 games, backing up Boomer Esiason and Browning Nagle. 1994: Acquired by Bengals on waivers Aug. 29 ... In Bengals starting debut Oct. 30 vs. Dallas, passed for 2 TDs. 0 INT and 243 net yards, Bengals' most net yards in last 16 games ..., Starter for team's first victory Nov. 6 at Seattle, producing most passing yards (387) and directing most total offense (496) since 10/7/90, span of 68 games; Named AFC Offensive Player of the Week ... Passed for 4 touchdowns Nov. 13 vs. Houston, first Bengals QB to notch 4 since Boomer Esiason on 12/17/89 ... Named AFC Offensive Player of Month for November ... Led AFC passing ratings with 90.7 mark through games of Week 13 (Nov. 27-28) ... Directed comeback from 27-10 deficit in 33-30 season finale victory over Philadelphia; Ihrew for two TDs and had key run of 16 yards on fourth-and-16 in fourth quarter His eight completions of 50-plus yards were two more than Philadelphia's Randall Cunningham, NFL's second-highest in that category ... Was designated 3rd QB for first six games ... Also designated 3rd QB for Game 7 at Cleveland, but made brief Bengals playing debut in that game after injuries to David Klingler and Don Hollas ... Started Game 8 vs. Dallas and every game thereafter ... Passing total of 741 yds. from Seattle and Houston games ranks as most in Bengals history for back-to-back games, 1995: Threw often, with club-record 567 attempts, but didn't succumb to wildness. His plus-11 differential in TD passes (28) to interceptions (17) was just one off the AFC-best performance of plus-12 by John Elway and Jim Harbaugh ... Passer rating of 82.1 was Bengals' highest since Boomer Esiason's 92.1 in 1989 Passed for one or more TDs in Games 1-14 and set club record with 21 straight games with a TD pass, dating back to last 7 games of 1994 season ... AFC-leading 28 TD passes was two better than 2nd-place John Elway ... Blake was first Bengal to lead AFC in TD passes since Boomer Esiason in 1989, and fell one short of Ken

42 ---

Anderson's club-record 29 TD passes in 1981 Passing yardage total of 3822 was 2nd in AFC to Elway's 3970 and 2nd in Bengals history to Esiason's 3959 in 1986 ... Through Oct. 29 game vs. Cleveland, Blake had led offense to nine straight games of 300-plus yards, lied for Bengals' longest streak since 1986 ... Threw for 6 TDs and no INT in two games vs. division champ Pittsburgh, going 3-0 in each game ... Had career-high 81.8% completions (18-for-22) while leading 27-9 victory Oct. 19 at Pittsburgh ... Also had 3 TDs and no INT on Sept. 24 vs. Houston and on Oct. 1 vs. Miami ... TD pass of 88 yards to Darnay Scott Sept. 17 at Seattle was AFC's longest completion in 1995 ... Passed 5 yards to Carl Pickens for game-winning TD Nov. 26 at Jacksonville, lifting Bengals from 13-10 deficit to 17-13 lead with 0:17 left in 4th quarter ... Led Bengals to tie for biggest comeback in team history Dec. 24 vs. Minnesota ... Completed 19-of-26 for 196-2-1 in second half as Bengals rallied from 24-3 deficit to win 27-24 ... Passed for 200-plus vards in 15 of 16 games, missing only Nov. 5 vs. Oakland (159) ... One of 11 Bengals to start all 16 games ... Took every offensive snap in 13 games ... Elected to AFC Pro Bowl squad as No. 2 QB vote-getter behind Dan Marino; named to start Pro Bowl when Marino withdrew due to injury ... Connected with Pittsburgh's Yancey Thigpen for Pro Bowlrecord 93-yard TD pass

THE PLAYERS

OT JOE WALTER ON BLAKE: "Jeff's success with this team is simple to explain. He came in and made big plays happen right away. He made things click and boosted everybody's confidence level. That's what you've got to be in this league as a quarterback, and he's a long way from being done yet."

COLLEGE: Set or tied 32 ECU records while passing for 5133 yards and posting TD/interception ratio of 43/20 ... Led Pirates to an 11-1 mark as a senior and school's highest-ever ranking in the polls (9th) ... Earned honorable mention All-America honors from Associated Press and Football News ... Finished 9th in 1991 Heisman Trophy balloting.

PERSONAL: Born in Daytona Beach, Fla., but hometown is Sanford, Fla., where he attended Seminole HS ... Off-season residence is Orlando, Fla. ... Married (wife Lewanna) with three children: Emory, 5, Torre, 4 and Trey, 2 ... Son of Emory Blake, who played in CFL for Toronto and was Jeff's coach in HS ... Godson of Tim Raines of baseball's New York Yankees.

		JEFF	BLA	(E'S S	STATI	STICS	S	-		
			F	assir	Ig					
YEAR	TEAM	G-S	ATT	CMP	PCT	YDS	TD	INT	LG	RAT
1992	N.Y. Jets	3-0	9	4	44.4	40	0	1	19	18.1
1993	N.Y. Jets	0-0	0	0	1-	0	0	0	-	-
1994	Cincinnati	10-9	306	156	51.0	2154	14	9	76	76.9
1995	Cincinnati	16-16	567	326	57.5	3822	28	17	68	82.1
1996	Cincinnati	16-16	549	308	56.1	3624	24	14	61	80.3
CARE	ER	45-41	1431	794	55.5	9640	66	41	88	79.8

SACKED-YARDS (89-557): 1992 (2-7), 1994 (19-120), 1995 (24-152), 1996 (44-278).

		Ru	shing			
YEAR	TEAM	ATT	YDS	AVG	LG	TD
1992	N.Y. Jets	2	-2	-1.0	1	0
1993	N.Y. Jets	0	0	-	-	0
1994	Cincinnati	37	204	5.5	16	1
1995	Cincinnati	53	309	5.8	30	2
1996	Cincinnati	72	317	4.4	18	2
CAREE	R	164	828	5.0	30	5

- 43 -

(Jeff Blake - cont'd)

			Scori	ng			
YEAR	TEAM	TDs	TD-R	TD-P	TD-Rt	2-PtC	PTS
1992	N.Y. Jets	0	.0	0	0	-	0
1993	N.Y. Jets	0	0	0	0	-	0
1994	Cincinnati	1	1	0	0	1	8
1995	Cincinnati	2	2	0	0	1	14
1996	Cincinnati	2	2	0	0	0	12
CAREE	R	5	5	0	0	2	34

DEFINE O	UNITE I	JI-UAI	IL I AO	SING A	OMI	DLING	ML
OPPONENT	ATT	CMP	YDS	TKD-YDS	TD	INT	LC
1994							
Cleveland.	INAC	TIVE (DESIGN	ATED SRD	OB)			
at San Diego							
New England							
at Houston							
Miami							
at Pittsburgh							
at Cleveland	INAG:	IVE (DESIGN					- 13
di Gievelaliti	40	0	0	0-0	Ũ	Ũ	1
Dallas			247	T-4	2	0	
at Seattle		31	387	2-10	0	1	76
Houston		23	354	1-6	4	0	
Indianapolis	37	21	207	1+10	1	1	23
Indianapolis al Denver		15	215	3-20	1	1	70
raisourga		0	156	5-37	1	2	56
at N.Y. Giants			200	1-3	2	Ű	27
at N.Y. Giants al Arizona Philadelohia		10	149	4-24	1	1	54
Philadelphia	42	17	239	1-6	2	3	51
1995		0	1000	1.0	6		-
at Indianapolis	.33.	19	249	0-0	1	0	41
Jacksonviller	30		247			0	68
at Seattle		22	286			1	
				1-0	2		88
Houston		24	356	1-9	3	0	56
Miami		18	201	1-3	3	0	44
at Tampa Bay	31		210	1-6	1	3	37
at Pittsburgh		18	275	0-0	3	0	47
Cleveland			249	4-20		2	32
Oakland	31	16	159	4-38	1	2	22
at Houston	34	21	220	0-0	2	1	30
Pittsburgh	28	19	217	3-24	3	0	26
at Jacksonville	39	19	210	0-0	1	3	34
at Green Bay			202	3-16		2	54
Chicago			253		1	0	38
at Cleveland		22	257		0	1	47
Minnesota		23	231	0-0	2	2	35
1995		23	231	0-0	6	2	30
	10	-					
at St. Louis		23	226	3-21	1	2	46
at San Diego		14	163	0-0	1	3	27
New Orleans		22	225	2-7	1	0	24
Denver		15	166	4-19	0	1	20
Houston		18	170	4-18	1	0	25
at Pittsburgh		23	229	10-71	1	1	19
at San Francisco		15	200	1-4	3	1	50
Jacksonville	30	19	244	5-42	2	0	46
at Baltimore		22	255	1.2	0	Ť	38
Pittsburgh		24	275	2-15	1	3	40
at Buffalo	22	R	95	5-35	ô	1	34
Atlanta		21	349	1-7	4	ń	61
at Jacksonville		23	313	0-6	3	2	
Baltimore		26					48
al Houston	42		272	2-5	2	0	27
at Houston	23	13	158	4-32	1	0	27
Indianapolis		22	284	0-0	3	1	52
TOTALS	1422	790	9600	87-550	66	40	88

MILESTONE VICTORY

The Bengals closed the 1996 season with a 31-24 win over the Indianapolis Colts on Dec. 22 at Cinergy Field — the 200th regular-season victory in franchise history.

- 44 -

annour t	477	VDC	831/2	10	TO
OPPONENT	ATT	YDS	AVG	LG	TD
at St. Louis	2	4	2.0	- 4	0
at San Diego	3	8	27	10	-10
New Orleans	4	3	0.8	2	.0
Denver		21	3.5	11	1
Houston		35	5.0	11	0
at Pittsburgh	4	14	35	7	0
at San Francisco	2	7	3.5	5	0
Jacksonville	4	14	3.5	10	0
at Ballimore	7	49	7.0	17	
Pittsburgh	5	3	0.8	7	0
al Bulfalo	_ 3	12	4.0	13	0
Atlanta	5	13	2.6	11	.0
at Jacksonville	- 6	50	8.3	16	0
Ballimore	1	34	4.9	14	0
at Houston	3	19	5.3	15	0
Indianapolis	4	31	7.8	-18	0
TOTALS	72	317	4.4	18	2



JOCELYN BORGELLA - CB

THE PLAYERS

Ht: 5-10 Wt: 191 College: Cincinnati 4th year in NFL

1996 Games-Starts: 11-0 (Det.) Career Games-Starts: 15-0 Acquired: FA '97 Birthdate: 8/26/71

Tough DB returns to Cincinnati, where he played his college football, after spending first three NFL seasons with Detroit Signed with Bengals 3/25/96 after becoming a free agent ... Contributed several big plays for Lions in '96 as he more than doubled his playing fime of previous two years First player of Haitian descent to make an NFL roster Contract status as of 6/23/97: In first season of two-year deal.

COACH DICK LEBEAU SAYS: "We feel we need four quality, experienced corners to play our style of defense, and the spots aren't filled. Jocelyn is going to be competing for one of those jobs, and it helps him that he's been a very good special teams player."

1996 PARTICIPATION: On Lions' weekly inactive list for Games 1-4 and 13 ... Played in Games 5-12 and 14-16 ... Became a free agent after the season when Lions declined to make required tender offer.

1996 HIGHLIGHTS: Played mostly special teams for Lions, but saw first action of season at cornerback Oct. 27 vs. Giants and forced a tumble in third quarter ... Also played cornerback Nov. 3 at Green Bay, and special teams contribution at Packers included recovery of Lions onside kickoff at the Green Bay 43 in fourth quarter ... Downed punt by Mark Royals at Vikings four-yard line on Dec. 8 vs. Minnesota ... Had two tackles with defensive unit and four tackles on special teams.

PREVIOUS SEASONS — 1994: Drafted by Detroit in 6th round (183rd overall) ... On inactive list for Games 1-7, and made NFL debut Oct. 30 at Giants, registering 2 special teams tackles ... Also played Nov. 6 at Green Bay, Nov. 13 vs. Tampa Bay and Nov. 20 at Chicago ... Inactive the remainder of season, including playoffs. 1995: Played in spring for Scottish Claymores of World League, and had 3 interceptions for 45 yards ... Returned to Lions and had 6 tackles, 2 passes defensed and a forced fumble in preseason, but did not see regular season action ... Active for games Oct. 22 at Washington and Nov. 23 vs. Minnesota, but did not play ... On weekly inactive list for 14 regular season games and playoffs.

(Jocelyn Borgella - cont'd)

COLLEGE: Finished his University of Cincinnati career as the school's leading interceptor, with 12 ... Started every game at CB his final two seasons ... Started 10 games at CB as a sophomore, and played in all 11 games as a freshman ... Earned four coaches' Player of the Week awards, two on defense and two on special teams.

PERSONAL: Born in Nassau, Bahamas, but attended high school in Miami, Fla. ... Helped Edison High to Greater Miami track title, competing as a sprinter ... Married (wife Katina) with two children, daughter Katia, 6, and son Jocelyn Jr., 4 ... Full name is Jocelyn Kenza Borgella.

	JO	CELYN	BOR	GELL	A'S S	STATISTI	CS						
	Defense												
YEAR	TEAM	G-S	TKL	AST	TOT	SACKS- YDS	INT- YDS	FF	FR- YDS				
1994	Detroit	4-0	0	0	0	0-0	0-0	0	0-0				
1995	Detroit	DID 1	NOT PI	LAY									
1996	Detroit	11-0	1	1	2	0-0	0-0	1	0-0				
CARE	ER	15-0	1	1	2	0-0	0-0	1	0-0				

- POSTSEASON -----

1994: 1 game - inactive; 1995: 1 game - inactive.

DUSIES	T BENG	ALS
G/C Rich Braham, who njured reserve, came bacl corimmage snaps played. T CB Ashley Ambrose. The five most active play	k in 1996 to I he defensive I	ead the Bengals eader was Pro Bo
	FFENSE	
	rimmage plays)	
Player	Snaps	Pct of Total
G/C Rich Braham	1081	99.4%
QB Jeff Blake	1059	97.3%
WR Carl Pickens	1016	93.4%
T Joe Walter	1003	92.2%
TE Tony McGee	966	88.8%
Di	EFENSE	-
(1047 sc	rimmage plays)	
Player	Snaps	Pct of Total
CB Ashley Ambrose	1031	98.5%
DT Dan Wilkinson	968	92.5%
FS Bo Orlando	948	90.5%
LB James Francis	911	87.0%
SS Bracey Walker	897	85.7%

- 46 -



RICH BRAHAM - C/G

Ht: 6-4 Wt: 302 College: West Virginia 4th year in NFL

1996 Games-Starts: 16-16 Career Games-Starts: 19-16 Acquired: W (Ariz.) '94 Birthdate: 11/6/70

Returned from a 1995 season lost to injury and led the team in 1996 in total scrimmage snaps ... Opened season as starting center, subbing for injured Darrick Brilz, and moved back to former position of LG upon Brilz' return ... Tough, aggressive run blocker ... As restricted free agent, was tendered offer sheet by New England in April '97, but Bengals matched offer ... Contract status as of 6/23/97: In first season of a threevear deal.

COACH PAUL ALEXANDER SAYS: "Rich had his first real chance to play last year, and he was one of our best offensive linemen. He's tough and he plays with real inspiration, and it's no secret I place a lot of emphasis on that. He's a good pulling guard, he can block well in space, and he finishes his blocks consistently well."

1996 PARTICIPATION: Started Games 1–3 at C and Games 4–16 at LG ... Played 1081 scrimmage snaps, most on the leam, and played higher percentage of his unit's snaps than any player on offense or defense (99.4%; 1081 of 1088) ... Only missed offensive plays all season were 5 snaps Oct. 13 at Pittsburgh and 2 snaps Nov. 24 vs. Atlanta.

1996 HIGHLIGHTS: Credited in coaches' evaluations with 21 "pancake" blocks, second-most on the team behind Willie Anderson's 24 ... Adapted well to new position of C in Games 1-3, then moved to LG ... Excellent pass-blocking performance Oct. 20 against 49ers' Dana Stubbletield ... Effective work against Bruce Smith on Nov. 17 at Buffalo ... Had 5 pancakes and best overall game to date in 41-point, 463-yard effort Nov. 24 vs. Atlanta ... Had 4 pancakes Dec. 1 at Jacksonville and keyed season-high 172-yard team rushing effort with excellent pulling and trapping ... Solid effort Dec. 8 vs. Baltimore despite playing last three quarters with twisted knee ... Held DT Tony Siragusa to 1 tackle and 1 assist in victory Dec. 22 vs. Indianapolis.

PREVIOUS SEASONS — 1994: Drafted in third round by Arizona (76th overall) ... Made Cardinals' 53-man roster, but was on inactive list for 10 games ... Acquired Nov. 18 by Bengals on waivers ... On Cincinnati inactive list for Games 11-13 ... Made NFL debut Dec. 11 at Giants, and also played in last two games, including Bengals' best rushing game of season (152 yards Dec. 24 vs. Philadelphia). 1995: Started all 4 preseason games at LG, but suffered severe left ankle sprain Aug. 25 vs. N.Y. Jets ... Placed on injured reserve list Aug. 29.

COLLEGE: Joined West Virginia as a walk-on, but persevered to earn second-team All-America honors as a senior ... Started 33 games at LT ... All-Big East as a senior, leading line that paved way for 13th-ranked offense in nation, averaging 463.9 yards per game ... Helped lead Mountaineers to 11–1 season, including Orange Bowl berth.

PERSONAL: Hometown is Morgantown, W.Va., where he attended University HS ... Second-team prep all-state in basketball ... Holds degree in finance from West Virginia ... Hobbies include basketball and racquetball ... Pronounces last name "BRAY-um" ... Single.

RICH BRAHAM'S STATISTICS

47 -

GAMES-STARTS (19-16): 1994 (3-0), 1995 (0-0), 1996 (16-16).



DARRICK BRILZ - C

Ht: 6-3 Wt: 295 College: Oregon State 11th year in NFL

1996 Games-Starts: 13-13 Career Games-Starts: 143-92 Acquired: UFA (Sea.) '94 Birthdate: 2/14/64

Veteran anchor of offensive line will play his fourth Chrcinnati season in '97... Played key role in line's continued improvement in '96 after returning in Game 4 from surgery for stress fracture in right foot Returned to his post as line's signal-caller and 'quarterback,' and played every offensive snap in the 13 games for which he was healthy Required additional right foot surgery in March '97 and missed May mini-camp, but is expected to open training camp at full speed Contract status as of 6/23/97: In second season of a three-year deal.

COACH PAUL ALEXANDER SAYS: "Darrick really sucked it up for the good of the team last year, playing most of the season at less than 100 percent. I'm looking forward to getting him back healthy for a full year. He's one of the brightest players in the NFL, and he combines that with his natural ability to be an extremely consistent player."

1996 PARTICIPATION: Underwent surgery May 7 for a stress fracture of right foot, and missed entire preseason schedule and Games 1-3 of regular season . Returned to action as a starter in Game 4 vs. Derver and started the remainder of the season.

1996 HIGHLIGHTS: Ranked 3rd on the line in "pancake" blocks with 12. according to coaches' evaluations ... Graded "excellent" in coaches' ratings in first game back from injury, Sept 29 vs. Denver Had 3 pancakes in victory Oct. 27 vs. Jacksonville, and credited for handling an unusual number of tough line calls and adjustments Keyed line's overall success in victory Nov. 10 vs. Pittsburgh by handling Steelers NT Joel Steed in one-on-one situations Had 2 pancakes in victory Nov. 24 vs. Atlanta, and 2 more in 485-yard offensive effort Dec. 1 at Jacksonville Had 4 pancakes Dec. 8 vs. Baltimore Graded "very good" in season finale vs. Indianapolis despite playing entire game after suffering ankle sprain on first play.

PREVIOUS SEASONS - 1987: Signed with Washington May 1 as rookie free agent ... Released Aug. 31, but re-signed on Sept. 23 as replacement player Played seven games, starting four Placed on injured reserve due to pinched nerve Dec. 12 and missed remainder of season. 1988: Claimed by San Diego Aug. 16, on waivers from Washington ... Played 14 games with Chargers. 1989: Waived by San Diego Aug. 1 ... Signed by Seattle Aug. 16 ... Played 14 games. 1990: Had first 16-game season, and made first Seahawks start Dec. 2 vs. Houston, subbing for injured Edwin Bailey ... Started last five games, in which Seahawks went 4-1. 1991: Played 16 games for Seattle with seven starts, six at LG and one at C. 1992; Was only Seahawk player on either side of ball not to miss a snap all season. 1993: A 16-game fixture at LG, he helped fuel Seahawks' improvement to 4th place (from 20th) in NFL rushing rankings. 1994: Signed March 28 by Bengals as unrestricted free agent ... Missed only two of 925 offensive snaps in the 15 games he played ... Missed Nov. 27 game at Denver with knee sprain, ending streak of 89 consecutive games played ... Played 93% of offensive snaps for full season (923 of 992), third-best ligure on offensive unit ... Played every offensive snap in 13 games, including 10 straight at start of season ... Started first three preseason games at RG ...

48

Switched to C for final preseason game, and made all 15 regular-season starts at C ... Steady play helped Bengals improve nine spots in NFL yardage rankings (27th to 18th) compared to '93. **1995:** Missed only one offensive snap all season, playing 976 of 977, and missed that snap only because he had lined up as eligible receiver on take field goal try, and was required to sit out one play before returning to ineligible receiver spot ... Coaches rated him with no missed assignments all season ... Made line calls and was a major factor in maintaining line stability as guard personnel shifted due to injuries ... Led line with 9 pancakes ... Charged with only one penalty all season, fewest among linemen Played 16 games for the fifth time in six seasons.

COLLEGE: Four-year letterman and two-year starter at Oregon State ... Played both guard and tackle.

PERSONAL: Hometown is Pinole, Calif. ... Attended Pinole Valley HS Holds degree from Oregon State in Industrial Engineering Full name is Darrick Joseph Brilz.

DARRICK BRILZ' STATISTICS

GAMES-STARTS (143-92): 1987 (7-4, Washington), 1988 (14-0, San Diego), 1989 (14-0, Seattle), 1990 (16-5, Seattle), 1991 (16-7, Seattle), 1992 (16-16, Seattle), 1993 (16-16, Seattle), 1994 (15-15, Cincinnati), 1995 (16-16, Cincinnati), 1996 (13-13, Cincinnati).



ANTHONY BROWN – T/G

THE PLAYERS

Ht: 6-5 Wt: 315 College: Utah 3rd year in NFL

1996 Games-Starts: 7-0 Career Games-Starts: 14-1 Acquired: CFA '95 Birthdate: 11/6/72

Agile player with good size has shown flashes of power in runblocking and pass-blocking ... Looks for more consistency in third NFL season ... Can play tackle or guard, but tinished last season primarily in tackle role ... Played in last 3 games of '96, as well as 5 of the last 6 games ... Contract status as of 6/23/97: One-year contract for 1997.

COACH PAUL ALEXANDER SAYS; "A.B. didn't play as much last year as he did in his rookie season, but sometimes when you're a backup that happens. He still made a lot of progress, and he's got good strength and explosion. This will be a big year for him, when it could all come together."

1996: Played in Games 3-5, 11-12 and 14-16 ... On weekly inactive list for Games 1 and 6-7 ... Active but DNP in Games 2, 4, 8-10 and 13 ... Played more T than G as season progressed.

1995: Signed April 26 as rookie free agent. Played in all 4 preseason games... Made regular-season roster, but saw no playing time in first 7 games... Made playing debut Oct. 29 vs. Cleveland on special teams... Made offensive line debut at LG on Nov. 5 vs. Oakland with season-high 55 snaps (of 61 total), subbing for injured Scott Brumfield... Made lone start Nov. 26 at Jacksonville, playing rushing downs at LG while yielding to Brumfield on passing downs... Played in Games 13-14... On inactive list Games 15-16.

COLLEGE: Named third-team Associated Press All-American at Utah First-team all-conference selection in pass-oriented WAC ... Led team as a senior with 92 knockdown blocks ... Started every game his last two seasons, and rated Utah's strongest player in the weight room.

49.

(Anthony Brown - cont'd)

PERSONAL: Born in Okinawa, Japan, to family in U.S. military ..., Also lived in Wurzburg, Germany, where he attended American HS ... Considers Salt Lake City, Utah, as his hometown, and resides there in the off-season ... History major at Utah ... Nickname is "A.B."

ANTHONY BROWN'S STATISTICS

GAMES-STARTS (14-1): 1995 (7-1), 1996 (7-0).



SCOTT BRUMFIELD – G

Ht: 6-8 Wt: 325 College: Brigham Young 5th year in NFL

1996 Games-Starts: 9-8 Career Games-Starts: 41-26 Acquired: FA '94 Birthdate: 8/19/70

Brumfield returns for his fifth Bengals season after making a remarkable off-season comeback from a '96 neck injury ... Spinal cord concussion Nov. 3 at Baltimore sidelined him for season's final seven games ... Suffered temporary paralysis in legs and required crutches to walk until January, but full function gradually returned ... Cleared medically in April to resume career... Started at both guard positions prior to the injury ... Has used height and size for superior performance as interior pass protector ... Contract status as of 6/23/97: In first season of a two-year deal.

COACH PAUL ALEXANDER SAYS: "Scott is a unique guy, a very determined and hard-working individual who's been an inspiration to everybody. He's got a tough injury to come back from this year, but if he makes it back all the way physically, he'll be able to help us. He's a good interior pass blocker."

1996 PARTICIPATION: Played as reserve in Game 1 ... Started Games 2-3 at LG ... Became starter at RG in Game 4, when Darrick Brilz returned from injury to start at C and Rich Braham moved from C to LG ... Started at RG through Game 9, Nov. 3 at Baltimore, when he was lost for remainder of season with spinal cord concussion suffered late in 3rd quarter.

1996 HIGHLIGHTS: Steady play as a reserve in season opener at St. Louis earned him starting job for Game 2 and beyond ... Credited in coaches' evaluations with 3 "dominating" blocks and overall strong performance in victory Sept. 15 vs. New Orleans ... Credited with 1 "pancake" block Sept. 29 vs. Denver ... Had mistake-free performance in victory Oct. 27 vs. Jacksonville.

PREVIOUS SEASONS — 1993: Signed as rookie free agent tollowing the draft ... Promoted to starting lineup at LG against Jets on Nov. 21, and held the job the rest of the way, though he finished the year playing on a sore knee ... Played every offensive snap in season's final two games ... Rookie got fast introduction to NFL play in season opener at Cleveland, when he was pressed into service at LT following early injury to starter Kevin Sargent. **1994**: Played in all four preseason games, but was waived Aug. 29 ... Re-signed by Bengals Nov. 7 as free agent ... On inactive list for Game 10 ... Active-DNP in Game 11 ... Played in Game 12 at Denver and Game 13 vs. Pittsburgh ... Inactive for Games 14-16. **1995**: Coaches credited him for excellent work against Indianapolis' Tony Siragusa in season-opening victory vs. Colts ...

- 50 --

Excelled all season at pass protection; coaches' stats credited him with no sacks allowed ... Effective work in nearly all one-on-one situations ...

Played every offensive snap Oct. 19 at Pittsburgh, Dec. 3 at Green Bay and Dec. 10 vs. Chicago Started Games 1-3 at LG ... In reserve role Games 4-6, but re-earned starting LG job for Game 7 at Pittsburgh Starter when healthy for remainder of season, but suffered groin pull

in Game 8 vs. Cleveland ... Was fully healthy only for Games 13-14, and injury kept him out of starting lineup in Games 12 and 16.

COLLEGE: Played two seasons in BYU's pro-style passing game after spending two previous seasons at Dixie JC in St. George, Utah ... Played on Dixie team that won National College Rotary Bowl over NE Oklahoma, 42-21.

PERSONAL: Hometown is Spanish Fork, Utah, where he attended Spanish Fork HS ... Married (wife Jodi), with a daughter, Brooke, 3, and expecting a second child in July ... Hobbies include hunting, fishing and golf ... Also involved in off-season in raising pheasants.

SCOTT BRUMFIELD'S STATISTICS

GAMES-STARTS (41-26); 1993 (16-7), 1994 (2-0), 1995 (14-11), 1996 (9-8).

BENGALS SELECTIONS IN 1968 AFL EXPANSION DRAFT

FROM BOSTON PATRIOTS

Joe Bellino, RB, Navy Jim Boudreaux, DT, La. Tech J.D. Garrett, RB, Grambling White Graves, DB, Louisiana St. Ron Hall, DB, Missouri Valley

FROM BUFFALO BILLS

Gary Bugenhagen, T, Syracuse Bobby Burnett, RB, Arkansas Charlie King, DB, Purdue Bob Schmidt, T, Minnesota Rich Zecher, DT, Utah SI.

FROM DENVER BRONCOS Cookie Gilchrist, RB, none Mike Kellogg, RB, Santa Clara Pat Matson, G, Oregon Henry Sorrell, LB, Tenn.-Chatt. Lonnie Wright, DB, Colorado St.

FROM HOUSTON OILERS Dan Brabham, LB, Arkansas Joe Bob Isbell, G, Houston Willie Lee Jones, DE, Kansas St. Bob Poole, TE, Clernson Andy Rice, DT, Texas Southern FROM KANSAS CITY CHIEFS

THE PLAYERS

Chris Burtord, SE, Stanford Sherrill Headrick, LB, Tex. Christian Bobby Hunt, DB, Auburn Al Reynolds, G, Tarkio Fletcher Smith, DB, Tennessee St.

FROM NEW YORK JETS Solomon Brannan, DB, Morris Brown Bill Brown, T, Texas-El Paso John Matlock, C, Miami (Fla.) Pete Perreault, G, Boston U, Jim Waskiewicz, C/LB, Wichita St.

FROM OAKLAND RAIDERS

Dan Archer, T, Oregon Estes Banks, RB, Colorado Nate Johns, RB, San Diego St. Rod Sherman, FL, Southern Cal Richard Sligh, DT, N. Car. Central

FROM SAN DIEGO CHARGERS Frank Buncom, LB, Southern Cal. Jim Griffin, DE, Grambling Frank Marsh, RB, Oregon St. Dick Van Raaphorst, PK, Ohio St. Ernie Wright, T, Ohio St.



KI-JANA CARTER – HB

Ht: 5-10 Wt: 222 College: Penn State 3rd year in NFL

1996 Games-Starts: 16-4 Career Games-Starts: 16-4 Acquired: D1 '95 (1st overall) Birthdate: 9/12/73

Top pick from 1995 NFL draft highlights Bengals rushing plans for 97....Returned last season from major knee surgery which had sidelined him for all of '95, and showed steady improvement in his rhythm and power as season went on ... Spent most of season as backup HB to Garrison Hearst, but was lead rusher in goal-line situations and finished second on team to Carl Pickens in TDs with 9... Contract status as of 6/23/97: In third season of a seven-year deal.

COACH JIM ANDERSON SAYS: "If Ki-Jana can pick up where left off, with the production and effort he was showing at the end of last season, we'll be a fine football team. There's no question we want to give him the ball and let him make things happen."

1996: Started Games 1-4 ... In backup role for Games 5-16 ... Had season-high 63 rushing yards in victory Sept. 15 vs. New Orleans, including season-long 31-yard run for TD in 2nd quarter ... Scored 8 of his 9 TDs in the final 9 games (Bruce Coslet's term as head coach)

Scored twice in Coslet's head coaching debut Oct. 27 vs. Jacksonville; one-yard TD run with 6:10 to play broke 14-14 tie in third quarter; fouryard TD run with 3:32 remaining extended lead to 28-14 in eventual 28-21 victory ... Scored on one-yard run in third quarter Nov. 3 at Baltimore as Bengals began comeback from a 21-3 halftime deficit to 24-21 win ... Scored twice in victory Nov. 10 vs. Pittsburgh, on oneyard run in 2nd quarter to tie score at 10-10, and on 12-yard reception with 6:39 remaining that put Bengals ahead to stay at 31-24 ... Had oneyard TD run Nov. 17 at Buffalo ... His 22-yard rushing gain Dec. 1 at Jacksonville was longest of game by either team ... Had 9-yard TD run Dec. 15 at Houston, giving Bengals 21-6 lead ... Scored on one-yard run Dec. 22 vs. Indianapolis as Bengals took 17-10 lead in 2nd quarter

... Finished second among RBs with 22 receptions for 169 yards ... Season-high 5 catches Sept. 1 at St. Louis (for 22 yards) ... Long catch was 20 yards Sept. 8 at San Diego ... Posted season-high rushing average of 9.0 yards Dec. 1 at Jacksonville (4-36).

1995: Drafted by Bengals in first round (1st overall) ... Signed July 19... Slowed early in training camp by sore right Achilles tendon and missed first two preseason games Returned to practice at full speed Aug. 13... Had 3 carries Aug. 17 at Detroit, including 8-yard gain, but suffered torn ACL in left knee on (hird carry ... Placed on injured reserve list Aug. 22... Had surgery Aug. 25 by Dr. James Andrews in Birmingham, Ala... Stayed in Birmingham for initial rehab until Oct. 1, then rejoined Bengals to rehab In Cincinnati for rest of season ... To get Carter in '95 draft, Bengals traded up in round one for first time in franchise history; Cincinnati obtained No. 1 overall pick from Carolina for Nos. 5 & 36 picks.

COACH KEN ANDERSON SAYS: "KI-Jana is our guy. He's going to carry the load for us running the ball. It's his second season back after the knee injury, so it should be the season he really breaks loose."

COLLEGE: Consensus first-team All-American in 1994, his final season at Penn State ... Bypassed last year of college eligibility to enter NFL draft ... Rushed for 1539 yards on 198 carries in '94, setting school

52 -

records for season rushing average (7.8) & 100-yard games (9) ... Runner-up in '94 Heisman Trophy voting, and finalist for Doak Walker and Maxwell awards; voted Back of the Year by Touchdown Club of Washington, D.C. ... Capped stellar season with 156 yards on 21 carries and 3 TDs in Rose Bowl victory over Oregon ... Averaged 6.6 yards per carry in '93; first Penn State player to top 6.0 mark since Curt Warner in 1981 ... Averaged 6.3 yards rushing as a freshman in '92... Spent '91 season as a redshirt while recovering from minor knee surgery.

PERSONAL: Hometown is Westerville, Ohio, where he began his youth football career at age 10 on team nicknamed Bengals ... Senior prep All-American at Westerville South HS Earned three prep letters as a guard on varsity basketball team ... Full name is Kenneth Leonard Carter ..., Ki-Jana (pronounced "KEE-john-a") is a nickname; means "young man" in Swahili ... Marketing major at Penn State.

	KI-J/	ANA CARTE	R'S STAT	ISTICS	-	
YEAR	TEAM		shing TT YDS	AVG	LG	TD
1995	Cincinnati	INJURED	RESERVE	1.10		
1996	Cincinnati	16-4	91 264	2.9	31	8
		Rec	eiving			
YEAR	TEAM	NO	YDS	AVG	LG	TD
1995	Cincinnati		ED RESERVE		20	
1996	Cincinnati	22	169	7.7	20	
			oring	-	0.010	DTO
YEAR	TEAM	TDs TD-		TD-Rt	2-PtC	PTS
1995	Cincinnati		D RESERVE			
1996	Cincinnali	9	8. 1	0	0	54
	CAR	TER'S 1996	GAME-BY	-GAME	_	
			shing			
OPPONE	NT	ATT	YDS	AVG	LG	TE
at St. Lou	is		14	1.0	9	(
at Sarr Die	:90 ans	7-	13	1.9	9	
New Orlea	ans	19	63	3.3	31 5	
Denver			13	26	2	1.1
Houston	rgh	- 2	13	6.5	10	
at Pritsou	rgn ancisca	2 A	14	3.5	B	
di Sdi) Fite	ille	R	27	34	6	
of Raltime	Me	3	3	1.0	3	1.1
Dittehural	1	4	6	1.5	4	
al Bulfalo	and a construction of the second seco	6	12	2.0	3	
Atlanta		0	0		-	
at Jackso	nville	4	36	9.0	22	
Baltimore		2	-4	2.0	5	3
at Housto	n	4	25	6.3	11	
Indianapo	ilis	7	18	2.6	15	-
TOTALS		91	264	2.9	31	1
		Rec	eiving YDS	AVG	LG	TI
0000	TATT					
OPPONE					6	
at St. Lou	iīs	.5	22	4.4	6	
at St. Lou at San Di	iīs ega	5	22 20	4.4	20	
at St. Lou at San Di New Orle	iis ega ans		22 20 15	4.4 10.0 7.5		
at St. Lou al San Di New Orle Denver Houston	iīs ego ans	5 2 2 2 2 0	22 20	4.4	20 8	
at St. Lou al San Di New Orle Denver Houston	iīs ego ans	5 2 2 2 2 0	22 20 15 14 0	4.4 10.0 7.5 7.0	20 8 14	
at St. Lou at San Di New Orle Denver Houston at Pittsbu at San Fr	JIS ego ans Irgh ancisco	5 2 2 2 0 0 3	22 20 15 14 0 25	4.4 10.0 7.5 7.0 8.3	20 8 14	
at St. Lou at San Di New Orle Denver Houston at Pittsbu at San Fr Jacksony	ils ego ans rrgh ancisco	2 2 2 0 0 3	22 20 15 74 0 25 8	4.4 10.0 7.5 7.0	20 8 14	
at St. Lou at San Di New Orle Denver Houston at Pittsbu at San Fr Jacksony at Ballim	ils ego ans urgh ancisco ille	5 2 2 0 0 3 1	22 20 15 14 25 8 0	4.4 10.0 7.5 7.0 8.3 8.0	20 8 14 18 8	
at St. Lou at San Di New Orle Denver Houston at Pittsbu at San Fr. Jacksony at Ballim Pittsburg	ils ego ans righ ancisco ille ancisco ille ancisco	5 2 2 0 0 3 1 1	22 20 15 14 0 25 8 0 12	4.4 10.0 7.5 7.0 8.3	20 8 14	
at St. Lou at San Di New Orle Denver Houston at Pittsbu at San Fr Jacksony at Baltim Pittsburg at Butfalo	ils ego ans rrgh ancisco rille 	5 2 2 2 0 0 3 1 1 0	22 20 15 74 0 25 8 0 12 0	4.4 10.0 7.5 7.0 8.3 8.0	20 8 14 18 8	
at St. Lou at San Di New Orles Denver Houston at Pittsbu at San Fr Jacksonv at Baltim Pittsburg at Bulfalo Atlanta	ns ego ans urgh ancisco ancisco ille ore 	5 2 2 0 0 3 1 1 0 1 0	22 20 15 74 25 8 0 12 0 0	4.4 10.0 7.5 7.0 8.3 8.0 12.0	20 8 14 18 8 12	
at St. Lou at San Di New Orle Denver Houston at Pittsburg at San Fe Jacksonv at Baltim Pittsburg at Buffalc Atlanta at Jackso	ns ego ans singh ancisco ille noré n h oré singh ancisco singh ancisco singh ancisco singh ancisco singh ans singh ancisco singh ans ans ans ans ans ans ans ans ans ans	5 2 2 2 0 0 3 1 0 0 0 3 1 0 0 0 0 1 0 0 0 0 0 1 0 0 0 0	22 20 15 14 0 25 8 0 12 0 12 0 17	4.4 10.0 7.5 7.0 8.3 8.0 12.0	20 8 14 18 8 12 12 17	
at St. Lou at San Di New Orle Denver Houston at Pittsburg at Buffator at Buffator at Buffator at Jackson Baltimore	ns ego ans rrgh ancisco rille ors ancisco rille ancisco ri rille ancisco rille ancisco	5222000310000000000000000000000000000000	22 20 15 74 0 25 8 0 12 0 0 17 13	4.4 10.0 7.5 7.0 8.3 8.0 12.0 17.0	20 8 14 18 8 12 17 7	
at St. Lou at San Di New Orle Denver Houston at Pittsburg at Buffator at Buffator at Buffator at Jackson Baltimore	ns ego ans ancisco ancisco ille b ancisco ans b b ancisco ans b b ancisco ans ancisco ans ancisco ans ancisco ans ans ans ans ans ans ans ans ans ans	5 2 2 2 0 0 3 1 0 0 0 3 1 0 0 0 0 1 0 0 0 0 0 1 0 0 0 0	22 20 15 14 0 25 8 0 12 0 12 0 17	4.4 10.0 7.5 7.0 8.3 8.0 12.0	20 8 14 18 8 12 12 17	

53

THE PLAYERS



ANDRE COLLINS – LB

Ht: 6-1 Wt: 234 College: Penn State 8th year in NFL

1996 Games-Starts: 14-0 Career Games-Starts: 105-80 Acquired: FA '95 Birthdate: 5/4/68 55

Smart and agile veteran returns for third Cincinnali season, pending resolution of '97 contract ... Slated to move to inside LB position with switch to 3-4 defensive scheme ... Slowed last season by late signing and by a September hamstring injury, but played final 14 games and finished second in special teams tackles (16) Former Redskin has a track record of big-play production, with 10 career interceptions, 22.5 sacks and 6 forced lumbles Excellent on pass coverage ... Has started 7 career playoff games (second only to DE/NT Tim Johnson on Bengals roster), including Washington's Super Bowl XXVI victory over Buffato ... Contract status as of 6/23/97: Unsigned; unrestricted free agent with Bengals holding right of first refusal.

COACH MARK DUFFNER SAYS: "Andre showed us really good foot speed and agility in mini-camp. He's got good body control, and a veteran's knack for anticipating the right spot to be. If he gets his contract worked out, he'll play at the open-side inside linebacker spot, and we also leel he can help us in 'nickel' and 'dime' situations."

1996: Missed entire preseason schedule; did not sign until Aug. 22 ... Inactive for Games 1-2 due to hamstring pull ... Played in Games 3-16 ... Total of 16 special teams tackles (10 solo) was second on team to Leonard Wheeler's 17 ... Also finished second on team in coaches' compilation of special teams "key blocks" with 5, behind only Eric Bieniemy (6) ... Had 6 special teams tackles (4 solo) in victory Oct. 27 vs. Jacksonville, and named by coaches as special teams Player of the Week ... Had 2 solo tackles and 1 tackle-for-loss on defense Oct. 20 at San Francisco.

PREVIOUS SEASONS — 1990: Drafted by Washington in second round (46th overall) ... Assumed starting position immediately, due to training camp holdout by Ravin Caldwell ... Started every game and tied Dexter Manley's team rookie record with 6 sacks ... Fifth on the team with 93 tackles ... Had nine tackles and one-half sack in playoff victory over Philadelphia ... Had two sacks Dec. 22 at Indianapolis ... Chosen to all-rookie teams by *Pro Football Weekly* and *Football News*... Only the second rookie ever to start every game for Washington coach Joe Gibbs. **1991:** Switched from left to right linebacker at the start of training camp ... Led eventual Super Bowl champs in tackles with 151. including 13 on Nov. 24 vs. Cowboys and 13 on Dec. 15 vs. Giants

Had 15-yard interception return for a TD Nov. 10 vs. Atlanta. **1992:** Missed two games with back injury, and played hurt most of the second half of campaign ... Still linished season with 116 tackles ... In 20-17 victory Dec. 13 vs. Dallas, had key tackle that forced Emmitt Smith to fumble in the end zone, resulting in the game-winning points ... Had season-high 15 tackles vs. Dallas. **1993:** Underwent surgery before the season for herniated disc ... Reported healthy to training camp, but suffered stretched medial collateral ligament in right knee in final preseason game, and missed the first three games of regular season Returned to action Oct. 4 at Miami, and led team with 12 tackles ... Had three sacks Oct. 17 at Arizona ... Had 10 tackles, one sack and one interception Nov. 30 vs. Indianapolis ... Finished the year with 6 sacks,

- 54 -

tying career high, and third straight season of 100-plus tackles, 1994: Led Redskins in tackles for the second time in his career; credited in Washington system with 171 total ... Had 106 solos, which also led the team ... Had 92-yard interception return for TD on Dec. 4 at Tampa Bay, and also scored on a 21-yard return Oct. 23 at Indianapolis ... Only Redskins defender to score two TDs during season ... Led the team in tackles in six games, and credited with career-high 20, most by any Redskin all season, in Dec. 24 finale at Rams Played 90% of leam's delensive snaps (1041 of 1160) ... Had 1.5 sacks and four OB "hurries" Dec. 11 at Arizona ... Credited with 18 tackles Oct. 16 vs. Arizona, 1995: Signed May 7 with Bengals as unrestricted free agent ... Played 16 games for second straight season Played mostly on nickel unit early in season, but started last 5 games at RLB, following injury to James Francis ... Led Bengals LBs in interceptions (2) and tackles-for-loss (5); tied for LBs lead in passes defensed (6) and was second among LBs in sacks (4.0) ... Made key early play in season-opening victory at Indianapolis, intercepting 1st-quarter Craig Erickson pass at Bengals 37 with Colts leading 7-0 ... Intercepted Dan Marino pass at Bengals 10 in 1st guarter Oct. 1 vs. Miami, with 3-yard return; also had 3 solo tackles ... Had 6 tackles (5 solo) and 12-yard sack Nov. 19 vs. Pittsburgh ... Tied for team lead with 6 tackles and led team with 5 solo in Nov, 26 win at Jacksonville; added 7-yard sack on Steve Beuerlein in 4th guarter ... Season-high 9 tackles Dec. 3 at Green Bay ... Had 2 sacks for 11 yards and a pass defensed in Dec. 10 victory vs. Chicago; played every defensive snap ... Had 7 tackles, including 2 for losses, Dec. 17 at Cleveland ... Played season-high 76 snaps in Dec. 24 victory vs. Minnesota ... Played 266 special teams snaps, second on team to Leonard Wheeler.

COLLEGE: Named first-team All-American as a Penn State senior by Football Writers Association Finished year with 130 tackles, thirdhighest in Penn State history ... Also only the third Nittany Lion to post back-to-back seasons of 100 tackles ... Started college career as a salely.

	A	NDRE	COLL	INS	STA	TISTICS	-		
			D	efens	se				
YEAR	TEAM	G-S	TKL	AST	тот	SACKS- YDS	INT	FF	FR- YDS
1990	Washington	16-16	54	39	93	6-38	0	0	0-0
1991	Washington		91	60	151	3-23	2	2	0-0
1992	Washington		61	55	116	2-10	1	0	1-40
1993	Washington		59	45	104	6-46	1	2	0-0
1994	Washington		106	65	171	1.5-11	4	2	1-16
1995	Cincinnati	16-5	50	12	62	4-30	2	0	0-0
1996	Cincinnati	14-0	6	6	12	0-0	0	0	0-0
CARE	ER	105-80	427	282	709	22.5-158	10	6	2-56
			Inte	rcept	ions				
YEAR	TEAM		NO		DS	AVG	1	G	TD
1990	Washingto	n	0	_	Ø		-	_	0
1991	Washingto		2		33	16.5		18	3

PERSONAL: Born in Riverside, N.J. ... Standout three-sport athlete at Cinnaminson HS ... He's 12th of 19 children (12 sisters, 6 brothers) ... Two older brothers, Gerry and Phil, played at Penn State.

55

1

4

2

0

10

59

5

3

0

250

150

59:0

37.5

5.0

1.5

25.0

1992

1993

1994

1995

1996

CAREER

Washington

Washington

Washington

Cincinnati

Cincinnali

59

5

92

3

92

2

0

0

3

(Andre	Collins — co	nt'd)	Scoring			
YEAR	TEAM	TDs	TD-Int.Rt.	TD-FR.Rt.	S	PTS
1991	Washington	1	1	.0	0	6
1994	Washington	2	2	Q	0	12
CAREE	R	3	3	0	0	18

MISCELLANEOUS STATISTICS: Tackles-for-Loss (22) — 1990 (2), 1991 (4), 1992 (1), 1993 (2), 1994 (7), 1995 (5), 1996 (1). Passes Defensed (23) — 1991 (2), 1992 (4), 1993 (5), 1994 (5), 1995 (6), 1996 (1). Kickoff Returns (2-(-3)) — 1994 (1-0), 1995 (1-(-3)). Special Teams Tkl.-Ast.-Tot. (21-9-30) — 1990 (4-2-6), 1995 (7=1-8), 1996 (10-6-16): Special Teams Misc. — 1994 (1 FR for 0 yards).

	-	- 1	De	SEAS fense		_			
YEAR	TEAM	G-S	TKL	AST	TOT	SACKS- YDS	INT- YDS	FF	FR
1990	Washington	2-2	13	1	14	0.5-0.5	0-0	0	0
1991	Washington	3-3	13	2	15	1-5	0-0	0	0
1992	Washington	2-2	7	0	7	0-0	0-0	0	0
CAREE	R	7-7	33	3		1.5-5.5	0-0	0	0
1			JOF	IN (COF	PELAN	ID -	- D	
ł	8	Co	l: 6-3 ollege h vea	: Ala			G	56	2

1996 Games-Starts: 13-13. Career Games-Starts: 55-55 Acquired: D1 '93 (5th overall) Birthdate: 9/20/70 7/4

Again among NFL's top DEs against the run (n '96, Copeland led Bengals in tackles-for-loss (8) despite missing three early-season games and half of another game with hamstring problems ______ Tied for 3rd on learn in sacks (3), and led DL with 6 passes defensed ______ Played RDT in nickel package ______ Second on learn to Dan Wilkinson in QB "hurries" (22) _____ Contract status as of 6/23/97: In final season of four-year deal.

COACH DICK LeBEAU SAYS: "I'm really looking forward to working with John. From everything I've been told, he's a quality person and player. He has good upfield speed and strength at the point of attack. Everyone felt he'd be an outstanding player, given where he was taken in the draft, and he's lived up to that."

1996 PARTICIPATION: Played only one preseason game due to hamstring pull, and aggravated injury midway through Game 1 at St. Louis ... On inactive list for Games 2-3 ... Started Game 4 vs. Denver, but inactive again due to hamstring for Game 5 vs. Houston ... Started in Games 6–16, but still slowed by hamstring through Game 8.

1996 HIGHLIGHTS: Credited with 4 OB hurries in only 37 snaps before suffering hamstring injury Sept. 1 at St. Louis ... Forced fumble against Terrell Davis on Sept. 29 vs. Denver, with Bengals' James Francis recovering to halt Bronco drive at Cincinnati 4-yard line; also credited with half-sack, teaming with Tim Johnson to drop John Elway ... Sacked Steve Young (6 yards) in 4th quarter Oct. 20 at S.F. ... Sacked Mark Brunell (6 yards) to halt drive in victory Oct. 27 vs. Jacksonville; also had 2 deflected passes and 3 hurries ... Had 5 tackles-for-loss, highest game total of season by a Bengal, among 8 total stops Nov. 17 at Buffato ... Had 4 solos (one for loss) and 3 hurries in Nov. 24 win vs. Atlanta ... Had 3 solos and 2 hurries in victory Dec. 8 vs. Baltimore ... Strong finish Dec. 22 vs. Indianapolis with 3 tackles (2 solo), 2 hurries and a half-sack.

PREVIOUS SEASONS — 1993: Drafted by Bengals in 1st round (5th overall)... Signed Aug. 13... Led team in tackles-for-loss (8) ... According to coaches' stats, also led defensive line in forced fumbles (3) and passes defensed (4) ... Showed knack for timing jumps to bat down passes ... Missed two games, but played 77.2 percent of defensive snaps for the year, fourth-most on team and most of front seven ... Had dominant game, including sack and forced fumble, vs. Jets Nov. 21, but suffered knee sprain ... Came back from injury after missing two games, a week sooner than anticipated. **1994:** Started Games 1-9, but sidelined with sprained ankle during first guarter Nov. 6 at Seattle

Missed the next four games ... Returned to starting lineup Dec. 11 at Giants, though he still was limping at the time ... Credited in coaches' reports for a "gutsy" effort at Giants as he led line with 5 solo tackles Led or tied for line lead in tackles in 5 of 11 games in which he played all the way ... Played 93.4% of defensive snaps (680 of 728) in his 11 games ... Team-leading total of 9 tackles-for-loss was 4 more than nextbest player ... Played tackle in nickel defense ... Best tackles day was 8 solos Oct. 30 vs. Dallas ... Had seven tackles (six solo) and six-yard sack Sept. 25 at Houston. 1995: Led defense not only in sacks, bul in OB hurries (23), tackles-for-loss (8) and batted passes (3) ... Led line with career-high 61 tackles (53 solo) ... Had 6-yard sack, 4 hurries and batted pass in Sept. 3 win al Indianapolis ... Led line with 7 tackles (5 solo) Sept. 17 at Seattle and had 2 sacks for 16 yards against QB Rick Mirer ... Played in Seattle despite being bothered by low back pain ... Had 8-yard sack on Dan Marino Oct. 1 vs. Miami, pushing Dolphins back to Bengals 18 and forcing field goal ... Forced fumble Oct. 29 against Cleveland's Ernest Hunter, stopping drive at Bengals 15 and setting up Cincinnati FG drive ... Had Bengals' only blocked FG of season, Nov. 26 at Jacksonville, preserving 7-7 halftime tie in eventual Cincinnati victory ... Led defensive line with 93 special teams plays ... Credited by coaches for "near-perfect" performance in Dec. 10 win vs. Chicago; led line with 6 tackles (all solo), had 4 hurries and 1 batted pass ... Tied with Artie Smith for line lead with 2 forced fumbles ... Cited by coaches for only 4 missed assignments in 1089 plays, lowest ratio on defensive unit ... Second on team to FS Darryl Williams with 1089 scrimmage snaps; played 96.7% of defensive snaps (1089 of 1126).

COACH TIM KRUMRIE SAYS: "John had a good year last year, but because of a few injuries, he wasn't as productive as we know he can be. He's the type of guy who gets a little behind when he misses time. But when he can play every down, he gets on a roll."

COLLEGE: Consensus All-American credentials at Alabama led to his being the first defensive lineman selected in NFL draft ... As Alabama senior, had 11.5 sacks, 65 tackles and 22 tackles-for-loss ... Spent freshman and sophomore seasons at Hinds (Miss.) JC.

PERSONAL: Born in Lanett, Ala. ... Attended Valley (Ala.) HS, lettering in football and basketball.

-	JC	DHN C	OPEL	AND	'S ST	ATISTICS	S		
			[Defen	se				
YEAR	TEAM	G-S	TKL	AST	TOT	SACKS- YDS	INT- YDS	FF	FR- YDS
1993	Cincinnati	14-14	43	5	48	3-18	0-0	2	0-0
1994	Cincinnati	12-12	36	5	41	1-6	0-0	1	0-0
1995	Cincinnati	16-16	53	8	61	9-61	0-0	2	0-0
1996	Cincinnati	13-13	35	8	43	3-18.5	0-0	1	0-0
CARE	ER	55-55	167	26	193	16-103.5	0-0	6	0-0

MISCELLANEOUS STATISTICS: Passes Defensed (11) — 1994 (1), 1995 (4), 1996 (6). Special Teams Misc. — 1995 (1 blocked FG)

	UUFE	LANL	101	330	GAME-		WE -	1	
OPPONENT	TKL	AST	TFL*	TOT	SACKS- YDS	INT- YDS	PD	FF	FR- YDS
at St. Louis	(N	OACTIVE	Ĭ.	2	0-0	0-0	0	0	0-0
New Orleans Denver Houston	3	ACTIVE	0	â	0.5-5	0-0	0	Т	0-0
at Pittsburgh	4	0	0	4 2	0-0 1-6	0-0 0-0	0	0	0-0 0-0
Jacksonville	2	0 T	0	22	1-6 0-0	0-0 0-0	21	0	0-0
Pittsburgh at Buffato	3	20	15	5	0-0	0-0 0-0	20	0	0-0
Atlanta at Jacksonville	1	0	0	4 2	0-0	0-0 0-0 0-0	0	0	0-0 0-0 0-0
Baltimore al Houston Indianapolis		0	0	1 3	0-0 0-0 0.5-1.5	0-0 0-0	0	0	0-0
TOTALS	27	8	8	43	3-18.5	0-0	6	1	0-0

NOTE: Tackles for Toss (TFL) count as solo tackles (TKL) in career statistics



JEFF COTHRAN - FB

Ht: 6-1 Wt: 249 College: Ohio State 4th year in NFL

1996 Games-Starts: 11-11 Career Games-Starts: 39-28 Acquired: D3 '94 (66th overall) Birthdate: 6/28/71



Enters '97 season having started 28 of last 36 Bengals games, but faces battle to regain starting job ... Sidelined briefly in November of last season with leg injury, and finished year in No. 2 FB role ... Has good hands and quick feet for the FB position ... Contract status as of 6/23/97: One-year contract for 1997.

COACH JIM ANDERSON SAYS: "Jelf was having a good year last year until he got hurt, and that set him back. The important thing for him is not to lose focus on doing his job, and to not worry about things he can't control. If he'll just concentrate on being as good as he can be, the rest will take care of itself."

1996 PARTICIPATION: Started Games 1-11 ... On inactive list Games 12-16 ... Suspended for club disciplinary reasons for Game 14.

1996 HIGHLIGHTS: Was primary lead blocker for Garrison Hearst as Hearst took control of rushing duties in Games 4-7 with 75-yard pergame average ... Had 11-yard reception for key first down on drive for winning TD Nov. 10 vs. Pittsburgh ... Rushed for season-high 25 yards on 5 carries, including 2-yard TD run, on Oct. 6 vs. Houston ... Had 2 receptions for 17 yards Oct. 13 at Pittsburgh, and 2 receptions for 12 yards Sept. 8 at San Diego.

PREVIOUS SEASONS — 1994: Drafted by Bengals in 3rd round (66th overall) ... Scored a TD the first time he touched the ball as a pro, running 7 yards to end zone after taking a shovel pass from holder Lee Johnson on a fake field goal try Oct. 16 at Pittsburgh ... Made debut as a scrimmage rusher Oct. 23 at Cleveland ... Had most rushing yards (21 on 7 carries) Dec. 11 at Giants ... Tied for second in press-box stats for special teams tackles (12) ... Second on team in coaches' listing of "total hits" on kickoff coverage team ... Inactive list for regular season opener, but played in next six games ... Inactive Oct. 30 vs. Dallas ... Played next four games before taking starting role Dec. 4 vs. Pittsburgh 1995: Starfed career-high 13 games ... Improved his per-carry rushing

58 -

average over rookie season (3.9 to 3.3) and doubled his reception total from rookie year... Top combined yardage game was 27 on Sept. 10 vs. Jacksonville (1-9 rushing, 2-18 receiving) ... Top rushing game was Oct. 1 vs. Miami (2-18), which included season-long 15-yard run Long reception was 15 yards Nov. 26 at Jacksonville ... Threw key block for Jeff Blake Nov. 5 vs. Oakland on Bengals' only two-point conversion of season ... Special teams starter on KOR and FG units; also contributed on kickoff coverage team.

COLLEGE: Not a featured runner at OSU, but made All-Big Ten lirst team as a senior in *Poor Man's Guide to the NFL Draft*... Had only 41 carries as a senior, but was credited with 51 knockdown blocks ... Averaged 4.8 yards per carry during career ... Rushed for 105 yards on 7 carries, including 39-yard TD, in 1991 college debut vs. Arizona.

PERSONAL: Attended Middletown (Ohio) HS ... High school FB coach Jim Place called him "the ultimate team player" ... Sports & leisure studies major at Ohio State.

	JEF	F COT	HRAN	'S STA	TISTICS		
			Rush	ing			
YEAR	TEAM	G-5	S AT	TYD	S AVO	LG	TD
1994	Cincinnati	14-4	4 2	6 8	5 3.3	3 13	C
1995	Cincinnati	14-1:	3 1	6 6	2 3.9	15	0
1996	Cincinnati	11-1	1 1	5 4	4 2.9	9 9	1
CAREE	R	39-28	3 5	7 19	1 3.4	1 15	1
			Recei	vina			
YEAR	TEAM	N	0	YDS	AVG	LG	TD
1994	Cincinnati	-	4	24	6.0	8	1
1995	Cincinnati		8	44	5.5	15	0
1996	Cincinnati		7	49	7.0	14	0
CAREE	R	1	9	117	6.2	15	1
			Scor	ina			
YEAR	TEAM	TDs	TD-R	TD-P	TD-Rt	2-PtC	PTS
1994	Cincinnati	1	0	:1	0	0	6
1995	Cincinnati	0	0	0	0	0	0
1996	Cincinnati	1	1	0	0	0	6
CAREE	R	2	1	1	0	0	12

MISCELLANEOUS STATISTICS: Kickoff Returns No.-Yds. (1-11) — 1996 (1-11). Special Teams Tkl.-Ast.-Tot. (11-3-14) — 1994 (10-2-12), 1995 (0-1-1), 1996 (1-0-1).

RULING THE RATINGS

The Bengals' defense finished the 1996 season as the AFC leader in aggregate passer rating by opponents. Cincinnati allowed opposing passers a combined rating of only 66.1. Buffalo ranked second in the conference at 66.8.

Cincinnati ranked third in the NFL, behind Green Bay (55.4) and Dallas (65.3).

Among factors which go into the computer rating, the Bengals ranked only 29th in fewest passing yards allowed (3826). But Cincinnati had 12 more Interceptions than TD passes allowed (34-22), and the Bengals' defensive pass completion percentage of 55.9 ranked 10th in the NFL.

- 59 -

THE PLAYERS



JOEL DAVIS - G

Ht: 6-5 Wt: 310

College: Army 1st year in NFL

1996 Games-Starts: 0-0 Career Games-Starts: 0-0 Acquired: CFA '96 Birthdate: 4/6/73

A college free agent signee in spring of '96, Davis begins his Bengals contract this season after spending '96 tulfilling his obligation to U.S. Military Academy ... Participated in '97 Bengals mini-camp and has been cleared by the Army for full Bengals participation in '97 season ... Will be allowed to meet remainder of his military obligation with Kentucky National Guard during off-season ..., Contract status as of 6/23/97: In first season of a two-year deal.

COACH PAUL ALEXANDER SAYS: "Joel is a smart, strong player who's working very hard to learn pro techniques. He was a tenacious run blocker in college, and he was known for always playing with a great attitude. He's got the desire and physical ability to play in the NFL."

1996: Guard prospect was on Military Reserve list the entire season ... Signed with Bengals April 26 as college free agent ... Only participation with team was in spring/summer mini-camps and in early portion of training camp ... Placed on Military Reserve list on July 24.

COLLEGE: Devastating run-blocker in Army's wishbone offense, he earned all-ECAC first-team honors in '95 and was named to *Football News*' All-Independent first team ... Played in East-West Shrine Game following season ... Played defensive line his first two West Point seasons before switching to guard as a junior.

PERSONAL: Hometown is Binghamton, N.Y. ... Attended Binghamton HS ... College major was American legal system ... Has two older brothers who also played football for Army ... Full name is Joel Eric Davis.

PB AND THE HALL OF FAME

Paul Brown, founder of the Cincinnati Bengals, was enshrined in the Pro Football Hall of Fame in 1967, and the lengthy list of other Hall of Famers with ties to Brown grows by one this year with the induction of Don Shula.

Shula, winningest coach in NFL history, played defensive back in the NFL and was the lone rookie on Brown's defending NFL champion Cleveland Browns in 1951.

WR Charlie Joiner, who played for the Bengals under Brown from 1972-75, was elected to the Hall of Fame in the 1996 class of inductees. Also, 13 other players Brown coached for the Cleveland Browns are in the Hall of Fame. They are: Doug Atkins, DE, 1953-54; Jim Brown, FB, 1957-65; Willie Davis, DE, 1958-59; Len Dawson, QB, 1960-61; Len Ford, WR, 1948-58; Frank Gatski, C, 1946-56; Lou Groza, T/PK, 1946-59; Dante Lavelli, WR, 1946-56; Mike McCormack, T, 1954-62; Bobby Mitchell, RB/WR, 1958-61; Marion Motley, FB/LB, 1946-55; and Bill Willis, G, 1946-53.

Former assistant coaches under Paul Brown who are in the Hall of Fame are Weeb Ewbank and Bill Walsh. Also in the Hall of Fame is Forrest Gregg, hired by Brown as Bengals head coach in 1980.

60 .



GERALD DIXON – LB

Ht: 6-3 Wt: 250 College: South Carolina 6th year in NFL

1996 Games-Starts: 16-1 Career Games-Starts: 59-10 Acquired: UFA (Balt.) '96 Birthdate: 6/20/69

Powerful player who hasn't missed a game in three seasons, Dixon lends bulk and experience to linebacking corps ... Joined Bengals as free agent in '96, and backed up both outside LB positions, as well as at nickel DE ... Tied for 3rd on club in special teams tackles Contract status as of 6/23/97: In linal season of a two-year deal.

COACH MARK DUFFNER SAYS: 'Gerald did a good job in minicamp of picking up our schemes, and he impresses me on film as being a hard-nosed player. He can be an anchor against the run and also provide some pass rush. He could play either outside linebacker position, but he'll go into training camp on the right side, which is usually away from the offense's tight-end side."

1996 PARTICIPATION: Started Game 2 at San Diego at RLB for injured Ricardo McDonald Played as reserve in Games 1 and 3-16.

1996 HIGHLIGHTS: Sealed the victory that put the Bengals at 500, with interception of Jim Harbaugh pass at Cincinnati 10-yard line on final play of season finale Dec. 22 vs. Indianapolis ... Had 4 tackles (2 solo) in starting assignment Sept. 8 at San Diego; noted in coaches' evaluations for strong play over tight end and against the run ... Made 4 solos in just 12 plays Oct. 6 vs. Houston, including stop of Eddle George for no gain on 3rd-and-2 play in 4th quarter ... Had 2 solos Oct. 13 at Pittsburgh ... Had season-high 5 tackles (3 solo) Nov. 17 at Buffalo

.... Credited by coaches for overall play while sharing nickel DE spot with Ricardo McDonald on Nov. 24 vs. Atlanta ... Had 4 solos Dec. 1 at Jacksonville, and pressure on QB Mark Brunell to help force incompletion on 3rd-and-goal from Bengals 2 in 4th quarter ... Earned coaches' designation for special teams Hit of the Week for block on kickoff return Nov. 17 at Buffalo.

PREVIOUS SEASONS - 1992: Drafted by Cleveland in 3rd round (78th overall) ... Signed July 15 ... On injured reserve list (ankle) from Sept. 2 through conclusion of season. 1993: Played primarily on special teams in first active NFL season ... Made regular season debut Sept. 26 at Indianapolis ... Partially blocked a Rick Tuten punt Nov. 14 al Seattle ... Season-high three special learns tackles Nov. 21 vs. Houston. 1994: Finished tled for third with 19 special learns tackles, plus a blocked punt and an onside kick recovery ... Blocked punt came against Bengals' Lee Johnson in third quarter of Oct. 23 victory vs. Cincinnatl; Travis Hill recovered in end zone for Browns TD ... Had first NFL sack (5 yards) in Nov. 27 victory vs. Houston ... Played in both Cleveland playoff games, 1995: Ended Browns season with career-high 79 tackles, two interceptions, four passes defensed and eight stops on special teams ... Started last six games, and also started Games 1 and 3 ... Scored on 18-yard INT return in fourth quarter of victory Sept. 24 vs. Kansas City ... Had a 30-yard INT vs. Bengals in 29-26 Browns OT victory Oct. 29 at Cincinnati ... Led Browns with 8 solo tackles Nov. 13 at Pittsburgh ... Had 8 solo tackles and 5 assists Dec. 3 at San Diego Also had 13 total stops Nov. 19 vs. Green Bay Recovered errant Tampa Bay punt snap at Bucs' two-yard line Sept. 10 ... Tied for fifth in total special teams tackles (8) ... Made first NFL start in Sept. 3 season opener vs. New England, with 3 tackles on defense and 3 on special teams.

- 61 -

(Gerald Dixon — cont'd)

COLLEGE: Transferred to South Carolina after twice earning All-America honors at Garden City (Kan.) JC Began Gamecocks career as DE, later moved to OLB in 3-4 defense ... Named team's Defensive Player of the Year in '90 Seven sacks in his two Gamecock seasons.

PERSONAL: Hometown is Rock Hill, S.C.... Four-year football letterman at Rock Hill HS, where he also lettered three times in track and basketball... Has made a habit of returning home during by week to host a dinner for Rock Hill football team... Retail management major at South Carolina... Hobbies include cycling and swimming.... Full name is Gerald Scott Dixon.

	G	ERALD	DIX	ON'S	STA	TISTIC	S		
			D	efens	se				
					5	ACKS-			FR-
YEAR	TEAM	G-S	TKL	AST	TOT	YDS	INT	FF	YDS
1992	Cleveland	INJUR	ED RE	SERVI	E	1.1			
1993	Cleveland	11-0	0	0	0	0-0	0	0	0-0
1994	Cleveland	16-0	1	4	5	1-5	0	0	0-0
1995	Cleveland	16-9	42	37	79	0-0	2	0	0-0
1996	Cincinnati	16-1	22	9	31	0-0	1	0	0-0
CARE	ER	59-10	65	50	115	1-5	3	0	0-0
			Inte	rcept	ions				
YEAR	TEAM		NO		DS	AVG		LG	TD
1995	Cleveland	-	2		48	24.0		30	1
1996	Cincinnal	i	1		10	10.0		10	0
CARE	ER		3		58	19.3		30	1
			S	corin	Ig				
YEAR	TEAM	TO	Is T	D-Int.I	Rt. TO	-FR.Rt.		S	PTS
1995	Cleveland	-	1		1	0		0	6
CARE	ER	-	1		1	0	1.1.1	0	6

MISCELLANEOUS STATISTICS: Passes Defensed (8) — 1994 (4), 1995 (4), Kickoff Returns No.-Yds. (1-10) — 1995 (1-10). Special Teams Tkl.-Ast.-Tot. (28-23-51) — 1993 (6-5-11), 1994 (10-9-19), 1995 (5-3-8), 1996 (7-6-13). Special Teams Misc. — 1994 (1 FR for 0 yards, 1 blocked punt), 1995 (1 FR for 0 yards).

	a la constante	a local series in the second sec	the second second second	
DIVONIC	1006	GAME-B	CAME	
	1330	UAIVIE-D	-GAIVIE	-

OPPONENT	TKL	AST	TFL*	TOT	SACKS- YDS	INT- YDS	PD	FF	FR- YDS
at St. Louis	0	D	0	0	0-0	0-0	0	0	0-0
at San Diego	- 7	2	0	4	0-0	0-0	0	0	0-0
New Orleans	0	D	0	0	0.0	0-0	0	D -	0-0
Denver	0	D.	0	0	0.0	0-0	0	0	0-0
Houston		D	0	4	0-0	0-0	0	0	0-0
at Pittsburgh		0	0	2	0-0	0.0	0	0	0-0
at San Francisco	0	0	0	0	0.0	0-0	0	0	0-0
Jacksonville	4	1	0	5	0.0	0.0	0	D	0-0
at Baltimore	0	0	0	0	0.0	0-0	0	0	0-0
Pittsburgh	0	0	0	0	0.0	0-0	0	0	0-0
at Buttato	_ 3	2	D	5	0-0	0-0	0	D	0-0
Atlanta	- 4	0	D	1	0.0	0-0	0	0	0-0
at Jacksonville		0	0	4	0.0	0-0	0	0	0-0
Baltimore	1	2	D	-3	Ú-Ð	0-0	0	D	0-0
at Houston	1	2	D	3	0-0	0-0	0	0	0-0
Indianapolis		- 0	U	0	0-0	1-10	0	.0.	0-0
TOTALS	22	9	0	31	0-0	1-10	0	0	0-0

NOTE: Tackles for loss (TFL) count as solicitackles (TKL) in larger statistics

— POSTSEASON —

1994: 2 games-0 starts; no defensive statistics; 2 special learns tackles (1 solo).

- 62 -



DAVID DUNN – WR

THE PLAYERS

Ht: 6-3 Wt: 220 College: Fresno State 3rd year in NFL

1996 Games-Starts: 16-0 Career Games-Starts: 32-0 Acquired: D5 '95 (139th overall) Birthdate: 6/10/72

Started slowly in '96 due to weight problems in training camp, but developed by mid-season into a dangerous weapon as No. 3 wideout ... Outstanding in clutch situations, with 75 percent of his receptions (24 of 32) on third or fourth down ... Brings size and toughness of a tight end to WR position ... Was team's primary kickott returner, and had most dramatic play of Bengals season with 90-yarder for TD as time ran out in first half of Nov. 10 victory vs. Pittsburgh ... Finished tied for third in special leams tackles with 13 (10 solo) ... Contract status as of 6/23/97: In final season of a three-year deal.

OB JEFF BLAKE ON DUNN: "He's big and tough. He definitely gives you some more options with the offense. He loves to go over the middle."

1996 PARTICIPATION: Played every game for second consecutive season Played 268 special teams snaps (60.2% of total), secondmost on team to Eric Bieniemy (275).

1996 HIGHLIGHTS: Brought a dimension to Bengals offense that hadn't been seen in more than 10 years. Dunn's 32 catches and 509 yards were the most by a No. 3 WR since 1983, when Steve Kreider had 42 for 554 as third WR behind Cris Collinsworth and Isaac Curtis

... Had 84% of his catches (27 of 32) and 87% of his receiving yards (445 of 509) in the 9 games after Bruce Coslet was appointed head coach ..., Led the team in yards-per-catch (15.9) ... Rated in coaches' evaluations with only 2 missed assignments in 287 offensive snaps played ... Made stunning play Nov. 10 vs. Pittsburgh when he returned kickoff 90 vards for TD on the last play of first half; out-raced Pittsburgh's Myron Bell to the end zone, avoiding a tackle that would have rendered the play meaningless; TD lifted Bengals to a 17-17 halftime lie, countering TD Pittsburgh had scored with :05 left in hall, and provided the spark for 34-24 win over AFC Central champs ... Had a role in another big-play kickoff return vs. Pittsburgh, returning 9 yards and lateraling to Jeff Hill to produce 29 more yards ... In addition to kickoff return heroics, also had 5 receptions for 79 yards vs. Steelers ..., Named AFC Special Teams Player of Week after Pittsburgh game ... Had career-high 7 catches for 95 yards and was game's leading receiver in victory Dec. 15 at Houston; had season-high 35 offensive snaps in that game ... In third quarter at Houston, his circus catch for 27 yards on third down sparked a slumbering Bengals offense to its first score of the day in a comeback. victory ... Season-long catch of 40 yards came in victory Dec. 22 vs. Indianapolis, setting up 1-yard Ki-Jana Carter TD run for 17-10 lead ..., Scored game's first TD vs. Indy, on 10-yard pass from Jeff Blake ... Led team with 66 receiving yards (on 3 catches) in Costet's head coaching debut, Oct. 27 vs. Jacksonville,

DUNN ON DUNN: "We opened up our game plan a little last year to adjust to the defenses, and it worked out for me. Teams were doubling up on Carl (Pickens) and Darnay (Scott) and leaving the middle open for me. I can do that. I've been going over the middle my whole career, going back to college."

- 63 -

(David Dunn - cont'd)

1995: Dratted by Bengals in 5th round (139th overall) ... Had no receptions in first 5 games, but broke into stat column with 2 for 47 yards Oct. 8 at Tampa Bay, including season-long 37-yarder and 10varder for TD ... Caught at least one pass in 9 of final 11 games ... Had 7 of his 17 catches in two games against Cleveland, 3-for-42 Oct. 29 vs. Browns and 4-for-30 Dec. 17 at Browns . Had 17-yard catch from David Klingler on late TD drive that sent Oct. 29 game vs. Cleveland into OT ... Had 2 third-down receptions for first downs in second half Dec. 24 vs. Minnesota, each keeping alive scoring drives as Bengals rallied from 21-point deficit to win, 27-24 ... Had 2 receptions for 43 vards in 27-9 win Oct. 19 at Pittsburgh Coaches rated him with no dropped passes for season Threw a pass to Darnay Scott Oct. 1 vs. Miami which was not complete, but drew a 41-yard interference penalty against Dolphins ... Posted third-highest KOR yardage (1092) in Bengals history ... 50 kickoll returns second-most in Bengals history to Deacon Turner's 55 in 1979 ... Tied learn one-game record with 7 KOR on Sept. 24 vs. Houston ... Also contributed on kickoff and punt coverage teams.

COLLEGE: Played all receiving positions at Fresno State, including tight end ... Caught 44 passes for 666 yards and 5 TDs as a senior ... Set school record as a senior for kickoff return average (28.9), and set WAC record with 1013 total kickoff return yards ... Named WAC Special Teams Player of the Year ... Ended 1993 season with 9 catches for 145 yards in Aloha Bowl vs. Colorado ... Threw four passes at Fresno State, completing all four, three for TDs ... Played in 1990-92 at Bakersfield (Calif.) College.

	D	AVID D	UNN'	S STA	TIS	STICS		
			Rece	iving				
YEAR	TEAM	G-S	N	0 1	DS	AVG	LG	TD
1995	Cincinnali	16-0	1	7	209	12,3	37	1
1996	Cincinnali	16-0	3	32	509	15.9	40	1
CAREE	R	32-0	4	9	718	14.7	40	2
		Ki	ckoff	Retur	ns			
YEAR	TEAM	N	0	YDS		AVG	LG	TD
1995	Cincinnati	5	50	1092		21.8	45	0
1996	Cincinnati	3	35	782		22.3	90	1
CAREE	R	8	15	1874		22.0	90	1
		P	unt R	eturn	s			
YEAR	TEAM	RET	FC	YDS		AVG	LG	TD
1995	Cincinnati	0	0	0		-	_	0
1996	Cincinnati	7	1	54		7.7	20	0
CAREE	R	7	1	54		7.7	20	0
			Sco	ring				
YEAR	TEAM	TDs	TD-R	TD	P	TD-Rt	2-P1C	PTS
1995	Cincinnati	1	0	1.1.1	1	0	0	6
1996	Cincinnati	2	0		1	1	0	12
CAREE	R	3	0	1	2	1	0	18

PERSONAL: Hometown is San Diego, Calit..., General studies major at Fresno State ... Played only one season of prep football, but earned numerous honors at Morse HS in San Diego, including All-City first team and honorable mention All-State ..., Lettered twice in basketball.

1995 (1-0-0). Rushing Att.-Yds. (1-(-13)) — 1995 (1-(-13)). Special Teams Tkl.-Ast.-Tot. (16-4-20) — 1995 (6-1-7), 1996 (10-3-13). Special Teams Misc. — 1996 (1 FF).

DUNN'S 1996 GAME-BY-GAME Receiving					
OPPONENT	NO	YDS	AVG	LG	TD
at St. Louis	0	0	_		0
at San Diego	1	8	8.0	8	0
New Orleans		õ	0.0	-	Ĩ
Denver		36	16.0	18	ĉ
Houston		0	10.0	Tu	Ĩ
al Pittsburgh	1	6	6.0	6	č
at San Francisco	1	14	14.0	14	č
Jacksonville		66	22.0	26	T
at Baltimore	2	43	21.5	38	ő
Piltsburgh		79	15.8	37	ñ
al Buffalo		1	-3.0	26	ő
Atlanta		30	15.0	16	ő
at Jacksonville		27	13.5	15	0
Baltimore		46	15.3	18	0
al Houston		95	13.6	27	0
Indianapolis		95 59	19.7	40	
		~~	100	10	
TOTALS	32	509	15.9	40	1
	Kickoff	Returns			
OPPONENT	NO	YDS	AVG	LG	TD
al St. Louis		81	20.3	41	0
at San Diego	4	66	16.5	21	0
New Orleans		72	24.0	31	0
Denver		22	22.0	22	0
Houston		62	20.7	23	0
at Pittsburgh		14	14.0	14	G
at San Francisco		30	15.0	15	0
Jacksonville	1	18	18.0	18	0
at Baltimore	2	35	17.5	20	a
Pittsburgh		99	99.0	90	Ť
at Buffalo		32	16.0	23	á
Atlanta		10	10.0	10	0
at Jacksonville		142	23.7	56	0
Baltimore		20	20.0	20	0
at Houston		79	26.3	20	0
a francisco fra	10	0	20.0	20	0
Indianapolis					

THE PLAYERS

*NOTE: Dunn returned 1 klckoff for 90 yards and a touchdown in Game 10 vs. Pittsburgh. In the same game, he gained an additional 9 yards on a return that he lateraled to Jeff Hill, who ran it for another 29 yards. Since Dunn gained less than 10 yards and Hill gained more yards than Dunn. Hill is credited with the return.

HE'S SEEN 'EM ALL

The Bengals have played 584 games through 1996 preseason, regular season and postseason — and to the best of the club's knowledge, only equipment manager Tom Gray has been on the scene for every one.

"The first thing that comes to mind about this is that I've been very lucky," says Gray, who joined the Bengals for the 1968 inaugural season after previously serving as assistant equipment manager for the Cleveland Browns. "A lot of things could have happened to make someone miss a game, but I've managed to avoid them."

Barring an unexpected gap in the streak, Gray will be on duty for his and the club's 600th game on Nov. 23 of this season, when Jacksonville visits Cinergy Field.

Mike Brown, Bengals president and general manager, has attended 583 of the 584 games through 1996. He missed only the 1991 preseason opener at Detroit to remain in Cincinnati with his father, Paul Brown, who was gravely ill.



BOOMER ESIASON – QB

Ht: 6-5 Wt: 224 College: Maryland 14th year in NFL

1996 Games-Starts: 10-8 (Ariz.) Career Games-Starts: 180-168 Acquired: FA'97 Birthdate: 4/17/61

Charismatic leader of the Bengals' Super Bowl XXIII team and a former NFL Most Valuable Player, Esiason returns to Cincinnati from free agent ranks after playing in '96 at Arizona ... Spent the first nine of his previous 13 NFL seasons with Bengals, and holds team records for passing yards in a season (3959 In '86) and passing yards in a game (490 at Rams in '90) ... Only Bengals OB to throw for 5 TDs in a game, and has done that twice ... Most prolific left-handed QB in NFL history ... Had 522 passing yards for Arizona in '96 at Washington, third-highest game total in NFL history ... Averaged 277 yards passing in his eight starts for Cardinals ... Has matched his football exploits with exceptional charitable and community efforts, and was honored in 1995 as True Value NFL Man of the Year ... Contract status as of 6/23/97: In first season of a two-year deal.

COACH KEN ANDERSON SAYS: "Boomer and I go back a long way. He was my backup, then I was his backup, and now I'm his coach. We'll have a great working relationship, and his experience and leadership are going to be very beneficial to our team. He's won before, and if something should happen to Jelf Blake, we know we've got a guy who can carry the load for us."

CAREER MARKS: Selected four times to Pro Bowl, following seasons of '86, '88-'89 and '93 ... Posted a near-sweep of the league's primary awards in 1988, earning NFL Most Valuable Player from Associated Press and Pro Football Writers, and NFL Player of the Year from The Sporting News and Football Digest ... Only major award to elude Esiason in '88 was Player of the Year from the Maxwell Club, which went to Philadelphia OB Randall Cunningham ... Esiason ranks 9th all-time in NFL with 36,442 passing yards, and also ranks 9th alltime with 2851 completions ... 10th in all-time attempts (5019), and 14th in all-time TD passes (234) ... Among active guarterbacks, ranks 5th in passing yards, attempts, completions and TD passes ... In statistics compiled with Bengals only, ranks second to Ken Anderson in career passing yards (25,671), completions (1897), attempts (3378), TD passes (174) and computer rating (81.8) ... Starting quarterback for Bengals' last five playoff games, posting 3-2 record, including 3-0 in home games.

EARLY 1997: Released to free agency by Arizona on March 17 ... Signed with Cincinnati on April 5.

1996: Signed April 8 by Arizona as unrestricted free agent from NY Jets ... Started Games 1-3 and 10-14 ... Played as reserve in Games. 9 and 16 ... DNP as No. 2 OB in Games 4-8 and 15 ... His 522 passing yards Nov. 10 at Washington have been surpassed in NFL history only by Rams' Norm Van Brocklin (554 vs. NY Yanks in 1951) and Vikings' Warren Moon (527 vs. Kansas City in 1990) ... Other statistics at Washington were 35-of-59 passing for 3 TDs and 4 INT as Cardinals claimed 37-34 victory in OT ... His attempts and completions at Washington were also personal career highs ... Season-long completion was 64 yards for TD to Marcus Dowdell at Washington ... Opened season with strong performance Sept. 1 at Indianapolis, completing 25-of-38

for 237 yards and rushing for 2-yard TD ... Had season-high 66,7% completion rate (18-for-27) as starter in 31-23 victory Nov. 17 vs. NY Giants ... Led third straight victory as starter in 36-30 decision Nov. 24 vs. Philadelphia, completing 24-of-43 for 367 yards, 3 TDs and no INT Threw all three TD passes vs. Philadelphia in the fourth quarter, connecting with Pat Carter (6 yards), Larry Centers (2 yards) and Marcus Dowdell (24 yards) for winning score with 0:14 remaining.

THE PLAYERS

PREVIOUS SEASONS - 1984: Drafted by Bengals in 2nd round (38th overall); first QB selected in draft ..., Opened season as No. 3 QB behind Ken Anderson and Turk Schonert, but played in 10 games and started four in a season marked by QB injuries ... Started Games 6-8 and 15 ... Made NFL playing debut Sept. 16 at NY Jets, and completed. 4-of-7 with 1-yard rushing TD in fourth guarter of 43-23 loss ... Made debut as starter Oct. 7 vs. Houston, subbing for injured Anderson and Schonert, and completed 13-of-24 for 159-0-2 as Bengals won 13-3 to halt five-game season-opening losing streak ... Started Oct. 7 at New England and improved his statistics (13-for-26 passing for 174-2-0). but Pats won 20-14 ... Made third straight start Oct. 21 vs. Cleveland. but was benched for Turk Schonert after 1-for-7 passing start ... Saw his next significant action Dec. 2 at Cleveland, in relief of injured Schonert, and led Bengals from 17-7 fourth-quarter deficit to 20-17 victory in OT ... Threw 1-yard TD pass to Anthony Munoz (tackle eligible) for tying TD at Cleveland with :01 remaining in regulation ... Rollercoaster rookie season continued Dec. 9 at New Orleans, when he started but was benched after three series for Anderson, who led Bengals to victory ... Saw mop-up action in season finale Dec. 16 vs. Buffalo. 1985: Opened season in reserve role, but started final 14 games ... Had effective relief appearance in Game 2, Sept. 15 at St. Louis, and was named starter for 0-2 Bengals team for Sept. 22 game vs. San Diego Passed for 320 yards vs. Chargers, but Dan Fouts passed for 344 in 44-41 San Diego win ... Bengals were 7-7 in Eslason's starts ... Finished season with 93.2 passer rating, second-highest in NFL to Ken O'Brien's 96.2 for NY Jets ... Had impressive TD/interception ratio of 27/12 Threw for 3 TDs and no INT four times, all Bengals victories (Sept. 30 at Pittsburgh, Oct. 13 vs. NY Giants, Dec. 1 vs. Houston and Dec. 8 vs. Dallas) ... Named AFC Offensive Player of the Week for performance vs. Houston, which included 30-of-52 passing for 383 yards ... Victory over Dallas came by 50-24 score, pushing Bengals to 8-6 record before team lost final two games at Washington and New England, 1986: Passed for 3959 yards, still the Bengals' season record, while leading team to 10-6 mark and near-miss for playoffs ... Started every game, led NFL with average of 8.44 yards per attempt, and named to first Pro Bowl berth Led most prolific offense in Bengals history, averaging 405.6 yards per game and leading NFL ... Finished third in NFL in passing yards and lifth in passer rating (87.7) ... Set Bengals record with 5 TD passes in 52-21 season-ending victory vs. NY Jets; win kept playoff hopes alive, but Bengals were eliminated the following Monday night ... Had his first 400-yard game vs. Jets, passing 23-of-30 for 425. and earned AFC Offensive Player of the Week Also named Player of the Week following victory Sept. 14 vs. Buffalo, in which he had a 2yard TD run and 17-of-29 passing for 252-2-1 ... Led all QBs in Pro Bowl with 105 passing yards in 10-6 AFC victory. 1987; Led AFC with 3321 passing yards, second in NFL to Cards' Neil Lomax ... Took every snap in the 12 games played by regular players in season affected by strike ... Had three of NFL's lop-10 passing yardage days of season, including league's second-high total of 409 (on 30-of-53) Nov. 22 vs. Pittsburgh ... Named AFC Offensive Player of Week for performance in Dec. 6 victory vs. Kansas City, completing 28-of-44 for 368-2-0 ... Passed for 387 yards Nov. 1 vs. Houston; two TD throws included 3yarder to Anthony Munoz (lackle eligible). 1988: Posted career-high

(Boomer Esiason — cont'd)

97.4 passer rating while leading Bengals to AFC title and winning consensus nod as NFL Most Valuable Player ... Led NFL with careerhigh avg. of 9.21 yards per pass ... Voted to second Pro Bowl berth, but did not play due to injury ... His 97.4 passer rating led the NFL, and he led the AFC wire-to-wire during the season Directed league's top offense in scoring (28.0) and yards per game (378.6) ... Named AFC Offensive Player of the Month for September (60-of-108 for 1040-9-3) as Bengals rolled to 4-0 start after 4-11 season in '87 ... Named AFC Offensive Player of the Week for his performance in season-opening victory over Cardinals, completing 17-of-26 for 271-3-1 ... Threw 6 TD passes and no INT during October victories over Raiders and Jets that carried team to 6-0 start ... Had career-long 86-yard TD pass to Eddie Brown in victory Nov, 6 vs. Pittsburgh, as Bengals posted biggest victory margin ever over Steelers (42-7) and gained most yards (559) ever allowed by Steelers ..., Blitzed Buffalo for 72% completion rate (18-of-25) and passed for 238-1-0 as Bengals won Nov. 27 showdown at Riverfront Stadium by 35-21 count and moved to 10-3 record while dropping Bills to 11-2 ... Led offense to season-high 455 yards against Bulfalo defense ranked No 1 in AFC entering game ... Passed for 187-2-0 in OT victory Dec. 17 vs. Washington as Bengals won AFC Central title ... Threw only 1 INT in the final five games as Bengals went 4-1 to tinish 12-4 and edge Buttalo for home field edge in AFC playoffs ... Put Bengals ahead to stay in AFC Championship Game victory over Buffalo, with 10-yard pass to James Brooks for 14-7 lead in 2nd guarter Completed 11-of-25 for 144-0-1 in Super Bowl XXIII vs. San Francisco. 1989: Led the AFC's No. 1 offense, and led AFC in passing for second straight season, finishing second in NFL to 49ers' Joe Montana with 92.1 rating Had the best TD/interception ratio of his career, tying career-high of 28 TDs with only 11 INT ... 28 TDs led AFC ... Had only 2.4% of his passes intercepted, lowest figure in AFC and second to Montana for NFL low ... Voted to his third Pro Bowl, but did not play due to injury ... Suffered sprained ankle Sept. 25 vs. Cleveland, and did not start Oct. 1 at Kansas City, ending streak of 61 straight starts (1987 replacement games excluded) ... But Eslason wound up playing almost the entire game at KC, as injury to starter Turk Schonert on game's first series forced him into action, and he completed 6-of-14 for 152-1-1 in Bengals victory ... Tied his own Bengals record with 5 TD passes (and no INT) in 56-23 victory Oct. 29 vs. Tampa Bay Sidelined in first quarter Nov. 5 at LA Raiders after suffering bruised lung on hit by Greg Townsend ... Returned Nov. 13 to play all the way at Houston, with performance that included 73-yard TD pass to TE Rodney Holman ... Posted four 300-yard passing games, topped by 399yard effort in 42-7 victory Nov. 19 vs. Detroit ... Completed 30-of-39 passes vs. Lions (season-high 76.9%), with 3 TDs and 1 INT, and shared AFC Offensive Player of the Week honors with Bengals WR Tim McGee, to whom he completed 11 for 194 yards ... Completed 20-of-27 for 326-4-0 on Dec. 17 vs. Houston as Bengals won 61-7 to post the franchise's largest winning margin and tie for most points in club history ... Seasonlong completion was 74-yard TD to Tim McGee vs. Houston Went 31-for-54 (season-high completions and second-most attempts in Bengals history) on Dec. 25 at Minnesota; passed for 367-3-3 as Bengals missed playoffs with loss in season finale. 1990: Played every regular season game for second time in career, and started both playoff games after leading Bengals to AFC Central title ... Steered learn to 9-7 finish with victories over division foes Houston and Cleveland in the final two games ... Bengals, Houston and Pittsburgh all finished 9-7. but Cincinnati won title by virtue of best head-to-head record among the three teams ... In final two games, completed 21-of-37 for 338-4-2 Threw 4-yard pass to Eric Ball in fourth-quarter of Dec. 30 season

- 68 -

finale vs. Cleveland for winning TD in 21-14 game ... Had 6th consecutive 3000-yard passing season (3031), only player in Bengals history to post such a streak ... Named AFC Offensive Player of the Week for his 490-yard passing day (tops in Bengals history) in victory Oct. 7 at LA Rams ... Completed season-high 31 passes in 45 attempts at Rams, with 3 TDs and no INT. 1991: Started every game as Bengals opened 0-7, but suffered left shoulder separation in Game 7 at Buffalo on hit by Leonard Smith and did not play Oct. 27 at Houston, ending streak of 103 straight games played (including playoffs and excluding 1987 strike games) ... Bengals fell to 0-8 at Houston with Erik Wilhelm at QB, but Esiason returned Nov. 3 vs. Cleveland and was named AFC Offensive Player of the Week for the 8th time in his career as Bengals won 23-21 ... Completed 18-ol-30 vs. Browns for 185-2-1, with TD passes to Mike Dingle and Eddie Brown leading Bengals back from early 14-3 delicit ... Came back the following week with season highs in completions (32) and yards (361), but Bengals fell 33-27 vs. Pittsburgh in OT ... Forced to sidelines with finger injury in 4th guarter Nov. 17 at Philadelphia, and did not play Nov. 24 vs. LA Raiders as Don Hollas started at QB ... Closed dismal Bengals season on a high note Dec. 22 vs. New England, completing 20-of-40 for 333-3-0 in 29-7 victory. 1992: Started first 11 games of Dave Shula's first season as Bengals head coach, but was replaced in No. 1 role by rookie David Klingler for Game 12 vs. Pittsburgh, ending continuous term as Bengals starter that had begun with Game 3 of 1985 season Threw for 6 TDs and 1 INT in leading back-to-back victories Nov. 1 vs. Cleveland and Nov. 8 at Chicago ... Passed 23 yards to Carl Pickens for TD at Chicago to send game into overtime; first TD catch of Pickens' career ... Lost starting job to Klingler after registering no TDs and 4 INT in losses Nov. 15 at NY Jets and Nov. 22 vs. Detroit ... Did not play in Games 12-15 and saw brief 4th-quarter action as injury replacement in season finale vs. Indianapolis. 1993: Traded by Bengals to NY Jels on March 17, Bengals acquiring 3rd-round pick in '93 draft which was used to select DT Ty Parten ... Started every game for Jets head coach Bruce Coslet and was voted to Pro Bowl for 4th time after posting career highs in completions (288), completion percentage (60.9) and attempts (473) ... Posted careerbest interception ratio (11 in 473 passes; 2.3%) ... Finished 4th in AFC passer ratings (84.5), 3rd in AFC passing yards (3421) and 3rd in AFC completion percentage ... Had 371 passing yards Sept. 5 vs. Denver in his Jets debut, completing 29-of-40 with 2 TDs and 1 INT, but Broncos won 26-20 ... In second game as a Jel, Sept. 12 at Miami, led victory with 22-of-33 passing for 323-2-1 and was named AFC Offensive Player of the Week for 9th time in his career Came back in third game as a Jet with 17-of-21 passing for 215-1-0 in victory vs. New England, and was named AFC Offensive Player of the Month for September ... Had 111.5 passer rating in September, completing 68-ol-94 (72.3%) for 909-5-2 ... Set Jets record with 18 straight completions during Games 2-3 Threw for 4 TDs Oct. 3 vs. Philadelphia, his first 4-TD game since '89 and first by a Jet since '86 ... Completion percentage of 80.9 vs. New England stands as career high ... Led Jets on five-game win streak from Oct. 31 through Nov. 28, and threw only 1 INT during that span Streak included victory Nov. 7 vs. Miami in which he completed 23-of-32 for 256-3-0 ... Made the only regular-season appearance of his career against the Bengals on Nov. 21, and led Jets to 17-12 victory at Meadowlands with 17-of-26 passing for 192-0-0 ... Had 77-yard pass to Chris Burkett on Dec. 5 vs. Indianapolis, Jets' longest scrimmage play since '86 ... Completed 13-of-22 for 129-0-2 for AFC in Pro Bowl. 1994: Led Jets to 2-0 start under new head coach Pete Carroll, starting in victories at Buffalo and vs. Denver ... Jets' first 2-0 start since '87 Completed 26-of-37 vs. Denver for 297-2-2, and had key 3-yard gain on fourth-and-2 QB sneak late in 25-22 OT victory ... Became 17th NFL

69 -

THE PLAYERS

(Boomer Esiason — cont'd)

OB to pass 30,000-yard mark on Sept. 25 vs. Chicago, but sidelined during that game with ankle sprain and did not play Oct. 2 at Cleveland ... Hobbled off the bench Oct. 9 vs. Indianapolis, replacing injured starter

Jack Trudeau, and threw for a TD with no INT in directing 16-6 victory

Returned to starting lineup Oct. 16 vs. New England, and had his second 70% passing day of the season in Jets win; completed 12-of-17 vs. Patriots for 107-1-0... Had season-high 75.9% completions Nov. 20 at Minnesota, completing 22-of-29 for 230-3-0 as Jets won to go 6-5 on season, but club lost last five to linish 6-10... Had season-high 382 yards Nov. 27 vs. Miami, but Dan Marino passed for 359 yards and 4 TDs in Dolphins victory. **1995**: Began third season in New York with his third Jets head coach, Rich Kotite... Started in Games 1-6 and 11-16, missing Games 7-10 due to concussion suffered Oct. 8 at Bulfalo on hit by Bruce Smith... Threw 2 TD passes on Sept. 10 vs. Indianapolis, with no INT, but Colts rallied for 27-24 win in OT ... Led Jets to first victory Sept. 17 vs. Jacksonville, completing 27-of-43 for 296-3-1 ... Completed 19-of-34 for 149-0-1 in victory Nov. 26 at Seattle ... Tied season-high with 296 yards passing Dec. 10 at New England, and completed 27-of-42 for 4 TDs and 1 INT, but Patriots won 31-28.

ESIASON ON RETURNING TO THE BENGALS: "I still have the desire to play. I love that feeling you get on Sundays. I'm not ready to give that up. This is Jeff Blake's team now, but I'm here to support him. I'm basically insurance for Jeff, but if the Bengals need to use that insurance, I'm confident I can make it pay off."

COLLEGE: Set 17 school records for passing and total offense during an All-America career al Maryland ... Finished with 461 completions in 850 pass attempts for 6259 yards & 42 TDs ... Led Terps to Atlantic Coast Conference title in 1983 and a berth in Tangerine Bowl.

PERSONAL: Hometown is East Islip, N.Y. ... Attended East Islip HS, earning all-New York honors in baseball, football and basketball ... Married (wife Cheryl) with a son, Gunnar, 6, and a daughter, Sydney, 5

.... Esiason's long list of community service activities has been highlighted recently by his efforts as a leading national figure in the fight against cystic fibrosis ... Has raised more than \$2.5 million for research into the disease, including more than \$1.6 million through the Boomer Esiason Heroes Foundation In 1995, his foundation pledged \$1.6 million toward construction of the Gunnar Esiason Cystic Fibrosis and Lung Center at Children's Hospital Medical Center in Cincinnati (Gunnar Esiason was diagnosed with CF in 1993) ... Wide range of his civic efforts earned him the True Value/NFL Man of the Year Award in 1995 Sponsored a celebrity golf tournament in Cincinnati to benefit the Arthritis Foundation during his previous stint as a Bengal Appeared with his children on the Jets' 1994 United Way public service announcement ... Has worked with numerous New York-based charities. including the March of Dimes, the Caring Program for Children and the Sudden Infant Death Syndrome (SIDS) Foundation ... Raised more than \$200,000 for the Caring Program for Children in Cincinnati Honored with the March of Dimes 1993 Sports Achievement Award, the 1993 Good Guy Award from the New York Press Photographers, and named Father of the Year in 1994 by National Father's Day Council Voled by Jets' teammates as recipient of 1994 Marty Lyons community service award ... Established the Irene Esiason Fund in honor of his mother, who died of cancer when he was 5 ... Co-founder with Bernie Kosar of the NFL Quarterback Club, out of which grew the annual NFL Quarterback Challenge to benefit CF research ..., Established the Heroes Classic golf tournament on Long Island for CF research Full name is Norman Julius Esiason Given the nickname "Boomer" because he kicked so much during his mother's pregnancy.

70

BOOMER ESIASON'S STATISTICS

				Passi	ng					
YEAR	TEAM	G-S	ATT	CMP	PCT	YDS	TD	INT	LG	RAT
1984	Cincinnati	10-4	102	51	50.0	530	3	3	36	62.9
1985	Cincinnati	15-14	431	251	58.2	3443	27	12	68	93.2
1986	Cincinnati	16-16	469	273	58.2	3959	24	17	57	87.7
1987	Cincinnati	12-12	440	240	54.5	3321	16	19	61	73.1
1988	Cincinnati	16-16	388	223	57.5	3572	28	14	86	97.4
1989	Cincinnati	16-15	455	258	56.7	3525	28	11	74	92.1
1990	Cincinnati	16-16	402	224	55.7	3031	24	22	53	77.0
1991	Cincinnati	14-14	413	233	56.4	2883	13	16	53	72.5
1992	Cincinnati	12-11	278	144	51.8	1407	11	15	38	57.0
1993	N.Y. Jets	16-16	473	288	60.9	3421	16	11	77	84.5
1994	N.Y. Jets	15-14	440	255	58.0	2782	17	13	69	77.3
1995	N.Y. Jets	12-12	389	221	56.8	2275	16	15	43	71.4
1996	Arizona	10-8	339	190	56.0	2293	11	14	64	70.6
CARE	ER 1	80-168	5019	2851	56.8	36,442	234	182	86	80.1

THE PLAYERS

		R	ushing			
YEAR	TEAM	ATT	YDS	AVG	LG	TD
1984	Cincinnati	19	63	3.3	9	2
1985	Cincinnati	33	79	2.4	20	1
1986	Cincinnati	44	146	3.3	23	1
1987	Cincinnati	52	241	4.6	19	0
1988	Cincinnati	43	248	5.8	24	1
1989	Cincinnati	47	278	5.9	24	0
1990	Cincinnati	49	157	3.2	21	0
1991	Cincinnati	24	66	2.8	16	0
1992	Cincinnati	21	66	3.1	15	0
1993	N.Y. Jets	45	118	2.6	17	1
1994	N.Y. Jets	28	59	2.1	15	0
1995	N.Y. Jets	19	14	0.7	19	0
1996	Arizona	15	52	3.5	13	1
CAREE	B	439	1587	3.6	24	7

			Scori	pr			
YEAR	TEAM	TDs	TD-R	TD-P	TD-Rt	2-PIC	PTS
1984	Cincinnati	2	2	0	0	0	12
1985	Cincinnati	1	1	0	0	0	6
1986	Cincinnati	1	1	0	0	0	6
1987	Cincinnati	0	0	0	0	0	0
1988	Cincinnati	1	1	0	0	0	6
1989	Cincinnati	0	0	0	0	0	0
1990	Cincinnati	0	0	0	0	0	0
1991	Cincinnati	0	0	0	0	0	0
1992	Cincinnati	0	0	0	0	0	0
1993	N.Y. Jets	1	1	0	0	0	6
1994	N.Y Jets	0	0	0	0	0	0
1995	N.Y. Jets	0	0	0	0	0	0
1996	Arizona	1	1	0	0	1	8
CAREE	B	7	7	0	0	1	44

 $\begin{array}{l} \mbox{MISCELLANEOUS STATISTICS: Punting No.-Yds.-In20 (4-120-2)} \\ 1986 (1-31-1), \ 1987 \ (2-68-1), \ 1988 \ (1-21-0). \ \mbox{Receiving No.-Yds.} \\ (1-(-8)) & -1993 \ (1-(-8)). \end{array}$

(Boomer Esiason - cont'd)

		-	PO	STSE	ASON		÷			
				Passi	ng					
YEAR	TEAM	G-S	ATT	CMP	PCT	YDS	TD	INT	LG	RAT
1988	Cincinnati	3-3	64	29	45.3	346	1	3	30	48.0
1990	Cincinnati	2-2	35	22	62.9	254	3	0	46	113.3
CARE	ER	5-5	99	51	51.5	600	4	3	46	71.1
				Rushi	ing					
YEAR	TEAM		ATT	100	YDS	AV	G	L	G	TD
1988	Cincinnati		12		37	3.	1	1	29	0
1990	Cincinnati		7		68	9.	7		14	1
CARE	ER		19		105	5.	5	2	29	1
				Scori	ng					
YEAR	TEAM	Т	Ds	TD-R	TD-	P TD	-Rt	2-F	PtC	PTS
1988	Cincinnati		0	0		0	0		0	0
1990	Cincinnati		1	1		0	0		0	6
CARE	ER		1	1		0	0		0	6
CARE	ch		1			U	U		U	

BENGALS '96 OFFENSIVE BESTS

RUSHING YARDS

93 — Garrison Hearst, Dec. 22 vs. Indianapolis 90 — Garrison Hearst, Oct. 6 vs. Houston

- Garrison Hearst, Oct. 6 vs. Houston

88 — Garrison Hearst, Oct. 20 at San Francisco

RUSHING ATTEMPTS

23 — Garrison Hearst, Nov. 3 at Baltimore

23 - Garrison Hearst, Nov. 24 vs. Atlanta

21 — Garrison Hearst, Oct. 20 at San Francisco

LONGEST RUSHES

33 — Eric Bieniemy, Nov. 10 vs. Pittsburgh. (TD) 31 — Ki-Jana Carter, Sept. 15 vs. New Orleans (TD)

24 - Garrison Hearst, Sept. 29 vs. Denver

RECEPTIONS

12 — Carl Pickens, Nov. 10 vs. Pittsburgh 11 — Carl Pickens, Nov. 24 vs. Atlanta 9 — Carl Pickens, Oct. 13 at Pittsburgh

RECEIVING YARDS

176 — Carl Pickens, Nov. 24 vs. Atlanta 109 — Carl Pickens, Dec. 1 at Jacksonville

103 - Carl Pickens, Nov. 10 vs. Pittsburgh

PASSING YARDS

349 — Jeff Blake, Nov. 24 vs. Atlanta 313 — Jeff Blake, Dec. 1 at Jacksonville

284 — Jeff Blake, Dec. 22 vs. Indianapolis

COMPLETIONS

24 — Jeff Blake, Nov. 10 vs. Pittsburgh

23 — Jeff Blake, Dec. 1 at Jacksonville

23 - Blake, Oct. 13 at Pittsburgh & Sept. 1 at St. Louis

LONGEST PASSES

61 - Blake-to-Pickens, Nov. 24 vs. Atlanta

52 - Blake-to-Pickens, Dec. 22 vs. Indianapolis

50 — Blake-to-Scott, Oct. 20 at San Francisco

Louison	S CAR	CCN (AIVIE-B	Y-GAME	PAS	SING	Ċ.
PPONENT	ATT	CMP	YDS	TKD-YDS	TD	INT	LG
984 (BENGALS)					-		
Denver	DID NO	T.PLAY					
ansas City	DID NO	T FLAY					- 11
t N Y. Jets A. Rams	7	4	31	0-0	0	0	13
A. Rams	DID NO			1.1	5.0		
Pittsburgh		1	9	0-0	0	0	9
louston		13	159		0	2	27
New England		13	174	2-20	2	σ	36
leveland	-7		4	1-15	0	a	4
t Houston	DID NO	TPLAY					
San Francisco							
ittsburgh	UIU NI	I PLAY	14	1-11	0	1	14
eattle Ilanta		2	9	0-0	n	(I	8
Cleveland	20	12	108	1-6	Ť	0	26
t New Orleans	6	1	1	0.0	Ó.	0	1
uffalo	5	3	21	0-0	0	ũ	8
985 (RENGALS)			et	u ų			~
eattle manual	DID NO	T PLAY					
t St. Louis		7	85	1-2	1	σ	29
an Diedo	44	26	320	3-24	3	2	26
t Pittsburgh	27	19	184	3-40	3	0	26
I.Y. Jels		12	173	3-33	0	1	28
I.Y. Giants		15	193	4-36	3	0	30
t Houston		30	381	4-29	3	3	39
ittsburgh		18	235	1-8	1	π.	58
t Buffalo		11	193	1-12	2	1	68
leveland		23	262	1-10	1	0	27
t L.A. Raiders		14	175	3-29		0	20
t Cleveland		3	30	3-26	0	1	19
louston		18	320	1-3	3	0	64
)allas	25	15	265	0-0	3	0	-58
t Washington	39	22	357	3-35	2	2	56
New England		18	270	1-2	2	1	44
986 (BENGALS)		60		0.10	~		
t Kansas City		22	263	3-40	2	1	28
Buffalo		17	252	1-12	2	1	46
t Cleveland		12	152	1-10	0	1	33
hicago	30	14	212	3-23	1	0	51
t Green Bay		15	207	3-24	3	1	39
Pittsburgh	30	15	231	3-20	2	0	45 37
touston	22	13 19	192	2-10	ö	1	47
t Pittsburgh	37	13	259 167	1-0	0	1	25
t Detroit	21	19	272	0-0	3	1	39
t Houston	29	22	334	2-14	1	1	57
Seattle Minnesota		17	252	1.4		1	54
t Denver	20	21	306	1.4	2	1	46
t New England		17	284	0-0	ĩ	0	51
Cleveland	- 21	14	151	2-20	0	2	29
VY Jets		23	425	2-9	5	ĩ	49
1987 (BENGALS)		20	TEU	2.0			-10
t Indianapolis	26	17	236	2-20	2	0	61
San Francisco	29	14	180	3-16		Ť	46
San Diego	DID N		PLAYERS' STE				
it Seattle	DID N	T PLAY	PLAYERS' STE	RIKE)			
Cleveland	DID N	DT PLAY	PLAYERS' STR	(IKE)			
I Pittsburgh		20	303	1-11	2	2	43
Houston		26	387	1-4	2	2	47
Mami		18	228	1-26	1	1	21
at Atlanta		13	159	0-0	0	2	30
Pittsburgh	53	30	409	5-36	0	3 2 0	49
at N.Y. Jets	34	16	250	3-17	2	2	57
Kansas City	44	28	368	1-9	2	0	26
at Gleveland	39	22	361	1-9	1	2	54
New Orleans	37	17	170	6-58	2	2	24
at Houston	- 38	19	270	2-3	1	2	53
1988 (BENGALS)					2		-
Phoenix		17	271	2-20	3	1	61
at Philadelphia	32	20	363	1-10	4	1	
at Pittsburgh		15	223	2-33	2	1	65
Cleveland	23	8	183	1-3	Ū	Ω	46
at L.A. Raiders		21	332	0-0	3	0	37
N.Y. Jets		10	220	4-24	3	0	60
at New England		18	239	1-14	2	5	26
Houston		11	154	3-23	0	2	27
		12	173	4-20	0	0	30
at Cleveland					11	10	100
at Cleveland Pittsburgh at Kansas City	23	16	318 157	0-0	3	2	86 27

- 73 -

DPPONENT	ATT	CMP	YDS	TKD-YDS	TD	INT	L
1988 (cont'd)							
at Dallas Buffalo		16 18	205 238	2-9 2-15	3	0	2
San Diego		10	178	4-33	2	0	3
t Houston		10	131	3-37	õ	1	4
Vashington		10	187	1-4	2	Ó	6
			AYOFFS -	-			
Seattle		7	108	2-17	0	0	3
Buffalo San Francisco (Super Boy		11	94 144	3-20 5-21	1	2	2
1989 (BENGALS)	11/ 20		(44	5-21	0		6
t Chicago	36	18	184	3-33	1	0	2
Pittsburgh	27	16	328	0-0	2	0	4
Cleveland	20	14	184	0-0	3	1	3
t Kansas City		6	152	3-22	1	1	4
It Pittsburgh	32	17	219	3-27	1	0	4
Aiami		16	194	3-26	1	0	3
ndianapolis		14	169	4-35	0	2	2
ampa Bay		17	197	1-1	5	0	3
t L.A. Raiders		2	18	1-8	0	0	1
t Houston		11 30	209	4-34	1	0	7
)etroit t Buffalo		30	399	1-3	3	1	5
t Cleveland		11	136 197	1-3	2	1	43
Seattle		21				-	
louston		20	246 326	4-31 2-7	1	0	27
t Minnesota		31	367	6-58	4	3	6
990 (BENGALS)		31	307	0-30	3	3	0
I.Y. Jets		17	202	1-10	2	2	2
t San Diego		20	250	3-27	3	3	3
lew England		15	271	5-30	2	1	5
t Seattle		10	128	3-24	ō	1	2
t L.A. Rams		31	490	1-7	3	Ó	3
t Houston		12	130	1-9	1	3	2
t Cleveland	17	7	85	1-6	2	1	2
t Atlanta	35	19	199	1-3	1	2	2
lew Orleans	32	15	138	3-13	1	0	1
ittsburgh	16	10	134	0-0	0	1	3
ndianapolis	35	20	253	3-17	2	1	3
t Pittsburgh		8	165	2-11	1	2	5
an Francisco		12	114	2-12	1	1	2
t L.A. Raiders		7	134	1-7	1	2	5
louston		11	184	2-19	2	0	2
leveland	16	10	154	2-3	2	2	4
la contana	00		AYOFFS -	-			
ouston		14	150	0-0	2	0	4
L.A. Raiders	15	8	104	4-46	1	0	4
991 (BENGALS)	00	44	000	1 10	0		
Denver		11	206	1-13	2	3	5
		15	216	4-29	1	1	4
Cleveland ashington		18	140	1-6 4-26	1	0	2
eattle		18	212 256	2-16	0	1 2	3
t Dallas		17	191	2-10	0	2	4
Buffalo		13	149	0-0	1	1	2
Houston						1	2
leveland		18	185	0-0	2	1	3
ittsburgh		32	361	3-25	1	1	5
Philadelphia		10	110	4-35	1	2	1
A. Raiders						2	
Y. Giants	30	17	204	0-0	1	0	4
Miami		13	195	2-17	Ó	õ	4
Pittsburgh	26	14	125	1-5	0	2	1
ew England	40	20	333	1-5	3	0	53
992 (BENGALS)							
Seattle	29	18	115	2-13	0	1	13
A. Raiders		16	154	0-0	1	0	27
Green Bay		11	128	0-0	1	2	21
linnesota		11	97	2-16	0	4	19
ouston		12	151	1-6	2	2	38
Pittsburgh		11	86	2-4	0	0	18
Ulaijalan		13	139	3-28	1	1	25
		13	192	0-0	3	0	36
leveland							
Houston leveland Chicago	29	16	172	3-32	3	1	35
leveland Chicago N.Y. Jets	29 33	16 11	109	3-30	0	2	17
leveland Chicago N.Y. Jets etroit	29 33 25	16 11 12					
leveland Chicago N.Y. Jets	29 33 25 DID NO	16 11 12 DT PLAY	109	3-30	0	2	17

- 74 —

1992 (con'd) DID NOT PLAY at San Dego DID NOT PLAY Indianapolis 1 0 0 0 1993 (JETS) 0 0 0 0 0 Derver 40 29 371 3-20 2 1 All Marni 33 22 33 0 2 1 New England 21 17 215 0-0 1 0 New England 21 216 3-26 0 0 0 Marni 32 23 256 0-0 2 1 Indianapolis 31 21 266 0-0 2 1 Chicinata 30 15 182 1-8 0 0 All Markington 22 12 105 1-7 0 0 Dalis 37 22 32 1-0 0 1 Derver 37 22 23 1-9 2	OPPONENT	ATT	CMP	YDS	TKD-YDS	TD	INT	LG
New England DID NOT PLAY 1 0 0 0 0 0 1993 (JETS) 2 371 3-20 2 1 1993 (JETS) 2 323 0-0 2 1 New England 21 17 215 0-0 1 0 New England 21 17 215 0-0 1 0 New England 21 14 189 3-0 2 at Aradists 17 12 129 0-0 0 0 Maini 32 23 256 0-0 3 0 2 at Aradists 1	1992 (cont'd)	000				-		
Indianagolis	at San Diego	DID N	OT PLAY					
1993 (JETS) 40 29 371 3-20 2 1 Al Marni 33 22 333 0-0 2 1 New England 21 17 215 0-0 1 0 New England 21 17 215 0-0 1 0 Philadelphina 33 19 297 0-0 4 2 at LA Raidets 40 21 216 3-26 0 0 at Marni 32 23 256 0-0 0 0 at Indianapolis 29 12 145 0-0 0 2 at Marni 30 15 13 22 232 0-0 0 at Marni 31 22 22 10 1 10 10 at Marni 37 22 233 1-9 2 1 14 14 0-0 1 1994 JEE 111	vew England	DID NO	DI PLAY	n	0.0	0	0	0
Derver	1003 (IFTS)	minite.	ų	0	0-0	Ú.	'n.	u
af Marri	Denver	40	29	371	3-20	2	1	43
New England 21 17 215 0-0 1 0 Philadelphia 33 19 297 0-0 4 2 Philadelphia 33 19 297 0-0 4 2 Buffalo 25 14 189 3-0 2 at At N. Giants 17 12 129 0-0 0 0 Mami 32 23 256 0-0 2 1 Cincinnat 26 17 192 2-15 0 0 At No Kinston 32 13 14 14 0 0 1 Datas 37 21 134 1-13 0 1 Datas 37 22 232 1-0 2 1 at Bufatio 28 14 214 0-0 0 1 Derver 37 26 293 1-0 2 2 3	at Miami	33						51
$\begin{array}{c c c c c c c c c c c c c c c c c c c $	New England			215	0-0		0	34
Buffalo 25 14 189 3-30 0 2 at N.Y. Giants 17 12 129 0-0 0 at N.Y. Giants 31 21 226 0-0 3 0 at Indinapolis 31 21 266 0-0 2 1 Cincinnati 26 17 192 2-15 0 0 at Nex England 30 15 182 1-8 0 0 Indianapolis 29 12 145 0-0 0 2 at Washington 22 12 105 1-7 0 0 Dattas 37 21 194 1-13 0 1 at Butalo 26 11 119 4-20 0 1 1994 (JETS) 20 11 12 2-13 0 0 at Mamin 37 22 293 1-10 2 1 1 10 </td <td>Philadelphia</td> <td> 33</td> <td>19</td> <td>297</td> <td></td> <td></td> <td></td> <td>65</td>	Philadelphia	33	19	297				65
at NY. Giants	at L.A. Raiders	40						39
Mam 32 23 256 0-0 3 0 at Indinapolis 31 21 266 0-0 2 1 Cincinnati 26 17 192 2-15 0 0 at New England 30 15 182 1-8 0 0 at Washington 22 12 105 1-7 0 0 Dattas 37 21 194 1-13 0 1 at Bultalo 26 11 119 4-20 0 1 1994 (LETS) at 214 0-0 0 1 at Indinapolis 20 11 112 2-13 0 0 at Indinapolis 17 72 293 1-0 0 0 at Indinapolis 11 22 210 1-2 2 1 at Marin 32 15 170 1-7 2 1 at Mari	Buffalo			100				23
al Indianapolis	at N.Y. Giants	17						26 27
Cincinnati 26 17 192 2-15 0 0 at New England 30 15 182 1.8 0 0 at Washington 22 12 145 0-0 0 0 at Washington 22 12 105 1.7 0 0 ballss 37 21 194 1-13 0 1 at Bultato 26 11 119 4-20 0 1 1994 (JETS) at Bultato 28 14 214 0-0 0 1 at Mami 37 22 293 1-9 2 4 Chicago 20 11 112 2-13 0 0 at Greanapolis 19 9 76 0-0 1 0 New England 17 12 107 6-37 1 0 at Greanapolis 23 15 170 1-7 2 1 <td>alloaceation to</td> <td>32</td> <td></td> <td></td> <td></td> <td></td> <td></td> <td>51</td>	alloaceation to	32						51
al New England 30 15 182 1-8 0 0 Indianapolis 29 12 145 0-0 0 2 al Washington 22 12 105 1-7 0 0 Dallas 37 21 194 1-13 0 1 at Bultalo 31 22 232 0-0 2 0 at Bultalo 26 11 119 4-20 0 1 1994 (JETS) at Bultalo 28 14 214 0-0 1 Denver 37 26 297 1-10 2 2 at Mami 37 22 293 1-9 2 4 Chicago 20 11 112 2-13 0 0 at Cleveland DID NOT PLAY (ANKLE INJURY) Indianapolis 19 9 78 0-0 1 0 New England 17 12 107 6-37 1 0 at Indianapolis 29 22 230 1-10 3 0 Miami 41 22 021 1-2 2 1 Buftalo 23 15 170 1-7 2 1 at Green Bay 43 24 214 2-15 1 1 at Minnesota 29 22 230 1-10 3 0 Miami 41 26 382 2-17 2 2 at New England 40 16 155 0-0 1 1 Detrot 30 17 151 1-10 0 San Diego 12 9 96 1-4 0 0 at Houston 23 10 82 0-0 0 1995 (JETS) at Alexand 30 15 171 4-24 1 0 Jacksonville 43 27 296 0-0 3 at Alexand 30 15 171 4-24 1 0 Jacksonville 43 27 296 0-0 3 at Alexand 30 15 171 4-24 1 0 Jacksonville 43 27 296 0-0 3 at Alexand 30 15 171 4-24 1 0 Jacksonville 43 27 296 0-0 3 at Alexand 30 15 171 4-24 1 0 Jacksonville 43 27 296 0-0 3 at Alexand 30 15 171 4-24 1 0 Jacksonville 43 27 296 0-0 3 at Alexand 30 15 171 4-24 1 0 at Alexand 30 15 171 4-24 1 0 at Alexand 30 15 171 4-24 1 0 at Marin INACTIVE (CONCUSSION) Miami INACTIVE (CONCUSSION) Alexand 42 27 296 4-42 4 1 at Alexand 32 12 7 296 0-0 3 at Alexand 30 15 171 4-24 1 0 Alexand 32 4 312 4-35 3 2 at Seattle 34 19 149 1-6 0 1 Alexand 32 4 320 0 0 1 Alexand 32 4 321 4-37 10 0 Miami 18 8 5 1-6 0 2 Alexand 32 4 320 0 0 1 Alexand 32 4 320 0 0 0 Alexand 32 4 3								48
Indianapolis 29 12 145 0-0 0 2 al Washington 22 12 105 1-7 0 0 Datas 37 21 194 1-13 0 1 at Butalo 26 11 19 4-20 0 1 1994 (JETS) at Butalo 28 14 214 0-0 0 1 Denver 37 26 297 1-10 2 2 at Miami 37 22 293 1-9 2 4 Chicago 10 NOT PLAY (ANKLE INJURY) Indianapolis 19 9 7 78 0-0 1 0 New England 17 12 107 6-37 1 0 at Indianapolis 19 9 78 0-0 1 0 New England 17 12 107 6-37 1 0 at Indianapolis 29 22 201 1-2 2 1 Butalo 23 15 170 1-7 2 1 at Green Bay 43 24 214 2-15 1 1 at Alminescia 99 22 20 1-10 3 0 Miami 41 26 382 2-17 2 2 at New England 40 16 155 0-0 1 1 Detroit 30 17 151 1-10 0 0 San Diago 12 9 96 1-4 0 0 at Houston 23 10 82 0-0 0 0 gatapotis 30 19 198 0-0 2 0 Jacksonville 43 27 296 0-0 3 1 at Allanta 37 20 190 2-14 0 3 Oakland 30 15 171 4-24 1 0 at Butalo 9 4 46 1-9 0 1 at Colina NACTIVE (CONCUSSION) at Indianapolis NACTIVE (CONCUSSION) at Indianapolis 17 8 65 1-6 0 2 1996 (CARDINALS) at NACTIVE, DESIGNATED 3RD 0B (CONCUSSION) New England 17 8 65 1-6 0 2 1996 (CARDINALS) at New Orleans	at New England	30						46
al Washington 22 12 105 1-7 0 0 Daltas 37 21 194 1-13 0 1 at Butato 31 22 232 0-0 2 0 at Houston 26 11 119 4-20 0 1 1994 (LFTS) at Butato 28 14 214 0-0 0 1 Denver 37 26 297 1-10 2 2 at Marin 37 22 293 1-9 2 4 Chicago 20 11 112 2-13 0 0 at Cleveland DID NOT PLAY (ANKLE INJURY) Indianapolis 19 9 78 0-0 1 0 New England 17 12 107 6-37 1 0 at Indianapolis 41 22 201 1-2 2 1 Butato 23 15 170 1-7 2 1 at Green Bay 43 24 214 2-15 1 1 at Green Bay 43 24 214 2-15 1 1 at Nimesota 29 22 230 1-10 3 0 Miami 41 26 382 2-17 2 2 at New England 40 16 155 0-0 1 1 Detrot 30 17 151 1-10 0 0 San Diego 12 9 96 1-4 0 0 at A Houston 23 10 82 0-0 0 0 1995 (JETS) at Marin 35 19 173 1-5 1 3 Indianapolis 30 17 151 1-10 0 0 San Diego 12 9 96 1-4 0 0 at A Houston 23 10 82 0-0 0 0 1995 (JETS) at Marin 35 19 173 1-5 1 3 Indianapolis 30 19 198 0-0 2 0 Jacksonville 33 27 296 0-0 3 1 at Alata 37 20 190 2-14 0 3 dat Houston 23 10 82 0-0 0 0 1995 (JETS) at Alatat 37 20 190 2-14 0 3 dat Autata 32 24 312 4-35 3 2 dat Seatite 34 19 149 1-6 0 1 dat Autata 32 24 312 4-35 3 2 dat Seatite 34 19 149 1-6 0 1 dat Autata 32 24 312 4-35 3 2 dat Seatite 34 19 149 1-6 0 1 dat Autata 32 24 32-10 0 2 dat New Oteans 17 8 65 1-6 0 2 1996 (CARDINALS) at New England 42 27 296 4-42 4 1 dat New Chards DID NOT PLAY at New Oteans DID NOT PLAY at New Oteans DID NOT PLAY at New England 42								77
Daitis 37 21 194 1-13 0 1 at Butalo 31 22 232 0-0 2 0 at Butalo 26 11 119 4-20 0 1 1994 (JETS) at Butalo 28 14 214 0-0 0 1 1994 JETS) at Butalo 28 14 214 0-0 0 1 1995 JETS 20 11 112 2-13 0 0 at Claveland DID NOT PLAY (ANKLE INJURY) 0 0 0 Indianapolis 19 9 78 0-0 1 0 At Claveland 17 12 107 6-37 1 0 at Indianapolis 19 9 78 0-0 1 0 Butalo 23 15 170 1-7 2 1 3 Mami 41 26	at Washington		12	105	1-7		0	25
at Buftalo 31 22 232 0-0 2 0 1 at Houston 26 11 119 4-20 0 1 Denver 37 26 297 1-10 2 2 at Marni 37 22 293 1-9 2 4 Chicago 20 11 112 2-13 0 0 at Cleveland DID NOT PLAY (ANKLE INJURY) Indianapolis 19 9 78 0-0 1 0 New England 17 12 107 6-37 1 0 at Indianapolis 41 22 201 1-2 2 1 Buftalo 23 15 170 1-7 2 1 at Green Bay 43 24 214 2-15 1 1 at Minnesota 29 22 230 1-10 3 0 Miarni 41 26 382 2-17 2 2 at New England 40 16 155 0-0 1 1 Dertor 30 17 151 1-10 0 0 San Diego 12 9 96 1-4 0 0 at Houston 23 10 82 0-0 0 0 1995 (JETS) at Marni 35 19 173 1-5 1 3 Indianapolis 30 19 198 0-0 2 0 Jacksonville 43 27 296 0-0 3 1 at Altana 37 20 190 2-14 0 3 Dakand 30 15 171 4-24 1 0 at Altana 37 20 190 2-14 0 3 Dakand 30 15 171 4-24 1 0 at Altana 37 20 190 2-14 0 3 Dakand 30 15 171 4-24 1 0 at Altana 37 20 190 2-14 0 3 Dakand 30 15 171 4-24 1 0 at Altana 37 20 190 2-14 0 3 Dakand 30 15 171 4-24 1 0 at Butalo 9 4 46 1-9 0 1 at Altana 37 20 190 2-14 0 3 Dakand 30 15 171 4-24 1 0 at Butalo 9 4 46 1-9 0 1 at Carolina INACTIVE (CONCUSSION) Miami MACTIVE (CONCUSSION) Miami MACTIVE DESIGNATED 3RD 0B (CONCUSSION) Miami MACTIVE DESIGNATED 3RD 0B (CONCUSSION) Miami 18 8 57 0-0 0 1 at New England 42 27 296 4-42 4 1 at Marmi 85 1-6 0 2 1996 (CARDINALS) st. Louis 35 20 218 6-30 1 1 at New England 42 27 296 4-42 4 1 at Marmi 18 8 57 0-0 0 1 miami 18 8 57 0-0 0 1 at New England 12 4 22 0.0 0 2 1996 (CARDINALS) st. Louis DID NOT PLAY at New Ofteans DID NOT PLAY at New Ofteans DID NOT PLAY at New Ofteans DID NOT PLAY at NY, Giants QU 0 196 2-9 1 2 at New Ofteans DID NOT PLAY at NY, Giants QU 0 196 2-9 1 2 at Washington 59 35 522 2-15 3 -4 NY, Giants QU 0 196 2-9 1 2 at Washington 59 35 522 2-15 3 -4 NY, Giants QU 0 196 2-9 1 2 at Washington 59 35 522 2-15 3 -4 NY, Giants QU 0 196 2-9 1 2 at Marmi 36 18 224 2-11 0 2	Dallás							34
1994 (JETS) 14 214 0-0 0 1 Derver 37 26 297 1-10 2 2 At Marin 37 22 293 1-9 2 4 Chicago 20 11 112 2-13 0 0 at Claveland DID NOT PLAY (ANKLE INJURY) 1 1 10 0 Indianapolis 19 9 78 0-0 1 0 New England 17 12 107 6-37 1 0 at Indianapolis 41 22 201 1-2 2 1 at Green Bay 43 24 214 2-15 1 1 3 0 Miami 41 26 382 2-17 2 2 3 Butalo 12 9 96 1-4 0 0 3 At Watan 30 17 151 1-10 0 0 <td>at Buttalo</td> <td></td> <td></td> <td></td> <td></td> <td></td> <td></td> <td>24</td>	at Buttalo							24
at Buffalo 28 14 214 0-0 0 1 Denver 37 26 297 1-10 2 2 At Marni 37 22 293 1-9 2 4 Chicago 20 11 112 2-13 0 0 at Green Bay 43 17 12 107 6-37 1 0 New England 17 12 107 6-37 1 0 1 Bufalo 23 15 170 1-7 2 1 <td< td=""><td>at Houston</td><td></td><td>11</td><td>119</td><td>4-20</td><td>0</td><td>1</td><td>-42</td></td<>	at Houston		11	119	4-20	0	1	-42
Denver 37 26 297 1-10 2 2 at Miami 37 22 293 1-9 2 4 Chicago 20 11 112 2-13 0 0 at Cleveland DID NOT PLAY (ANKLE [NJURY) 1 0 0 0 Indianapolis 19 9 78 0-0 1 0 Maria 12 201 1-2 2 1 0 1 Buffalo 23 15 170 1-7 2 1 at Green Bay 43 24 214 2-15 1 1 at Minnesota 29 22 230 1-10 3 0 Miami 41 26 382 2-17 2 2 at Minesota 29 22 30 1-10 0 0 San Diego 12 9 96 1-4 0 0 0 0	1994 (JETS)	00			0.0		i.	6.5
at Miami 37 22 293 1-9 2 4 Chicago 20 11 112 2-13 0 0 Iciaveland DID NOT PLAY (ANKLE INJURY) 10 0 0 0 Indianapolis 19 9 78 0-0 1 0 New England 17 12 107 6-37 1 0 New England 17 12 107 6-37 1 0 Buffalo 23 15 170 1-7 2 1 at Green Bay 43 24 214 2-15 1 1 Buffalo 29 22 30 1-10 30 0 15 1 10 0 5 5 0-0 1 1 0 0 30 17 15 1 10 0 5 30 17 15 1 0 1 31 1-5 1 3 3 16 13 1-5 1 3 1 1 1 1-6 <td></td> <td></td> <td></td> <td></td> <td></td> <td></td> <td></td> <td>55 38</td>								55 38
Chicago 20 11 112 2-13 0 0 at Cleveland DID NOT PLAY (ANKLE INJURY) Indianapolis 19 9 78 0-0 1 0 New England 17 12 107 6-37 1 0 New England 17 12 107 6-37 1 0 at Indianapolis 41 22 201 1-2 2 1 Bufalo 23 15 170 1-7 2 1 at Green Bay 43 24 214 2-15 1 1 at Green Bay 43 24 214 2-15 1 1 at Green Bay 43 24 214 2-17 2 2 at New England 40 16 155 0-0 1 1 Detroit 30 17 151 1-10 0 3 2 19 16 0 2 0 0 1 1 1 16 <td< td=""><td></td><td></td><td></td><td></td><td></td><td></td><td></td><td>33</td></td<>								33
at Cleveland								22
$\begin{array}{c c c c c c c c c c c c c c c c c c c $	at Cleveland	DID N				2		~~
New England 17 12 107 6-37 1 0 at Indianapolis 41 22 201 1-2 2 1 at Indianapolis 43 24 214 2-15 1 1 at Green Bay 43 24 214 2-15 1 1 at Miami 41 26 382 2-17 2 2 at New England 40 16 155 0-0 1 1 Detroit 30 17 151 1-10 0 0 San Diego 12 9 96 1-4 0 0 at Houston 23 10 82 0-0 0 0 Jacksonville 33 19 173 1-5 1 3 Indianapolis 30 15 171 4-24 1 0 Jacksonville 32 27 296 0-0 3 1						1	0	-23
$\begin{array}{c ccccccccccccccccccccccccccccccccccc$			12	107	6-37			19
at Green Bay 43 24 214 2-15 1 at Minnesola 29 22 230 1-10 3 0 at New England 40 16 155 0-0 1 1 Detrot	at Indianapolis					2		41
at Minnesola 29 22 230 1-10 3 0 Miani 41 26 382 2-17 2 2 at New England 40 16 155 0-0 1 1 Detroit 30 17 151 1-10 0 0 San Diego 12 9 96 1-4 0 0 at Mami 35 19 173 1-5 1 3 Indianapolis 30 19 198 0-0 2 0 Jacksonville 43 27 296 0-0 3 1 Jat lantata 37 20 190 2-14 0 3 Jat Bultata	Buffalo							-31
Miami 41 26 382 2-17 2 2 at New England 40 16 155 0-0 1 1 Detroit 30 17 151 1-10 0 0 San Diego 12 9 96 1-4 0 0 at Houston 23 10 82 0-0 0 0 Japes (JETS)	at Green Bay	43						27
at New England 40 16 155 0-0 1 1 Detroit 30 17 151 1-10 0 0 San Diego 12 9 96 1-4 0 0 0 1995 11 9 96 1-4 0 0 0 1995 10 82 0-0 0 0 1 0 0 1 1995 (JETS) 3 1-5 1 3 0 15 171 4-24 0 3 Jacksonville 37 20 190 2-14 0 3 0 15 171 4-24 1 0 3 1 3 1 3 1 1 3 0 15 171 4-24 1 0 1 1 Carolina NACTIVE (CONCUSSION) NatoTIVE (CONCUSSION) NatoTIVE (CONCUSSION) NatoTIVE (CONCUSSION) 1 1 3 2 2								32
Detroit 30 17 151 1-10 0 0 San Diego 12 9 96 1-4 0 0 at Houston 23 10 82 0-0 0 0 1995 (JETS)	Miami -	41						69 29
San Diego 12 9 96 1-4 0 0 at Houston 23 10 82 0-0 0 0 at Houston 23 10 82 0-0 0 0 at Miami 35 19 173 1-5 1 3 at Autanta 30 19 198 0-0 2 0 at Autanta 37 20 190 2-14 0 3 at Autanta 37 20 190 2-14 0 3 at Autanta 37 20 190 2-14 0 3 at Autanta 37 20 100 2-14 0 3 at Buttato 9 4 46 1-9 0 1 at Carolina INACTIVE (CONCUSSION) Nactive (CONCUSSION) Nactive (CONCUSSION) Nactive (CONCUSSION) Buttato 43 24 312 4-35 3 2	at New England							27
at Houston 23 10 82 0-0 0 1995 (JETS)					1.19			20
1995 (JETS) 1 1 1 1 1 1 3 1 1 3 1 1 3 1 1 3 1 1 3 1 1 3 1 1 1 3 1 <th< td=""><td></td><td></td><td></td><td></td><td>0-0</td><td></td><td>0</td><td>19</td></th<>					0-0		0	19
at Miami 35 19 173 1-5 1 3 Indianapolis 30 19 198 0-0 2 0 Jacksonville 43 27 296 0-0 3 1 at Atlanta 37 20 190 2-14 0 3 at Atlanta 37 20 190 2-14 0 3 at Buffato 9 4 46 1-9 0 1 at Buffato 9 4 46 1-9 0 1 at Carolina INACTIVE (CONCUSSION) 10 17 4-24 1 0 Miami InACTIVE (CONCUSSION) INACTIVE (CONCUSSION) 10 1 1 1 2 32 2 2 3 2 2 3 2 2 3 2 2 3 2 2 3 2 3 2 3 2 3 2 3 3	1995 (JETS)							
$\begin{array}{llllllllllllllllllllllllllllllllllll$	at Miami			173	1-5			27
at Atlanta 37 20 190 2-14 0 3 Oakland 30 15 171 4-24 1 0 at Buftato 9 4 46 1-9 0 1 at Carolina INACTIVE (CONCUSSION) Indianapolis INACTIVE (CONCUSSION) 1 at Indianapolis INACTIVE (CONCUSSION) Indianapolis INACTIVE (CONCUSSION) New England 100 43 24 312 4-35 3 2 at Seattle 34 19 149 1-6 0 1 SL Lous 35 20 218 6-30 1 1 at New England 42 27 296 4-42 4 1 at New England 34 19 161 3-27 1 0 Miami 38 25 237 2-11 0 0 Miami 18 8 57 0-0 1 1 New Orleans DID NOT PLAY 2 0 2 2 10 0 </td <td>Indianapolis</td> <td></td> <td></td> <td></td> <td></td> <td></td> <td></td> <td>- 43</td>	Indianapolis							- 43
Optimization Optimization<	Jacksonville	43						30
at Buffalo 9 4 46 1-9 0 1 at Carolina INACTIVE (CONCUSSION) INACTIVE (CONCUSSION) Indicangolis INACTIVE (CONCUSSION) Miami INACTIVE (CONCUSSION) Indicangolis INACTIVE (CONCUSSION) New England INACTIVE, DESIGNATED 3RD QB (CONCUSSION) INACTIVE, DESIGNATED 3RD QB (CONCUSSION) New England 43 24 312 4-35 2 at Seattle 34 19 149 1-6 0 1 St. Louis 35 20 218 6-30 1 1 at New England 42 27 296 4-42 4 1 at Houston 34 19 161 3-27 1 0 Mew Orleans 17 8 65 1-6 2 1906 (CARDINALS) 38 25 237 2-11 0 0 Miami 18 8 57 0-0 1 at New Orleans DID NOT PLAY N Ne								32
at Carolina INACTIVE (CONCUSSION) Miami INACTIVE (CONCUSSION) Miami INACTIVE (CONCUSSION) Martini INACTIVE (CONCUSSION) New England INACTIVE, DESIGNATED 3RD 0B (CONCUSSION) Buftalo 43 24 312 4-35 2 at Seattle 34 19 149 1-6 0 1 St. Lous 35 20 218 6-30 1 1 at web England 42 27 296 4-42 4 1 at Houston 34 19 161 3-27 1 0 New Orleans 17 8 65 1-6 2 1996 (CARDINALS) 38 25 237 2-11 0 at Indianapolis 38 25 237 2-11 0 0 Miami 18 8 57 0-0 1 1 at New Orleans DID NOT PLAY St. Louis DID NOT PLAY St. Louis	Dakland	30						29 17
Miami INACTIVE (CONCUSSION) at Indianapolis INACTIVE (CONCUSSION) at Indianapolis INACTIVE DESIGNATED 3RD OB (CONCUSSION) Buttalo 43 24 312 4-35 2 al seattle 34 19 149 1-6 1 St. Louis 35 20 218 6-30 1 1 at New England 42 27 296 4-42 4 1 at New England 42 27 296 4-42 4 1 at New England 42 27 296 4-42 4 1 at New England 42 27 296 4-42 4 1 0 Miami 34 19 161 3-27 1 0 0 Miami 18 8 57 0-0 1 1 New England 12 4 22 0-0 2 2 No 0 2 1 New England 12	at Bullaio	INACT			1+3	11		17
at Indianapolis	ai odiulilid minimum Miami	INACT	IVE CONCI	ISSION				
New England INACTIVE, DESIGNATED 3RD QB (CONCUSSION) Bultaio 43 24 312 4-35 3 2 at Seattle 34 19 149 1-6 0 1 SI, Louis 35 20 218 6-30 1 1 at New England 42 27 296 4-42 4 1 at New England 42 27 296 4-42 4 1 at Houston 34 19 161 3-27 1 0 New Orleans 17 8 65 1-6 0 2 1996 (CARDINALS)	at Indiananolis	INACT	IVE DESIGN	VATED 3RD I	B (CONCUSS	ION		
Buttalo 43 24 312 4-35 3 2 af Seattle 34 19 149 1-6 0 1 af Seattle 34 19 149 1-6 0 1 af Seattle 35 20 218 6-30 1 1 al New England 42 27 296 4-42 4 1 at Houston 34 19 161 3-27 1 0 New Orleans 17 8 65 1-6 0 2 1996 (CARDINALS) 38 25 237 2-11 0 0 Miami 18 8 57 0-0 0 1 at New England 12 4 22 0-0 0 2 at New England 12 4 22 0-0 0 2 at New England 12 4 22 0-0 0 2 at New England 12	New England	INACT	IVE, DESIGN	VATED 3RD	B (CONCUSS	ION)		
af Seattle	Buttalo		24	312	4-35	3		43
SI. Louis 35 20 218 6-30 1 1 at New England 42 27 296 4-42 4 1 at Houston 34 19 161 3-27 1 0 New Orleans 17 8 65 1-6 0 2 1996 (CARDINALS)	at Seattle						1	20
al New England	St. Louis						1	32
New Orleans 17 8 65 1-6 0 2 1996 (CARDINALS) 38 25 237 2-11 0 0 Miami 18 8 57 0-0 0 1 at New Regland 12 4 22 0-0 0 2 at New Orleans DID NOT PLAY 51 24 22 0-0 0 2 at New Orleans DID NOT PLAY 31 21 24 22 0-0 0 2 at New Orleans DID NOT PLAY 31 32 32 32 32 32 33 33 33 33 33 34 33 34 33 34 33 34 35 522 2-15 3 4 N.Y. Giants 40 20 196 2-9 1 2 34 Washington 59 35 522 2-15 3 4 N.Y. Giants 27 18 260 2	al New England	42					1	38
Tops (CARDINALS) 38 25 237 2-11 0 0 Miami 18 8 57 0-0 0 1 Miami 18 8 57 0-0 0 1 I New England 12 4 22 0-0 0 2 at New Orleans DID NOT PLAY 3 3 2 3 2 0 0 2 at New Orleans DID NOT PLAY 3 3 3 3 3 3 3 3 3 3 3 3 3 3 3 3 3 3 4 3 3 4 3 3 4 3 3 4 3 3 4 3 3 4 3 3 4 3 3 4 3 3 3 4 3 3 4 3 3 4 3 3 4 3 3 4 3<	at Houston							24
at Indianapolis			8	62	1-6	0	2	17
Miami 18 8 57 0-0 0 1 at New England 12 4 22 0.0 0 2 at New Orleans DID NOT PLAY DID NOT PLAY 0 0 2 st New Orleans DID NOT PLAY 0 0 2 0 0 2 at Dalas DID NOT PLAY 0 0 0 2 0 0 2 at Strington DID NOT PLAY 0 0 196 2-9 1 2 at Washington 59 35 522 2-15 3 4 N.Y. Giants 27 18 260 2-10 2 1 Philadelphia 43 24 367 3-27 3 0 at Minnesota 40 26 270 3-25 1 2 2allas 36 18 224 2-11 0 2	at Indiananalie	98	25	237	2.11	n	ń.	20
at New England 12 4 22 0.0 0 2 at New Orleans DID NOT PLAY St. Louis DID NOT PLAY at Dalas DID NOT PLAY at Dalas DID NOT PLAY at Dalas DID NOT PLAY At NY, Giants 40 20 196 2-9 1 2 at Washington 59 35 522 2-15 3 4 NY, Giants 27 18 260 2-10 2 1 Philadelphia 43 24 367 3-27 3 0 at Minnesota 40 26 270 3-25 1 2 Dalas 36 18 224 2-11 0 2	ai mutanapons	18		57			1	13
at New OrleansDID NOT PLAY St. LouisDID NOT PLAY at DallasDID NOT PLAY Tampa BayDID NOT PLAY N.Y. JetsDID NOT PLAY at Washington59 35 522 2-15 3 -4 N.Y. Giants27 18 260 2-10 2 1 Philadelphia43 24 367 3-27 3 0 at Minnesota40 26 270 3-25 1 2 Dallas36 18 224 2-11 0 2	at New England	12	4	22			2	8
St. Louis DID NOT PLAY at Dallas DID NOT PLAY Tampa Bay DID NOT PLAY Tampa Bay DID NOT PLAY at N.Y. Glants DID NOT PLAY at Washington 59 27 18 260 2-10 21 Philadelphia 43 24 36 18 224 2-11 2 2	at New Orleans	DID N	OT PLAY		×.4	×		
al Dallas DID NOT PLAY Tampa Bay DID NOT PLAY N.Y. Jets DID NOT PLAY at Washington 59 35 522 2-15 3 4 N.Y. Giants 27 18 260 2-10 2 1 Philadelphia 43 24 367 3-27 3 0 at Minnesota 40 26 270 3-25 1 2 Dallas 36 18 224 2-11 0 2	St. Louis	DID N	UT PLAY					
Tampa Bay OID NOT PLAY N.Y. Jets DID NOT PLAY at N.Y. Giants 40 20 196 2-9 1 2 at Washington 59 35 522 2-15 3 4 N.Y. Giants 27 18 260 2-10 2 1 Philadelphia 43 24 367 3-27 3 0 at Minnesota 40 26 270 3-25 1 2 Jailas 36 18 224 2-11 0 2	al Dallas		OT PLAY					
N.Y. Jets DID NOT PLAY al N.Y. Giants 40 20 196 2-9 1 2 al Washington 59 35 522 2-15 3 4 N.Y. Giants 27 18 260 2-10 2 1 Philadelphia 43 24 367 3-27 0 at Minnesota 40 26 270 3-25 1 2 Dallas 36 18 224 2-11 0 2	Tampa Bay	DID N	OT PLAY					
at Washington 59 35 522 2-15 3 4 N.Y. Giants 27 18 260 2-10 2 1 Philadelphia 43 24 367 3-27 3 0 at Minnesota 40 26 270 3-25 1 2 Datas 36 18 224 2-11 0 2	N.Y. Jets	DID N	IOT PLAY					
N.Y. Giants 27 18 260 2-10 2 1 Philadelphia 43 24 367 3-27 3 0 at Minoesota 40 26 270 3-25 1 2 Datas 36 18 224 2-11 0 2	at N.Y. Giants	40				1		25
Philadelphia 43 24 367 3-27 3 0 at Minnesota 40 26 270 3-25 1 2 Dallas 36 18 224 2-11 0 2	at Washington							64
at Minoesota						2		39
Dallas	Minadelphia	43						36
	Datlas	35					2	49
Washington DID NOT PLAY	Washington	DID N		224	K.11	U	5	40
at Philadelphia	at Philadelphia	26		138	1-1	1	0	22
CAREER TOTALS 5019 2851 36,442 311-2395 234 182						224		86



JAMES FRANCIS – LB

Ht: 6-5 Wt: 257 College: Baylor 8th year in NFL

1996 Games-Starts: 16-15 Career Games-Starts: 103-99 Acquired: D1 '90 (12th overall) Birthdate: 8/4/68

A starter when healthy since 1990, longest tenure on the team, Francis returns from a typically productive '96 season and should have expanded opportunities as Bengals switch to 3-4 defense ... Played in every game last season for fourth time in his career, and was the only Bengals player to notch an entry in every column on the defensive stat sheet, including tackles (90), tackles-for-loss (6), sacks (3), interceptions (3), passes defensed (4), forced fumbles (1) and fumble recoveries (3) ... Named AFC Defensive Player of Week for his performance Dec. 15 at Houston ... Has been an every-down player in an age of increasing defensive specialization Contract status as of 6/23/97: In second season of a four-vear deal.

COACH DICK LeBEAU SAYS: "I've coached James before (1990-91 with Cincinnali), so I know he has the ability to both anchor the line of scrimmage and also get upfield to rush the quarterback. When you have a player who can do things like that, it allows you some valuable range of motion in your defensive planning."

1996 PARTICIPATION: Started every game except Nov. 24 vs. Atlanta ... Had reserve role vs. Falcons as Bengals used extra DBs against Red Gun offense ... Played 911 scrimmage snaps, third-most on defense; his 137 special teams snaps were second to Ashley Ambrose among regular starters ... Played every defensive snap in 5 games.

1996 HIGHLIGHTS: Ranked 4th on team in tackles (90), 3rd in solo tackles (69), second in tackles-for-loss (6), fourth in interceptions (3), tied for third in sacks (3) and first in fumble recoveries (3) Standout performance in victory at Houston included 2 interceptions against Chris Chandler, a forced fumble and a sack Returned first INT at Houston for 42 yards for TD and 14-6 lead in 3rd guarter; had second INT at Bengals 25 in 4th quarter and returned 19 yards ... Sack and forced fumble came on same play against Chandler, and ended Houston drive which had carried 73 yards to Bengals 5 late in first half ... Opened season at St. Louis with 6 tackles (4 solo), an 8-yard sack on Steve Walsh and recovery of Eddie Kennison fumble ... Led LBs with 9 tackles (8 solo) Sept. 8 at San Diego ... Starred in run defense in victory Sept. 15 vs. New Drieans as Saints gained only 27 yards on 15 carries, fewest rushing yards allowed by Bengals in span of 85 games. Had 10 tackles (7 solo, 1 for loss) Sept. 29 vs. Denver, and added 5yard sack and 2 hurries against John Elway ..., Recovered Terrell Owens fumble, forced by Bo Orlando, at San Francisco 41-yard line to set up second Bengals TD on Oct. 20 at 49ers ... Intercepted Mark Brunell pass at Jaguars 31 in second quarter Oct. 27 vs. Jacksonville, setting up Bengals drive for tying TD at 7-7 ... Had 3 tackles-for-loss among his 9 total stops Nov. 17 at Buttalo.

COACH MARK DUFFNER SAYS: "James is an excellent talent — a fine athlete with good change of direction and great balance, especially for his size. He's also a smart player. His years in the league show when you watch him play. He has a history of playing well over a tight end, and as the left outside linebacker in our scheme, that's what he'll be doing most of the time."

76 -

PREVIOUS SEASONS - 1990: Drafted by Bengals in first round (12th overall) ... Signed July 19 ... Enjoyed dazzling rookie season, with seven sacks in first seven games (eight overall) and a team-leading 78 tackles ... Had 15-vd. INT for TD in season-ending win over Browns that clinched AFC Central title. 1991: Started all 16 games for second straight year ... Opened season at inside LB, but was moved in September back to natural spot on outside ... Finished third on team with 68 tackles. 1992: Had three interceptions, including 66-yarder for TD Nov. 22 vs. Detroit ... Had two INT for 107 yards in Detroit game, plus seven solo tackles, two sacks and a forced fumble, and was named AFC Detensive Player of Week ... Had six sacks, 1993: Started slowly, due to groin strain suffered in first quarter of season opener at Cleveland ... Injury limited him to 22 defensive snaps in first four games ... On inactive list Sept. 12 vs. Colts and Sept. 19 at Steelers ... Returned to. form near mid-season, and played 588 of 601 defensive snaps over final nine games ... Played DE in nickel fronts ... Helped seal 16-10 victory over Raiders Nov. 28 with interception of Jeff Hostetler pass at the Cincinnati 26 with 3:39 to play Helped cap 21-17 win over Atlanta on Dec. 26 by pinning three-yard loss on Erric Pegram in final moments ... Had seven-vard sack on Vinny Testaverde vs. Cleveland Oct. 17 ... Had nine-yard sack, from Bengals' two-yard line, on Warren Moon at Houston Oct. 24 ... Had 12-yd. INT at San Francisco Dec. 5. 1994: Started all 16 games for third time in career ... Tackle total (101) was 23 better than his previous career high, and ranked third on the learn Led LBs in sacks (4.5) and passes defensed (7) ... Played 1003 scrimmage snaps, second on team to Darryl Williams ... Led LBs by wide margin in coaches' QB "hurries" (16) ... Longest sack was 11 yards Nov. 27 at Denver (Elway) ... Led team in tackles with 11 on Sept. 25 at Houston and with 10 on Nov. 13 vs. Houston ... 11 solos at Houston were most by a Bengals LB during season ... Finished second on team in solo tackles (88) ... Had one sack each at Pittsburgh, at Denver, at New York and at Arizona; credited with half-sack vs. Houston One of eight Bengals to start every game. 1995: Suffered broken left leg (fibula) Nov. 19 on fourth detensive snap vs. Pittsburgh ... Placed on injured seasons ... Through 10 games (prior to injury), ranked 3rd defensively with 63 tackles (53 solo) and also ranked 3rd in sacks (3 for 27 yards) Played 80.8% of defensive snaps (564 of 698) through 10 games

THE PLAYERS

... Played every defensive snap (66) on Nov. 5 vs. Oakland, and led team in tackles (13 solo-1 assist-14 total), with solo and total tackle figures each tying Steve Tovar for team's best of season ... Also had 5-yard sack vs. Raiders ... Tied for the team tackles lead (5-2-7) in last full game, Nov. 12 at Houston ... Led LBs in tackles Sept. 10 vs. Jacksonville (6-0-6) and Oct. 1 vs. Miami (5-2-7) ... Had 10-yard sack on Mark Brunell Sept. 10 vs. Jacksonville, during Jaguars' final possession as Bengals held on for 24-17 victory ... Had 12-yard sack in Oct. 19 victory at Pittsburgh, dropping Nell O'Donnell at Bengals 20 and forcing Steelers to settle for field goal.

COLLEGE: All-America LB al Baylor who also was valuable sixth man on varsity basketball team ... Believed to be only major college athlete to play in two bowl games (1988 Bluebonnet and 1989 Liberty) and two postseason basketball tourneys (1988 NIT and 1989 NCAA) Distributed sixth links are easier and in 12 and 1989 NCAA)

--- Blocked eight kicks as a senior, and his 12 career blocked kicks set a school record.

PERSONAL: Born in Houston, Texas ... Altended LaMarque (Texas) HS ... Brother, Ron, played DB for Dallas Cowboys (1987-90).

77 -

JAMES FRANCIS' STATISTICS Defense

				20101	30				
YEAR	TEAM	G-S	TKL	AST	TOT	SACKS- YDS	INT	FF	FR- YDS
1990	Cincinnati	16-16	63	15	78	8-65	1	2	0-0
1991	Cincinnati	16-16	50	18	68	3-21	1	0	1-0
1992	Cincinnati	14-13	33	6	39	6-31	3	3	2-3
1993	Cincinnati	14-12	35	6	41	2-16	2	0	1-0
1994	Cincinnati	16-16	88	13	101	4.5-39	0	2	0-0
1995	Cincinnati	11-11	55	10	65	3-27	Ū	1	0-0
1996	Cincinnati	16-15	69	21	.90	3-23	3	1	3-0
CARE	ER	103-99	393	89	482	29.5-222	10	9	7-3

			nter	ception	IS		
YEAR	TEAM	N	0	YDS	AVG	LG	TD
1990	Cincinnati		1	17	17.0	17	1
1991	Cincinnati		1	0	0.0	0	0
1992	Cincinnati		3	108	36.0	66	1
1993	Cincinnati		2	12	6.0	12	0
1994	Cincinnati		0	0		-	0
1995	Cincinnati		0	0		-	0
1996	Cincinnati		3	61	20.3	42	1
CAREE	R	1	0	198	19.8	66	3
			Sc	oring			
YEAR	TEAM	TDs	TD-	Int.Rt.	TD-FR.R	. S	PTS
1990	Cincinnati	1		1	0	1	8
1992	Cincinnati	1		1	0	0	6
the local sectors.	and the second second						

 1996
 Cincinnati
 1
 1
 0
 0
 6

 CAREER
 3
 3
 0
 1
 20

 MISCELLANEOUS
 STATISTICS:
 Passes
 Defensed
 (47)
 1990
 (5).

MISCELLANEOUS STATISTICS: Passes Defensed (47) — 1990 (5), 1991 (7), 1992 (11), 1993 (7), 1994 (7), 1995 (6), 1996 (4). Special Teams Tkl.-Ast.-Tot. (8-0-8) — 1990 (4-0-4), 1992 (1-0-1), 1993 (3-0-3).

Sugara a	-			<u>.</u>	SACKS-	INT-			FR
OPPONENT	TKL	AST	TFL*	TOT	YDS	YDS	PD	FF	YDS
at St. Louis		2	0	6	1-8	0-0	1	D	1.0
at San Diego		1	0	9	0-0	0-0	0	0	0-0
New Orleans	4	1	0	5	0-0	0.0	1.1	0	0+0
Denver		2	1	10	1-5	0.0	Û.	0	1=0
Houston		3	0	8	0-0	0.0	- î -	0	0-0
at Piltsburgh	2.	1	0	3	0-0	0-0	0	0	0-0
at San Francisco		1	0	- 4	0-0	0-0	n	ũ	1-0
Jacksonville	1	2	1	4	0-0	1-0	0	a	0-0
at Baltimore	7	-2	0	Ð	0-0	6-0	D	Ő	0-0
Pittsburgh		1	0	4	0-0	0-D	õ	ũ	0.0
al Buffalo		10	3	9	0-0	0-0	D	.0	0-0
Atlanta	2	0	0	2	0-0	0-0	Ő	0	0-0
at Jacksonville	3	0	0	3	0-0	0-0	0	ũ	0-0
Baltimore		- T.	Ū	4	0-0	0-0	õ	0	0-0
at Houston		3	1	7	1-10	2-61	0	1	0-0
Indianapolis		0	- 0	3	0-0	0-0	Ť	0	0-0
TOTALS	63	21	6	90	3-23	3-61	4	1	3-0

— POSTSEASON —

Defense

						ACKS-	INT-		FR-
YEAR	TEAM	G-S	TKL	AST	TOT	YDS	YDS	FF	YDS
1990	Cincinnati	2-2	6	2	8	0-0	0-0	1	1-0
CAREE	R	2-2	6	2	8	0-0	0-0	1	1-0



SCOTTIE GRAHAM - FB

Ht: 5-9 Wt: 223 College: Ohio State 5th year in NFL

1996 Games-Starts: 11-0 (Minn.) Career Games-Starts: 52-10 Acquired: UFA (Minn.) '97 Birthdate: 3/28/69

Former Ohio State standout, entering his prime career years, returns to Buckeye State as unrestricted free agent signee with Bengals ... Has never fumbled in 363 NFL carries, the league's longest current streak in that category ... Built reputation as a superb team player during four seasons with Vikings, and holds Vikings record for most rushing yards in two consecutive games (305) ... Can play FB or HB in Bengals system, and will be counted on for key special teams contribution ... Has earned nickname of "Mr. December" by rushing for 951 of his 1268 career yards in the season's final month ... Contract status as of 6/23/97: In first season of a two-year deal.

COACH JIM ANDERSON SAYS: "Scottie will give you an Eric Bieniemy-type of effort in everything he does, and anyone who has watched Eric here the last few years knows that's quite a compliment. Scottie is steady, and he's proven he can make it happen when he gets the ball. He's a fine addition to our offense, and to our whole team."

1996: Saw action in 11 games for Vikings ... Had 57 carries without a fumble, extending NFL's longest current streak in that category to 363 ... No-tumble streak stands at 386 carries, including playoffs ... Top rushing game was 42 yards on 13 carries in victory Nov. 17 at Oakland

Had 19 yards rushing and 24 yards receiving Nov. 24 vs. Denver, including career-long 18-yard reception ... Had 2 rushes for 2 yards and a pass reception for minus-1 yard in playoff game Dec. 28 vs. Dallas ... Had 3 tackles (2 solo) on special teams.

PREVIOUS SEASONS - 1992: Draited by Plttsburgh in 7th round (188th overall) Released Aug. 31, and re-signed Sept. 1 to Steelers practice squad ... Signed off Steelers practice squad Dec. 15 by NY Jets ... Played for Jets in season's final two games, and his 24 vards (on 11 carries) led the team Dec. 20 at Miami ... Did not accrue a year's credit towards free agency. 1993: Waived by Jets on Aug. 23 Signed Sept. 29 to Minnesota practice squad Signed Nov. 9 to Vikings active roster, and wound up the team's leading rusher (488) although he appeared in only seven games and carried the ball in only the last five Rushed for 79 yards on 20 carries in ball-carrying debut Dec. 12 vs. Dallas, and scored 1-yard TD in 3rd guarter of 37-20 loss ... Gained 139 yards on 30 carries in victory Dec. 19 at Green Bay, and came back the following week, Dec. 26 vs. Kansas City, for career-high 166 yards on 33 carries in 30-10 victory ... Scored vs. Chiefs on 6yard run, and his 33 carries vs. Chiefs tied a Minnesota record ... His 305 rushing yards against Green Bay and Kansas City is most ever by a Viking in consecutive games ... Led Vikings with 69 rushing yards on 19 carries in playoff loss 1/9/94 at NY Giants, and also had 19 yards on 2 pass receptions. 1994: Played every game for first time in NFL career ... Had season highs in rushing yards (70) and carries (17) on Dec. 26 vs. San Francisco, leading the team in rushing as Vikings took 21-14 victory to claim NFC Central title at 10-6 with three rivals finishing 9-7 ... Scored on 3-yard run in 4th quarter Sept. 25 vs. Miami, breaking 28-all fie and putting Vikings ahead to stay in wild 38-35 win ... Scored on 4-yard run Nov. 20 in loss vs. NY Jets Rushed for 13 yards on 4 carries in 1/1/95 playoff loss vs. Chicago ... Credited during regular

79

(Scottie Graham — cont'd)

season with 9 special teams tackles. **1995:** Topped 400-yard rushing mark (406) for second time in career ... Played every game for second straight season, and again produced his best games down the stretch ... Gained 98 yards on 16 carries in victory Dec. 3 vs. Tampa Bay, including career-long 23-yard TD run and a career-high 6.1-yard avg. ... Had 77 yards on 18 carries in victory Dec. 9 vs. Cleveland ... Closed season Dec. 24 at Cincinnati, and posted the third 100-yard game of his career (115 on 25 carries) ... 9 special teams tackles on the season.

COLLEGE: A three-year starting fullback for Ohio State ... Averaged 5.0 yards per carry while rushing for 1704 yards and 19 TDs ... Rushed for 924 yards as a sophomore in 1989, most by an Ohio State fullback since Pete Johnson in 1975.

PERSONAL: Hometown is Long Beach N.Y... Attended Long Beach HS, where he averaged 10.7 yards per carry en route to 1534 total yards and 17 TDs as a senior _____ Captained the football, lacrosse and wrestling teams as a senior, and won state wrestling championship ... Holds bachelor's degree from OSU in recreation education, and a master's degree in Black studies/Black community ... Married (wite Mary) with a son, Dennis, 4, and a daughter, Marika Skot, 1.

	SCOT	ITIE G	RAH	AM	S STA	TISTIC	S	
			Rus	shin	q			
YEAR	TEAM	G-1		TT	YDS	AVC	LG LG	TO
1992	N.Y. Jets	2-	1	14	29	2.	6	0
1993	Minnesota	7-	3. 1	18	488	4.1	31	3
1994	Minnesota	16-1	0	64	207	3.2		2
1995	Minnesota	16-1	6 1	110	406	3.7		2
1996	Minnesota	11-1	0	57	138	24		0
CAREE	R	52-10	0 3	63	1268	3.5	i 31	7
			Rec	eivi	ng			
YEAR	TEAM	N	10	YC		AVG	LG	TD
1992	N.Y Jets		0		0	-	-	C
1993	Minnesota		7	5	46	6.6	11	C
1994	Minnesota		1		1	1.0	1	0
1995	Minnesota		4	1.1	30	7.5	11	0
1996	Minnesota		7	9	18	6.9	18	0
CAREE	R	1	9	12	25	6.6	18	0
			Sco	oring	1			
YEAR	TEAM	TDs	TD-F		D-P	TD-Rt	2-PtC	PTS
1992	N.Y. Jets	0	()	0	0	0	0
1993	Minnesota	3		3	0	Ő	Ő	18
1994	Minnesota	2	1	2	Ő	0	Ő	12
1995	Minnesota	2		2	0	0	Ő	12
1996	Minnesota	0	(0	0	Ď	0
CAREE	R	7	1	7	0	0	0	42

MISCELLANEOUS STATISTICS: Kickoff Returns No.-Yds. (1-16) — 1993 (1-16). Special Teams Tkl.-Ast.-Tot. (18-3-21) — 1994 (8-1-9), 1995 (8-1-9), 1996 (2-1-3).

STICKY FINGERS

The Bengals fumbled only 19 times in 1996, third-fewest in the NFL behind San Francisco (16) and Kansas City (17). Cincinnati's total of 9 fumbles lost was the lowest in the AFC and lied for fourth-lowest leaguewide.

80 -

-							
TEAM	G-S	ATT	YDS	AVG	LG	TD	
Minnesota	1-1	19	69	3.6	16	0	
Minnesota	1-0	4	13	3.3	9	0	
Minnesota	1-1	2	2	1.0	1	0	
R	3-2	25	84	3.4	16	0	
	B	eceivi	ng				
TEAM	NO			AVG	LG	TD	Г
Minnesota	2	1	19	9.5	17	0	
Minnesota	0		0	-	-	0	
Minnesota	1		-1	-1.0	-1	0	=
R	3		18	6.0	17	0	The second secon
-	BF	OCK	(GU	TIERF	REZ -	- C	INE PLATENS
(F) (F)	Ht: 6 Colle	-3 W ge: Ce	/t: 304 entral I	l Michigan	0	ົ	CH
9	1996 Caree Acquir	Games- r Games red: CFA	Starts: s-Starts '96	0-0	0	2	L
	Minnesota Minnesota Minnesota R TEAM Minnesota Minnesota Minnesota	TEAMG-SMinnesota1-1Minnesota1-0Minnesota1-1IR3-2TEAMNOMinnesota2Minnesota1IR3IR3IR3IR3IR3IR1IR3IR3IR1IR3IR1IR3IR1IR3IR3IR1IR3IR1IR3	TEAMG-SATTMinnesota1-119Minnesota1-04Minnesota1-12IR3-225ReceivingNOYEMinnesota21Minnesota0YEMinnesota11IR31IR	Minnesota 1-1 19 69 Minnesota 1-0 4 13 Minnesota 1-1 2 2 IR 3-2 25 84 Receiving NO YDS Minnesota Z 19 Minnesota Z 19 Minnesota 1 -1 IR 3 18 BROCK GU Ht: 6-3 Wt: 304 College: Central 2nd year in NFL 1996 1996 Games-Starts:	TEAM G-S ATT YDS AVG Minnesota 1-1 19 69 3.6 Minnesota 1-0 4 13 3.3 Minnesota 1-1 2 2 1.0 Image: Antiperiod and the state of	Fushing ATT YDS AVG LG Minnesota 1-1 19 69 3.6 16 Minnesota 1-0 4 13 3.3 9 Minnesota 1-1 2 2 1.0 1 IR 3-2 25 84 3.4 16 Receiving NO YDS AVG LG Minnesota 2 19 9.5 17 Minnesota 2 19 9.5 17 Minnesota 2 19 9.5 17 Minnesota 1 -1 -1.0 -1 Image: Starts 3 18 6.0 17 BROCK GUTIERREZ Ht: 6-3 Wt: 304 College: Central Michigan Image: Games-Starts: 0-0 Acquired: CFA '96 College: CFA '96 College: CFA '96	Rushing ATT YDS AVG LG TD Minnesota 1-1 19 69 3.6 16 0 Minnesota 1-0 4 13 3.3 9 0 Minnesota 1-1 2 2 1.0 1 0 R 3-2 25 84 3.4 16 0 R 3-2 25 84 3.4 16 0 R 3-2 19 9.5 17 0 Minnesota 2 19 9.5 17 0 Minnesota 2 19 9.5 17 0 Minnesota 1 -1 -1.0 -1 0 R 3 18 6.0 17 0 Minnesota 1 -1 -1.0 -1 0 R 3 18 6.0 17 0 BROCK GUTIERREZ C C C

Rookie free agent signee saw no regular-season action in 1996, but got a full year's experience on Bengals 53-player roster ... Could contend for playing time in '97 at center or possibly at guard ... Showed last season he has the physical frame to carry weight increase to 300 since his college days ... Contract status as of 6/23/97: In final season of a two-year deal.

COACH PAUL ALEXANDER SAYS: "Brock came into camp last year as a real longshot, but he proved he belonged. He didn't wind up playing in the regular season, but he's a fine young player — tough, strong and competitive. He learned a lot, and now he should be ready for a shot at some real action on the field."

1996: Signed April 23 as college free agent ... Played in all 4 preseason games, and had key block in pass protection on 43-yard TD pass from Kerry Joseph to Gunnard Twyner in preseason opener vs. Indianapolis ... In regular season, active but DNP for Games 1 and 3, and on weekly inactive list for Games 2 and 4-16.

COLLEGE: Starting center for his final three seasons at Central Michigan (1993-95) ... Battled a knee injury in '94, but came back in '95 to earn first-team All Mid-American Conference honors ... Known in college for intense playing style, and cited by CMU line coach Dick Flynn for "invaluable" leadership qualities ... Key performer in CMU's drive to '94 MAC championship.

PERSONAL: Hometown is Charlotte, Mich. ... Attended Charlotte HS, where he was All-State in wrestling and football ... Off-season residence is Mt. Pleasant, Mich. ... History major at CMU ... Hobbies include hunting, fishing and snowmobiling ... Engaged to be married (fiance Holly Scott) ... Last name pronounced Goo-TARE-ez.

LAST SHUTOUTS

The Bengals have posted seven shutouts in franchise history. The last was a 21-0 victory at Cleveland on Dec. 3, 1989. The Bengals have been shutout nine times — most recently. Oct. 19, 1992, a 20-0 defeat at Pittsburgh.

81



Ht: 6-0 Wt: 192 College: Purdue 3rd vear in NFL

JEFF HILL - WB

1996 Games-Starts: 10-0 Career Games-Starts: 27-0 Acquired: CFA '94 Birthdate: 9/24/72

Greater Cincinnati native returns for third Bengals season, looking for increased playing time with offense after being limited in '96 by hamstring problems ... Remained a valuable special teams player in second pro campaign ... Smart player who can play flanker or split end with full knowledge of the offense ... Contract status as of 6/23/97; In final season of a two-year deal.

COACH JOHN GARRETT SAYS: "Jeff is a smart receiver, an intelligent route-runner who can play all the positions. On special teams, he's an excellent cover guy and a promising kick returner. What he's got to do for more playing time is the same challenge most young receivers face — he's got to work on catching the ball consistently."

1996: Played in Games 1, 4-5, 7-11 and 15-16... On weekly inactive list for Games 2-3, 6 and 12-14... Suffered hamstring pull in Game 1 and re-injured hamstring in Game 5... Made tumble recovery Sept. 29 vs. Denver at Broncos 11-yard line, recovering muffed punt return by Todd Kinchen... Finished 4th on team with 173 kickoff return yards on 9 returns, including season-long 29 yards Nov. 10 vs. Pittsburgh after taking lateral from David Dunn.

PREVIOUS SEASONS - 1994: Appeared in one regular season game, but did not earn an accrued year of credit toward free agency ... Signed in spring as rookie free agent ... Waived Aug. 28 ... Signed Aug. 30 to Bengals practice squad ... Signed Dec. 5 to Bengals' 53-player roster ... Inactive for Games 14-15 ... Made NFL debut in Dec. 24 victory vs. Philadelphia and had a 40-yard KOR among four for a total of 97 yards. 1995: Played all wide receiving positions ... Totaled 141 plays with scrimmage offense and had only 1 assignment mistake ... Three of his 4 catches produced 1st downs on 3rd-down plays ... Saw most scrimmage action with 39 plays Oct. 29 vs. Cleveland, following minor injury to Darnay Scott ... All 17 kickoff returns came during final seven games, and included 3 returns of 46 or more vards ... Long return of 55 yards came on opening kickoff Nov. 19 vs. Pittsburgh, following lateral from David Dunn, and set up 35-yard Bengals TD drive ... Season average of 26.7 yards on KOR rivaled league-leading 27.0 average of Denver's Glyn Milburn, but Hill was 3 returns short of gualifying for official leaders ranking ... Also contributed on kickoff coverage team.

COLLEGE: Started Purdue career at RB after dominant prep career as runner, but later was switched to WR ... Caught 35 passes for 559 yards and 4 TDs as a senior.

PERSONAL: Hometown is Mt. Healthy, Ohio, where he attended Mt. Healthy HS ... Lives in Cincinnati ... Single ... Hobbies include performing rap music with two older brothers, billiards, Sega games and bowling ... Loves to watch "SportsCenter," and "The Young & The Restless."

IKE: GO DEEP

Isaac Curtis had 20 games for the Bengals of 100 or more receiving yards, most in club history. Cris Collinsworth is second with 18, and Carl Pickens is third with 14.

82 -

	JEFF HILL'S STATISTICS												
	Receiving												
YEAR	TEAM	G-S	NO	YDS	AVG	LG	TD						
1994	Cincinnati	1-0	0	.0.	-	-	0						
1995	Cincinnati	16-0	4	44	11.0	18	0						
1996	Cincinnati	10-0	0	0	_	-	0						
CAREE	R	27-0	4	44	11.0	18	0						

		Kickof	f Return	S		
YEAR	TEAM	NO	YDS	AVG	LG	TD
1994	Cincinnati	4	97	24.3	40	0
1995	Cincinnati	17	454	26.7	55	0
1996	Cincinnati	9	173	19.2	29	0
CAREE	R	30	724	24.1	55	0

MISCELLANEOUS STATISTICS: Rushing Att.-Yds. (1-(-3)) — 1995 (1-(-3)). Special Teams Tkl.-Ast.-Tot. (6-0-6) — 1995 (3-0-3), 1996 (3-0-3), Special Teams Misc. — 1996 (1 FR for 0 yards).

- HILL'S 1996 GAME-BY-GAME KICKOFF RETURNS -

OPPONENT	NO	YDS	AVG	LG	TD
at St. Louis at San Diego		-0-	-	-	0
New Orleans	INACT	IVE			
Denver	2	-49	24.5	25	0
Houston		11	11.0	11	0
at Pittsburgh	INACI	TIVE			
at San Francisco	0	0	-	-	0
Jacksonville		10	-	-	0
at Baltimore		n	-	29	0
Pittsburgh	3	52	17.3	29	0
at Buffalo		61	20.3	21	0
Atlanta					
at Jacksonviller	INACT	TIVE			
Baltimore	INAC 1	TIVE			
al Houston	0	D			0
Indianapolis	0	0		_	.0
TOTALS	9	173	19.2	29	0



JAMES HUNDON - WR

THE PLAYERS

Ht: 6-1 Wt: 173 College: Portland State 1st year in NFL*

1996 Games-Starts: 5-0 Career Games-Starts: 5-0 Acquired: CFA '96 Birthdate: 4/9/71

A premier talent in the Division II college ranks, Hundon ended his rookie NFL season on a strong note ... Played in final five games after promotion from practice squad, and made key TD catch in victory at Houston while showing promise as a kickoff returner ... Lanky athlete who has been timed at 4.4 seconds in 40-yard dash ... Contract status as of 6/23/97: In final season of a two-year deal.

COACH JOHN GARRETT SAYS: "James has been a very pleasant surprise from the college free agent ranks. He's got excellent speed, probably as fast as anyone on the team, and that makes him valuable as a backup to Darnay Scott. If Darnay were to get hurt, we wouldn't lose that speed dimension. James also is always in tremendous shape. He works out in the off-season with Jerry Rice, and it shows."

83

(James Hundon — cont'd)

1996 PARTICIPATION: Signed April 23 as college free agent Played in all 4 preseason games ... Waived Aug. 27 and signed Aug. 28 to Bengals practice squad ... On practice squad through Game 11, and signed Nov. 19 to Bengals' 53-player roster ... Played in Games 12-16.

1996 HIGHLIGHTS: Scored on his only NFL reception to date, a 14-yard pass from Jeff Blake in victory Dec. 15 at Houston; the TD catch came on third-down-and-12 in third quarter as Bengals erased a 6-0 deficit and went ahead to stay in 21-13 victory ... Made NFL playing debut Nov. 24 vs. Atlanta and had 4 KOR for 85 yards ... Also led special learns in tackles in Atlanta game with 3 (2 solo) ... Had 5 KOR for 134 yards In victory Dec. 22 vs. Indianapolis, averaging 26.8 yards ... Season KOR average of 23.7 was best on the team, though with 10 returns he didn't qualify for AFC rankings In 4 preseason games, had 5 catches for 44 yards (8.8) and 4 KOR for 91 yards (22.8).

COLLEGE: Dangerous receiver and kick returner for Portland State's national playoff qualifiers ... Had 812 receiving yards as a senior with a 17.7-yard avg. and 5 TDs, despite sharing ball with RB Steve Papin national leader in combined scrimmage yards ... Caught 83-for-1406 in two seasons with Vikings, and averaged 25.3 yards on 21 KOR ... Played in 1992 at San Francisco CC (junior college), where he was MVP on a team which had 9 players earn Division I scholarships.

PERSONAL: Hometown is Daly City, Calif. ... Attended Jetterson HS Majored in social science al Portland State ... Favorite pursuits are spending time with daughter Jade and studying himself on film to improve his play.

			Recei	ving			
YEAR	TEAM	G-5	S N	D YD	S AVG	LG	TD
1996	Cincinnati	5-0)	1 1	4 14.() 14	1
YEAR	TEAM		ckoff F	Returns YDS	AVG	LG	то
1996	Cincinnati		10	237	23.7	31	0
YEAR	TEAM	TDs	Scor TD-R	ing TD-P	TD-Rt	2-PtC	PTS
1996	Cincinnati	1	0	1	0	0	6

* — Hundon did not earn an accrued year of experience toward NFL tree agency in 1996, because he was not on the 53-player toster, the injured reserve list or the PUP list for the required minimum of six games. He is designated a first-year player in 1997

HUNDON'S	1996 GAME-B	Y-GAME K	ICKOFF RE	TURNS -	_
OPPONENT	NO	YDS	AVG	LG	TD
	ON PI	RACTICE SQUA	D GAMES 1-11	1	1
Atianta	- 4	85	21.3	24	0
ar Jacksonville	1	18	18.0	18	0
Ballmore		0	-	-	0
at Houston	D	U		-	0
Indianapolis		134	26.8	31	0
TOTALS	10	237	23.7	31	0



THE PLAYERS



Ht: 6-2 Wt: 200 College: Brigham Young 13th year in NFL

1996 Games: 16 Career Games: 187 Acquired: W (Cle.) '88 Birthdate: 11/27/61

Bengals mainstay since the late 1980s, Johnson has been versatile as well as consistent ... Posted a career-high season punting average (45.4) last season, split time with Doug Pelfrey on kickoffs and continued as one of NFL's best holders for place kicks, helping Pelfrey capture NFL's all-time field goal accuracy mark ... Johnson's career resume also includes 2 TD passes and 2 field goals from 50-plus yards ... Has moved into position to challenge in 1997 for Bengals' all-time mark for total punt yardage ... Contract status as of 6/23/97. In second season of a three-year deal.

COACH AL ROBERTS SAYS: "Lee is an excellent punter and overall special teams performer who should have been to the Pro Bowl several times by now. We (new coaching staff) aren't going to try to change any of his techniques. What we will do is stress to him that he doesn't have to win the game by himself. Sometimes Lee can hurt himself mentally and physically by overworking himself."

1996: Played 16 games for 8th consecutive season ... Finished 4th in the NFL in punting, less than a yard off the league-leading 46.3-yard average of Miami's John Kidd Averaged 50-plus yards per punt in 4 games, including 3 straight in Games 2-4 Averaged 52.0 Sept. 8 at San Diego, and 53.3 in the next two games, Sept. 15 vs. New Orleans and Sept. 29 vs. Denver ... Other 50-plus game was Dec. 22 vs. Indianapolis (52.5) ... Punting average of 45.4 (actually 45.38) was thirdbest in Bengals history, behind Dave Lewis' 46.2 in 1970 and Pat McInally's 45.44 in 1981 ... Had 67-yard punt vs. Denver, third-longest. of his career, and punt was muffed and recovered by Cincinnati at Denver 11 ... Also vs. Denver, had 57-yard punt downed at Broncos 3 and had 2 touchbacks on 3 kickoffs In victory Sept. 15 vs. New Orleans, had 51-yard punt out-of-bounds at Saints 4, and had 61-yard punt in 4th guarter as Bengals preserved lead ... Had season-high 3 punts inside-20 on Oct. 20 at San Francisco, including 55-yarder ... Led punt team effort Nov. 24 vs. Atlanta that held Eric Metcalf to 9 vards on 2 returns, less than half his 11.0 season average Had 61-yard punt in 4th quarter of victory Dec. 22 vs. Indianapolis ... Hiked career punt yardage as a Bengal to 25,642, and would need 3666 yards in 1997 to pass Pat McInally (29,307) ... Pushed total NFL punt yardage past the 35,000 mark, moving to 35,341 (includes three-plus seasons with Oilers and Browns) Improved career punting average as a Bengal to 43.0, second-best in club history and now within a yard of leader Dave Lewis (43.8) ... Season punt yardage total (3630) was fifth-highest in Bengals history ... 1996 season was first since Johnson joined Bengals (in 1988) in which he did not have a pass attempt and/or a FG attempt ..., Suffered blocked punt by Antonio Goss in 3rd guarter Sept. 1 at St. Louis.

PREVIOUS SEASONS — 1985: Drafted in fifth round by Houston (138th overall) ..., Signed June 25 ..., Won punting job and had 35,7-yd. net average, third best in AFC. 1986: Had league-high 36 kickoffs for touchbacks ... Ranked third in NFL with 26 punts inside-20. 1987: Punted in nine games for Oilers ______ Claimed on waivers Dec. 2 by Buffalo ... Subsequently waived by Buffalo and claimed Dec. 10 by Cleveland ... Punted and kicked off for Browns during final three

.85

(Lee Johnson - cont'd)

regular-season games, plus two playoff games. 1988: Played three games with Browns ... Claimed on waivers by Bengals Sept. 23, and became important part of leam's drive to Super Bowl XXIII ..., Handled kickoffs only for Bengals from Weeks 5-13, but took over punting job as well in Week 14 Punted 14 times for Bengals for 42.4 avg., and averaged 42.2 on 17 playoff punts with 7 inside-20 and no touchbacks ... Used for first time as long-distance field-goal kicker - missed 50yarder vs. San Diego Dec. 4, but nailed 50-yarder vs. Washington Dec. 17 as Bengals won by three (20-17) to clinch AFC Central title. 1989: Punted 61 times for 40.1 average Suffered first two blocked punts of NFL career. 1990: Produced longest punts of NFL season with pair of 70-yarders, first Sept. 23 vs. New England and second Oct. 22 at Cleveland, those kicks still rate as longest in Bengals history ... Finished third in AFC with 42.3-yd. punting average, and averaged 49.1 yds. on eight punts in two playoff games ... Tossed four-yard TD pass to Rodney Holman vs. New England Sept. 23, serving as holder on fake field goal try. 1991: Set a personal career high for the second straight year with 43.7-yard punting average Kicked 53-yd. field goal at Buffalo Oct. 21 1992: Topped 3000-yd. mark in season punting for first time since '86 ... Posted third straight average of 42.0 or better since becoming accustomed to wearing shoe (see JOHNSON DATA, p. 87). 1993: Set Bengals record for most punting yards (3954) in a season ... His 90 attempts were one shy of Pat McInally's 1978 club mark ... Moved past McInally into second place in Bengals' career punting average ... Moved past Dave Lewis into second place for Bengals' career punting vardage ... Had no punts blocked for fourth consecutive season Had careerbest single-game average of 55.0 yds. at Houston Oct. 24 Helped salt away season's first victory, Nov. 28 vs. Raiders, with fourth-guarter punt of 56 yards out of bounds at L.A. one-yard line ... Had season-long punt of 60 yards twice, Oct. 10 at Kansas City and Oct. 17 vs. Cleveland ... Had 52 kickoffs, 14 of which went for touchbacks. 1994: Lost AFC punting title in photo finish with Raiders' Jeff Gossett, averaging 43.81 yards per kick compared to Gossett's 43.86 ... Had 19 kicks downed inside-20 compared to just 9 touchbacks Threw seven-yard TD shovel pass to Jeff Cothran on Oct. 16 at Pittsburgh; Johnson was holder in lake field goal formation ... Averaged season-high 52.3 punting yards in victory Nov. 6 at Seattle, including season-long 64-yarder which was downed at Seattle 2 in overtime ... Suffered first blocked punt in five seasons, Oct. 23 at Cleveland, when Gerald Dixon blocked kick in end zone and Travis Hill recovered for Browns TD Handled majority of leam's kickoffs throughout season ... Had flawless year as placement holder, with several line saves. 1995: Had 26 punts downed inside-20 and only 4 touchbacks, a plus-22 differential which led the NFL ... Over the last 10 games, had 18 inside-20 kicks and only 1 touchback Placed second to Jacksonville's Bryan Barker in photo finish for league's net punting title (38.634 yards to 38.632) ... Johnson led the NFL in net punling for 12 different weeks during the season ... Averaged more. than 42 yards in gross punting average (42.1) for seventh straight season Led special teams with 14 "big plays," as designated by coaching stalf Fine year as holder for place kicks included handling of low snap on Doug Pelfrey's game-winning 51-yard field goal as time expired in Dec. 24 finale vs. Minnesota ..., Took snap as holder on fake field goal Sept. 17 at Seattle and passed to James Joseph for 5-yard gain and 1st down al Seattle 10-yard line ... Helped Pelfrey to perfect season (34of-34) on PATs... Tied for second in AFC with 9 touchbacks on kickoffs ... Longest punt was 61 yards Nov. 19 vs. Pittsburgh ... Best game average was 52.0 Sept. 3 at Indianapolis ... Missed 4th guarter of season opener at Indianapolis with hamstring pull suffered on kickoff coverage. but returned to action following week and was injury-free rest of season

JOHNSON DATA: Before joining the Bengals in 1988, Johnson was strictly a barefoot punter, believed to be the first since Henry "Hawaiian" Hughes of the 1932 Boston Braves. But after coming to Cincinnati, he switched to wearing a shoe. The footwear apparently has paid off, as Johnson has become a key performer after being waived by three earlier clubs. "It gives me a little more control," Johnson says, "though I don't get some of the 65-yarders I once got without It."

COLLEGE: Handled punting and placekicking during BYU career, averaging 47.0 on 81 punts, making 95-of-101 PATs and 24 of 40 FG tries ... Set NCAA record at BYU with 60.4-yd. average on five punts in a game against Wyoming ... College nickname was "Thunderfoot."

PERSONAL: Hometown is Conroe, Texas ... Attended McCullough HS in The Woodlands, Texas ... Married (wife Shelly) with twin daughters (Kelsey and Alexandria) ... Works as a stock broker in off-season, and works with Handicapped Ski Programs in Utah ... Hobbles Include racquelball, hunting, scuba diving and jazz.

THE PLAYERS

1000	1	EE J	IOHN	S 0	N'S S	STA	TIS	TICS	ŝ		
VEAD	TEAM		G N	Pu	Inting		AVO		IN-2	0 L	
				_	YDS	_		_			-
1985	Houston			33	3464		41.7				
1986	Houston			38	3623		41.2				-
1987	Houston			41	1652		40.3			5 5	
	Cleveland		3	9	317		35.2			3 6	
1988	Cleveland			17	643		37.8			5 6	
	Cincinnati	1		14	594		42.4			4 5	
1989	Cincinnali			51	2446		40.1				
1990	Cincinnali			54	2705		42.3				
1991	Cincinnati	1		54	2795		43.7				
1992	Cincinnati	1		76	3196		42,1				
1993	Cincinnati			90	3954		43.9			No. 17	
1994	Cincinnati	1		79	3461		43.8	1	1 1	9 6	4
1995	Cincinnati	1	6 6	58	2861		42.1	1	20	5 6	1
1996	retere. Seconditional		6 8	30	3630)	45.4	17	16	5 6	7
CARE	ER	18	7 83	34	35,34	1	42.4	99	201	7 7	0
				P	assin	a					
YEAR	TEAM	ATT	CMP			DS	1	D	INT	LG	RA
1990	Cincinnati	1	1	10	0.0	4	1.1	1	0	4	122
1991	Cincinnati	1	1	10	0.0	3		0	0	3	79
1993	Cincinnati	1	0		0.0	0		0	0	0	39.
1994	Cincinnati	1	1	10	0.0	7		1	0	7	135.
1995	Cincinnati	1	1	10	0.0	5		0	0	5	87.
CARE	ER	5	4	80	0.0	19		2	0	7	122.
				Sc	oring						
YEAR	TEAM	_	XP		XPA		FG	FG	A	LG	PT
1988	Cincinnati	1	0		0	-	1		2	50	
1989	Cincinnati		0		1		0		0	-	
1990	Cincinnati		0		0		0		1	-	
1991	Cincinnati		0		0		1		3	53	
1992	Cincinnati		0		0		0		1	-	
CARE	CD	_	0	-	1		2	-	7	53	

MISCELLANEOUS STATISTICS: Rushing Att.-Yds. (4-(-25)) — 1985 (1-0), 1989 (1-(-7)), 1991 (1-(-2)), 1995 (1-(-16)). Special Teams Tkl.-Ast.-Tot. (10-2-12) — 1986 (1-0-1), 1988 (0-0-0 Cle., 0-1-1 Cin.), 1989 (2-0-2), 1990 (1-0-1), 1992 (1-0-1), 1993 (2-0-2), 1994 (2-0-2), 1996 (1-1-2). Special Teams Misc. — 1996 (1 FF).

- 87 -

-LEE JO	HNSON'	S 1996	GAME-B	Y-GAN	IE PUN	ring -	-
OPPONENT	NO	YDS	AVG	TB	IN-20	LG	BLK
at St. Louis		79	39.5	0	1	41	1
at San Diego		364	52.0	T	Τ.	63	0
New Orleans	3	160	53.3	t .	1	61	0
Denver	6	320	53.3	3	2	67	0
Houston	7	323	46.1	1	1	52	Ű
af Pittsburgh	6	285	47.5	1	2	55	0
al San Francisco	10	420	42.0	3	-3	55	0
Jacksonville	- 6	286	47.7	0	0	.59	0
al Baltimore	- 4	141	35.3	1	1	-41	0
Pittsburgh	3	128	42.7	1	0	51	0
at Buttalo	8	363	45.4	1	2	56	0
Atlanta	5	200	40.0	1	1	52	0
at Jacksonville	3	103	34.3	0	0	47	0
Baltimore		178	44.5	1	1	51	0
at Houston	4	175	43.8	0	0	50	0
Indianapolis	2	105	52.5	2	0	61	0
TOTALS	80	3630	45.4	17	16	67	1

— POSTSEASON ——

			P	unting					
YEAR	TEAM	G	NO	YDS	AVG	TB	In-20	LG	BLK
1987	Cleveland.	2	3	133	44.3	0	1	59	0
1988	Cincinnati	3	17	718	42.2	0	7	63	0
1990	Cincinnati	2	8	393	49.1	0	1	64	0
CARE	FR	7	28	1244	44 4	n	9	64	0



TIM JOHNSON - DE/NT

Ht: 6-3 Wt: 286 College: Penn State 11th year in NFL

1996 Games-Starts: 14-13 Career Games-Starts: 146-106 Acquired: UFA (Wash.) '96 Birthdate: 1/29/65

Veteran free agent won Bengals starting RDT job in '96 training camp and returns for second Cincinnati campaign ... Credited consistently in coaches' reports for high-effort play, and was a locker room leader Finished second on DL in tackles (49) behind Dan Wilkinson ... Has started 9 career playoff games — including Washington's victory in Super Bowl XXVI — most of any player on Bengals roster ..., Contract status as of 6/23/97: In final season of a two-year deal.

COACH DICK LeBEAU SAYS: "Tim is a very quick, effective pass rusher. I think he'll also be able to handle the things we do with movement, and in asking players to drop sometimes from the rush position. He'll be a combination end/tackle."

1996 PARTICIPATION: Signed with Bengals July 12 as unrestricted free agent (Washington) Started at RDT in Games 1-11, 13 and 16 In reserve role for Game 12 as Bengals used mostly nickel front against Atlanta's Red Gun ... Inactive (shoulder) for Games 14–15.

1996 HIGHLIGHTS: Led line with 6 tackles (all solo) in season opener at St. Louis, and also credited with 3 QB "hurries" ... Teamed with John Copeland for sack on John Elway on Sept. 29 vs. Denver ... Tied for line lead with 4 solos Oct. 13 at Pittsburgh, working against Steeler standouts Dermontti Dawson and Will Wolford ... Had 10-yard sack and 5 tackles (3 solo) in victory Oct. 27 vs. Jacksonville, and tipped Mark Brunell pass which Bo Orlando intercepted to set up winning TD in 4th quarter ... Had 2 solo tackles and 2 hurries in victory Nov. 10 vs. Pittsburgh ... Led line with 6 total tackles (1 solo) Nov. 17 at Buffalo ... Sacked Jim Harbaugh (7 yards) in 1st quarter Dec. 22 vs. Indianapolis

PREVIOUS SEASONS - 1987: Drafted by Pittsburgh in 6th round (141st overall) Played in 12 games as backup DT. 1988: Moved into starting role in second pro season, and led Steelers with 4.0 sacks ... Ranked second on defensive line with 34 tackles ... Had 2 sacks Oct. 30 at NY Jets. 1989: Earned Steelers game ball for two-sack performance in 27-14 victory Sept. 24 vs. Minnesota ... Posted new career highs with 14 starts, 35 tackles and 4.5 sacks. 1990: Traded from Pittsburgh to Washington on Aug. 22 for Redskins' 4th-round pick in '91 draft ... Played 16 games for first time in pro career, and moved into starting role for playoffs Named NFC Defensive Player of Week for his effort in 20-6 playoff victory at Philadelphia on 1/4/91; had two sacks against Eagles QB Randall Cunningham for minus-16 yards. pressured Cunningham into another sack, had 5 tackles and a forced fumble ... Also started in playoff loss on 1/12/91 at San Francisco Started two games in the regular season, but was used mostly in passing situations. 1991: Started 16 games for first time in pro career as Redskins posted 14-2 record, and started all three playoff games in season that ended with victory over Buffalo in Super Bowl XXVI ... Led defensive line in regular season with career-high 82 tackles ... Ranked second on team with 8 tackles-for-loss ... Had first career interception Dec. 22 at Philadelphia ... Had season-high 9 tackles Oct. 27 at NY Giants ... Had 7 tackles and 1.5 sacks Nov. 10 vs. Atlanta. 1992: Was one of only four Redskins to start every game, despite playing final six weeks with a cracked rib ... Also started both Redskins playoff games ... His 5.5 sacks led defensive line, and he ranked second on team with 26 QB "hurries" ... Continuing his history of fine play vs. Philadelphia. he keyed 16-12 victory on Oct. 18 with 4 tackles, 3 hurries, a sack and a fumble recovery ... Had season-high 11 tackles Nov. 1 vs. NY Giants. 1993: With career-high 103 tackles, posted most stops by a Redskins DL since Darryl Grant had 107 in 1988 Named Redskin of the Year by Washington Quarterback Club ... Led the team in tackles-for-loss (5) and QB hurries (18) ... Had 20 tackles, including 11 solos, on Dec. 11 vs. Jets as defense suffered heartbreaking day in 3-0 loss ... Had 13 tackles and a sack Oct. 10 vs. Giants. 1994: Sidelined for all of training camp and first two regular-season games with hamstring injury ... Still managed 84 tackles, second-best total of his career, while starting 13 of Washington's last 14 games ... Credited with 3 tackles-for-loss Sept. 25 vs. Atlanta ... Had season-high 13 tackles Nov. 27 vs. NY Giants. 1995: Started first 4 games for Redskins, but suffered neck strain Sept. 24 at Tampa Bay which limited his playing time for remainder of season ... Made third-quarter fumble recovery Oct. 22 vs. Detroit that led to

THE PLAYERS

tying touchdown in eventual 36-30 Washington victory ... Had 2 sacks and a forced fumble late in 4th quarter Dec. 17 at St. Louis, sealing 35-23 victory ... Had season-high 9 tackles Sept. 19 vs. Raiders.

COACH TIM KRUMRIE SAYS: "Tim was a solid player in his first year with us, and we'll rely on him to know all the line positions this year. I want to keep him fresh, not get him beat up with too many snaps too soon, and have him ready when we need him down the stretch. He has experience in big games. He's a great leader for younger guys."

COLLEGE: Two-year starter and four-year letterman at Penn State ... Had 5 sacks as a senior, earning first-team Walter Camp All-America honors ... Second-team All-American on Associated Press team.

PERSONAL: Hometown is Sarasota, Fla. ... Attended Sarasota HS ... Off-season home is Ashburn, Va. ... Married (wife LeChelle) with three children, Christa, 10, Kayla, 6, and Karrah, 2 ... Holds B.A. degree from Penn State in hotel, restaurant and institutional management ... Active in Fellowship of Christian Athletes ... Co-founder with three former Redskins teammates of the Good Samaritan Foundation in Washington, D.C. ... Hobbies include bike-riding and miniature golf with family.

TIM JOHNSON'S STATISTICS

			Defen	se				
TEAM	G-S	TKL	AST	TOT	SACKS- YDS	INT- YDS	FF	FR- YDS
Pittsburgh	12-0	5	0	5	0-0	0-0	0	0-0
Pittsburgh	15-12	25	9	34	4-31	0-0	0	0-0
Pittsburgh	14-14	33	2	35	4.5-27	0-0	1	0-0
Washington	16-2	12	14	26	3-37	0-0	1	1-0
	16-16	50	32	82	3.5-35	1-14	0	0-0
		52	27	79	5.5-43	0-0	0	1-0
		54	49	103	4-14	0-0	1	1-0
	14-13	47	37	84	1-8	0-0	0	0-0
		22	23	45	3-7	0-0	2	1-0
Cincinnati	14-13	30	19	49	2.5-22	0-0	0	0-0
ER 14	6-106	330	212	542	31-224	1-14	5	4-0
	Pittsburgh Pittsburgh Pittsburgh Washington Washington Washington Washington Washington Cincinnati	Pittsburgh 12-0 Pittsburgh 15-12 Pittsburgh 14-14 Washington 16-2 Washington 16-16 Washington 16-16 Washington 15-15 Washington 14-13 Washington 14-5 Cincinnati 14-13	TEAM G-S TKL Pittsburgh 12-0 5 Pittsburgh 15-12 25 Pittsburgh 14-14 33 Washington 16-2 12 Washington 16-16 50 Washington 16-16 52 Washington 15-15 54 Washington 14-13 47 Washington 14-5 22 Cincinnati 14-13 30	TEAM G-S TKL AST Pittsburgh 12-0 5 0 Pittsburgh 15-12 25 9 Pittsburgh 14-14 33 2 Washington 16-2 12 14 Washington 16-16 50 32 Washington 16-16 52 27 Washington 15-15 54 49 Washington 14-13 47 37 Washington 14-5 22 23 Cincinnati 14-13 30 19	Pittsburgh 12-0 5 0 5 Pittsburgh 15-12 25 9 34 Pittsburgh 14-14 33 2 35 Washington 16-2 12 14 26 Washington 16-16 50 32 82 Washington 16-16 52 27 79 Washington 15-15 54 49 103 Washington 14-13 47 37 84 Washington 14-5 22 23 45 Cincinnati 14-13 30 19 49	TEAM G-S TKL AST TOT YDS Pittsburgh 12-0 5 0 5 0-0 Pittsburgh 15-12 25 9 34 4-31 Pittsburgh 15-12 25 9 34 4-31 Pittsburgh 14-14 33 2 35 4.5-27 Washington 16-2 12 14 26 3-37 Washington 16-16 50 32 82 3.5-35 Washington 16-16 52 27 79 5.5-43 Washington 15-15 54 49 103 4-14 Washington 14-13 47 37 84 1-8 Washington 14-5 22 23 45 3-7 Cincinnati 14-13 30 19 49 2.5-22	TEAM G-S TKL AST TOT YDS YDS Pittsburgh 12-0 5 0 5 0-0 0-0 Pittsburgh 15-12 25 9 34 4-31 0-0 Pittsburgh 14-14 33 2 35 4.5-27 0-0 Washington 16-2 12 14 26 3-37 0-0 Washington 16-16 50 32 82 3.5-35 1-14 Washington 16-16 52 27 79 5.5-43 0-0 Washington 15-15 54 49 103 4-14 0-0 Washington 14-13 47 37 84 1-8 0-0 Washington 14-5 22 23 45 3-7 0-0 Gincinnati 14-13 30 19 49 2.5-22 0-0	TEAM G-S TKL AST TOT SACKS- YDS INT- YDS FF Pittsburgh 12-0 5 0 5 0-0 0-0 0 Pittsburgh 15-12 25 9 34 4-31 0-0 0 Pittsburgh 14-14 33 2 35 4.5-27 0-0 1 Washington 16-2 12 14 26 3-37 0-0 1 Washington 16-16 50 32 82 3.5-35 1-14 0 Washington 16-16 52 27 79 5.5-43 0-0 0 Washington 15-15 54 49 103 4-14 0-0 1 Washington 14-13 47 37 84 1-8 0-0 0 Washington 14-5 22 23 45 3-7 0-0 2 Cincinnati 14-13 30 19 49

MISCELLANEOUS STATISTICS: Passes Defensed (15) — 1987 (1), 1989 (3), 1990 (3), 1991 (1), 1992 (2), 1993 (2), 1996 (3).

— TIM JOHNSON'S 1996 GAME-BY-GAME –

OPPONENT	TKL	AST	TFL*	TOT	SACKS- YDS	INT- YDS	PD	FF	FR- YDS
at SL Louis	6	0	0	б	0-0	0-0	1	0	0-0
at San Diego	1	2	0	3	0-0	0-0	0	D	0-0
New Orleans	2	4	0	6	0.0	0-0	0	D	0-0
Denver	- 1	2	0	3	0.5-5	0-0	0	0	0-0
Houston	3	2	0	5	0-0	0-0	1	D	0-0
at Pittsburgh	4	D	0	- 4	0.0	0-0	0	D	0-0
at San Francisco	1	1	0	2	0-0	0.0	0	0	0-0
Jacksonville	3	2	0	5	1-10	0-0	1	0	0-0
at Baltimore	- 2	1	0	3	0-0	0-0	0	0	0-0
Pittsburgh	.2	D.	0	2	0-0	0-0	0	0	0-0
at Bulfalo		5	Ð	6	0-0	0-0	0	0	0-0
Atlanta	0	0	0	0	0-0	0-0	0	0	0-0
at Jacksonville		0	0	2	0-0	0.0	0	0	0.0
Baltimore		ACTIVE							
at Houston	IN.	ACTIVE							
Indianapolis	2	0	0	- 2	1-7	0-0	0	0	0-0
TOTALS	30	19	0	49	2.5-22	0-0	3	0	0-0

NOTE: Tackles for loss (TFL) count as solo lackles (TKL) in career statistics

				Jeien	Se				
YEAR	TEAM	G-S	TKL	AST	тот	SACKS- YDS	INT- YDS	FF	FR- YDS
1989	Piltsburgh	2-2	2	3	5	0-0	0-0	0	0-0
1990	Washington	2-2	8	0	8	2-16	0-0	1	0-0
1991	Washington	3-3	7	2	9	1-9	0-0	0	0-0
1992	Washington	2-2	5	0	5	0-0	0-0	0	0-0
CARE	ER	9-9	22	5	27	3-25	0-0	1	0-0

BENGALS' WORST IS BEST

The most points ever allowed by the Bengals was 51 — in a 51-24 loss to Buffalo on Sept. 9, 1979. That game is no highlight in team lore, but it's significant in one positive sense.

The Bengals are one of only three NFL teams (excluding thirdyear franchises Carolina and Jacksonville) never to allow more than 51 points in a game. The other two clubs, Seattle and Kansas City, also show 51 as their all-time highest yield.

Cincinnati has allowed 50 points only one other time, in a 50-34 loss at San Diego in 1982.

- 90 -



ROD JONES – G

Ht: 6-4 Wt: 320 College: Kansas 2nd year in NFL

1996 Games-Starts: 3-1 Career Games-Starts: 3-1 Acquired: D7 '96 (219th overall) Birthdate: 1/11/74

Powerful young lineman with good foot movement, Jones seeks increased playing time in second pro season ... Final-round pick in '96 draft, he showed great promise in training camp and opened season as a starter ... Failed to hold starting job due to inexperience, but continued to show starting potential and dispelled worries about his knees, which had hurt his stock in draft ... Only Bengals offensive lineman not to miss a practice all season in '96 ... Contract status as of 6/23/97: In second season of a three-year deal.

COACH PAUL ALEXANDER SAYS: "The future looks bright for Rod. He proved last year that his knees were sound, and he's got the other tools to become a very good NFL lineman. He just needs some more experience in learning to react instantly to all the stunts, games and blitzes you see from NFL defenses."

1996: Played in all 4 preseason games, starting last 3 at LG, and started at LG in season opener Sept. 1 at St. Louis ... Also played in Game 2 at San Diego and in Game 12 vs. Atlanta ... Active but DNP for Game 11 at Buffalo and Game 15 at Houston ... On weekly inactive list for Games 3-10, 13-14 and 16.

COLLEGE: Missed most of junior season ('94) due to injured right knee ligaments, but came back as a senior to earn first-tearn All-Big Eight honors ... Credited with 93 knockdown blocks as a senior and graded 86% for blocking consistency, playing a major role as Kansas averaged 206.9 rushing yards per game ... Played in every game as a freshman, breaking into starting lineup near end of season, and started every game at LT as a sophomore for Jayhawk team that averaged 213.9 rushing yards and 33:12 possession time ... Originally recruited as a defensive lineman.

PERSONAL: Hometown is Detroit, where he attended Henry Ford HS and had 17 sacks as a senior defensive lineman ... Holds bachelor's degree from Kansas, with major in human development/family living Motivational speaker in elementary and high school classrooms An avid moviegoer, he also enjoys bowling, billiards and golf.

ROD JONES' STATISTICS

GAMES-STARTS (3-1): 1996 (3-1).

A NO-WIN SITUATION

The Bengals' Nov. 9, 1969 game at Houston stands as unique in club history. It's the only one nobody won.

Cincinnati played its only regular-season tie that afternoon, catching the Oilers at 31-31 on Horst Muhlmann's 18-yard field goal with 0:22 left in the fourth quarter. Regular-season overtime was not in the rule book at that time.

- 91 -

THE PLAYERS



ROGER JONES – CB

Ht: 5-9 Wt: 177 College: Tennessee State 7th year in NFL

1996 Games-Starts: 14-1 Career Games-Starts: 77-23 Acquired: W (TB) '94 Birthdate: 4/22/69

Versatile, high-effort veteran heads into his fourth Bengals season, coming off a '96 campaign in which he contributed as a coverage back against multiple-receiver offenses and was productive on special learns ... Has shown consistent mistake-free work in adjustments on zone coverage ... Aggressive, intuitive player on kick coverage ... Contract status as of 6/23/97: In second season of a three-year deal.

COACH DICK LeBEAU SAYS: "Roger is a good, quick cover guy who gives you some veteran help against multiple-receiver offenses. He's got experience on this team, and It's a plus for the new defensive staff to have guys like that, even though we're changing the system to some extent."

1996 PARTICIPATION: Played as reserve in Games 2-4, 6-11 and 13-16 ... Started Game 12 vs. Atlanta as extra DB against Red Gun offense ... On weekly inactive list for Games 1 and 5 ... Missed Game 1 due to ankle injury.

1996 HIGHLIGHTS: Put the wrap on Bengals victory Nov. 10 vs. Pittsburgh with 30-yard interception of Mike Tomczak pass in 4th quarter ... Had season-high 5 tackles (3 solo) in starting role Nov. 24 vs. Atlanta Red Gun offense ... Saw significant second-half action in victory Sept. 15 vs. New Orleans, subbing for injured Rod Jones as nickel back Had 3 tackles working in dime package Sept, 29 vs. Denver ... Had 2 tackles in victory Nov. 3 at Baltimore ... Cited by coaches as special teams Player of the Week for his punt coverage Oct. 13 at Pittsburgh.

PREVIOUS SEASONS - 1991: Signed In spring as rookie free agent by Indianapolis ... Waived Aug. 19, and signed Oct. 1 to Tampa Bay practice squad ... Signed to Tampa Bay active roster Nov. 8, and played in six games, with seven tackles ... Five special teams tackles. 1992: Missed first 7 games after suffering broken leg in practice the week of the season opener, but established himself as Bucs' prime nickel back after returning for Game 8 ... Played in linal nine games, with first NFL start Dec. 13 vs. Atlanta's run-and-shoot ... Had 26-yard TD run with fumble recovery on kickoff coverage Dec. 6 vs. Rams. 1993: Notched career highs with 16 games played and live starts, three as extra DB and two at cornerback ... Named NFL Special Teams Player of the Week with recovery of fumbled punt return Dec. 26 at Denver, setting up Bucs' winning TD ... Also prevented a Broncos TD with a tackle from behind ... Made first career start at cornerback Oct. 3 vs. Detroit, and responded with four tackles, one for a loss, and a fumble recovery ... Three tackles-for-loss Nov. 14 vs. San Francisco. 1994: Acquired by Bengals Aug. 29 on waivers from Tampa Bay ... Played all 16 games for second straight pro season ... Had 1.5 sacks for 16 yards and two tackles Nov. 27 at Denver ... Big plays on special teams included downed punt at Seattle 2 in overtime, helping set up game-winning possession ... Led special teams in coaches' compilation of "total hits" (113) ... Tied for solo special learns tackles lead (11) in press box stats ... Won coaches' special teams "Hit of the Week" awards on Oct. 16 at Pittsburgh and Nov. 6 at Seattle ... Led special teams in tackles twice

(Cleveland, at Giants) and tied for lead once (at Cleveland), 1995: Opened season as LCB starter, subbing for injured Mike Brim ... Staved in that role all season, as Brim remained sidelined ... Helped break open Dec. 10 win vs. Chicago with tipped punt against Todd Sauerbrun; punt traveled only 14 yards to Bears 38, setting up Bengals TD for 16-3 lead ... Had first career interception Sept. 17 at Seattle, off Rick Mirer, and returned 17 yards for TD in 4th guarter Sacked Chris Chandler for 8-yard loss, and forced fumble recovered by Bengals in Nov. 12 win at Houston ... Also had a sack Sept. 10 vs. Jacksonville ... Led team with 10 tackles Nov. 19 vs. Pittsburgh ... Suffered mild concussion in first half Oct. 29 vs. Cleveland, but returned to play in second half Tied Darryl Williams for team lead in coaches' stats on kickoff coverage, with 14 tackles (10 solo) ... Led coaches' ratings of punt returns with 4 key hits ... Named among coaches' special teams "Players of the Week" on Nov. 19 vs. Pittsburgh and on Dec. 10 vs. Chicago, one of six players named more than once ... Played 93.6% of defensive snaps (1054 of 1126), most among CBs and second to FS Darryl Williams in secondary.

COLLEGE: Three-year letterman at Tennessee State (1988-90) ... Finished career with 125 tackles, 7 interceptions and 29 passes defensed ... Started every game as a junior and senior. THE PLAYERS

PERSONAL: Hometown is Nashville, Tenn., where he attended Pearl-Cohn HS and was named football team MVP ... Resides during the off-season in Goodlettsville, Tenn. ... Married (wife Angela) Hobbies include billiards, movies and traveling Full name is Roger Carver Jones.

	ROGER JONES' STATISTICS											
Interceptions												
YEAR	TEAM	G-S	NO	YDS	AVG	LG	TD					
1991	Tampa Bay	6-0	0	0	-	-	0					
1992	Tampa Bay	9-1	0	0	-	-	0					
1993	Tampa Bay	16-5	0	0	-	-	0					
1994	Cincinnati	16-0	0	0	-	-	0					
1995	Cincinnati	16-16	- T	17	17.0	17	1					
1996	Cincinnati	14-1	1	30	30.0	:30	0					
CAREE	R	77-23	2	47	23.5	30	1					

Dotoneo

			Delei	26			
					SACKS-		FR-
YEAR	TEAM	TKL	AST	TOT	YDS	FF	YDS
1991	Tampa Bay	6	1	7	0-0	0	1-0
1992	Tampa Bay	25	5	30	0-0	0	0-0
1993	Tampa Bay	39	5	44	1-4	1	2-12
1994	Cincinnati	5	2	7	1.5-16	1	0-0
1995	Cincinnati	75	11	86	2-8	1	0-0
1996	Cincinnati	8	3	11	0-0	.0	0-0
CAREE	R	158	27	185	4.5-28	3	3-12
			Scori	ng			
YEAR	TEAM	TDs	TD-Int.	Rt. TD	-FR.RL	S	PTS
1992	Tampa Bay	1		0	1	0	6
1995	Cincinnati	1		1	0	σ	6
CAREF	B	2		1	1	n	12

MISCELLANEOUS STATISTICS: Passes Defensed (21) — 1992 (5), 1993 (4), 1995 (11), 1996 (1). Special Teams Tkl.-Ast.-Tot. (45-2-47) — 1991 (5-0-5), 1992 (4-0-4), 1993 (10-0-10), 1994 (11-0-11), 1995 (8-0-8), 1996 (7-2-9). Special Teams Misc. — 1992 (1 FR for 26 yards and TD), 1993 (1 FR for 0 yards).



KEVIN JORDAN – WR

Ht: 6-2 Wt: 195 College: UCLA 2nd year in NFL

1996 Games-Starts: 0-0 Career Games-Starts: 0-0 Acquired: W (Ariz.) '96 Birthdate: 12/14/72 83

Record-setting receiver at UCLA will compete for '97 playing time after spending rookie season with Cardinals and Bengals ... On a 53player roster for 11 games last season, but saw no game action ... Broke UCLA marks set by J.J. Stokes, first-round pick in 1995 draft ... Contract status as of 6/23/97: In second season of a three-year deal.

COACH JOHN GARRETT SAYS: "Kevin is a big, athletic receiver who made a couple plays in preseason against us last year. It was a learning season for him, but he came on at the end of the year on the practice squad. He looked very good in our spring camp in Orlando."

1996: Signed in spring by Arizona as rookie free agent ... Caught 19-yard TD pass from Kent Graham vs. Bengals in Aug. 10 preseason game ... Active but DNP with Cardinals for Games 1-2, and on Arizona. weekly inactive list for Games 3-6 ... Acquired by Cincinnati on Oct. 16 on waivers ... On Bengals weekly inactive list for Games 7-11 ... Waived Nov. 19, and re-signed Nov. 20 to Bengals practice squad ... On Bengals practice squad for Games 12-16.

COLLEGE: Left UCLA with career receiving records of 179 catches and 2548 yards ... Led Pac-10 in 1994 with school-record 73 catches for 1228 yards and 7 TDs ... Only player in UCLA history to author four games of 145 or more receiving yards in one season.

PERSONAL: Hometown is Beltsville, Md., where he attended High Point HS and was state high-jump champion and also a two-way player in football ... Earned a spot on UCLA's honor roll with a degree in sociology ... Married (wife Jennifer) ... Hobbies include bowling, movies and reading.



JEVON LANGFORD - DE

Ht: 6-3 Wt: 276 College: Oklahoma State 2nd year in NFL

94

1996 Games-Starts: 12-3 Career Games-Starts: 12-3 Acquired: D4 '96 (108th overall) Birthdate: 2/16/74

"High-motor" rookie cracked starting lineup late in the 1996 season and was an impact addition at RDE ... Highly motivated to continue proving he merited an earlier selection in '96 draft ... Has great burst around the corner and sharp change of direction ... Bengals were 3-0 in his 3 starts ... Contract status as of 6/23/97: In second season of a three-year deal.

COACH DICK LeBEAU SAYS: "I've really been impressed, watching the video, of Langford's effort. He's an all-out for 60 minutes kind of player. Those are ingredients that lead to a successful defense, so we know he's going to be a plus for us."

- 94 --

1996 PARTICIPATION: Missed first three weeks of training camp due to contract negotiations, signing Aug. 5 ... Played as reserve in Games 1-4, 6, 8, 11 and 13-14 ... Started in Games 12, 15 and 16 ... Inactive for Games 5 and 7, and inactive (shoulder injury) for Games 9 and 10.

1996 HIGHLIGHTS: Made first NFL start Nov. 24 vs. Atlanta, and set up Bengals TD drive with superb athletic effort, intercepting his own deflected pass against Bobby Hebert in 1st quarter ... Also had 3-yard sack against Hebert in Falcons game while leading line with 7 total tackles (1 solo) ... Led line with 7 tackles (4 solo) and added 2 QB "hurries" while playing as reserve Dec. 8 vs. Baltimore ... Returned to starting lineup Dec. 15 at Houston, and recovered Chris Chandler fumble to halt Oiler drive at Bengals 15 just before halftime; had 4 tackles (2 solo) at Oilers ... Had 3-yard sack against Jim Harbaugh in starting role Dec. 22 vs. Indianapolis ... Made NFL playing debut Sept. 1 at St. Louis with 3 solos and 1 tackle-for-loss in just 9 snaps.

THE PLAYERS

COACH TIM KRUMRIE SAYS: "Jevon was a nice addition to our line last year. He's a very promising pass rusher, and one thing I really like is how he makes plays down the field. He stops big plays from happening, and it's all because of giving a high-rev effort."

COLLEGE: Played 11 games and started 10 as an OSU senior despite competing with a broken hand with screw inserted ... Impressed scouts with stellar performance in Hula Bowl ... Had biggest statistical season as a junior, starting every game and leading team with 8.5 sacks for 57 yards ... Started final 9 games as a sophomore and registered sacks against future NFL guarterbacks Gus Frerotte and Kordell Stewart.

PERSONAL: Hometown is Washington, DC ... Attended Bishop Carroll HS, where he earned honorable mention on USA Today All-America team ... Off-season residence is Cincinnati ... Business major at OSU ... Engaged to be married (fiancé Pamela) ... Favorite hobby is playing with his dogs and snakes.

	JE\	ON L	ANG	FOR	'S S	TATISTIC	CS				
Defense											
YEAR	TEAM	G-S	TKL	AST	тот	SACKS- YDS	INT- YDS	FF	FR- YDS		
1996	Cincinnati	12-3	17	14	31	2-6	1-0	0	1-0		

MISCELLANEOUS STATISTICS: Passes Delensed (1) — 1996 (1). Special Teams Tkl.-Ast.-Tot. (1-1-2) — 1996 (1-1-2).

	LANG	FOR)'S 1	996	GAME-	BY-GA	ME -	_	
OPPONENT	TKL	AST	TFL*	TOT	SACKS- YDS	INT- YDS	PD	FF	FR- YDS
at St Louis	3	0.	1	4	0-0	0-0	D	0	6-0
at San Diego	1	0	0	1	0-0	0-0	1	Ū.	0-0
New Orleans	0	1	0	1	Q-0	0-0	0	0	0-0
Denver	- O	ĝ.	ń.	0	0-0	0-0	0	0	0-0
Houston	(N/	ACTIVE	100				~	~	
al Pillsburgh	0	0	0	0°	0-0	0-0	D	0	0.0
at San Francisco	(N)	ACTIVE			1.172		-		
Jacksonville		0	0	0	0-0	0-0	0	0	0.0
at Baltimore	IN	ACTIVE		- 1					
Pittsburgh		ACTIVE							
al Buffalo		1	Ö	3	0-0	0-0	D.	0	0.0
Atlanta	1	6	.O	7	1-3	1.0	0	0	0-0
al Jacksonville	1	1	D.	2	0-0	0-0	0	0	0.0
Ballimore		3	0	7	0-0	0-0	0	0	0-0
at Houston		Z	D.	4	0-0	0-0	0	0	1-0
Indianapolis	2	õ	Ũ	2	1-3	0-0	0	0	0-0
TOTALS	16	14	1	31	2-5	1-0	1	0	1-0

NOTE: Tackles for loss (TFL) count as solo tackles (TKL) in career statistics.



DELAND McCULLOUGH - HB

Ht: 5-11 Wt: 202 College: Miami (Ohio) 2nd year in NFL

1996 Games-Starts: 0-0 Career Games-Starts: 0-0 Acquired: CFA '96 Birthdate: 12/1/72

The surprise of '96 Bengals training camp, McCullough led the NFL in preseason rushing, but was sidelined for the entire regular season with a knee injury suffered late in preseason finale ..., Worked in rehab throughout the season and off-season, and has been cleared for contact work in '97 camp ... Displayed speed and power throughout a Miami of Ohio career that saw him become all-time leading career rusher in Mid-American Conference ... Contract status as of 6/23/97: In final season of a two-year deal.

COACH JIM ANDERSON SAYS: "Let's talk about toughness. It's the wrong way to spell it, but it's called 'McCullough.' Deland has done an almost unbelievable job of coming back from his knee injury of last year. It was a serious injury, but they expect him to be ready at training camp. One thing we do know already is that he has the intensity, dedication and desire to play NFL football. He proved that last preseason."

1996: Signed April 23 as college free agent ... Made preseason debut Aug. 3 vs. Indianapolis and rushed for 67 yards on 16 carries, most preseason rushing yards by a Bengals back since Eric Ball had 70 on 8/20/93 ... Scored vs. Indy on 11-yard run ... Finished preseason as NFL's leading rusher with 201 yards on 50 carries ... Suffered form ACL and MCL ligaments in right knee when tackled after pass reception late in fourth quarter Aug. 23 vs. Detroit ... Placed on injured reserve list Aug. 25.

COLLEGE: Led Miami in rushing in each of his four seasons while compiling MAC-record 4368 yards ... Also left Miami with school's career record for rushing TDs (36) ... Rushed for 1627 yards as a senior, with per-carry average of 5.1 Averaged 147.9 yards per game as a senior, 6th-best in nation, and averaged 165.6 yards per game in Mid-American Conference play Finalist for 1995 Doak Walker Award ... Rushed for 100 or more yards in 24 games, and Miami was 18-5-1 in those games.

PERSONAL: Hometown is Youngstown, Ohio ..., Attended Campbell Memorial HS, where he rushed for 1450 yards as a senior and scored 4 TDs in a playoff game ... Off-season residence is Ft. Thomas, Ky.

... Holds bachelor's degree from Miami in criminology ... Has worked with Special Olympics during the off-season.

HAT TRICKS CURTAILED

The Bengals have not allowed an opposing receiver to catch three TD passes in a game since Nov. 14, 1993, when Houston's Haywood Jeffires caught three from Warren Moon.

Since then, Carl Pickens has logged four games of three TD receptions for the Bengals. The last two came last season, Nov. 24 vs. Atlanta and Dec. 1 at Jacksonville, marking the first time for a Bengals receiver to have three or more TDs in two consecutive games.

- 96 -



RICARDO McDONALD – LB

Ht: 6-2 Wt: 248 College: Pittsburgh 6th year in NFL

1996 Games-Starts: 16-15 Career Games-Starts: 75-69 Acquired: D4 '92 (88th overall) Birthdate: 11/8/69

Rugged performer has played every game and missed only one start in two seasons since his return from major knee surgery ... First-team DE on nickel unit as well as a starting LB in '96 ... Tied career high with 5 sacks, second on team behind Dan Wilkinson ... Opens '97 camp as starting ILB in 3-4 defensive scheme, after previously playing OLB in 4-3 defense ..., Contract status as of 6/23/97: In final season of a two-year deal.

COACH DICK LEBEAU SAYS: "We like the total package Rico brings to the defense. He has the mobility to drop off into space, and yet he's a proven pass rusher who has done that on third down on a regular basis. We're looking for a strong player who can also rush the quarterback, so we think he'll be a real plus to our defense."

1996 PARTICIPATION: Started Games 1, 3–11 and 13–16 at RLB ... Started Game 12 at DE against Atlanta's Red Gun offense ... Limited to reserve role Sept. 8 vs. San Diego due to neck injury.

1996 HIGHLIGHTS: Had 5 tackles (4 solo) and 7-yard sack of John Elway on Sept. 29 vs. Denver ... Had 4 solos Oct. 6 vs. Houston, and sacked Chris Chandler on 3rd down in 1st quarter for 13-yard loss back to Bengals 23, forcing field goal attempt ... Sacked Steve Young twice for 12 yards in losses Oct. 20 at San Francisco, and had 6-yard tackle for loss against RB Derek Loville ... Stopped drive in victory Nov. 10 vs. Pittsburgh with 4-yard sack on Mike Tomczak, and forced fumble recovered by Bengals' Dan Wilkinson ... Played through hip pointer to notch 5 tackles (3 solo) in victory Dec. 15 at Houston ... Led team with 9 tackles (7 solo) in victory Dec. 22 vs. Indianapolis.

COACH MARK DUFFNER SAYS: "Rico is a powerful, explosive athlete. He impressed me with his strength in our mini-camp. He'll play our open-side inside linebacker, and we think he'll do a good job putting pressure on the quarterback and will be a good guy against the run."

PREVIOUS SEASONS - 1992: Drafted in fourth round by Bengals (88th overall) ... Signed July 24 ... Played all 16 games, starting 13, and lost by a nose to Tim Krumrie for team tackling lead, 97-95 Tied Krumrie for most solo tackles (71) ... Made first pro start at Green Bay Sept. 20, replacing injured Ray Bentley ... Had 10 tackles vs. Packers, also 10 at San Diego Dec. 13 ... Had interception that set up TD drive in comeback victory Nov. 8 at Chicago. 1993: Finished second on team in tackles for second straight season, totaling 102 despite missing final two games ... Suffered torn anterior cruciate ligament in left knee in Game 14 vs. Rams ... Placed on injured reserve Dec. 24 ... Had season-high 12 tackles vs. New England Dec. 12, and had 11 in Nov. 28 victory over Raiders ... Started first seven games at ILB ... In reserve role behind Steve Tovar and Eric Shaw for Games 8-9, but returned to start Games 10-14 ... Played every defensive snap in six games. 1994: Made quickest recovery in team history from reconstructive knee surgery, returning to starting lineup in Game 3, nine months after suffering torn left ACL on 12/19/93 ... On inactive list Games 1-2 and did not play Game 8 due to knee soreness, but started

97.

THE PLAYERS

(Ricardo McDonald - cont'd)

Games 3-7 and 9-16 ... Tied career high to that point with 13 starts ... Led LBs with 7 tackles (6 solo) Oct. 16 at Pittsburgh; also had threeyard sack and a forced fumble at Steelers ... Had 6 tackles Dec. 11 at Giants and 5 tackles Nov. 27 at Denver. **1995:** Led LB corps in sacks (5) and hurries (8) ... Started first 11 games at RLB, then switched to LLB for last five games to replace injured James Francis ... Had team's highest sack total in a game for the season, getting 3 for 11 yards Oct. 8 at Tampa Bay; also had a forced fumble in that game in press box stats and was credited in coaches' stats with an additional forced fumble ... Had 6-yard sack in Sept. 10 win vs. Jacksonville, knocking QB Steve Beuerlein from the game in 2nd quarter; recovered Jaguars tumble in 4th quarter ... Had season-high 7 tackles (6 solo) Sept. 3 at Indianapolis ... Had 6 tackles in 3 other games, including 6 solo during excellent

effort against running game Nov. 5 vs. Oakland ... 5 sacks for season was his career high ... Played 80.9% of defensive snaps, second-most among LBs ... Played every defensive snap in Dec. 10 victory vs. Chicago ... Started on FG rush unit for special teams, and in reserve role on other special teams squads.

COLLEGE: All-American and team captain in senior year at Pitt ... Started as a freshman and made 357 tackles over four seasons.

PERSONAL: Born in Kingston, Jamaica ... Moved at age 12 to Paterson, N.J. ... Attended Paterson's Eastside High ... Twin brother, Devon, has played LB for Indianapolis Colts (1993-95) and Arizona Cardinals (1996) As child in Jamaica, originally aspired to be a cricket player ... Nickname is Rico Full name is Ricardo Milton McDonald.

	RICARDO McDONALD'S STATISTICS												
Defense													
YEAR	TEAM	G-S	TKL	AST	тот	SACKS- YDS	INT- YDS	FF	FR- YDS				
1992	Cincinnati	16-13	71	24	95	0-0	1-0	1	1-4				
1993	Cincinnati	14-12	87	15	102	1-5	0-0	1	0-0				
1994	Cincinnati	13-13	30	15	45	1-3	0-0	1	0-0				
1995	Cincinnati	16-16	47	17	64	5-17	0-0	1	1-0				
1996	Cincinnati	16-15	40	24	64	5-32	0-0	1	0-0				
CARE	ER	75-69	275	95	370	12-57	1-0	5	2-4				

MISCELLANEOUS STATISTICS: Passes Defensed (7) — 1992 (2), 1993 (2), 1995 (1), 1996 (1). Special Teams Tkl.-Ast.-Tot. (9-2-11) — 1992 (3-0-3), 1993 (5-0-5), 1994 (1-2-3).

TONALD'S 1005 CAME DV CAME

	MCDO	MAL	0 0 1	990			ML -		-
OPPONENT	TKL	AST	TFL*	тот	SACKS- YDS	INT- YDS	PD	FF	FR- YDS
at St. Louis	3	3	0	6	0-0	0-0	a	0	0-0
at San Diego	3	0	0	3	0-0	0-0	0	.0	0-0
New Orleans	0	1	0	1	0-0	0-0	0	0	0-0
Denver	A	1	0	5	¥=7	D-0	Ū.	0	0-0
Houston	4	0	0	4	1-13	0-0	0	0	0.0
at Pittsburgh		Ť	0	-5	0-0	0-0	0	0	0-0
at San Francisco		1	T	5	2-12	D-O	0	0	0-0
Jacksonville	1	1	1	3	0-0	0-0	σ	0	0-0
at Baltimore	1	0	0	1	0-0	0-0	0	0	0-0
Pittsburgh			0	6	1-0	DIC	(I	1	0-0
al Bulfalo		1	0	1	0.0	0.0	0	0	0-0
Atlanta		2	D	-5	0-0	0-0	0	0	0-0
af Jacksonville	0	3	D	3	0.0	0-0	O.	0	0-0
Baltimore	0	2	0	2	0-0	D-D	σ	0	0-0
at Houston		2	0	5	D-0	D-O	1	0	0-0
Indianapolis	7	2	Q	9	0-0	0-0	0	0	0-0
TOTALS	38	24	2	64	5-32	0-0	1	1	0-0

NOTE: Tackles for loss (TFL) count as solo tackles (TKL) in career statistics.



TONY McGEE – TE

Ht: 6-3 Wt: 246 College: Michigan 5th year in NFL

1996 Games-Starts: 16-16 Career Games-Starts: 63-63 Acquired: D2 '93 (37th overall) Birthdate: 4/21/71

Has repeatedly shown ability to make the spectacular catch, and enters '97 season with 55 consecutive starts, longest streak on team Excellent speed and agility for his size ... Tied previous career high with 4 TD catches in '97, and coaches rated blocking as particularly good in second hall of season as Bengals showed big rushing improvement Contract status as of 6/23/97: In second season of a four-year deal.

COACH BOB WYLIE SAYS: "One reason it's exciting coming to the Bengals is the chance to coach a player with Tony McGee's talent. He's a big man with the athletic skills of a wide receiver. He can make a tough catch, break a tackle and then outrun people."

1996 PARTICIPATION: Started every game for the third straight season ... Sidelined in 4th quarter Nov 3 at Baltimore with mild concussion, but returned to start the following week ... Has started 63 of possible 64 games in Bengals career, missing only 10/24/94 vs. Houston, when sidelined with lower back contusion ... Streak of 55 consecutive starts dates to Game 10 of 1995 rookie season.

1996 HIGHLIGHTS: Capped season with 8 catches (tied for career high) and 93 yards (season high) on Dec. 22 vs. Indianapolis; totals include 9-yard TD catch from Jeff Blake that broke 24-24 tie in Bengals' 31-24 victory ... McGee has had his season high in receiving yards against Indianapolis for three consecutive seasons Caught 1-yard TD pass from Blake for deciding score as Bengals rallied to win in 4th quarter Dec. 8 vs. Baltimore ... Scored on 12-yard pass from Erik Wilhelm in 4th quarter Sept. 8 at San Diego ... Had 5-yard TD reception from Blake for game's first score Oct. 20 at San Francisco ... Made impressive catch and run Oct. 6 vs. Houston, gaining 17 yards to Ollers 1-yard line to set up TD pass from Blake to Darnay Scott ... Seasonlong receiving gain was 22 yards Sept. 8 at San Diego, play which was immediately followed by 27-yard TD pass from Blake to Carl Pickens ... McGee's 19-vard receiving gain Oct. 13 at Pittsburgh was offense's longest play of the game ... Credited by coaches with superior blocking performance in victory Nov. 10 vs. Pittsburgh, and with effective blocking vs. DE Clyde Simmons on Dec. 1 at Jacksonville.

PREVIOUS SEASONS — 1993: Drafted by Bengals in second round (37th overall) ... 44 catches were the most by a Bengals tight end since 1989, and his 525 yards the most by a Cincinnati TE since 1990 ... Named to three NFL All-Rookie teams ... Caught 7 for 102 yards Sept. 26 vs. Seattle, and keyed Bengals' victory over Rams on Dec. 19 with six for 90 yards ... Missed one game. Nov. 14 vs. Houston, with lower back contusion ... Led Bengals TEs with 111 special teams plays. 1994: Best overall receiving day (5-70) came Nov. 20 vs. Indianapolis ... Also had five catches Sept. 18 vs. New England and Nov. 27 at Denver ... Scored first NFL touchdown Dec. 24 vs. Philadelphia, with an eightyard catch from Jeff Blake ... Had career-long receiving gain (54) Dec. 18 at Arizona ... Caught 2 or more passes in 12 games ... Allowed only three pressures and no sacks in 124 pass protection situations ... Flagged for only two penalties, and coaches considered one of those an incorrect call. 1995: 55 receptions and 754 yards were the second-

(Tony McGee - cont'd)

most in Bengals history by a TE. topped only by Dan Ross (71-910) in 1981 ... Finished third in yards and fourth in catches among TEs leaguewide ... Second on Bengals to Carl Pickens in receptions ... Yardsper-catch average of 13.7 was tops among the top-4 TEs in receptions leaguewide ... Named as TE on *Sports Illustrated's* mid-season All-Pro team, chosen by a poll of NFL personnel directors ... Scored 4 TDs, after totaling just 1 in first two seasons ... Had career-high 118 yards Sept. 3 at Indianapolis (on 6 catches); also had season-long 41-yard reception in that game ... Career-high 8 catches Sept. 24 vs. Houston (for 109 yards); included 1-yard TD catch ... Scored 2 TDs against Pittsburgh, 12-yarder Oct. 19 at Steelers and 20-yarder Nov. 19 vs. Steelers ... TD catch of 5 yards Dec, 24 vs. Minnesota fied game at 24 in 4th quarter; Bengals went on to win, 27-24.

COLLEGE: Blossomed as a senior, with 32 receptions for 350 yards and four touchdowns ... Added six more catches for 117 yards and two touchdowns in Michigan's 38-31 Rose Bowl victory over Washington.

PERSONAL: Native of Terre Haute, Ind. ... Altended Terre Haute South HS ... Off-season residence is Pernbroke Pines, Fla. ... Holds bachelor's degree in communications from Michigan ... His Tony McGee Foundation sponsors the Indiana School of Champions, which puts on free youth football clinics in several locations nationwide ... The School of Champions was recognized with a \$4,000 grant from NFL Charities in May of this year ... Hobbies include weightlifting and collecting music.

	TC	NY Mc	GEE'S	STATIS	STICS		
			Receiv	ing			
YEAR	TEAM	G-S	NO	YDS	AVG	LG	TD
1993	Cincinnati	15-15	44	525	11.9	37	0
1994	Cincinnati	16-16	40	492	12.3	54	1
1995	Cincinnati	16-16	55	754	13.7	41	4
1996	Cincinnati	16-16	38	446	11.7	22	4
CAREE	R	63-63	177	2217	12.5	54	9
			Scori	ng			
YEAR	TEAM	TDs	TD-R	TD-P	TD-Rt	2-PtC	PTS
1993	Cincinnati	0	0	0	0	0	0
1994	Cincinnati	1	0	1	0	0	6
1995	Cincinnati	4	0	4	D	0	24
1996	Cincinnati	4	0	4	0	0	24

MISCELLANEOUS STATISTICS: Kickoff Returns No.-Yds. (1-4) — 1994 (1-4). Special Teams Tkl.-Ast.-Tot. (2-0-2) — 1993 (2-0-2).

0

9

0

54

0

9

CAREER

- TONY McGEE'S 1996 GAME-BY-GAME RECEIVING -

OPPONENT	NO	YDS	AVG	LG	TD
at St. Louis	2	19	9.5	18	0
at San Diego	2	-34	17.0	22	1
New Orleans	7	12	12.0	12	0
Denver	- 4	48	12.0	18	0
Houston	. d.	49	12.3	17	α
at Pittsburgh	3	37	12.3	19	0
al San Francisco	3	25	8.7	12	1
Jacksonville	1	TB:	18.0	18	-u
at Baltimore	3	34	11.3	15	0
Pillsburgh	0	0	_		a
at Buffalo	1	7	7.0	7	a
Atlanta	0	D	-	-	0
al Jacksonville	4	52	13.0	19	()
Baltimore	1	1	1.0	1	1
at Houston	1	16	16.0	16	0
Indianapolis		93	11.6	16	1
TOTALS	38	446	11.7	22	4

- 100 -



BRIAN MILNE – FB

Ht: 6-3 Wt: 254 College: Penn State 2nd year in NFL

1996 Games-Starts: 6-5 Career Games-Starts: 6-5 Acquired: W (Ind.) '96 Birthdate: 1/7/73

Powerful fullback heads into his second pro season and first Bengals training camp with the inside track toward a starting job ... Started slowly with Bengals as a rookie after late-August waiver acquisition, but came on to win starting FB job for season's final five games ... Combination of size, strength and football awareness led to excellent performance in blocking for both the run and pass ... Stricken by Hodgkin's Disease as a high school senior, but recovered from life-threatening condition to successfully resume football career ... Contract status as of 6/23/97: In second season of a three-year deal.

COACH JIM ANDERSON SAYS: "From the day Brian arrived in Cincinnati, you could see he was seriously dedicated to preparing himself for his first game in the NFL. He takes nothing for granted and is continually working on the little things to improve his game. When he got a chance to play, he was ready to make the most of it, and that's why he's coming into his second year as our No. 1 fullback."

1996 PARTICIPATION: Drafted by Indianapolis in 4th round (115th overall) ... Played in 4 preseason games for Colts; waived Aug. 20 ... Acquired by Bengals Aug. 21 on waivers ... Played in Bengals preseason finale Aug. 23, and made 53-player roster for regular season ... On inactive list for Games 1-4 and 8-11 ... Played on special teams in Game 5 ... Active but DNP in Games 6-7 ... Started Games 12-16,

1996 HIGHLIGHTS: Made first NFL start Nov. 24 vs. Atlanta when FB Jeff Cothran was inactive with leg injury, and played well enough to lock up starting job for remainder of season ... Milne's 1-yard TD run in Atlanta game put Bengals ahead 34-24, providing eventual winning points in 41-31 victory ... Had long receiving gain of 15 yards Dec. 1 at Jacksonville, and made excellent belly fake on third-and-goal play from Jaguars 1-yard line that froze defense for a TD pass from Jeff Blake to Carl Pickens Had 2 receptions for 14 yards in victory Dec. 8 vs. Baltimore ... Had rushing high of 8 yards on 2 carries in victory Dec. 15 at Houston.

MILNE ON OFF-SEASON WORKOUTS: "I feel like I owe it to the Bengals. If I'm going to be playing, I have to be ready. I feel like I need to come in every day. I want to make a career here."

COLLEGE: Three-year letterman at Penn State ..., Scored 16 rushing TDs while gaining 512 yards on 114 carries (4.5 avg.) and catching 32 passes for 229 yards ..., Closed his college days with a career-high 82 rushing yards on 12 carries in Penn State's 43-14 Outback Bowl victory over Auburn.

PERSONAL: Hometown is Waterford, Pa. ... Attended Fort LeBoeuf HS, where he set state records in discus and shot put, but missed senior football season due to Hodgkin's Disease ... Won gold medal in discus at 1992 World Junior Track Championships in Seoul, South Korea ... Off-season residence is Cincinnati ... Holds B.S. degree from Penn State in labor and industrial relations, with minor in exercise and sports science ..., Hobbies include music, hunting and target shooting ... Full name is Brian Fitzsimons Milne.

- 101 -

	BR	IAN MIL	NE'S S	STATI	STICS		
		1	Rushin	g			
YEAR	TEAM	G-S					TD
1996	Cincinnati	6-5	8	22	2,8	5	1
		R	eceivi	ng			
YEAR	TEAM	NO	YE)S	AVG	LG	TD
1996	Cincinnati	3	4	29	9.7	15	0
YEAR	TEAM		Scorin D-R	g TD-P	TD-Rt	2-PtC	PTS
1996	Cincinnati	1	1	0	0	0	6
-	19	Ht: (Colle 2nd 1996 Caree	5-3 W	It: 296 oston (n NFL Starts: s-Starts	College 7-1	0 - N 9	

Tough young prospect made '96 opening day roster as a college free agent Spent part of early season on practice squad, but was reinstated to roster and had promising finish Impressed coaches with his ability to maintain consistent intensity Will return to his college position of nose tackle in Bengals' revamped delensive scheme under Dick LeBeau Contract status as of 6/23/97: In final season of a two-year deal.

COACH DICK LeBEAU SAYS: "I really like Morabito's per-snap effort. We're constantly saying, 'Play one snap at a time,' and this is one player who exemplifies that by playing each one to the best of his ability. It's just the basic element of what you ask your players to do, and you generally have a lot of success if you have 11 people playing as hard as they can on every snap."

1996 RECAP: Signed April 23 as college free agent ... Played in Games 1-2, but waived Sept. 11 and signed Sept. 12 to Bengals practice squad On practice squad for Games 3-9 Re-signed to 53-player roster on Nov. 5 ... Played in Games 10-11; on weekly inactive list for Games 12-13; started for injured Tim Johnson at RDT for Game 14 on Dec. 8 vs. Baltimore; and played as reserve in Games 15-16.

1996 HIGHLIGHTS: Made NFL debut Sept. 1 at St. Louis and had 2 solo tackles Teamed with Kimo von Oelhoffen to sack Chris Chandler (0 yards) Dec. 15 at Houston; also had 2 assisted tackles and 2 QB "hurries" ... Had 1 solo tackle Dec. 22 vs. Indianapolis.

COACH TIM KRUMRIE SAYS: "Tim made a real good showing last year as a rookie free agent, and our new scheme should fit him perfectly. He's not really a four-man front player, he's a true nose tackle, and Ihal's where he can help us."

COLLEGE: Improved every season throughout four-year career with one of the top programs in the East ... Credited with 41 tackles-for-loss for minus-88 yards, including 21 for minus-45 yards as a junior and 11 for minus-23 yards as a senior ... Had 13 sacks for minus-76 yards despite not playing a featured pass-rush position ... His 8 sacks as a junior helped Boston College set Big East Conference record (47).

-102 -

PERSONAL: Hometown is Garnerville, N.Y. Attended St. Joseph Regional HS, where he starred for football team and was an all-league pitcher in baseball ... Off-season residence is Boston ... Holds degree from Boston College in sociology ... Hobbies include lishing, playing Play Station and weightlifting Full name is Timothy Robert Morabito.

	TI	MMC	ORAB	ITO'	S ST/	ATISTICS	5		
YEAR	TEAM	G-S		Defen AST		SACKS- YDS	INT- YDS	FF	FR- YDS
1996	Cincinnati	7-1	6	1	7	0.5-0	0-0	0	0-0
	() 1 ()		Colle 2nd 1996 Caree	ge: (year Game: r Gam	in NI s-Starts es-Sta	ido State		(00)	30

THE DI AVERS

Safety and punt returner looks for breakthrough second season after showing play-making ability and excellent overall potential as a rookie ... Finished the year as a starter on nickel defense, ranked second among DBs in special teams snaps, and made key interceptions in two Bengals victories in December ... Consensus All-American at CSU and winner of Jim Thorpe Award as nation's top DB, he made a good start on living up to analyst Mel Kiper's billing as a "steal" in fifth round of '96 draft ... Contract status as of 6/23/97: In second season of a three-year deal.

COACH DICK LeBEAU SAYS: "Greg got some extensive playing time at the end of last season, and he competed very well. He's a very willing tackler, and shows return-type speed. He has the intelligence to play inside and make adjustments. I'm anxious to work with him."

1996 PARTICIPATION: Played in Games 1-10, 12, and 14-16 Sidelined early in Game 10 with concussion, and on weekly inactive list for Games 11 and 13 due to concussion.

1996 HIGHLIGHTS: Intercepted Vinny Testaverde pass at Bengals 26 and returned 10 yards to halt Ravens drive in victory Dec. 8 vs. Baltimore; also had 10 tackles (6 solo) vs. Ravens to tie Bo Orlando for feam lead ... Preserved 14-6 Bengals lead in Dec. 15 victory at Houston with interception of Chris Chandler pass at Oilers 46 on first play of 4th quarter ... Played 209 special teams snaps, sixth-most on team and second among DBs to Leonard Wheeler (216) ... Averaged modest 5.7 yards on 9 punt returns, but led team in preseason with 11.6-yard punt return average and continued to show good potential in regular season ... Had 4 tackles (3 solo) Sept. 8 at San Diego, subbing in much of 1st half for injured Bo Orlando ... Promoted to starter on nickel defense in Bruce Costet's coaching debut, Oct. 27 vs. Jacksonville; had 3 solo tackles ... Adjusted well to Ravens' no-huddle offense in victory Nov. 3 at Baltimore; had 5 tackles (3 solo) and 1 pass defensed.

COACH RAY HORTON SAYS: "Greg's a great athlete, and everyone we've talked with says he's very bright. He showed as a rookie he has the ability to play in this league, and now we'll see if he's ready to take the next step. We're expecting him to compete for a starting spot."

COLLEGE: Premier free safety in the pass-oriented WAC, had 14 career interceptions and also returned three punts for TDs while earning All-American honors Named Honda's National Scholar-Athlete of the

(Greg Myers - cont'd)

Year ... Only player in WAC history named four times to first-team allleague squad ... One of only two players to make first-team all-WAC as a freshman ... Set school records with 555 punt returns and 15.9-yard punt-return average, and broke Via Sikahema's WAC record with 1333 punt return yards.

PERSONAL: Born in Tampa, Fla. ... Earned All-State & league MVP honors at Windsor (Colo.) HS, where he also won state track titles in 100 meters and pole vault ... Biology science major at CSU, and was recipient of post-graduate scholarship from National Football Foundation & Hall of Fame ... Full name is Gregory Jay Myers.

-	(REG MY	'ERS'	STATI	STICS		
	-	In	tercep	tions			
YEAR	TEAM	G-S	NO		S AVG	LG	TD
1996	Cincinnati	14-0	2	1(5.0	10	0
			Defen	se			
					SACKS-		FR-
YEAR	TEAM	TKL	AST	TOT	YDS	FF	YDS
1996	Cincinnati	15	9	24	0-0	0	0-0
		Pu	int Re	turns			
YEAR	TEAM	RET	FC	YDS	AVG	LG	TD
1996	Cincinnati	9	2	51	.5.7	12	0

MISCELLANEOUS STATISTICS: Passes Defensed (1) — 1996 (1). Special Teams Tkl.-Ast.-Tot. (6-1-7) — 1996 (6-1-7).

					00				
OPPONENT	TKL	AST	TFL*	TOT	SACKS- YDS	INT- YDS	PD	FF	FR- YDS
at St. Louis		0	0	.0	0-0	0-0	.0.	0	0-0
at San Diego		1	0	4	0-0	0-0	0	0	0-0
New Orleans	0	0	0	0	0-0	0-0	0	0	0-0
Denver	0	0	0	0	0-0	0-0	0	0	0-0
Houston	0	0	0	0	0.0	0.0	0	.0	0-0
at Pittsburgh	U	IJ	Ð	0	0-0	0-0	0	D	0-0
at San Francisco	0	0	0	0	0-0	0-0	0	0	0-0
Jacksonville		0	0	3	0-0	0-0	0	0	0-0
at Baltimore		2	D	5	0.0	0-0	1	0	0-D
Pittsburgh		0	D	0	0-0	0-0	0	0	0-0
at Buffalo		ACTIVE							
Allanta	0	0	D	D	0.0	0-0	0	0	0-0
at Jacksonville	IN.	ACTIVE			10.00	1.1			
Baltimore	- 6	4	0	10	0=0	1-10	Ű.	0	0-0
at Houston	Ű	2	D	2	0.0	1-0	0	0	0-0
Indianapolis	Ô	0	0	0	0-0	0-0	0	0	0-0
TOTALS	15	9	0	24	0-0	2-10	1	0	0-0

NOTE: Tackles for loss (TFL) count as solo tackles (TKL) in career statistics.

	Punt	Return	s			
OPPONENT	RET	FC	YDS	AVG	LG	TD
at St. Louis	0	0	0	-	_	0
at San Diego	V	σ	0	0.0	0	0
New Orleans	1	G.	72	12.0	12	0
Denver	L	11	Ð	0.0	0	0
Houston	Ū.	O	0	_	-	0
at Pittsburgh	0	0	0	_	-	0
at San Francisco		0	0	-	_	0
Jacksonville		0	8	4.0	6	D
at Baltimore	2	0	8	4.0	6	0
Pittsburgh	1	0	11	11.0	11	0
at Bullalo	INAC	TIVE		1.000		
Atlanta	0	0	0	-	-	0
at Jacksonville	INAC	TIVE				
Baltimore	0	0	0	-	-	0
at Houston	0	0	0	_	-	D
Indianapolis	1	1	12	12.0	12	n
TOTALS	9	2	51	5.7	12	0



RANDY NEAL – LB

Ht: 6-3 Wt: 245 College: Virginia 1st year in NFL*

1996 Games-Starts: 1-0 Career Games-Starts: 3-0 Acquired: FA '96 Birthdate: 12/29/72

Rangy LB looks for breakthrough season after seeing limited action in past two NFL campaigns ... Spent most of '96 on Bengals practice squad ... Impact player in college, he left Virginia with team-record 4 interceptions for TDs ... Contract status as of 6/23/97: In Tinal season of a two-year deal.

COACH MARK DUFFNER SAYS: "This is a big season for Randy's career, and with the hustle and desire he showed in mini-camp, you could see he knows that. He's going to be pressing to get some real playing time this season. He's done a good job on special teams when he's had a chance, and that's obviously going to be a factor again."

1996: Played in 3 preseason games, with 1 start ... Finished tied for third on team in preseason tackles with 12 (7 solo) ... Waived Aug. 25, and re-signed Aug. 26 to Bengals practice squad ... On practice squad for Games 1-13 of regular season, and signed Dec. 2 to 53-player roster ... Played on special teams in Game 14, Dec. 8 vs. Baltimore On weekly inactive list for Games 15-16.

1995: Signed with Cleveland as rookie free agent after the draft ... Had 1 solo tackle and 1 assist in preseason action with the Browns

... Released Aug. 18, and signed Aug. 28 to Green Bay practice squad, where he spent season's first 11 weeks ... Signed by Bengals on Nov. 22 to 53-player roster ... On Cincinnati's inactive list for Games 12-14 ... Played on special teams in Games 15-16 ... Credited in coaches' stats with 3 key hits on kickoff returns, 1 key hit on punt return, 1 solo tackle on kickoff coverage and 1 solo on punt coverage.

COLLEGE: Left Virginia as school's No. 3 all-time tackler (367) ... One of six players in school history with 300 or more tackles ... His 248 career solo tackles were the most ever by a Virginia player ... Set three season school records as a junior in 1993 by posting most tackles (139), most solo tackles (98) and most tackles per game (12.6).

PERSONAL: Hometown and off-season residence is Hackensack, N.J. Three-year letterman in football and basketball at Hackensack HS Selected to New Jersey's "Elite Eleven," and named first-team All-State by Associated Press ... Full name is Randy Peter Neal.

Though Neal played briefly during the 1995 and '96 seasons, he has not eatned an accrued year of experience toward NFL free agency because he was not on the 53-player roster, the injured reserve list or the PUP list for the requiredminimum of six games in either year. He is designated a first-year player in 1997.

RANDY NEAL'S STATISTICS												
	Defense SACKS- INT-											
YEAR	TEAM	G-S	TKL	AST	TOT	YDS	YDS	FF	FR- YDS			
1995	Cincinnati	2-0	0	0	0	0-0	0-0	0	0-0			
1996	Cincinnati	1-0	0	Ø	0	0-0	0-0	0	0-0			
CARE	ER	3-0	0	0	0	0	0-0	0	0-0			
			TIOT	00.		al Teama	THE		Tat			

MISCELLANEOUS STATISTICS: Special Teams Tkl.-Ast.-Tot. (2-1-3) — 1995 (1-0-1), 1996 (1-1-2).

52



BO ORLANDO – FS Ht: 5-10 Wt: 185 College: West Virginia

26

8th year in NFL

1996 Games-Starts: 16-16 Career Games-Starts: 102-52 Acquired: UFA (SD) '96 Birthdate: 4/3/66

Big part of Bengals' 1996 bumper crop of secondary free agents, Orlando led '96 club in tackles Fearless hitter in a compact package Handles most alignment calls as "quarterback" of the secondary. Has been on playoff teams in five of his previous seven NFL seasons Contract status as of 6/23/97: In second season of a three-year deal.

COACH DICK LEBEAU SAYS: "I'm looking forward to coaching Bo. He's performed and achieved with three different NFL teams, so he's got the base of experience and the confidence to succeed. He wouldn't be overwhelmed by anything you'd ask him in terms of adjustments."

1996 PARTICIPATION: Signed with Bengals on March 6 as unrestricted free agent from San Diego ... Started every game at FS, playing all 16 games for 4th straight NFL season ... Ranked 3rd on defense with 948 snaps played, behind only Ashley Ambrose and Dan Wilkinson ... Played 119 special teams snaps, and ranked 3rd on team behind Ambrose and Rich Braham in total snaps played (1067).

1996 HIGHLIGHTS: Won team tackling title by 21 over LB Steve Tovar, collecting 139 to Tovar's 118 ..., Had 73 solo tackles, including team's third-best total of tackles-for-loss (4) ... Made key 4th-quarter play in Bruce Coslet's coaching debut Oct. 27 vs. Jacksonville, intercepting Mark Brunell pass at Jaguars 22 to set up eventual winning TD ... Produced two turnovers Oct. 20 at San Francisco, forcing first quarter fumble by RB Terrell Owens (recovered by Bengals' James Francis), and intercepting Steve Young pass for Jerry Rice at Bengals 13 in 3rd quarter, also had secondary-leading 9 tackles at 49ers ... Had season-high 14 tackles Nov. 17 at Buffalo, including 7 solos and 2 tackles-for-loss ... Continued strong play in victory Nov. 24 vs. Atlanta, with team-leading 13 tackles (8 solo) Strong run support with 8 tackles (4 solo) as defense held Jacksonville on Dec. 1 to 66 rushing yards on 23 carries ... Led team with 9 tackles (4 solo) and had 2 passes defensed in victory Nov. 10 vs. Pittsburgh ... Tied for team lead with 10 tackles in victory Dec. 8 vs. Baltimore; added 6-yard sack against Vinny Testaverde to kill Ravens drive Led learn with 13 tackles (5 solo) in victory Dec. 15 at Houston ..., Led team with 11 tackles (5 solo) Sept. 8. at San Diego, despite missing much of first half with minor injury.

ORLANDO ON THE BENGALS: "I'm anxious to come back to this tootball team. I know we're going to keep it going. Bruce (Coslet) was a man on a mission last season. Everything he hit on in meetings came true. That instills confidence in your players."

PREVIOUS SEASONS — 1989: Drafted by Houston in 6th round (157th overall) ... Spent rookie season on Ollers practice squad ... Did not accrue a year's experience toward free agency. 1990: Played in every game for Oilers, and finished fourth in special teams tackles (13) ... Also saw action in nickel defense ... Had one special teams tackle vs. Bengals in 1/6/91 playoff game. 1991: Won Houston's starting FS job in training camp and started every game ... First NFL start came Sept. 1 in 47-17 victory over Raiders ... Blocked Mike Horan punt vs. Denver on Oct. 6, and Oilers recovered for TD to spark 42-14 victory ... Recovered fumble

-106 -

and tipped Dan Marino pass into hands of teammate Bubba McDowell in 17-13 win Oct. 20 at Miami ... Had first NFL interception Nov. 24 off Neil O'Donnell vs. Pittsburgh, and came back the next week to get an interception and 5 tackles vs. Philadelphia ... On Dec. 8 against Steelers, had interception and fumble recovery in 31-6 win that clinched AFC Central Division title In 17-10 wild-card win over Jets on Dec. 29, had interception and teamed with AI Smith for key tackle on Freeman McNeil on 4th-and-goal from Oilers 1-vard line ... Had 5 tackles and a forced fumble in playoff loss 1/4/92 at Denver. 1992: Opened season as Houston's starting free safety, but suffered knee injury in practice prior to Game 2 ... Was out of action until Nov. 26, when he played in 24-21 Thanksgiving Day win over Detroit ... Played mostly on special teams for remainder of season, 1993; Had 2 interceptions, including 38-varder for TD, in Dec. 19 victory over Pittsburgh that clinched AFC Central title for Oilers ... Led team with 10 tackles in playoff loss to Kansas City on 1/16/94, 1994: Played every game for fourth time in five years Season-high 3 tackles Oct. 30 vs. Raiders. 1995: Signed with San Diego April 18 as unrestricted free agent from Houston ... One of 13 Chargers to start every game, and he still led special teams in tackles Finished second behind Junior Seau in tackles on defense (87), and his 16 special teams tackles were 5 more than any other San Diego player ... Had 10 tackles (9 solo) Oct 15 vs. Dallas, 9 tackles (7 solo) Oct. 1 at Pittsburgh and 9 tackles (6 solo) Oct. 22 at Seattle.

COLLEGE: Finished lour-year WVU career with 173 tackles and 5 interceptions (two for TDs) ... Named NEA first-team All-American after senior season ... Had 56-yard INT return for TD vs. Maryland as a senior.

PERSONAL: Hometown is Berwick, Pa., where he still resides in the off-season ... Lettered in football, track, baseball and basketball for Berwick Area HS ... Married (wife Mary) with three children: Joseph, 6, Gabrielle, 5, and Anthony, 3 ... Favorite hobby is golf ... Has worked as a volunteer with hospitalized children and at Ronald McDonald House ... Full name is Joseph John Orlando.

	B	O ORLAN	DO'S S	STATIST	TICS		
		Inte	ercepti	ons			
YEAR	TEAM	G-S	NO	YDS	AVG	LG	TD
1989	Houston	PRACT	TICE SQ	UAD			
1990	Houston	16-0	0	0	-	-	0
1991	Houston	16-16	4	18	4.5	18	0
1992	Houston	6-1	0	0	-		0
1993	Houston	16-3	3	68	22.7	38	1
1994	Houston	16-0	0	Ø	_	_	0
1995	San Diego	16-16	0	37*	-	37	0
1996	Cincinnati	16-16	2	0	0.0	0	0
CARE	ER	102-52	9	123	13.7	38	1

"Gained yards after receiving lateral

			Defen	Se			
				S	ACKS-		FR-
YEAR	TEAM	TKL	AST	TOT	YDS	FF	YDS
1989	Houston	PRA	CTICE S	GOUAD	1.00	-	
1990	Houston	1	2	3	0-0	0	0-0
1991	Houston	35	21	56	0-0	0	2-0
1992	Houston	2	3	5	0-0	0	0-0
1993	Houston	16	2	18	0-0	0	0-0
1994	Houston	5	1	6	0-0	0	0-0
1995	San Diego	72	15	87	0-0	1	0-0
1996	Cincinnati	73	66	139	1-6	1	0-0
CAREE	R	204	110	314	1-6	2	2-0

THE PLAYERS

(Bo Orlando — cont'd)

			Scoring			
YEAR	TEAM	TDs	TD-Int.Rt.	TD-FR.Rt.	S	PTS
1993	Houston	1	1	0	0	6
CAREE	R	1	1	0	0	6

MISCELLANEOUS STATISTICS: Passes Defensed (27) — 1991 (7). 1992 (2), 1993 (5), 1995 (6), 1996 (7). **Special Teams Tkl.-Ast.-Tot.** (41-11-52) — 1990 (10-3-13), 1991 (3-0-3), 1992 (1-0-1), 1993 (4-3-7). 1994 (4-3-7), 1995 (15-1-16), 1996 (4-1-5).

	ORLA	NDO	'S 1!	996	GAME-B	Y-GAN	/IE —	-	
					SACKS-	INT-			FR-
OPPONENT	TKL	AST	TFL*	TOT	YDS	YDS	PD	FF	YDS
al St. Louis	3	.4	0	7	0-0	0-0	0	0	0-0
at San Diego	- 5	6	0	11	0-0	0-0	0	0	0-0
New Orleans	5	0	- O	5	0-0	0-0	1	0	0-0
Denver	1	5	0.	6	0-0	0-0	0	0	0-0
Houston	3	6	0	- 39	0-D	0-0	D	0	0-0
at Pittsburgh		-4	Ŭ.	8	0-0	0-0	0	0.	0-0
al San Francisco	5	-4	01	9	0-0	1-0	-0	Ĩ	0-0
Jacksonville		1.	1.1	7	0-0	1-0	1	0	.0-0
at Baltimore		- 4	Ö	7	0-0	0-0	0	0	0-0
Pittsburgh	4	5	0	9	0-0	0-0	2	0	0.0
at Buffalo		5	2	14	0-0	0-0	2	Ū	0-0
Atlanta	R	5	0	13	0-0	0-0	0	0	0-0
at Jacksonville	4	4	0	8	0-0	0-0	1	0	0-0
Baltimore	4	.5	1.1	10	1-6	0-0	Ū	0	0-0
at Houston	5	8	Ű.	13	0-0	Q-D	0	0	0-0
Indianapolis	3	0	0	3	0-0	0-0	0	0	0-0
TOTALS	69	66	4	139	1-6	2-0	7	1	0-0

NOTE: Tackles for loss (TFL) count as solo tackles (TKL) in career statistics.

POSTSEASON — Defense

YEAR	TEAM	G-S	TKL	AST	тот	SACKS- YDS		FF	FR- YDS
1989	Houston	PRA	CTICE	SQUA	D				
1990	Houston	1-0	0	0	0	0-0	0-0	0	0-0
1991	Houston	2-2	6	3	9	0-0	1-0	1	0-0
1992	Houston	1-0	0	0	0	0-0	0-0	0	0-0
1993	Houston	1-1	8	2	10	0-0	0-0	0	0-0
1995	San Diego	1-1	3	0	3	0-0	0-0	0	0-0
CARE	ER	6-4	17	5	22	0-0	1-0	1	0-0

MISCELLANEOUS POSTSEASON STATISTICS: Passes Defensed (2) — 1991 (1), 1993 (1). Special Teams Tkl.-Ast.-Tot. (3-0-3) — 1990 (1-0-1), 1991 (1-0-1), 1992 (1-0-1).

NO TIES LATELY

The NFL instituted overtime for regular-season games in 1974, and of the 252 OT games since then, only 13 (5.2%) have ended in a tie. The last tie game in the NFL was Kansas City at Cleveland in a 10-10 contest on Nov. 19, 1989.

NFL teams played 14 regular-season overtime games in 1996, more than the average of 10.9 OT games per year since the rule was adopted.

A league-record 21 overtime games were played in the 1995 regular season, topping the old mark of 19, set in 1983.

108 -



DOUG PELFREY – K

Ht: 5-11 Wt: 185 College: Kentucky 5th year in NFL

1996 Games: 16 Career Games: 63 Acquired: D8 '93 (202nd överall) Birthdate: 9/25/70

Greater Cincinnati native opens '97 season as the NFLs ali-time leader in career field goal accuracy (81.25%) ... Ranks 3rd on Bengals' all-time scoring list (424), having moved up four spots with 110-point season in '96 ... Perfect on PATs (41-41) for second straight season, and will enter 1997 with streak of 96 straight, five behind Horst Muhimann's club record ... Holds club season records for scoring (121) and field goals (29), and clearly has shown potential to eventually challenge Jim Breech's career point and field goal marks ... Contract status as of 6/23/97. In second season of a five-year deal.

COACH AL ROBERTS SAYS: "Doug is a perfectionist, a smooth artist. He hasn't gotten close to what he can really be as a placekicker in this league. He can be a perennial All-Pro. We also believe he can be a dangerous kickoff man, and we'll work on that in training camp."

1996: With 23-of-28 reading on field goals, pushed career total to 104-of-128, and his 81.25% accuracy reading ranks as NFL's best alltime, ahead of second-place Nick Lowery at 79.96% (383-of-479) ... Pelfrey became eligible to qualify for the record Dec. 1 at Jacksonville, when he met the league minimum requirement of 100 field goals made

... Total of 110 points was fifth-highest season mark in Bengals history. and pushed career total to 424, behind only Jim Breech (1151) and Horst Muhlmann (549) ... Bengals scoring leaders passed by Pelfrey during season were K Chris Bahr (316 points), WR Isaac Curtis (318), RB James Brooks (384) and FB Pete Johnson (420) ... Continued streak of not having missed a PAT Iry since Game 3 of the 1994 season, and at 96 straight needs 6 more to take club record from Muhlmann, who made 101 straight from Oct. 1969 through Nov. 1972 ... Posted the tying and winning scores Nov. 3 at Baltimore in biggest road comeback in Bengals history, as team overcame 21-3 halftime deficit; hit 49-yard FG try into tricky wind to lie score at 21-21 with 1:49 left, and completed a 24-21 victory by making 39-yarder at the final gun ... Long FG of season was 49-yarder at Baltimore ... Made 34-yard FG with 2:32 remaining to ice 34-24 victory Nov. 10 vs. Pittsburgh Went 18-for-19 on FG attempts of under 40 yards ... Had career-best 5-for-5 day on PATs Nov. 24 vs. Atlanta ... Went 3-for-3 on FGs twice, on Sept. 1 at St. Louis and Nov. 3 at Baltimore ... Had one FG try blocked, 42-yarder Dec. 1 at Jacksonville ... Split time on kickoffs during season with Lee Johnson.

PREVIOUS SEASONS — 1993: Drafted by Cincinnati In 8th round (202nd overall) ... Had most field goals in a season for Bengals (24) since Jim Breech had 24 in 1987 ... Tied club record (since broken) with five FGs at Kansas City Oct. 10, scoring all of Cincinnati's points in 17-15 loss ... Tied NFL record with two field goals of 50 or more yards in one game — at Houston Oct. 24; hit from season-high 53 yds, and from 50 yards ... Survived rocky FG start (3-for-7) and hit 21 of his last 24 attempts ... Made every FG attempt (13 straight) from last kick of Sept. 26 Seattle game through first try of Nov. 28 Raiders game ... Helped secure season's first victory with 44-yd. FG vs. Raiders, pushing six-point lead to a nine-point margin with 6:16 to play ... Tied with Colts' Dean Biasucci for league's fewest PAT attempts. **1994**: Total points (108) was Bengals' most since Jim Breech's 120 in 1985.

109 -

(Doug Pelfrey - cont'd)

Record 28 field goals (since broken) eclipsed mark of Horst Muhlmann (27 in the 14-game season of 1972) Set Bengals single-game record on Nov. 6 at Seattle with six FGs (in six tries); he had shared previous record of 5 with Muhlmann and Jim Breech ... Kicked game-winner at Seattle from 26 yards in OT ... Made 4-ol-4 field goals Dec. 24 vs. Philadelphia, including career-long 54-yarder at final gun to end season with 33-30 win ... Beat Houston Nov. 13 with 40-yard FG at final oun Made 50-yard FG Nov. 13 vs. Houston and 49-yarders vs. Cleveland, at Houston and at Cleveland ... Improved PAT ratio over 1993 with 24of-25 reading ... Scored highest percentage of his team's total points (39.1) of all NFL kickers ... Used occasionally on kickoffs ... Named AFC Special Teams Player of the Week in consecutive weeks, following games of Nov. 6 at Seattle and Nov. 13 vs. Houston. 1995: For second straight year, ended season on Christmas Eve with FG of 50-plus yards to win game at final gun Kicked 51-yarder to beat Vikings 27-24 in finale as Bengals lied biggest comeback in team history by erasing 24-3 deficit

Set club season scoring record with 121 points, breaking Jim Breech's 1985 mark of 120, and made 29 FGs to better by one his own season mark in that category. Went 5-for-5 on FGs on Sept. 3 at Indianapolis. including 47-yarder with 2:36 elapsed in OT for 24-21 win ... Pelfrey's average points per game (7.56) was second in club history to Horst Muhlmann's 7.93 in 14-game season of 1972 ... Pelfrey's average FGs per game (1.81) was second to Muhlmann's 1.93 in 1972 ... Reached minimum figure (75 attempts) to qualify for team's all-time FG accuracy. record, and displaced Breech as the leader in that category at 81.0% (81 of 100) ... Made 13 straight FG attempts during Games 8-14, tying club record he had shared with Breech ... Had 22-yard attempt blocked Dec. 17 at Cleveland, his only failure to make a FG of under 30 yards in 34 career tries ... Perfect on PATs (34-34) for first time in career ... Used occasionally on kickoffs ... Onside kickolf Oct. 29 vs. Cleveland was recovered by Bengals and led to TD that forced OT ... Tied for first on special teams with 3 coaches' designations among "Players of the Week" Had 2 punts for 26.0 average Sept. 3 at Indianapolis, following injury to Lee Johnson.

COLLEGE: Originally a walk-on at UK, Pelfrey graduated with the second-most FGs in school history (34) and the most from 50 yards or more (8) ... Two-lime selection as first-team AlI-SEC ... Played outfield on 1989 UK baseball team ... Pelfrey is the first player from nearby UK to play more than a cameo role for the Bengals.

PERSONAL: Hometown is Edgewood., Ky. (in Greater Cincinnati) ... Attended Scott HS ... Married (wife Carla) ... Has been Bengals' most active player in recent seasons in civic and charitable events, and has been Bengals' nominee the last two years for True Value/NFL Man of the Year award ..., Pelfrey lounded Kicks for Kids, a non-profil agency benefiting mentally and physically challenged children, as well as those disadvantaged by their environment ... Kicks for Kids events include a celebrity benefit basketball game, golf tournament, and Special Olympics State Basketball Tournament ... The basketball game annually features top names from pro football and college/pro basketball ... Has teamed with area businesses to earn donation pledges to Kicks for Kids of \$100 for each point he scores for Bengals ... Operates youth kicking camp at the University of Kentucky, and works as a volunteer counselor in other kicking camps ... Holds B.S. degree from Kentucky in dental studies, and has completed one year of dental school at UK ... Named Academic All-American in 1992, Academic All-SEC in 1991-92 and named to NCAA "Good Works Team" in '92 ... Hobbies include golf and classic cars ... Full name is William Douglas Pelfrey.

	DI	Juu			STATIS	100			-
				coring					
YEAR	TEAM	G	PAT	-Att	FG-Att	LG	FG	%	PTS
1993	Cincinnali	15	13	-16	24-31	53	77	7.4	85
1994	Cincinnati	16	24	-25	28-33	54	84	1.8	108
1995	Cincinnati	16	34	-34	29-36	51	-80	0.6	121
1996	Cincinnati	16	41	-41	23-28	49	82	2.1	110
CARE	ER	63	112-	116 1	04-128	54	81	.3	424
		Fie	eld Go	al Bre	akdown				
YEAR	TEAM	1-19	20-29	30-39	40-49	50+	TO	TAL	BLK
1993	Cincinnati	0-0	8-8	6-10	8-10	2-3	24	4-31	(
1994	Cincinnati	1-1	8-8	8-10	9-10	2-4	28	8-33	(
1995	Cincinnati	0-0	8-9	10-11	10-14	1-2	29	9-36	3
1996	Cincinnati	1-1	7-7	10-11	5-9	0-0	23	3-28	1
CARE	ER	2-2	31-32	34-42	32-43	5-9	104	-128	1
			P	unting					
YEAR	TEAM		NO	YDS	AVG	TB IN	1-20	LG	BLK
1995	Cincinnati		2	52	26.0	0	0	27	(
1996	Cincinnati		1	4	4.0	0	0	4	(
CARE	ER		3	56	18.7	0	0	27	(
	ELLANEOU) — 1995 (2		TISTIC	CS: Sp	ecial Te	eams	Tkl	Ast.	-Tot
	PE	LFRE	Y'S 19	96 GA	ME-BY-	GAME	_	-	
OPPON	ENT	PA	T-Att	FC	G-Att	1	G		PTS
at St. Lou	112		1-1		3.3		47	-	1

THE PLAYERS

OPPONENT	PAT-Att	FG-Att	LG	PTS
at St. Louis		3-3	-47	10
at San Diego		0.0	_	2
New Orleans		3-4	:35	12
Denver		1-1	-44	.4
Houston		2-3	42	9
at Pittsburgh		7.7	-19	4
at San Francisco		0-0	_	3
Jacksonville		0-0	-	4
at Baltimore		3-3	49	10
Pittsburgh	4-4	2-2	34	10
at Buffalo		1-1	30	5
Allanta	5-5	2-2	36	11
at Jacksonville	3-3	2-3	34	9
Baltimore		2-3	26	7
at Houston	3-3	D-1		3
Indianapolis		1-1	25	. 7
TOTALS	41-41	23-28	49	110

STREAKS TO REMEMBER

The Bengals' record for consecutive made field goals is 13, first set by Jim Breech in 1990 and later tied by Doug Pelfrey in 1993 and 1995.

But two other Bengals FG streaks are clearly worthy of note:

 While tying the record in '95, Pelfrey also put logether a streak of 19 made FGs in 20 attempts. His only miss among the 20 came on a try of 63 yards just before halftime Oct. 29 vs. Cleveland — a boot that would have tied the NFL distance record set in 1970 by Tom Dempsey of New Orleans. Take away that low-percentage attempt, and Pelfrey would have a recordsmashing Bengals streak of 19 straight FGs.

 Over the 1973-74 seasons, Horst Muhlmann knocked home 14 straight field goals. But three of the kicks came during a 1973 season playoff game against Miami, and postseason games form a separate category in record-keeping.

111 -



CARL PICKENS – WR

Ht: 6-2 Wt: 206 College: Tennessee 6th year in NFL

1996 Games-Starts: 16-16 Career Games-Starts: 76-69 Acquired: D2 '92 (31st overall) Birthdate: 3/23/70

In just 5 seasons, Pickens has established a claim to consideration as the best wide receiver in Bengals history ... With 100 catches in '96, he became first Cincinnati player to reach the century mark, and authored a third straight rewriting of the team season receptions record ... Needs 79 catches in '97 to supplant Cris Collinsworth as Bengals all-time receptions leader ... Led team with 12 TDs (all receiving) in '96, and has led the team in TDs in each of last four years ... Named a Pro Bowl starter for second straight year as he became first Bengal receiver with three consecutive 1000-yard seasons Contract status as of 6/23/97; In third season of a four-year deal.

COACH KEN ANDERSON SAYS: "Simply stated, Carl is one of the very best receivers in the NFL. He goes after the ball as well as anybody I've ever seen. It would be hard to ask more of him than he's given us the last few years, but he's a player who is always going to ask the most of himself."

1996 PARTICIPATION: Started every game for the second consecutive year ... Ran streak of consecutive games started to 41 Played through an injury to sterno-clavicular joint suffered Sept. 15 at San Diego ... Played 93.4% of offensive snaps (1016 of 1088); had lourth-most scrimmage snaps on the team.

1996 HIGHLIGHTS: Won AFC receptions title for second straight season, 100-90 over Terry Glenn of New England and Tim Brown of Oakland; no Bengals player had previously led AFC in receptions Finished 3rd in NFL in receptions, behind Jerry Rice of San Francisco. (108) and Herman Moore of Detroit (106) ... Broke by one the Bengals record of 99 catches he had set in 1995; his 99 catches had smashed record of 71 he posted in 1994 to share record with Dan Ross With 1180 receiving yards in '96, posted fourth-best season total in club history ... Moved to fourth place on Bengals' all-time TD list with 48, behind Pete Johnson (70), James Brooks (64) and Isaac Curtis (53) Pickens and Bengals QB Jeff Blake have connected for 37 TDs during the last three seasons (Blake's term as Bengals starter), making them by far the top pass scoring combo in the NFL during that period. They lead by 10 over Steve Young and Jerry Rice of San Francisco, who have 27 ... Started 1996 season in 9th place on club's all-time receptions list, but finished season in 4th place with 339 catches; Collinsworth holds club record with 417 catches ... Pickens moved to 6th on team's all-time receiving yards list with 4432 ... Named AFC Offensive Player of Week after catching 11 for 176 yards and 3 TDs in Nov. 24 victory. vs. Atlanta Scored 3 TDs for a second straight week Dec. 1 at Jacksonville, with game totals of 7 catches for 109 yards; became first Bengal with 3 TD receptions in consecutive games ... Tied Bengals record in Nov. 10 victory vs. Pittsburgh with 12 catches, equaling James Brooks' 1989 mark ... Had 103 yards in that Pittsburgh game, his fourth 100-yard game in last five vs. Steelers ... Broke two tackles inside 10yard line to score on 27-yard pass Sept. 8 at San Diego ... Scored 8 TDs in the final 5 games ... Caught at least 2 passes in every game Had Bengals' longest reception of season, a 61-yarder for TD on Nov.

112 -

24 vs. Atlanta ... Had 2 particularly tough TD catches in Oct. 27 victory vs. Jacksonville, making shoestring catch for an 11-yard score and outleaping Jaguar Dave Thomas for 10-yard score; each TD brought Bengals back from 7-point deficit ... Drew pass interference call in end zone against Baltimore's Deron Jenkins on Nov. 3, setting up Bengals TD ... Totals of 12 receiving TDs and 1180 yards each ranked third in AFC ... Completed a 12-yard pass to TE Tony McGee on his first proattempt Nov. 3 at Baltimore.

COLLINSWORTH SEES IT COMING: NBC's Cris Collinsworth, who leads the Bengals with 417 all-lime receptions, is only 79 catches ahead of Pickens, and is resigned to the idea of losing the record this year. "With this guy, you're talking about the whole package," Collinsworth says. "He can high-jump seven leet, so he goes up and gets the ball. He can go deep. He's got great hands. He has great moves. The numbers don't lie. No one in this team's history has come close to the catches and TDs he's put up for a season. He's the best they've ever had here."

PREVIOUS SEASONS - 1992: Drafted by Cincinnati in second round (31st overall) ... Was Associated Press choice as AFC Offensive Rookie of the Year after season of 26 catches for 326 yards and one TD, plus another TD on club-record 95-yard punt return Sept. 20 at Green Bay ... On Nov. 8 in Chicago, made leaping 23-yard TD catch in end zone with 59 seconds left in regulation, forcing overtime in game Bengals won 31-28 ... Averaged 12.7 yards on 18 punt returns. 1993: Led Bengals in touchdowns (6) ... All six came on receptions, representing more than half the team's TD catches for the season (6 of 11) ... Led team with 13.1-yard receiving average ... Was hindered by sprained foot last six weeks of season, missing Games 11, 13 and 14 Fought through pain in Game 15 vs. Atlanta to spark Bengals victory with six catches for 71 yards and two TDs ... Second TD vs. Falcons was six-yarder for game-winning TD with 1:00 to play ... Had season highs of 7 catches and 127 yards Oct. 24 at Houston, including seasonlong 36-yard catch. 1994: His 11 TDs led all AFC receivers, and at that time broke Bengals receivers' record of 10 shared by Isaac Curtis and Cris Collinsworth ... Led Bengals in TDs for second straight year ... 71 catches tied 1981 club mark of TE Dan Ross, and broke previous record for catches by a WR (67, Collinsworth) ... Had four straight 100vard days (Games 10-13), first such streak in Bengals history and first streak of four in NFL since 1990 Tied teammate Darnay Scott for NFL lead in receptions of 50-plus yards (5) ... Averaged 7 catches for 112 vards and 1.3 TDs over his last 7 games ... Biggest day was Nov. 13 vs. Houston, with 11 catches for 188 yards and three TDs ... Longest catch was a career-long 70 for TD Nov. 27 at Denver ... Missed one game, Oct. 23 at Cleveland, with shoulder injury ... First team selection on Football News All-AFC team. 1995: As restricted free agent, signed four-year contract March 23 after Bengals matched offer from Arizona Started every game for first time in four-year NFL career ... Smashed club records for receptions (99) and receiving TDs (17) in a season . Became first Bengal to lead AFC in receptions, and his 1234 receiving vards were second-most in club history ... Elected to starting position on AFC Pro Bowl team, and named second-team All-Pro (entire NFL) by Associated Press ... Broke his own Cincinnati receiving TDs season record of 11 in 2nd guarter of Game 10 at Houston, and went on to exceed that mark by 6 ... Final TD catch of season, 11-yarder Dec. 24 vs. Minnesota, broke FB Pete Johnson's 1981 club mark of 16 total TDs. in season ... 99 receptions won AFC title by 9 over San Diego's Tony Martin ... 17 TDs led AFC by 1 over second-place Chris Warren of Seattle, and 17 receiving TDs tied Minnesota's Cris Carter for NFL lead in that category ... Tied for fourth-most receiving TDs in a season in

THE PLAYERS

(Carl Pickens - cont'd)

NFL history ... 1234 receiving yards was third-best in AFC ... Led Bengals non-kickers in scoring for third consecutive season ... Caught at least 1 TD pass in each of season's first 5 games, extending streak to 10 straight games, dating back to '94; streak is fourth-longest in NFL history, behind Jerry Rice (13), Elroy Hirsch (11) and Buddy Dial (11) ... Had 100-plus receiving yards in 5 games, and 90 or more in 3 others

Scored game-winning TD on 5-yard pass from Jeff Blake Nov. 26 at Jacksonville with 0:17 left in 4th quarter ... Sent Oct. 29 Cleveland game into OT with 1-yard TD catch from David Klingler at 0:14 of 4th quarter. tying score at 26-26 ... Had 2 receptions for 31 yards in Pro Bowl.

PICKENS ON PICKENS: "You have to go up with a lot of determination. I try to use my body to keep the defender away. I play possum a little bit and look the other way so he won't know the ball's in the air. But the main thing is determination. When the ball is in the air, I want it to be mine."

QB JEFF BLAKE ON PICKENS: "He's the kind of guy who can leap and take the contact, who can twist his body to be in a position to calch a ball the defensive back's not going to get. You just know he's going to get the ball."

COLLEGE: Played defensive back as well as WR during Tennessee career that saw him get 109 receptions for 1875 yards ... Made *The Sporting News* All-America team as a senior ... Had 777 career yards as a kickoff returner.

	CA	RL PIC	KENS'	STATI	STICS		
			Receiv	ing			
YEAR	TEAM	G-S	NO	YDS	AVG	LG	T
1992	Cincinnati	16-10	26	326	12.5	38	
1993	Cincinnati	13-12	43	565			(
1994	Cincinnati	15-15	71	1127	15.9	70	1
1995	Cincinnati	16-16	- 99	1234	12.5	68	1
1996	Cincinnati	16-16	100	1180			12
CAREE	R	76-69	339	4432	13,1	70	47
		Р	unt Ret	urns			
YEAR	TEAM	RET	FC	YDS	AVG	LG	TD
1992	Cincinnati	18	9	229	12.7	95	
1993	Cincinnati	4	2	16	4.0	9	0
1994	Cincinnati	9	2	62	6.9	16	0
1995	Cincinnati	5	2	-2	-0.4		(
1996	Cincinnati	1	0	2		2	0
CAREE	R	37	15	307	8.3	95	1
			Scorin	q			
YEAR	TEAM	TDs	TD-R	TD-P	TD-Rt	2-PtC	PTS
1992	Cincinnati	2	0	1	1	0	12
1993	Cincinnati	6	0	6	0	Õ	36
1994	Gincinnati	11	0	11	0	0	66
1995	Cincinnati	17	0	17	Ū.	0	102
1996	Cincinnati	12	0	12	Ū	1	74
CAREE	R	48	0	47	1	1	290

PERSONAL: Hometown is Murphy, N.C. ... All-sport star at Murphy HS ... Has taken karate to improve agility and flexibility ... Full name is Carl McNally Pickens.

MISCELLANEOUS STATISTICS: Passing Att.-Cmp.-Yds. (2-1-12) — 1993 (1-0-0), 1996 (1-1-12), Rushing Att.-Yds. (3-8) — 1995 (1-6), 1996 (2-2). Special Teams Tkl.-Ast.-Tot. (1-0-1) — 1993 (1-0-1).

	CAREER GAN				
PPONENT	NO	YDS	AVG	LG	TD
992					
A Raiders	1	5	5.0 13.5	5	0
A Raiders		0	10,0	15	0
Ainnesota	1	13	13.0	13	0
fouston	1	38	38.0	38	0
t Pittsburgh		25	12.5	18	0
t Houston		47	23.5	25	0
leveland		34	17.0	22	0
t Chicago		29	14.5	23	1
t N.Y. Jets		24	12.0	16	0
Detroit		0		14	0
Altsburgh	4	34 20	8.5	14	0
t Cleveland t San Diego	2	12	10.0	7	0
Vew England	3	18	6.0	12	0
ndianapolis	0	0	0.0	-	0
1993					100
t Cleveland	1	5	5.0	5	1
ndianapolis		41	10.3	21	0
t Pittsburgh		57	11.4	26	1
Seattle		81	16.2	27	1
t Kansas City		33	11.0	15	0
Cleveland	6	67	11.2	24	1
t Houston		127	18.1	36	0
Pittsburgh		22	11.0	12	0
louston	1	11	11.0	11	0
at N.Y. Jets	2	39	19.5	21	0
A Raiders	DID NO	A PLAT SPHAL	NED FOUT)	-	0
at San Francisco at New England	DID N/	T PLAY (SPPA)	NED FOOT	-	U
A. Rams	DID NO	T PLAY (SPRAI	NED FOOT		
Atlanta	6	71	11.8	24	2
t New Orleans	1	11	11.0	11	õ
1994					
Cleveland		6	6.0	6	0
at San Diego	A	45	11.3	17	0
New England		78	19.5	49	2
at Houston		14	14.0	14	0
Miami		39	19.5	25	0
at Pittsburgh	3	34	11.3	23	0
at Cleveland	DID N			47	
Dallas		40	10.0	15	0
at Seattle		90	22.5	47	03
Houston		188	17.1	50 53	0
Indianapolis		103	22.0	70	1
at Denver Pittsburgh		105	26.3	56	1
at N.Y. Giants		59	8.4	13	2
at Arizona		59	11.8	32	1
Philadelphia		135	15.0	51	1
1995		100	10.0		
at Indianapolis		.39	7.8	10	1
Jacksonville		102	20.4	68	1
at Seattle	8	-88	11.0	22	1
Houston		77	11.0	19	1
Miami	9	117	13.0	44	3
at Tampa Bay	4	25	6.3	11	0
at Pittsburgh		108	13.5	41	1
Cleveland		16	5.3	8	2
Oakland		54 108	13.5 15.4	30	2
al Houston		100	10.1	26	4
Pittsburgh	0	129	9.5	14	1.1
at Jacksonville	7	90	12.9	54	
chicago	11	99	9.0	15	0
at Cleveland	.5	90	18.0	47	č
Minnesota	6	73	12.2	18	1
1996	With the second s				
at St. Louis		91	15.2	46	(
at San Diego		63	15.8	27	1.1
New Orleans		89	11.1	19	0
Denver		39	13.0	20	
Houston	- 6	48	8.0	18	9
at Pittsburgh	.9	81	9.0	15	1
at San Francisco		25	12.5	21	9
Jacksonville	6	51	8.5	12	-
at Baltimore	6	65	10.8 8.6	27 21	(
Pillsburgh		103 62	12.4	34	(
at Bulfalo Atlanta		176	16.0	61	
		109	15.6	26	1
at Jacksonville Baltimore	7	75	10.7	19	
at Houston	7	10	5.0	6	(
Indianapolis	6	93	15.5	52	
invidiation a summer and	autonomium W	00			4
TOTALS	339	4432	13.1	70	

- 115 -

THE PLAYERS



TROY SADOWSKI – TE

Ht: 6-5 Wt: 252 College: Georgia 8th year in NFL

1996 Games-Starts: 16-0 Career Games-Starts: 89-2 Acquired: UFA (Jets) '94 Birthdate: 12/8/65

Played 16 games last season, a first in his 7-year NFL career, and returns in '97 for his fourth year in Bengals system ... Also played under Bruce Coslet for two years with Jets ... Has played an excellent supporting role in Cincinnati offense's continued Improvement ... Supremely reliable carrying out assignments ... Versatile special teams player, ranked 8th on special teams with 204 snaps played ... Contract status as of 6/23/97: In final season of a three-year deal.

COACH BOB WYLIE SAYS: "Looking at Troy on film, you can see he's a known quantily for a coach — a player who gets in the game and carries out his assignment the way you drew it up. He's a tough, veteran guy who knows Bruce's system."

1996: Cited in coaches' evaluations for improved blocking performance in season's second half ... Had best overall blocking effort in victory Dec. 8 vs. Baltimore, and had 4-yard catch in that game ... Other catches were 8 yards Oct. 6 vs. Houston and 3 yards Nov. 24 vs Atlanta ... One of nine players to log 200 or more special teams snaps.

PREVIOUS SEASONS - 1989: Drafted by Atlanta in 6th round (145th overall) ... Waived by Falcons after missing preseason with knee injury, but re-signed Dec. 6 to Atlanta's practice squad ... Did not accrue a year's credit towards free agency. 1990: Re-signed to Falcons' active roster Feb. 20, and played 13 games with one start. 1991: Signed April 2 with Kansas City as Plan B free agent ... Played 14 games, but was released Dec. 17. 1992: Signed by Jets March 23, and played six games, with pass reception of 20 yards ... Waived Oct. 25 when TE Johnny Mitchell returned from an injury ... Re-signed by Jets after the season. 1993: Waived by Jets Aug. 24. but re-signed Sept. 28. Played in Games 4-16, mostly on special teams ... Gained unrestricted free agency at season's end. 1994: Signed by Bengals April 26 (UFA-Jets) ... Lone missed game was Sept. 18 vs. NE (foot injury) as he played a career-high 15 ... Had 3 catches for 15 yards in victory Nov. 6 at Seattle ..., Led Bengals TEs with 159 special teams plays. 1995: Suffered cracked bone in left shoulder Sept. 10 vs. Jacksonville, but beat medical forecasts and returned to play in 27-9 victory Oct. 19 at Pittsburgh ... Consistently cited by coaches for steady work as blocking TE ... All of his catches came in Bengals victories ... Had 1-for-11 on Sept. 10 vs. Jacksonville, 2-for-17 on Nov. 12 at Houston and 2-for-7 on Nov. 26 at Jacksonville ... Long catch of 12 yards was at Houston ... Ranked 4th on team in coaches' stats for key hits on kickoff returns (5).

COLLEGE: Played on four bowl teams as four-year starter at Georgia ... Had 42 receptions for 493 yards and 4 TDs ... Named 1988 Walter Camp All-American ... Earned All-SEC honors in 1987-88.

PERSONAL: Hometown is Woodstock, Ga., where he still makes his off-season home ... Attended Chamblee (Ga.) HS ... Married (wife Kelly) with two children, Ashby, 7, and Britny, 5 ... Hobbies include golf and family activities ... President of Walter Camp Alumni Association ... Owns "Health Fanalics" health food store in Woodstock, Ga. ... Son of former major league pitcher Bob Sadowski Full name is Troy Robert Sadowski.

- 116 ---

TROY SADOWSKI'S STATISTICS

	Receiving										
YEAR	TEAM	G-S	NO	YDS	AVG	LG	TD				
1989	Atlanta	PRACT	FICE SO	UAD							
1990	Allanta	13-1	0	0	-	-	0				
1991	Kansas City	14-1	0	0	-	-	0				
1992	N.Y. Jets	6-0	1	20	20.0	20	0				
1993	N.Y. Jets	13-0	2	14	7.0	11	0				
1994	Cincinnati	15-0	11	54	4.9	11	0				
1995	Cincinnati	12-0	5	37	7.4	12	0				
1996	Cincinnati	16-0	3	15	5.0	8	0				
CAREF	B	89-2	22	140	6.4	20	Ő				

MISCELLANEOUS STATISTICS: Kickoff Returns No.-Yds. (3-7) — 1993 (1-0), 1996 (2-7). Special Teams Tkl.-Ast.-Tot. (7-0-7) — 1992 (1-0-1), 1993 (3-0-3), 1994 (1-0-1), 1996 (1-1-2). Special Teams Misc. — 1991 (1 FF).



KEVIN SARGENT – T/G

THE PLAYERS

Ht: 6-6 Wt: 295 College: Eastern Washington 6th year in NFL

1996 Games-Starts: 0-0 Career Games-Starts: 48-39 Acquired: CFA '92 Birthdate: 3/31/69

Bengals look for return of their most versatile offensive lineman, who was sorely missed in '96 while sitting out entire season with herniated neck disc Expected to be cleared for contact work in August and hopes to be ready for a full regular season Tentatively pegged as starting LT, but could also start at guard Started 30 of a possible 32 games over 1994-95, including 15 at LT in '95, when Bengals had franchise's best-ever performance in sacks allowed (1.6 per game) Could fill in at center if necessary Contract status as of 6/23/97: In first season of a two-year deal.

COACH PAUL ALEXANDER SAYS: "Sarge is a technically solid NFL pass blocker who can play left tackle. That's all a guy really needs on his resume it he's an offensive lineman. He can also play guard, and before he came up hurt last year, he was arguably the most valuable guy on our line. We really missed him, and from what we've heard, he should be back at full speed this season,"

1996: Opened training camp as starting LG ... Played in preseason opener vs. Indianapolis, but reported soreness and stiffness following the game, and was diagnosed Aug. 7 with herniated disc in his neck ... Placed on injured reserve list on Aug. 14 ... Underwent surgery in late August and spent remainder of season in rehab.

PREVIOUS SEASONS — 1992: Longshot from Division I-AA Eastern Washington made the squad out of training camp and played in all 16 games, with eight starts at LT ... Performed well in daunting role of replacing All-Pro Anthony Munoz, who missed eight games with injuries ... Led the offensive line with two fumble recoveries. 1993: Opened the season as starting LT, but suffered broken forearm on the second play of the opening game in Cleveland ... Spent the next 11 weeks on inactive status, and was transferred to the injured reserve list Dec. 3. 1994: Opened training camp as candidate for starting C job, but was switched to LT in preseason shakeup caused by injury to Joe

(Kevin Sargent - cont'd)

Walter ... Played 93.1% of offensive snaps for the season (924 of 992), second-best percentage on the offensive unit ... Played every offensive snap in 13 games ... Started first five games, lost job to Mark Dennis for Game 6, but won it back the next week and held it the remainder of the season ... Consistent play helped Bengals improve nine spots from 1993 in NFL total offense rankings (27th to 18th). **1995:** Opened season with fine effort at Indianapolis against pass rush threat Trev Alberts

... Also credited by coaches for particularly effective jobs against Miami's Marco Coleman on Oct. 1 and against Tampa Bay's Shane Curry on Oct. 8... Showed excellent footwork and change of direction all season ... Cited for only 1 missed assignment in 852 total snaps ... Coaches rated him "exceptional" at LG in season finale Dec. 24 vs. Minnesota, given that he had not worked at G until the week of the game, and was matched against Pro Bowl DT John Randle ... Played every snap at LT in Games 1-12 ... Sidelined after 13 plays Dec. 3 at Green Bay with ankle sprain, causing him to miss Dec. 10 game vs. Chicago.

COLLEGE: Was offensive captain for Eastern Washington his senior season, and was named first-team All-Big Sky Conference.

PERSONAL: Hometown is Bremerton, Wash..., Attended Bremerton HS..., Off-season residence is Seabeck, Wash..., Married (wife Krista) with a daughter, Katlyn, 3..., Hobbies include golf, playing video games, bowling, pool and spending time with family.

KEVIN SARGENT'S STATISTICS

GAMES-STARTS (48-39): 1992 (16-8), 1993 (1-1), 1994 (16-15), 1995 (15-15), 1996 (0-0).



COREY SAWYER - CE

College: Florida State 4th year in NFL



1996 Games-Starts: 15-2 Career Games-Starts: 42-10 Acquired: D4 '94 (104th overall) Birthdale: 10/4/71

COACH DICK LeBEAU SAYS: "Corey's aggressive and confident. He'll challenge a receiver, and I like that. Watching him on film, you see he never takes a backward step from anybody. He gives us quality depth at cornerback, which is something you can never have enough of in the NFL."

1996 PARTICIPATION: Played as reserve in Games 2, 5-11 and 13-16 Started Game 4 at RCB as sub for injured Jimmy Spencer, and started Game 12 vs. Atlanta as part of multiple-DB package ... On weekly inactive list for Game 3 due to hamstring pull.

1996 HIGHLIGHTS: Had 62-yard punt return, team's longest of season, setting up field goal on Sept. 1 at St. Louis ... Made key interception Nov. 3 at Baltimore, snaring Vinny Testaverde pass at Bengals 23 in third quarter; Bengals went on to hold Ravens scoreless in second half and complete biggest road comeback in team history (from 21-3 deficit to 24-21 win) ... Played season-high 66 snaps at Baltimore ... Credited with 2 passes defensed in starting role Sept. 29 vs. Denver, as well as with 9-yard sack against John Elway ... Caused fumble by Oilers Frank Wycheck on Oct. 6 vs. Houston, and loose ball was returned 59 yards by Jimmy Spencer for Bengals TD ... Intercepted Mike Tomczak pass at Bengals' 35 to halt third-quarter Steelers drive on Oct. 13 at Pittsburgh; also had 4 tackles ... Had season-high 8 tackles (7 solo) Oct. 20 at San Francisco ... Tied season high with 8 tackles (4 solo) in victory Nov. 24 vs. Atlanta ... Teamed with DT Kimo von Oelhoffen to sack Chris Chandler for 5-yard loss in 4th quarter of victory Dec. 15 at Houston ... Cited by coaches for aggressive play as defense held high-powered Jacksonville to 267 yards in victory Oct. 27 ... Had 1 quarterback "hurry" and 1 pass defensed Sept. 8 at San Diego.

PREVIOUS SEASONS — 1994: Drafted by Bengals in 4th round (104th overall) ... Signed July 22 ... Claimed No. 3 CB position as rookie and finished second in passes defensed (13) and tied for second in interceptions (2) ... Had 82-yard punt return for TD Sept. 25 at Houston, and his 11.8-yard season avg. was Bengals' highest since 1984 for players with enough returns to quality for league little ... Had 4 passes defensed Nov. 27 at Denver, lying team high for the season, and also had personal-high 6 tackles in that game ... Accomplished second-place finish in passes defensed despite playing only 39% of defensive snaps

THE PLAYERS

. His 307 punt return yards were third-most in Bengals history. Missed one game, Dec. 18 at Arizona, with bruised thigh. 1995: Credited with 20-yard sack on Jim Harbaugh Sept. 3 at Indianapolis, longest Bengals sack of season ... Was only Bengal to be credited with 4 passes defensed in a game, and did it twice, in victories Oct. 19 at Pittsburgh and Dec. 10 vs. Chicago ... Intercepted Steelers pass in end zone Oct. 19 at Pittsburgh, stopping drive late in 4th guarter of Bengals victory ... Also had 2-yard sack on Erik Kramer vs. Chicago ... Led team with 3 forced fumbles, getting one each in Games 4-6 ... Had 61-yard INT return Dec. 3 at Green Bay, off league MVP Brett Favre; longest INT return of season by Bengals, and longest of season allowed by Packers ... Led team with 3 passes defensed in Nov. 12 victory at Houston ... Suffered shoulder injury while sacking Harbaugh in Sept. 3 season opener at Indianapolis and missed next 4 games Returned to action in Game 6. Oct. 8 at Tampa Bay, and made first pro start in Game 7. Oct. 19 at Pittsburgh, subbing for RCB Rod Jones ..., Also started Games 8-10 & 12-15.

COACH RAY HORTON SAYS: "Corey's a tough, competitive guy who wants to make a play. He's a gambler, and he'll win more than his share. As a coach, you like to see that kind of attitude."

COLLEGE: All-American first-team choice as FSU senior by *The Sporting News, Football News* and Walter Camp Foundation ... Had 48 tackles with 11 pass deflections and six INT ... Six solo hits and two pass deflections vs. Miami ... Had seven tackles and two INT, including a 71-yarder to set up TD, in 62-3 romp over N.C. State ..., As junior in 1992, was All-American second-team pick by *AP*, despite sharing LCB position with Tommy Henry ... First-team All-ACC pick ... Ranked third in nation with 7 INT and fifth in punt returns with 11.9-yd, avg.

PERSONAL: Hometown is Key West, Fla. ... Attended Key West HS ... Resides in Florida during off-season ... One child, Mercedes, 5 ... Hobbies include basketball and listening to music.

KEEPING DRIVES ALIVE

Bengals WR Carl Pickens produced first downs with 63 of his 100 receptions last season, the highest number in the AFC. Jacksonville's Jimmy Smith was second with 60, and San Diego's Tony Martin was third with 59.

	COF	REY SAV	VYER'S	S STAT	ISTICS		
	1000	Int	ercept	ions			
YEAR	TEAM	G-S	NO	YDS	AVG	LG	TD
1994	Cincinnati	15-0	2	0	0.0	0	C
1995	Cincinnati	12-8	2	61	30.5	61	C
1996	Cincinnati	15-2	2	0	0,0	0	C
CAREE	R	42-10	6	61	10.2	61	0
			Defens	e			
					SACKS-		FR-
YEAR	TEAM	TKL	AST	TOT	YDS	FF	YDS
1994	Cincinnati	26	5	31	0-0	0	1-0
1995	Cincinnati	49	4	53	2-22	3	0-0
1996	Cincinnati	29	15	44	1.5-11.5	1	0-0
CAREE	R	104	24	128	3.5-33.5	4	1-0
		Pu	nt Ret	urns			
YEAR	TEAM	RET	FC	YDS	AVG	LG	TD
1994	Cincinnati	26	16	307	11.8	82	1
1995	Cincinnati	9	8	58	6.4	21	0
1996	Cincinnati	15	5	117	7.8	62	0
CAREE	R	50	29	482	9.6	82	1
		Kick	off Re	turns			
YEAR	TEAM	NO	YI	DS	AVG	LG	TD
1994	Cincinnati	1		14	14.0	14	0
1995	Cincinnati	2		50	25.0	28	0
1996	Cincinnati	12	2	41	20.1	33	0
CAREE	R	15	3	05	20.3	33	0

MISCELLANEOUS STATISTICS: Passes Defensed (37) — 1994 (13), 1995 (17), 1996 (7). Special Teams Tkl.-Ast.-Tot. (4-0-4) — 1994 (4-0-4). Special Teams Misc. — 1996 (1 FR for 0 yards).

- SAWYER'S 1996 GAME-BY-GAME -----

			C	Defen	se				
OPPONENT	TKL	AST	TEL	TOT	SACKS-	INT-	PD		FR-
	IKL			101	YDS	YDS		FF	YDS
at St. Louis	1	U	0	- 2-	0-0	0-0	0	0	0-0
at San Diego	0	0	0	0	0-0	0-0	1	a	0-0
New Orleans	IN	ACTIVE							
Denver	1	0.	0.	- 3.1	1-9	0-0	2	0	0.0
Houston	0	3	0	3	0-0	0-0	D	1	0-0
at Pittsburgh	4	0	0	4	0-0	1-0	0	0	0-0
at San Francisco		1	.0.	B	0-0	0-0	0	0.	0-0
Jacksonville		1	0.	2	0-0	0-0	2	0	0-0
at Baltimore	- 2	3	0	5	0-0	1-0	1	0	0-0
Pittsburgh	. û	0	0	D	0-0	0-0	0	0	0-0
at Buttalo	2	2	0	4	0-0	0-0	0	0	0-0
Allanta	4	4	0	8	0-0	0-0	Ū.	Ö.	0-0
at Jacksonville	0	0	D	D	0-0	0-0	0	0	0-0
Baltimore		1	0	.2	0-0	0-0	T	0	0-D
at Houston	4	D	Ð	4	03-25	0-0	Ū.	õ	0-0
Indianapolis	2	D	0	-2	0-0	0.0	0	0	0-0
TOTALS	29	15	0	44	1.5-11.5	2-0	7	1	0-0
			Pur	t Ret	urns				
OPPONENT			RET	F	C YDS	AV	/G	LG	TD
at St. Liouis					1 74		0.	62	0
at San Diego			- T.		1 0	1 0	0.0	0	0
New Drieans			INA	CTIVE					
Denver			-1.		0 9		0.0	9	0
Houstan			- 2		0 01	5	5	.8	0
at Pittsburgh			2		0 5	2	5	.5	0
at San Francisco			3		0 7	2	3	8	0
Jacksonville			U		0 0	in se	_	-	0
at Baltimore					0 0	h	-	-	000
Pittsburgh			- 2	14	0. 9	4	.5	5	õ
at Bulfalo	automation for		2		2 2		0	3	0
			NO	RETURN	VS IN GAME	\$ 12-16		1	
TOTALS			15		5 117	7	1.0	62	0

- 120 --



DARNAY SCOTT - WR

Ht: 6-1 Wt: 180 College: San Diego State 4th year in NFL

1996 Games-Starts: 16-16 Career Games-Starts: 48-44 Acquired: D2 '94 (30th overall) Birthdate: 7/7/72

Bengals' fastest receiver logged a career-high 58 catches in '96 while continuing a consistently productive pro career ... His B33 yards made him the only receiver in club history to top the 800 mark in each of his first three seasons ... Current streak of consecutive games started (43) is team's second-longest behind Tony McGee (55) ... Scored 5 TDs for the third straight year ... Contract status as of 6/23/97; One-year contract for 1997.

COACH KEN ANDERSON SAYS: "Darnay is our big play, downthe-field guy. He's explosive and exciting. Now he's got the experience to take his game to the next level, to be a Pro Bowl player. The challenge for him is to focus every play, to be just a little more consistent."

1996 PARTICIPATION: Started every game for second straight, season, but was slowed by late-season hip injury and saw limited action in Games 15-16 Has not missed a game as a pro (48 games played).

1996 HIGHLIGHTS: His 58 catches moved his three-year total to 156, third-most of any Bengals player in his first three seasons; leaders in receptions first three years are Cris Collinsworth (182) and Dan Ross (168) ... Scott had 50 or more receiving yards in 11 of 16 games ... Had career-high 8 receptions for a season-high 103 yards in victory Nov. 8 vs. Baltimore ... Put Bengals ahead to stay Sept. 15 vs. New Orleans with 24-yard TD catch in 2nd quarter for 10-3 lead ... Had 7 catches for 83 yards vs. New Orleans, his second-highest total of season in each category, despite playing with pulled rib cage muscle ... Scored game's first TD in victory Nov. 24 vs. Atlanta, on 20-yard pass ... Season-long catch of 50 yards produced TD Oct. 20 at San Francisco ... Second-longest catch was 48 yards Dec. 1 at Jacksonville ... Pushed Bengals to 16-7 lead Sept. 1 at St. Louis with 6-yard TD catch ... Had 46-yard catch to set up a TD in victory Oct. 27 vs. Jacksonville.

PREVIOUS SEASONS — 1994: Drafted by Bengals in second. round (30th overall) ... Tied teammate Carl Pickens for NFL lead in receptions of 50-plus yards (5) ... Led AFC in yards per catch (18.8) Became only player in Bengals history to record back-to-back games of 150 receiving yards when he caught 4 for 155 on Oct. 30 vs. Dallas and 7 for 157 on Nov. 6 at Seattle ... Had team's longest catch of season (76) at Seattle, setting up game-winning field goal in OT ... Scored TDs on passes of 67 and 55 yards vs. Dallas, joining Isaac Curtis (1973) as only Bengals to score on two passes of 50-plus in the same game ... Threw one pass, Nov. 20 vs. Indianapolis, and completed it for 53 yards to Carl Pickens ... Caught at least one pass in every game ... Had. first start Sept. 18 vs. NE ... Returned to reserve role in Games 4-5, but started final 11 games Named to three major all-rookie teams. 1995: Second on Bengals in receiving yards (821) and TDs (5), and third in catches (52) ... His 88-yard TD calch from Jeff Blake on Sept. 17 at Seattle was the longest AFC pass play of the season ... Had secondbest yards-per-catch average (15.8) among AFC receivers with 50 or more catches, trailing only Denver's Anthony Miller (18.3) ... First Bengals player to top 800 receiving yards in each of first two seasons. since Eddie Brown in 1985-86 ... 38-yard TD reception late in 3rd quarter

(Darnay Scott - cont'd)

Dec. 10 vs. Chicago produced eventual winning points in 16-10 victory ... Made opening score of game in both meetings with division champ Pittsburgh, with 47-yard TD catch Oct. 19 at Steelers and 4-yarder Nov. 19 vs. Steelers ... Only Bengal to get two 50-plus receptions in same game; scored on 51-yarder Sept. 24 vs. Houston, and set up another TD with 56-yard gain to the Oiler 2 ... Caught at least 1 pass in every game for second straight season.

QB JEFF BLAKE SAYS: "Darnay is our deep threat. He's able to outrun DBs and catch the ball deep. He's also able to take quick stuff and take it deep — just outrun people with speed."

COLLEGE: Set San Diego State career record with 3139 receiving yards, smashing former mark of 2678 Caught 19 TD passes his last two seasons, despite sharing ball with star TB Marshall Faulk Teamed with Faulk to form top offensive duo in NCAA Division I history, amassing 10,410 yards (Scott 4656; Faulk 5754) Set WAC record in 1992 with 274 receiving yards vs. Texas-El Paso.

	DAF	INAY S	COTT	S STAT	ISTICS		
			Receiv	ving			
YEAR	TEAM	G-S	NC	YDS	AVG	LG	TD
1994	Cincinnati	16-12	46	866	18.8	76	5
1995	Cincinnati	16-16	52	2 821	15.8	88	5
1996	Cincinnati	16-16	58	8 833	14.4	50	5
CAREE	R	48-44	156	6 2520	16.2	88	15
			Rush	ing			
YEAR	TEAM	AT		YDS	AVG	LG	TD
1994	Cincinnati	1	0	106	10.6	23	0
1995	Cincinnati		5	11	2.2	9	0
1996	Cincinnati		3	4	1.3	8	0
CAREE	R	1	8	121	6.7	23	0
			Scor	ing			
YEAR	TEAM	TDs	TD-R	TD-P	TD-Rt	2-PtC	PTS
1994	Cincinnati	5	0	5	0	0	30
1995	Cincinnati	5	0	5	0	0	30
1996	Cincinnati	5	0	5	0	0	30
CAREE	R	15	0	15	0	0	90

PERSONAL: Born in St. Louis ... Moved to San Diego in 1988... Hobbies include playing basketball and Nintendo games.

MISCELLANEOUS STATISTICS: Passing Att.-Cmp.-Yds. (1-1-53) — 1994 (1-1-53). Kickoff Returns No.-Yds. (15-342) — 1994 (15-342).

SCOTT'S 1	996 GAM	E-BY-GAM	E RECEIVI	NG	-1.
OPPONENT	NO	YDS	AVG	LG	TD
at St. Louis		76-	12.7	.27	1
at San Diego	0	0	-	-	0
New Orleans	1	83	11.9	:24	1
Denver	-1	5	5.0	5	0
Houston		56	11.2	25	1
at Pittsburgh	- 6	-59	9.8	15	0
at San Francisco	5	66	33.0	.50	1
Jacksony/Ile	2	51	25.5	46	0
at Baltimore	6	7D	117	17	0
Pittsburgh	3	32	10.7	16	0
al Buffalo	3	62	20.7	-38	0
Atlanta		79	19.8	-44	T.
at Jacksonville	- 2	60	30.0	-48	0
Baltimore	8	103	12.9	27	a
af Houston		0	-	-	0
Indianapolis	- fi	31	10.3	17	0
TOTALS	58	833	14.4	50	5

122 -



SAM SHADE - SS

Ht: 6-1 Wt: 201 College: Alabama 3rd year in NFL

1996 Games-Starts: 12-0 Career Games-Starts: 28-2 Acquired: D4 '95 (102nd overall) Birthdate: 6/14/73

Third-year pro has lived up to college reputation as a tough run defender, and has been particularly effective near the goal line in NFL play ... Had game-clinching tackle in '96 in victory at home against Baltimore ... Spent '96 in reserve salety role, and also a solid contributor on special teams, particularly in season's second half ______ Primarily a strong safety, but provides free safety depth as well ... Contract status as of 6/23/97: In final season of a three-year deal.

COACH DICK LeBEAU SAYS: "Sam is still a little bit of an unknown quantity, but he came up with one really big play last year — the one-on-one tackle in space at the goal line that won the game against Baltimore. Those are the types of plays you look for from young players to establish that they're NFL-quality performers."

1996 PARTICIPATION: Played in Games 1-7, 11 and 13-16 ... On inactive list for Games 8-10 and 12.

1996 HIGHLIGHTS: Clinched victory Dec. 8 vs. BaltImore, tackling Ravens' Carwell Gardner for no gain on pass reception on fourth-and-goal from Bengals one-yard line in final minute; Bengals held on for 21-14 win ..., Saw most of his scrimmage action in goal-line situations and vs. multiple tight end formations ... Named by coaches as special teams Player of the Week for kick coverage work in victory Dec. 22 vs. Indianapolis; led special teams with 3 tackles (1 solo) ... Finished 7th on special teams for the season with 10 tackles (5 solo).

1995: Drafted by Bengals in fourth round (102nd overall) ... Played as reserve in Games 1-6 and 8-15 ... Started at SS in Games 7 and 16, subbing for injured Bracey Walker ... Praised by coaches for aggressive play in first pro start, Oct. 19 Bengals win at Pittsburgh; credited with 5 tackles in press box stats and 9 tackles in coaches' stats ... Had season-high 6 tackles (all solo) in start Dec. 24 vs. Minnesota ... Had only 2 plays with regular defense Sept. 17 at Seattle, but registered solo tackles on each ... Special teams starter on KOR and kickoff units.

COLLEGE: Played in every game during four-year stint with Crimson Tide ... Finished third in tackles (57) as a senior and added 4 tackles-for-loss, 3 fumble recoveries and a 28-yard interception Returned fumble 30 yards for TD vs. LSU ... Finished second on team in tackles as a junior (73) and had 5 tackles-for-loss.

PERSONAL: Hometown is Birmingham, Ala., where he attended Wenonah HS ... Business major at Alabama.

		SAM	SHAI	DE'S	STAT	ISTICS			
			[Defen	se	0.000			
YEAR	TEAM	G-S	TKL	AST	тот	SACKS- YDS	INT- YDS	FF	FR- YDS
1995	Cincinnati	16-2	14	2	16	0-0	0-0	0	0-0
1996	Cincinnati	12-0	4	1	5	0-0	0-0	0	0-0
CARE	ER	28-2	18	3	21	0-0	0-0	0	0-0

MISCELLANEOUS STATISTICS: Passes Defensed (1) — 1995 (1). Special Teams Tkl.-Ast.-Tot. (9-6-15) — 1995 (4-1-5): 1996 (5-5-10)



ARTIE SMITH - DE/NT

Ht: 6-4 Wt: 292

College: Louisiana Tech 5th year in NFL

1996 Games-Starts: 16-12 Career Games-Starts: 57-33 Acquired: W (SF) '94 Birthdate: 5/15/70

Versatile lineman played in every game for third time in four NFL seasons ... High-effort player who could contribute at end or nose tackle in Bengals' revamped 3-4 defense ... Made all his starts in '96 at RDE Contract status as of 6/23/97: In second season of a three-year deal.

COACH DICK LeBEAU SAYS: "Artie should fit well into the type of things we do. We'll ask our people to move a little more than some other teams will. They'll start at Point A and wind up at Point B, both before the snap and after. Our defense involves a lot of rotational change of position, and Artie looks like a player who can do those things."

1996 PARTICIPATION: Started Games 1-11 & 13 ... Played as reserve in Games 12 & 14-16 ... Led D-line with 77 special teams snaps.

1996 HIGHLIGHTS: Had 4 tackles (3 solo and 1 for-loss) in season opener at St. Louis, and also credited with 2 QB "hurries" ... Led line with 5 tackles (4 solo) Oci. 13 at Pittsburgh ... Had 3 tackles (1 solo, 1 for-loss) and 1 QB hurry in victory Nov. 10 vs. Pittsburgh ... Sacked Jim Kelly (8 yards) in first quarter Nov. 17 at Buffalo; also had 4 tackles (2 solo) and 2 hurries vs. Bills ... Filled in at both DE and DT in victory Dec. 15 at Houston, with 4 tackles (1 solo).

PREVIOUS SEASONS - 1993: Drafted by San Francisco in 5th round (116th overall) ... Started five regular season games while playing all 16 for NFC West champs ... Played in both SF playoff games, including stint of three-plus quarters in relief of injured Ted Washington in NFC Championship Game ... Had first career sack (9 yards) Oct. 31 vs. Rams ... Made first start and posted season-high five tackles Nov. 28 at Rams. 1994: Played Games 1-2 for San Francisco, with one solo tackle Acquired by Bengals on waivers on Sept. 16 Played in Games 7-9 and 11-14 ... Inactive for Games 3-5, 10 and 15-16 ... Active but DNP for Game 6 ... Had one solo tackle Oct. 23 at Cleveland and one solo Dec. 4 vs. Pittsburgh. 1995: Started every game, 10 at RDE, 4 at LDT and 2 at RDT ... Had key forced fumble against Rashaan Salaam in Dec. 10 victory vs. Chicago, forcing turnover at midfield with under 5 minutes to play as Bengals preserved 16-10 lead ... Despite position switch from RDE back to LDT, led defensive line in tackles in season's final 2 games, getting 6 solo Dec. 17 at Cleveland and 5 solo Dec. 24 vs. Minnesota ... Also had forced lumble against Amp Lee for Bengals takeaway vs. Minnesota ... Led line in tackles Oct. 1 vs. Miami (3 solo) ... Had 3-yard sack in Sept. 3 win at Indianapolis and 1-yard sack in Nov. 12 win at Houston ... Led line in assisted tackles (36).

COACH TIM KRUMRIE SAYS: "Artie's got the ability to play end or nose tackle in this delense. He gives you great effort, but he needs to make it more consistent. He can move up to the next level if he plays every play like it's going to be his last."

COLLEGE: All-American and All-Independent choice after his senior season at La. Tech...Twice named national Defensive Player of the Week that season, first time following a 12-tackle performance vs. Alabama and again after registering nine tackles and blocking a field goal vs. South Carolina... Also on track team (discus).

- 124 -

PERSONAL: Hometown is Stillwater, Okla... Two-time All-State DE at Stillwater HS... Two-time all-conference pick in prep basketball ... Full name is Artie Enlow Smith.

	A	RTIE S	MIT	H'S S	STAT	STICS	_		
			De	fens	e	444.00			
YEAR	TEAM	G-S	TKL	AST	TOT	SACKS- YDS	INT- YDS	FF	FR- YDS
1993	San Francisco	16-5	13	2	15	1.5-13.5	0-0	0	0-0
1994	San Francisco	2-0	1	0	1	0-0	0-0	0	0-0
	Cincinnati	7-0	2	0	2	0-0	0-0	0	0-0
1995	Cincinnali	16-16	38	6	44	2-4	0-0	2	0-0
1996	Cincinnati	16-12	21	13	34	1-8	0-0	0	1-0
CARE	ER	57-33	75	21	96	4.5-25.5	0-0	2	1-0

MISCELLANEOUS STATISTICS: Passes Defensed (1) - 1993 (1).

— SMITH'S 1996 GAME-BY-GAME -

OPPONENT	TKL	AST	TFL"	TÖT	SACKS- YDS	INT- YDS	PD	FF	FR- YDS
at St Louis		0	1	4	0-0	0-0	0	0	1-0
al San Diego	1	2	0	3	0-0	0-0	D	0	0-0
New Orleans		1	0	3	0-0	0-0	0	0	0-0
Denver	T	AL.	0	2	0-0	0-0	0	0	0-0
Houston	Immun	- 1	- 10	2	0.0	0-D	Ū	Ū	0-0
at Pittsburgh	4	1	0	5	0-0	0-0	0	0.	0-0
al San Francisco	0	1.1	D	1	0-0	0-0	0	0	0.0
Jacksonville		0	Ű	2	0-0	-0-D	D	D	0-0
at Baltimore	t.	0	0	3	0-0	0.0	0	0	0-0
Pittsburgh	t	1	0	3	0-0	0-0	0	0.	0-0
at Bullalo		2	0	4	1-8	0-0	0	0	0-0
Atlanta	100	0	0	0	0.0	0:0	0	0	0-0
at Jacksonville		0	Ð	0	0.0	0-0	0	0	0-0
Baltimore	0	0	0	0	0-0	0-0	0	Ď	0-0
at Houston	1	3	D	4	0.0	0-0	õ	Ő.	0-0
Indianapolis	0	0	Ο	0	0-0	0-0	Ũ.	0	0-0
TOTALS	19	13	2	34	1.8	0.0	0	n	1.0

NOTE: Tackles for loss (TFL) count as sold tackles (TKL) in career statistic

— POSTSEASON —

1993: 2 games-0 starts; no statistics.



JIMMY SPENCER – CB

Ht: 5-9 Wt: 185 College: Florida 6th year in NFL

1996 Games-Starts: 15-14 Career Games-Starts: 79-52 Acquired: UFA (NO) '96 Birthdate: 3/29/69 22

Competitive CB with an appetite for action and excellent ability to play the ball in the air ... Claimed starting role in his first Bengals season and led the team in passes defensed (21) ... Tied previous career high with 5 interceptions ... Had led Saints in interceptions the two previous years, and also led '95 Saints in passes defensed ... Has missed only one game in his 5 NFL seasons ... Contract status as of 6/23/97: In final season of a two-year deal.

COACH DICK LeBEAU SAYS: "You need good, competitive corners to play defense successfully in the NFL, and Jimmy Spencer is one of those types. He'll compete week-in and week-out at a high level, and not be affected if things didn't go well the last play. He's confident in his ability, and the way he plays is very much respected by this coaching staff."

- 125 -

THE PLAYERS

(Jimmy Spencer - cont'd)

1996 PARTICIPATION: Signed March 21 with Bengals as unrestricted free agent (New Orleans) ... Started Games 1-3 and 5-15 at RCB ... Limited to reserve role in Game 4 because of thumb injury ... Inactive for Game 16 at Houston due to sprained knee, missing his first game as a pro and breaking string of 79 straight games.

1996 HIGHLIGHTS: Total of 21 passes defensed was one better than teammate and Pro Bowl starter Ashley Ambrose ... Made key 4thquarter play in victory Nov. 10 vs. Pittsburgh, intercepting Mike Tornczak pass after Bengals had taken 31-24 lead ... Scored first career TD on 59-yard fumble return Oct. 6 vs. Houston, and also had a 19-yard interception return to set up Bengals field goal, along with a team-high 6 passes defensed ... Intercepted Steve Young pass at Bengals 2-yard line in 4th quarter Oct. 20 at S.F., temporarily preserving 21-14 Cincinnati lead ... Intercepted Vinny Testaverde pass in end zone in 2nd quarter Nov. 3 at Baltimore, holding Ravens to 7-point lead and helping set stage for second-half comeback victory ... Had season-high 34-yard return on interception against Jim Kelly on Nov. 17 at Buffalo ... Had 3 passes defensed and contributed strong run support in victory Nov. 24 vs. Atlanta.

PREVIOUS SEASONS - 1991: Drafted by Washington in 8th round (215th overall) ... Released Aug. 26, and spent all season on Redskins' practice squad ... Did not accrue a year's experience toward free agency, 1992: Signed Apr. 12 by Saints, and saw considerable action on delense in first pro season, playing CB in nickel and dime packages ... Had 38 tackles and tied for fourth on team with 9 passes defensed Four starts came in games when Saints opened with 5 or 6 DBs Season-high 6 tackles Sept. 13 vs. Chicago. 1993: Continued in role of nickel back who started against multiple-WR sets Tied for Saints leam lead with 3 fumble recoveries, including one he returned 53 yards in season-opening win over Houston ... Special teams play included a blocked PAT on Dec. 26 at Philadelphia. 1994: Earned No. 1 job as Saints LCB and started all 16 games ... Posted career highs in interceptions (5) and passes defensed (19), with both figures leading team ... Earned game ball Oct. 2 vs. Giants, when he had first prointerception and four passes defensed ... Intercepted 2 passes Oct. 23 vs. Rams, including one on Rams' final series to clinch Saints' 37-34 victory, 1995: Team-leading 4 INT was twice the total of any other Saints player ... Team-best 16 passes delensed was seven more than the nexthighest player ... Awarded game ball for Oct. 29 win at San Francisco, when he had an interception, 3 passes defensed and 7 solo tackles Had 2 INT, both of which led to Saints TDs, in Nov. 26 victory vs. Carolina; also had 4 passes defensed and 6 tackles vs. Carolina, earning 1 of 2 defensive game balls ... Tied career high with 9 tackles (7 solo) Dec. 24 at Jets, and also had an interception and 2 passes defensed First Saint to have sole team lead in INT for two straight seasons since Dave Waymer in 1985-86.

COACH RAY HORTON SAYS: "Watching Jimmy on film, you can see he's a guy who knows what this game is all about. He's got the smarts, and he's a sound, fundamental player with ball-hawking skills. We're looking forward to working with him."

COLLEGE: Three-year letterman at Florida, starting every game as a senior ..., 29 tackles and an interception in final campaign ... Had 3 blocked kicks — 2 place kicks and one punt.

PERSONAL: Born in Manning, S.C., but attended high school al Glades Central in Belle Glade, Fla. ... Sociology major in college ... Has been involved in youth leadership activities in Tampa, Fla., area ... Full name is James Arthur Spencer, Jr.

				S STAT			
			tercept				
YEAR	TEAM	G-S	NO	YDS	AVG	LG	TD
1992	New Orleans	16-4	0	0	-	-	(
1993	New Orleans	16-3	0	0	-	_	0
1994	New Orleans	16-16	5	24	4.8	11	0
1995	New Orleans	16-15	4	11	2.8	.9	0
1996	Cincinnati	15-14	5	48	9.6	34	0
CARE	R	79-52	14	83	5.9	34	0
			Defens	se			
					ACKS-		FR-
YEAR	TEAM	TKL	AST	TOT	YDS	FF	YDS
1992	New Orleans	37	6	43	0-0	0	1-0
1993	New Orleans	20	5	25	0-0	0	3-53
1994	New Orleans	59	7	66	0-0	1	1-0
1995	New Orleans	59	7	66	0-0	0	0-0
1996	Cincinnati	57	16	73	0-0	0	1-59
CAREE	R	232	41	273	0-0	1	6-112
			Scorin	g			
YEAR	TEAM	TDs	TD-Int.F	Rt. TD-I	R.Rt.	S	PTS
1996	Cincinnati	1	(0	1	0	6
	R	1)	1	0	6

THE PLAYERS

MISCELLANEOUS STATISTICS: Passes Defensed (71) — 1992 (9), 1993 (6), 1994 (19), 1995 (16), 1996 (21). Special Teams Tkl.-Ast.-Tot. (18-0-18) — 1992 (5-0-5), 1993 (5-0-5), 1994 (3-0-3), 1995 (5-0-5). Special Teams Misc. — 1993 (1 blocked PAT).

SPENCER'S 1996 GAME-BY-GAME SACKS-INT-FR-OPPONENT TKL AST TFL* TOT YDS PD FF YDS YDS at St. Louis 3 0-0 0 0-0 at San Diego 9 3 0-0 0-0 1 0 0-0 New Orleans 4 1 6 0-0 0-0 2 Denver 1 1 0-0 0-0 Houston 3 0-0 1-19 6 1 - 59at Pittsburgh 7 (J-D) Ō al San Francisco 1 Ĵ 1-0 Jacksonville 3 3 6 0-0 0-0 at Baltimore 4 1 0-0 1-0 1 Ö 0-0 Pillsburgh 3 3 0 6 0.0 1-(-5) t 0-0 at Buffalo . 4 5 1-34 1 0 0-0 Ö Atlanta 3 0 3 0. 0-0 3 0 ŝ at Jacksonville 0 4 0 0-0 Baltimore 5 0 0 5 0-0 0-0 ī Ô 0-0 at Houston 0 0 6 2 0-0 Indianapolis INACTIVE TOTALS 55 16 2 73 0-0 5-48 21 0 1-59

NOTE: Tackles for loss (TFL) count as solo tackles (TRL) in career statistics.

INTERCEPTION RECORDS

The Bengals established a team record in 1996 with 34 interceptions, smashing the previous mark of 27 set in 1971. The season was only 14 games in '71, but last year's team averaged 2.1 interceptions per game, compared to 1.9 by the 1971 club.

A record 13 different players had at least one interception last season, breaking the previous mark of 11, set in 1978 and tied in 1984.

127 ---



RAMONDO STALLINGS – DE

Ht: 6-7 Wt: 290 College: San Diego State 4th year in NFL



1996 Games-Starts: 13-3 Career Games-Starts: 32-5 Acquired: D7 '94 (195th overall) Birthdate: 11/21/71

Final-round pick from 1994 draft continued to progress in '96, edging to career highs in starts and sacks Saw action at DE and as inside pass rusher in nickel front ... Rangy athlete with long arms ... Has shown play-making potential, but needs to become more consistent Led Bengals in 1996 with 2 forced fumbles ... Contract status as of 6/23/97: In first season of a two-year deal.

COACH DICK LEBEAU SAYS: "Ramondo is a very interesting talent. He hasn't put it all together yet, but he's got size and pass rush ability. He's got the height, and those long arms, and the ability to hold the blocker at bay and then make some athletic moves. If he plays to his potential, we could have a variety of options with him in our defense."

1996 PARTICIPATION: Started Games 2-3 at LDE for injured John Copeland, and also started Game 14 ... Played as reserve in Games 1 and 5-13 ... On weekly inactive list for Games 4 and 15-16 ... Missed Game 15 due to illness which had limited his practice time.

1996 HIGHLIGHTS: Called off bench to sub at RDE on Dec. 1 at Jacksonville, and had strong effort against Pro Bowl T Tony Boselli, making 4 tackles (3 solo) ... His tackles at Jacksonville included finirdand-one play from Bengals 18 when he forced fumble by Natrone Means; Jaguars recovered, but took 3-yard loss and settled for field goal ... Opened season Sept. 1 at St. Louis with 2 solos and 1 tackle-for-loss ... Led line in QB "hurries" with 3 in starting role Sept. 8 at San Diego, and added 2 assisted tackles ... Sacked Mark Brunell (9 yards) on 3rd down in 4th quarter of victory Oct. 27 vs. Jacksonville, forcing fumble (Jaguars recovered) Sacked Jim Kelly (3 yards) in 3rd quarter Nov. 17 at Buffalo.

COACH TIM KRUMRIE SAYS: "Ramondo needs to be consistent. At times he sparks and shines, and he has a lot of natural tools to use. It's just a matter of him staying focused for every play he's in the game."

PREVIOUS SEASONS — 1994: Drafted by Bengals in 7th round (195th overall) Waived Aug. 23, and re-signed Aug. 30 to Bengals practice squad Signed Nov. 8 to 53-player roster and played in 6 of last 7 games, missing only Dec. 4 vs. Pittsburgh (inactive list) Solo tackle on Dec. 24 vs. Eagles. 1995: Active but DNP in Games 1-3 ... Saw action as reserve Games 4-14 ... Started Games 15-16 at RDE ... Had 18-yard sack and a forced fumble against Will Furrer in Nov. 12 win at Houston; Oilers recovered fumble but were forced to punt Also further to the started for the started for the started to punt

... Also had lumble recovery following sack by Roger Jones at Houston, but lost the ball to Oilers recovery later on the play.... Led line with 2 solo tackles in Oct. 19 win at Pittsburgh Had season-high 3 solos in Dec. 17 start at Cleveland ... Played more than 40 snaps in 3 of last 4 games ... Played on FG rush unit on special teams.

COLLEGE: Showed great potential at San Diego State, but injuries and inconsistency hurt his total production ... Best year was 1992 junior season, when he had 2 sacks, 6 tackles-for-loss and three forced fumbles, along with 26 tackles... Played nose tackle as freshman in 1990. PERSONAL: Born in Winston-Salem, N.C. ... Attended high school in Ansonia, Conn., where he was a two-way tackle as a junior and senior, and All-State as a senior Psychology major at San Diego State, Full name is Ramondo Antonio Stallings.

RAMONDO STALLINGS' STATISTICS

			De	efens	е				
YEAR	TEAM	G-S	TKL	AST	TOT	ACKS- YDS	INT- YDS	FF	FR- YDS
1994	Cincinnati	6-0	1	0	1	0-0	0-0	.0	0-0
1995	Cincinnati	13-2	14	2	16	1-18	0-0	1	1-0
1996	Cincinnati	13-3	10	4	14	2-6	0-0	2	0-0
CARE	ER	32-5	25	6	31	3-24	0-0	3	1-0



EDDIE SUTTER – LB

THE PLAYERS

Ht: 6-3 Wt: 239 College: Northwestern 5th year in NFL

1996 Games-Starts: 16-4 (Balt.) Career Games-Starts: 62-4 Acquired: UFA (Balt.) '97 Birthdate: 10/3/69

With a history of playing well against Cincinnati, Sutter moves to Bengals via unrestricted free agency after four seasons with Ravens/ Browns ..., A special teams standout, he started four games on defense for Ravens in '96 and wound up 10th on defensive tackle chart ... Led Browns in special teams tackles from 1993-95, and tied for third last season Contract status as of 6/23/97: In first season of two-year deal.

COACH MARK DUFFNER SAYS: "Watching Eddie on film from the past few years, you have to be impressed with his production, especially being at the top of the special teams every year in tackles. He's an intelligent player who's at his best against the run. He'll play the 'buck' linebacker, the closed side on the inside."

1996 RECAP: Started four of last six games for Ravens ... Started at ILB in 3-4 defense in Games 11-12 and 14, and at MLB for injured Ray Lewis in Game 15 ... Played as reserve in Games 1-10, 13 and 16.

1996 HIGHLIGHTS: Closed season impressively for Ravens, with 10 tackles in start Dec. 8 at Bengals, and 11 tackles with a pass defensed in start Dec. 15 at Carolina ... Also played well against Bengals on Nov. 3 in Baltimore, collecting 2 goal-line tackles with short yardage defense ... In victory Oct. 29 vs. Rams, stuffed RB Lawrence Phillips on three straight tries from one-yard line in first quarter, with biggest hit coming on 4th down ... Made first NFL start Nov. 17 at S.F. and had 8 tackles, plus 2 on special teams ... Made three stops in goal-line defense Sept. 15 at Houston ... His 46 tackles (25 solo) ranked 10th on the defense Tied for third on special teams with 11 tackles for season.

PREVIOUS SEASONS — 1992: Signed May 1 with Minnesota as rookie free agent ... Released by Vikings on Aug. 25 ... Signed Sept. 9 to Browns practice squad, and spent most of season on practice squad, though he was inactive on regular roster for one game ... Released to tree agency after the season ... Did not accrue a year's credit toward NFL free agency. 1993: Signed Feb. 22 as free agent by New England ... Recorded 9 tackles in preseason for Patriots, but waived Aug. 29 and acquired by Cleveland on waiver claim on Aug. 30 ... Played in 15 games for Browns, and led team with 19 special teams tackles ... Had 2 solo tackles inside-20 on kickoff coverage Oct. 17 at Bengals. 1994: Tied Bennie Thompson for Browns' lead in special teams tackles (21) ... Led

- 129 -

(Eddie Sutter - cont'd)

special teams in playoffs with 5 tackles in two games ... Awarded special teams game ball for performance Nov. 27 vs. Houston, when he had 3 tackles and played key role in helping Browns retain possession on Houston onside kick ... Had 3 solos on special teams in victory Nov. 13 at Philadelphia. **1995:** Topped the Browns' special teams tackles chart for third straight season, registering 21 to tie Louis Riddick for team lead ... Had 2 tackles with defense Dec. 17 as Browns beat Bengals in final game at Cleveland Stadium ... Had career-high 5 special teams tackles (4 solo) ... Had 2 tackles (1 solo) on kickoff coverage Sept. 10 vs. Cleveland, helping coverage unit earn a game ball.

COLLEGE: Four-year starter at Northwestern, and left program with 441 career tackles, second most in Wildcat annals ... Named Big Ten Freshman of the Year in 1988... Also punted (219 kicks, 40.2 avg.).

PERSONAL: Hometown is Peoria, III. ... Attended Richwoods HS, where he was USA Today second-team All-American FB ... Also all-conference in baseball and basketball ... Holds degree from Northwestern in organizational studies ..., Brother, Dan, was LB on Northwestern's Rose Bowl team ('95 season), and father, Ken, played for Illinois ... Hobbies include tennis, racquetball, volleyball ... Full name is Edward Lee Sutter.

EDDIE SUTTER'S STATISTICS

			D	eten	se				
YEAR	TEAM	G-S	TKL	AST	TOT	SACKS- YDS	INT- YDS	FF	FR- YDS
1993	Cleveland	15-0	0	0	0	0-0	0-0	0	0-0
1994	Cleveland	15-0	2	1	3	0-0	0-0	0	0-0
1995	Cleveland	16-0	0	0	0	0-0	0-0	0	0-0
1996	Baltimore	16-4	25	21	46	0-0	0-0	0	0-0
CARE	ER	62-4	27	22	49	0-0	0-0	0	0-0

MISCELLANEOUS STATISTICS: Passes Defensed (2) — 1996 (2). Special Teams Tkl.-Ast.-Tot. (40-32-72)—1993 (9-10-19), 1994 (10-11-21), 1995 (13-8-21), 1996 (8-3-11). Special Teams Misc. — 1996 (1 FR for 0 yards).

			115		Rave	BY-GAMI ns)			
OPPONENT	TKL	AST	т		CKS- YDS	INT- YDS	PD	FF	FR- YDS
Dakland al Pittsburgh	0	0		0	0-0 0-0	0-0	0	0	0-0 0-0
at Houston New Orleans New England	D	D		0	0-0	0-0 0-0 0-0	0	0	0-0
at Indianapolis	0	20		2	0.0	0-0	0	0	0.0
St. Louis Cincinnati	-2	124		32	0.0	0-0 0-0	0	0	0-0
at Jacksonville at San Francisco Jacksonville		050		8	0-0	0-0 0-0 0-0	0.0	0	0-0 0-0
Pittsburgh at Cincinnati	-27	C II		3	0-0	0-0 0-0	0. Q	0	D-0 0-0
at Carolina Houston	5	5 0		11	0-0	0-0 0-0	0	0	0-0
TOTALS	25	21	4	16	0-0	0-0	2	0	0-0
	-	— F			ASON				
			0)efen	se				
YEAR TEAM	1	G-S 1	KL	AST	TOT	SACKS- YDS	INT- YDS	FF	FR- YDS
1994 Cleveland	6	2-0	0	0	0	0-0	0-0	Ó	0-0



STEVE TOVAR - LB

THE PLAYERS

Ht: 6-3 Wt: 244 College: Ohio State 5th year in NFL

1996 Games-Starts: 13-13 Career Games-Starts: 59-52 Acquired: D3 '93 (59th overall) Birthdate: 4/25/70

Fleet LB, known for superior pursult skills, faces comeback challenge after suffering knee injury in Game 13 of '96 that shelved him for remainder of season ... Progress in off-season rehab rated excellent, and expected back in action during '97 training camp ... Was headed for a third straight team tackling title last season before the injury. Finished second in tackles (118) for season despite missing three games, and still led the team in solo tackles (77, including 2 for losses) ... Had career-high 4 interceptions, and tied previous career high with 3 sacks ... Contract status as of 6/23/97: In second season of a fouryear deal.

COACH DICK LeBEAU SAYS: "Coming out of mini-camp, we're all pleased with the progress Steve has made in rehabbing his knee injury. The doctors are very optimistic, and there's no doubt that Steve has previously established himself as a quality NFL linebacker. We're looking forward to having him in there for us."

1996 PARTICIPATION: Started in Games 1-13 ... In 12 games for which he was fully healthy, played 96.4% of defensive snaps (768 of 796), and played every defensive snap in 9 games ... Suffered torn left knee ligaments (ACL and MCL) in third quarter of Game 13, Dec. 1 at Jacksonville ... Placed on injured reserve Dec. 2, missing final 3 games ... Underwent surgery Dec. 11.

1996 HIGHLIGHTS: Through the 12 games in which played the full game, Tovar had 18 more solo tackles than any other player (74 to Bo Orlando's 56) ... Led team with 10 tackles (7 solo) Sept. 1 at St. Louis, and fied for team lead in passes defensed (4) ... Helped clinch victory Sept. 15 vs. New Orleans with fourth-quarter interception and 13-yard return; also led team vs. Saints with 8 tackles (3 solo) and led team with 3 passes defensed ... Led team with 12 tackles (10 solo) Sept. 29 vs. Denver ... Registered season-high 11 solos Oct. 6 vs. Houston. with 13 total stops ... Sacked Steve Young for 5 yards in first quarter and intercepted Elvis Grbac pass in second guarter on Oct. 20 at San Francisco; led learn in tackles with 13 at 49ers, including 5 solos and 1 tackle-for-loss ... Led team with 12 tackles (9 solo) in comeback victory Nov. 3 al Baltimore ... Sacked Jim Kelly for 10-yard loss Nov. 17 at Buffalo ... Helped seal victory Nov. 24 vs. Atlanta with his second interception of the game, a 4th-guarter theft against Bobby Hebert returned 5 yards to Falcons' 25-yard line; also had 2nd-quarter interception vs. Falcons (against Browning Nagle), and 7 solo tackles, 1 pass defensed and a deflected pass ..., Before suffering knee injury Dec. 1 at Jacksonville, had sack against Mark Brunell, stopping Brunell for no gain on third-and-one play to force Jaguars punt; also had a tackle-for-loss and a deflected pass at Jaguars ... Played 129 special teams snaps.

COACH MARK DUFFNER SAYS: "Steve has excellent strength and explosiveness, and looking at films, you can see he's been a real force for this defense, a leader. He'll play our 'buck' linebacker, the closed side on the inside, and we think he'll make the transition to a 3-4 scheme very well,"

- 131 -

(Steve Tovar - cont'd)

PREVIOUS SEASONS — 1993: First of two Bengals' draft picks In third round: was 59th overall pick . Gained starting position in Game 8 vs. Pittsburgh and held it the rest of the season; played at both the strong and weak-side inside positions in the 3-4 defense ... Finished fourth on team in tackles (85) despite not starting until mid-season

..... Led special teams in tackles on press box stats (11) and in coaches' system (22); also led special teams in total hits (99) ... Injuries opened door for him to play 49 of 65 defensive snaps in his NFL debut at Cleveland Sept. 5, and he responded with seven tackles ... Played 63.9 percent of defensive snaps for the season, but played 95 percent (305 of 321) over last five games ... Was in double figures for tackles in Games 13-14-15 (12-11-12), and had nine stops in season finale ... Had first pro interception Nov, 14 vs. Houston, oll Cody Carlson. 1994: Won team tackling race by 20 over Darryl Williams (122-102) ... Played 93% of defensive snaps (979 of 1053) and played more special teams snaps (182) than any other regular starter ... Played every defensive snap in nine games, including stretch of seven straight (Games 8-14) ... Led team in tackles in four games (at SD, vs. NE, at Den., at Giants), and tied for team lead in two others ... Had 13-yard sack Oct. 16 at Pittsburgh and also had a sack at Cleveland and vs. Philadelphia ... Had 14-yard interception Dec. 11 at Giants. ... Top tackling game was 13 (10 solos) Dec. 4 vs. Pittsburgh ... Had 10 tackles vs. New England and at Giants ... Had at least 4 tackles in every game ... One of eight Bengals to start all 16 games. 1995: Praised in coaches' reports for a season marked by "remarkable effort," Tovar weathered a series of injuries and still won his second straight team tackling title, by 99-98 over FS Darryl Williams

... Played in only one preseason game due to broken left hand, and had to play first 6 regular season games with left hand in fully enclosed "club cast" ... Played every delensive snap in first 7 games ... Suffered torn knee cartilage in Game 8, Oct. 29 vs. Cleveland, bul returned to action after missing 15 snaps ... Underwent arthroscopic knee surgery Nov. 3, but missed only the Nov. 5 Oakland game, returning to play 46 of 70 detensive snaps in Nov. 12 win at Houston ... Played every snap. in next 3 games, but diagnosed following Dec. 3 game at Green Bay with small fracture in right hand ... Cumulative effect of hand and knee injuries limited him to 53 of 138 snaps in games 14-15, and he was held out of action Dec. 24 vs. Minnesota Led team in tackles in 3 games (Sept. 17 at Seattle, Oct. 8 at Tampa Bay, Dec. 3 at Green Bay), lied for team lead in 3 games (Sept. 3 at Indianapolis, Sept. 24 vs. Houston, Nov. 26 at Jacksonville) and led LBs in 2 other games (Oct. 19 at Pittsburgh, Nov. 12 at Houston) ... Had 1-yard sack and forced fumble, recovered by Bengals' Ricardo McDonald, on Mark Brunell in 4th quarter of Sept. 10 victory vs. Jacksonville ... Tied his career high, and tied team's best 1995 performance, with 13 solo and 14 total tackles Sept. 17 at Seattle ..., Led team with 9 tackles Oct. 8 at Tampa Bay and limited TE Jackie Harris, Bucs' leading receiver at the time, to 2 catches

Had 13-yard interception Oct. 29 vs. Cleveland's Eric Zeier ... Forced a fumble by Ryan Christopherson at Bengals 2-yard line in 1st quarter Nov. 26 at Jacksonville; Darryl Williams recovered for Cincinnati to preserve scoreless tie in eventual 17-13 Bengals win.

COLLEGE: Kodak first-team All-American during senior season at OSU ... Named first-team All Big Ten in his last three seasons ... Made The Sporting News "Freshman Honor Roll" following 1989 season ... A dominant college force, particularly against the inside run.

PERSONAL: Hometown is Elyria, Ohio ... Attended Elyria West HS Off-season residence is Columbus, Ohio Hobbies include swimming, jet skiing, travel, chess and weightlifting Full name is Steven Eric Tovat.

STEVE TOVAR'S STATISTICS

			De	efens	е				
						SACKS-			FR-
YEAR	TEAM	G-S	TKL	AST	TOT	YDS	INT	FF	YDS
1993	Cincinnati	16-9	72	13	85	0-0	1	1	0-0
1994	Cincinnati	16-16	95	27	122	3-23	1	2	2-0
1995	Cincinnati	14-14	77	22	99	1-1	1	2	0-0
1996	Cincinnati	13-13	77	41	118	3-15	4	0	0-0
CARE	ER	59-52	321	103	424	7-39	7	5	2-0
			Inter	cepti	ons				
YEAR	TEAM		NO	YD	S	AVG	L	G	TD
1993	Cincinnati	1	1		0	C	-	-01	0
1994	Cincinnati		1		14	14.0	1	14	0
1995	Cincinnati		1		13	13,0		13	0
1996	Cincinnati		4		12	10,5	2	24	0
CARE	R		7	f	59	9.9	2	4	0

THE PLAYERS


MISCELLANEOUS STATISTICS: Passes Defensed (23) — 1993 (5), 1994 (3), 1995 (5), 1996 (10). Kickoff Returns No.-Yds. (1-8) — 1994 (1-8). Special Teams Tkl.-Ast.-Tot. (17-0-17) — 1993 (11-0-11), 1994 (5-0-5), 1996 (1-0-1).

TOVAR'S 1996 GAME-BY-GAME

OPPONENT	TKL	AST	TFL*	тот	SACKS- YDS	INT- YDS	PD	FF	FR- YDS
at St. Louis	7	3	0	10	D-0	0-0	- 4	0	0.0
at San Diego .	7	1	0	8	D+0	0-0	0	D	0-0
New Orleans	3	5	0	8	0-0	1-13	3	D	0-0
Denver	10	2	0	12	0+0	0-0	0	0	0-0
Houston		2	0	13	0+0	0.0	0	D	0-0
at Pittsburgh		- 14	0	7	D-0	10-01	0	D	0.0
at San Francisco	- 5	7	1	13	1.5	1-0	1	0	0-0
Jacksonville		4	0	7	0.0	0.0	0	0	0-0
at Baltimore		3	0	12	0-0	0-0	0	D	0.0
Pittsburgh	- 5	3	0	8	0+0	0-0	0	0	0-0
at Buffalo	3	6	0	9	1-10	0.0	0	0	0-0
Atlanta		0	0	7	D+0	2.29	1	D	0-0
at Jacksonville	2	1	1	4	1.0	0-0	Ť	0	0.0
Ballimore	IN.	JURED	RESERV	E					
at Houston			RESERV						
Indianapolis			RESERV						
TOTALS	75	41	2	118	3-15	4-42	10	0	0-0

NOTE: Tackles for loss (TFL) count as sole tackles (TKL) in pareer statistics.





Expert deep snapper enjoyed third straight excellent season snapping for punts in '96, and logged his first full season as snapper on place klcks ... Bengals special teams Player of Week for snapping combined with punt coverage in win over Atlanta ... Late discovery by NFL scouts, Truitt was in his first pro football training camp in 1994, when he made Bengals roster at age 28 to become NFL's oldest rookie in 48 years Contract status as of 6/23/97: In second season of a three-year deal.

COACH AL ROBERTS SAYS: "We know Greg's story — six years in the executive world and then coming out as a long snapper. But he always was a long snapper, he was just displaced, and if he's not already

- 133 -

(Greg Truitt - cont'd)

the best one in the NFL, he will be by the end of the year. I'm looking forward to working with him, and not just in snapping. He's got the ability and the intensity to be the leading tackler on our punt team."

1996: Played every game for the third straight season ... In 80 snaps to P Lee Johnson, had no serious miscues ... One snap Dec. 22 vs Indianapolis was low enough to briefly touch the ground, but was handled cleanly by Johnson for punt of 44 yards ... Truitt has had 229 punt snaps in Bengals career, and the other 228 all have been in good-to-perfect location for punter to handle ... Precise snapping helped Johnson post career-best punting average (45.4) ... As place-kick snapper. Truitt helped K Doug Pellrey to 41-for-41 reading on PATs and to 23-oI-28 FG performance which pushed Pelfrey into NFL's all-time FG accuracy lead (81.25%) ... Had 6 tackles (5 solo) on punt coverage, and earned coaches' rating as special learns Player of the Week for combined snapping and coverage in victory Nov. 24 vs. Atlanta ... Earned special tearns Hit of the Week from coaches for hit on Darrius Johnson on punt coverage work Sept. 29 vs. Denver.

PREVIOUS SEASONS — 1994: Signed April 6 as rookie free agent ... Upon making 53-player roster, became the NFL's oldest rookie (age 28) since Otis Douglas made debut at 34 for the 1946 Philadelphia Eagles ... Played full season with no mistakes on punt snaps ... Credited in coaches' stats with 17 "total hits" on punt coverage team, secondmost on unit ... Had 13 tackles (8 solo) on punt coverage in coaches' stats, and 6 tackles (4 solo) in press box special teams stats ... Helped set up game-winning FG Nov. 6 at Seattle by teaming with Roger Jones to down a 64-yard punt at Seahawks 2 during OT ... Backup snapper on field goals, and saw spot duty on KOR unit. **1995:** Snapped on 70 Bengals punts without having a snap bounce or sail over the punter ... Ran total for career to 149 punt snaps without a miscue ... Aided P Lee Johnson's second-place NFL finish in net punting average (38.6) ... Tied for third on punt coverage unit in coaches' statistics with 4 tackles (3 solo, 1 assist) ... Credited with 2 special teams tackles in press box stats.

COLLEGE: Played in national tille games each of his first two years at Penn State, losing to Oklahoma in Orange Bowl following '84 season and beating Miami in Fiesta Bowl following '85 season ... Finished Penn State career in 1988, after not playing in '87 season ... Came to Penn State as a strong safety, but also played fullback and on special teams.

PERSONAL: Hometown is Sarasota, Fla., where he attended Riverview HS, and where he still resides during the off-season ... Holds degree in criminology from Penn State ... Works in pro athletes' outreach for Athletes in Action ... Has done benefit work for cystic fibrosis organizations, for Doug Pelfrey's Kicks for Kids, and for the D.A.R.E. program of drug abuse education in schools ... Motivational speaker to elementary, junior high and high school students ... Hobbies include golf, fishing, tennis and reading ... A leader among Bengals players in rallying public support for the tax measure to fund new Bengals stadium ... Has 20 years experience in the hotel/restaurant industry... Single.

GREG TRUITT'S STATISTICS

GAMES (48): 1994 (16), 1995 (16), 1996 (16).

MISCELLANEOUS STATISTICS: Special Teams Tkl.-Ast.-Tot. (10-5-15) — 1994 (4-3-7), 1995 (1-1-2), 1996 (5-1-6).



TOM TUMULTY – LB

Ht: 6-3 Wt: 247 College: Pittsburgh 2nd year in NFL

1996 Games-Starts: 16-3 Career Games-Starts: 16-3 Acquired: D6 '96 (178th overall) Birthdate: 2/11/73

Late-round draft pick proved a valuable addition in '96, subbing for injured MLB Steve Tovar in final 3 games and leading LB corps in tackles in two of those contests ... Bengals were 3-0 in his three starts ... Lived up to college reputation as a strong force against the run and showed promise as zone pass defender ... Could play either inside LB position this season as Bengals switch to 3-4 scheme ... Contract status as of 6/23/97: In final season of a two-year deal.

COACH MARK DUFFNER SAYS: "Tom is a physical player who closed last season with several very good games for the Bengals. He could play either of our two inside linebacker positions, but he'll probably start camp on the closed side rather than the open side. He's a very tough run player who's not going to get pushed around in heavy traffic."

1996 PARTICIPATION: Played as reserve in Games 1-13 Started in Games 14-16.

1996 HIGHLIGHTS: Made first NFL start in victory Dec. 8 vs. Baltimore, and led LBs with 5 tackles (all solo) while adding 2 passes defensed ... Led LBs again Dec. 15 at Houston, with 8 tackles (5 solo) and excellent zone pass coverage ... Had season-high 6 solos and 8 total tackles in season finale Dec. 22 vs. Indianapolis, made line calls for the front seven vs. Indy and played a major role as Colts were held to 266 net yards, including just 35 rushing on 19 carries ... Prior to Steve Tovar's injury, saw his most significant scrimmage action on Sept. 8 at San Diego, playing 22 second-half snaps and recording 6 tackles (4 solo) ... Played 162 special teams snaps, second-most among LBs ... Ranked 5th on team in special teams tackles with 12 (7 solo) and had 1 forced fumble on special teams.

COLLEGE: Left Pitt as school's No. 3 all-time tackler (404), and was known as an emotional leader on defensive unit ... First-team All-Big East as a senior, recording 116 tackles and 12 tackles-for-loss... Knee injury as a junior forced him to miss two games and miss parts of five others, but he still linished as semi-finalist for Dick Butkus Award, given to nation's top college LB ... Named a Sophomore All-American in 1993 by *Football News*.

PERSONAL: Hometown is Penn Hills, Pa. ... Legal studies major at Pitt ... Full name is Thomas Patrick Tumulty ... Last name is pronounced "TUM-ul-tee."

	Т	OM TI				ATISTICS	i		-
YEAR	TEAM	G-S		Defen AST	SE TOT	SACKS- YDS	INT- YDS	FF	FR- YDS
1996	Cincinnati	16-3	21	8	29	0-0	0-0	0	0-0

THE PLAYERS

OPPONENT	TKL	AST	TFL.	тот	SACKS- YDS	INT- YDS	PD	FF	FR- YDS
at St. Louis	0	ŋ	0	0	0-0	0-0	0	Ő	0-0
at San Diego	4	.2	õ	6	0-0	0-0	0	0	0-0
New Orleans	0	Ū.	0	- OT	0-0	D-0	ũ.	0	0-0
Denver	0	0	0	0	D-0	D-0	0.	0	0+0
Houston	0	0	0	-0	0-0	0-0	0	0	0-0
al Pittsburgh	0	0	ū	- UT	0.0	0-0	0.	0	0-0
al San Francisco	0	0	0	.07	0-0	0-0	0.	0	0-0
Jacksonville .	0	0	0	0	D-0	0=0	0.	0	0-0
at Baltimore	0	0	0	D	D-0	0-0	0	0	0-0
Pittsburgh	0	0	0	0	0-0	0-0	0	0	0-0
at Bulfalo	Ű	0	0	10	0-0	0-0	0	0	0-0
Atlanta	.0	Ū	0	D.	0-0	D-0	0	0	0-0
at Jacksonville	1	1	0	-2	0-0	0-0	.0.	0	0-0
Baltimore	5	0	0	5	0-0	0-0	2	0	0+0
at Houston	5	3	0	8	0+0	D-0	0	0	0/0
Indianapolis	6	2	0	8	0-0	0-0	.0	0	0-0
TOTALS	21	8	0	29	0-0	0-0	2	0	0-0

NOTE: Tackles for loss (TFL) count as solo tackles (TKL) in career statistics.



MELVIN TUTEN – T

Ht: 6-6 Wt: 315 College: Syracuse 3rd year in NFL

1996 Games-Starts: 16-7 Career Games-Starts: 32-9 Acquired: D3 '95 (69th overall) Birthdate: 11/11/71

Big tackle with good athletic ability, Tuten seeks to rejoin starting lineup after losing LT job after six games in '96 to Bengals' top draft pick Willie Anderson Also used as an extra tight end in short yardage situations, he has two career catches, one for a TD Contract status as of 6/23/97: In linal season of a three-year deal.

COACH PAUL ALEXANDER SAYS: "Melvin is a talented guy, but he faces a challenge this year to become a more consistent player and come into his own. If that happens, the future looks bright for both Melvin and the Bengals."

1996: Started Games 1-6 at LT ... Started Game 15 at RT for injured Joe Walter ... In reserve role for Games 7-14 and 16 ... Credited in coaches' evaluations with good pass-blocking against DE Marco Coleman on Sept. 8 at San Diego, and with effective job against Renaldo Turnbull on Sept. 15 vs. New Orleans ... Had 1 "pancake" block in coaches' ratings in each of first three games ... Also had 1 pancake Dec. 15 at Houston and Dec. 22 vs. Indianapolis ... Played 85 special teams snaps, most on the team among offensive linemen.

1995: Playing as short-yardage TE, made leaping grab in end zone for 3-yard TD catch from Jeff Blake on Sept. 10 vs. Jacksonville Credited by coaches for effective pass-blocking work against top rushers Greg Lloyd and Kevin Greene in both games against Pittsburgh ... Had 9-yard reception Nov. 19 vs. Pittsburgh, gaining 1st down at Steeler 7 to help set up a TD Played 40 snaps Dec. 3 at Green Bay; cited for strong job against DE Sean Jones Played every offensive snap as starter at T in victories Dec. 10 vs. Chicago and Dec. 24 vs. Minnesota.

COLLEGE: Started his Syracuse career as a TE, but switched to LT during 1992 season and started at LT in '93 & '94... Had 51 knockdown blocks as a junior, and credited with 44 more as a senior when he also helped pave way for an average 200.9 rushing yards per game _____ Helped offense to an average 392.5 total yards in '93, including 514 yards vs. East Carolina _____ Redshirted in '91; played next four seasons,

136 -

PERSONAL: Hometown is Washington, D.C. ... Attended Woodrow. Wilson HS ... Also named high school MVP in basketball ... Sociology major at Syracuse ... Full name is Melvin Eugene Tuten, Jr.

MELVIN TUTEN'S STATISTICS										
			Receiv	ing						
YEAR	TEAM	G-S	NO	YDS	AVG	LG	TD			
1995	Cincinnati	16-2	2 2	12	6.0	9	1			
1996	Cincinnati	16-7	0	0	-	-	Ū			
CAREE	R	32-9 2 12 6.0		9	1					
			Scori	ng						
YEAR	TEAM	TDs	TD-R	TD-P	TD-Rt	2-PtC	PTS			
1995	Cincinnati	1	0	1	0	0	6			
1996	Cincinnati	0	0	0	0	0	0			
CAREE	CAREER		0	1	0	0	6			



GUNNARD TWYNER – WR

THE PLAYERS

Ht: 5-10 Wt: 165 College: Western Illinois 1st year in NFL*

1996 Games-Starts: 0-0 Career Games-Starts: 0-0 Acquired: CFA '96 Birthdate: 7/14/73

Known in college as a superb route-runner, Twyner seeks first NFL playing time after spending rookie season on Bengals practice squad ... Set Western Illinois and Gateway Conference records with 144 receptions (in three seasons) and catches in 33 consecutive games Has lined up as an inside receiver and made catches in heavy traffic, which could make him valuable in multiple-WR pro sets Contract status as of 6/23/97: In linal season of a two-year deal.

COACH JOHN GARRETT SAYS: "Gunnard has fine speed and excellent quickness, a tremendous ability to change direction. He just needs to get a little stronger and keep learning on things like release techniques and route techniques. On special teams, he has the potential of developing that unique knack that some players have to block kicks."

1996: Signed April 23 as college free agent ... Played in first 3 preseason games, with 1 reception, for 43 yards and TD from QB Kerry Joseph in preseason opener vs. Indianapolis ... Had 2 solo special teams tackles in preseason ... Waived Aug. 21, and signed Aug. 26 to Bengals practice squad ... On practice squad for entire 1996 regular season.

COLLEGE: Had 831 receiving yards as a senior, including 164yard game on 8 catches vs. SW Missouri State ... Left WIU with school record 2243 career receiving yards ... Scored a team-high 8 TDs as a junior while compiling career-best 852 yards ... Set WIU and Gateway Conference records with 4 TD catches in a game, vs. Buffalo in 1994.

PERSONAL: Hometown is Bettendorf, Iowa ... Attended Pleasant Valley HS ... Resides in Sunshine, Fla., during the off-season ... Holds bachelor's degree from Western Illinois.

Twyner did not earn an accrued year of experience toward NFL free agency in 1996, because he was not on the 53-player roster, the injured reserve list or the PUP list for the required minimum of six games. He is designated a first-year player in 1997.

137 -



KIMO VON OELHOFFEN - NT

Ht: 6-4 Wt: 305 College: Boise State 4th year in NFL

1996 Games-Starts: 11-1 Career Games-Starts: 35-2 Acquired: D6 '94 (162nd overall) Birthdate: 1/30/71

Acquired: D6 '94 (162nd overall) Birthdate: 1/30/71 Strong and stocky, von Oelhoffen could benefit from Bengals' switch 3-4 defense ______ Enters training camp among the primary candidates.

to a 3-4 defense ..., Enters training camp among the primary candidates to fill nose tackle position ... Finished impressively in '96, and wound up more than doubling his previous career high in tackles ... Also broke into NFL sack column for the first time ... Contract status: One-year contract for 1997.

COACH DICK LeBEAU SAYS: "Particularly on plays where we aren't using a lot of movement, we need a strong player who can hold down the middle of our defense. Kimo has shown some ability to do that in the film we've seen, and that would probably be where he's most valuable to us."

1996 PARTICIPATION: Played as reserve in Games 2-3, 5-6, 9-10, 12-14 and 16 ... Started Game 15 at Houston at RDT for injured Tim Johnson On weekly inactive list for Games 1, 4, 7-8 and 11 ... Inactive status for Game 7 at San Francisco due to shoulder strain.

1996 HIGHLIGHTS: His 17 tackles, including 14 solos and 1 forloss, more than doubled total of 8 from 1995 season ... Came up big in starting assignment for Dec. 15 victory at Houston, taking part in 2 sacks and leading line with 7 tackles (5 solo and 1 for-loss); teamed with Tim Morabito to sack Chris Chandler for no gain in 3rd quarter, and teamed with Corey Sawyer to drop Steve McNair for 5-yard loss in 4th quarter; also had a deflected pass at Oilers ... Led line with 3 solo tackles Sept. 8 at San Diego, filling in at both tackle positions ... Led line with 3 solos in comeback victory Nov. 3 at Baltimore.

COACH TIM KRUMRIE SAYS: "Kimo played real strong at the end of last year. He's got quick hands, and he's a legitimate 300-pounder with the anchorability to hold down the middle of the line. A key for him is to stay healthy. He's had a tendency to be ahead of the group in training camp, and then to fall behind because an injury puts him out."

PREVIOUS SEASONS — 1994: Drafted by Bengals in 6th round (162nd overall) ... Had two solo tackles Sept. 11 at San Diego Played in Games 2-6, 10, 13 & 15 ... Inactive list for Games 1, 7-9, 11-12, 14 and 16. **1995:** Played as reserve in Games 1-3 and 5-16 ... Started at RDT in Game 4, Sept. 24 vs. Houston, for injured Keith Rucker ... Had 2 solo tackles in 3 games — Nov. 19 vs. Pittsburgh, Dec. 17 at Cleveland and Dec. 24 vs. Minnesota ... Had 2 tackles (1 solo) and a batted pass Nov. 26 at Jacksonville ... Had 2 games with more than 20 snaps — 22 on Sept. 10 vs. Jacksonville and season-high 46 on Dec. 24 vs. Minnesota ... Credited by coaches with major contribution on kickoff return team, where he was a starter most of the year.

COLLEGE: Began college career in 1990 at University of Hawali, but transferred to Walla Walla (Wash.) JC in 1991 and to Boise State in 1992 ... Played only half the season in '92 due to stress fracture in foot, but had 2 sacks, 4 tackles-for-loss and a fumble recovery... Slowed in senior season by a sprained ankle, but still had 4 sacks, 4 tackles-for-loss and 5 passes defensed.

138

PERSONAL: Hometown is Kaunakakai, Hawaii ... Attended Molokai HS ... Otf-season residence is Kennewick, Wash.... Married (wile Tondi) with one child, Jalyn ... Favorite hobbies are volleyball and basketball Product of a diverse background; his father is German-Hawaiian, and his mother is Hawaiian-Portuguese.

KIMO VON DELHOFFEN'S STATISTICS	KIM) VON	OELHOFFEN'S	STATISTICS
---------------------------------	-----	-------	--------------------	------------

			D						
YEAR	TEAM	G-S		AST		SACKS- YDS	INT- YDS	FF	FR- YDS
1994	Cincinnati	8-0	2	0	2	0-0	0-0	0	0-0
1995	Cincinnati	16-1	7	1	8	0-0	0-0	0	0-0
1996	Cincinnati	11-1	15	2	17	1-2.5	0-0	0	0-0
CARE	ER	35-2	24	3	27	1-2.5	0-0	0	0-0

MISCELLANEOUS STATISTICS: Passes Defensed (3) — 1995 (1), 1996 (2), Kickoff Returns No.-Yds. (1-10) — 1995 (1-10).



BRACEY WALKER - SS

THE PLAYERS

227

Ht: 6-0 Wt: 200 College: North Carolina 4th year in NFL

1996 Games-Starts: 16-16 Career Games-Starts: 39-30 Acquired: W (KC) '94 Birthdate: 10/28/70

A punishing tackler who throws himself full force at the ballcarrier, Walker played every game for first time in his career in '96 and finished 3rd on team in tackles with 116 ... Showed exceptional hustle despite playing much of the second half of the season with ankle problems ... Ranked fifth on defense in scrimmage snaps played (897) ... Major contributor on kickoff coverage despite starting defensive role ... Contract status as of 6/23/97: One-year contract for 1997.

COACH RAY HORTON SAYS: "Bracey's a very physical, tough strong safety who just needs to continue to grow as a player. He showed in college that he had the ability to be a really punishing tackler, and he's proven he can do it at the next level, too."

1996 PARTICIPATION: Started every game at SS ..., Played every snap in Games 3, 4, and 6-8.

1996 HIGHLIGHTS: Successfully opened Bengals' first defensive series of the season, forcing fumble from Rams' Lawrence Phillips on Sept. 1 at St. Louis (Artie Smith recovered for Cincinnati) Helped preserve season's first victory, Sept. 15 vs. New Orleans, with interception of Jim Everett pass late in third guarter and 35-yard return. to Saints' 18; set up Bengals field goal for 23-12 lead ... Credited with key QB pressure on Vinny Testaverde Dec. 8 vs. Baltimore as Bengals stopped tourth-and-goal pass play in final minute to preserve 21-14 victory ... Coaches rated victory Dec. 15 at Houston as Walker's top game of the year, as he had multiple punishing hits among 8 tackles (4 solo, 1 for-loss) Intercepted John Elway pass at goal line Sept. 29 vs. Denver, preserving 10-7 Cincinnati halftime lead; led secondary vs. Broncos with 7 tackles (5 solo) and noted in coaches' reports for punishing hits ... Had 15 tackles, team high for season, including 5 solos, Oct. 6 vs. Houston ... Had 9 tackles (5 solo) Oct. 13 at Pittsburgh. leading team despite having missed practice all week due to hip contusion ... Led team with 8 tackles (5 solo) in Bruce Coslet's head coaching debut Oct. 27 vs. Jacksonville ... Tied Bo Orlando for tackling

— 139 —

(Bracey Walker - cont'd)

lead Nov. 17 at Buffalo with 14 (5 solo) Twice earned coaches' Hit of the Week award on special learns for kickoff coverage, on Sept. 1 at St Louis and Dec. 15 at Houston.

PREVIOUS SEASONS - 1994: Drafted in 4th round by Kansas City (127th overall) ... Played in two games for Chiefs, with one special teams tackle ... Acquired by Bengals Oct. 12 on waivers ... Played for Cincinnati in Games 9-11 & 13-16 ... Inactive for Games 6-8 & 12 Productive player in season's second half on goal-line and short-vardage defenses, 1995: Took over starting SS role Had 2 INT in season opener at Indianapolis, first Bengal to record 2 in a game since James Francis vs. Detroit on Nov. 22, 1992; return of 23 yards set up 51-yard Bengals TD drive for 10-7 lead in 1st guarter; had 6-yard return in 3rd quarter ... Led team with 7 tackles (all solo) in Sept. 10 win vs. Jacksonville, and led team again with 9 tackles (7 solo) Oct. 1 vs. Miami Had INT and 23-yard return Nov. 5 vs. Oakland ... Ended Jacksonville's last chance with INT and 5-vard return in waning seconds of Nov. 26 game ... Consistently cited by coaches for solid run support In the 14 games for which he was active, he played 95.5% of defensive snaps (930 of 974) Saw action on all special teams units except FG squad; started most of the season on punt and punt return units ... Did not play Oct. 19 at Pittsburgh due to knee strain, and Dec. 24 vs. Minnesota due to neck soreness.

COACH DICK LeBEAU SAYS: "Bracey is not only strong and physical, he's got very good range in the secondary. He can get to where he needs to be and then make a physical play."

COLLEGE: Earned reputation as big-play man while starting final two seasons at UNC at strong safety Finished career with 263 tackles, 4 interceptions, 5 forced lumbles, 2 fumble recoveries and 6 blocked kicks ... First-team All-American honors from Football Writers Assoc. in 1993 Blocked 4 kicks as a senior, and led the team with 100 tackles ... Closed career with nine tackles vs. Alabama in the Gator Bowl.

PERSONAL: Born in Portsmouth, Va. ... Altended Pine Forest HS in Fayetteville, N.C. ... Scored 18 TDs as high school senior ... Offseason residence is in Spring Lake, N.C. ... Sociology major at North Carolina ... Hobbies include Sega video games and reading ... Full name is Bracey Wardell Walker.

	BRA	CEY WA	LKER	S STA	TISTICS	_	
		In					
YEAR	TEAM	G-S	NO	YDS	AVG	LG	TD
1994	Kansas City	2-0	0	0	_	_	0
	Cincinnati	7-0	0	0		-	0
1995	Cincinnati	14-14	4	56	14.0	23	0
1996	Cincinnati	16-16	2	35	17.5	35	0
CAREER		39-30	6	91	15.2	35	0
			Defens	se			
				1.1	SACKS-		FR-
YEAR	TEAM	TKL	AST	TOT	YDS	FF	YDS
1994	Kansas City	0	0	0	0-0	0	0-0
	Cincinnati	1	1	2	0-0	0	0-0
1995	Cincinnati	60	25	85	0-0	1	2-9
1996	Cincinnati	54	62	116	0-0	1	0-0

MISCELLANEOUS STATISTICS: Passes Defensed (15) — 1995 (13). 1996 (2). Special Teams Tkl.-Ast.-Tot. (6-1-7) — 1994 (1-0-1 K.C. 1-0-1 Cin.), 1995 (1-0-1), 1996 (3-1-4).

203

0-0

2

2 - 9

88

115

CAREER

OPPONENT	TKL	AST	TFL	TOT	SACKS- YDS	INT- YDS	PD	FF	FR- YDS
at St. Louis	3	3.	0	6	0-0	0-0	D	4	0-0
at San Diego	3	6	0	. 9	0-0	0-0	0	0	0-0
New Orleans	2	2	Ö	4	0-0	1-35	0	D	0-0
Denver	5	2	Ő.	7.	0-0	1-0	T	0	0-0
Houston	5	10	Ð	15	0-0	0-0	0	.0	0-0
at Pittsburgh	5	4	0	9	0-0	0-0	0	0	(T-D
at San Francisco	3	- 5	D	8	0-0	0-0	T	0	0-0
Jacksonville	4	3	D.	-8	0-0	0-0	0	0	0-0
at Baltimore	4	2	0	6	0-0	0-0	0	0	0-D
Pittsburgh	1	- 6	n.	-8	0-0	0-0	0	0	0-0
al Buffalo	5	9	0	14	0-0	0-0	0	0	0-0
Atlanta	Ť.	- 3	0.	4	0-0	0-0	0	0	0-0
at Jacksonville	2	4	0	Ĥ.	0-0	0-0	D	ũ.	0-0
Baltimore	2	1.1	ô	3	0-0	0-0	0	0	0-0
at Houston	4	3	1	8	0-0	0-0	D	0	0-0
Indianapolis		0	Ó	1	0-0	0-0	D	0	0-0
TOTALS	53	62	1	116	0-0	2-35	2	1	0-0

NOTE: Tackles for toss (TFL) count as solo tackles (TKL) in career statistics.



Ht: 6-7 Wt: 298 College: Texas Tech 13th year in NFL

1996 Games-Starts: 15-15 Career Games-Starts: 15-136 Acquired: D7a '85 (181st overall) Birthdate: 6/18/63

JOE WALTER

THE PLAYERS

A seventh-round Bengals draft choice in 1985, Walter enters '97 camp on the verge of tying Anthony Munoz for most seasons ever played by a Cincinnati offensive lineman (13) ... Provides valuable veteran influence for a predominantly young Cincinnati line ... One of the rare NFL cases to play successfully on two reconstructed knees, having suffered torn left anterior cruciate ligament in 1988 and torn right ACL in 1994 ... Has started 31 of 32 games since his return from second knee surgery ... Contract status as of 6/23/97: In final season of a twovear deal.

COACH PAUL ALEXANDER SAYS: "Joe has been a tough, physical player for the Bengals for a number of years, and he's a great example for the younger guys on our line. He enjoys the game, but he works hard. His study habits against individual opponents are excellent, and you can bet that every week, he knows the right techniques for counteracting what the other guy does best."

1996 PARTICIPATION: Started at RT for Games 1-14 and 16 ... Active but DNP for Game 15 at Houston, due to ankle injury... Played 1001 scrimmage snaps, one of five players to reach the 1000 mark ... Played every offensive snap in 11 games.

1996 HIGHLIGHTS: Graded "excellent" by coaches for overall work in victory Sept. 15 vs. New Orleans ... Also graded particularly high for next two games, Sept. 29 vs. Denver and Oct. 6 vs. Houston ... High grade for pass-blocking work against Cornellus Bennett and Lester Archambeau in victory Nov. 24 vs. Atlanta ... Credited with 2 "pancake" blocks Dec. 1 at Jacksonville as offense rolled for season-high 485 yards ... Had his highest overall grade of the season to that point on Dec. 8 vs. Baltimore ... Missed next game with ankle injury, but came back to top his grade of Dec. 8 in the Dec. 22 season finale vs. Indianapolis.

PREVIOUS SEASONS — 1985: Drafted by Bengals in 7th round (181st overall) ... Saw action in 14 games, playing as backup to RT Mike Wilson. 1986: Made first NFL start Oct. 26 at Pittsburgh, and wound

(Joe Walter - cont'd)

up starting 8 of season's last 9 games, 1987: Started every game, except for three games played mostly by strike replacements. 1988: Started every regular-season game for eventual AFC champions, but was felled by forn ACL in left knee in season finale Dec. 17 vs. Washington Missed the playoffs and Super Bowl XXIII. 1989: Rehab from 1988 knee injury kept him out the first six games, but he came back to play the next 10 and start 7 of those as Bengals won a second straight NFL rushing litle. 1990: Started every game and two playoff games as Cincinnati won AFC Central Division title. 1991: Problems with an irregular heartbeat slowed him in November, but he missed only one game and two starts on the season, and the condition did not prove serious. 1992: Started every game. 1993: Started every game for the third time in four seasons Led team with 1001 offensive snaps played. 96.3% of team season total ... Played every offensive snap in 13 games ... Started Games 2-6 at LT, replacing injured Kevin Sargent ..., Returned to regular RT job for Games 7-16, 1994: Was starting RT throughout training camp until Aug. 20, when he suffered torn ACL in right knee in preseason game at Philadelphia ... Placed on injured reserve Aug. 23 ... Underwent knee surgery Sept. 7 ... Spent season in rehab and was declared ready for 1995 training camp. 1995: Played 975 of a possible 977 offensive snaps in first year back after right knee surgery... Started every game at RT ... Helped line to best sacks-allowed performance (1.56 per game) in Bengals history ... Ranked second to Darrick Brilz among linemen in "pancake" blocks (6) ... His snaps played were second to Brilz' 976 ... Had increased responsibility for line calls in second half of season, taking over duty from injured Bruce Kozerski ... Opened season with fine performance Sept. 3 vs. Indianapolis' Tony Bennett ... Dominant throughout game in 17-13 victory Nov. 26 at Jacksonville

..., Physical performance helped key victory Dec. 10 vs. Chicago Rebounded for a good performance against a former nemesis, Rob Burnett, on Dec. 17 at Cleveland.

DE JOHN COPELAND SAYS: "I talk to Joe during practice. I try to make him laugh. I try to get him to talk back. But Joe is an older guy. He doesn't talk to you. He plays football."

COLLEGE: Starter for three seasons at Texas Tech (1982-84) ... Diligent work in weight room helped him add 45 pounds during his college years and earn consideration for NFL draft.

PERSONAL: Hometown is Garland, Texas ... Attended North Garland HS ... Married (wife Belinda) with two children: Tyler, 10, and Taylor, 6 ... Off-season residence is Florence, Ky. ... Hobbies include golf and being with family ... Full name is Joseph Follmann Walter, Jr.

JOE WALTER'S STATISTICS

GAMES-STARTS (161-136): 1985 (14-0), 1986 (15-8), 1987 (12-12), 1988 (16-16), 1989 (10-7), 1990 (16-16), 1991 (15-14), 1992 (16-16), 1993 (16-16), 1994 (0-0), 1995 (16-16), 1996 (15-15).

— POSTSEASON —

GAMES-STARTS (2-2): 1990 (2-2).

TRIPLE FIGURES, TWICE

The 1995 season marked the only time in Bengals history that two players scored 100 or more points. Kicker Doug Pelfrey scored 121, setting a season record, and receiver Carl Pickens scored 102, setting a club mark for non-kickers.

142



ERIK WILHELM - QB

Ht: 6-3 Wt: 217 College: Oregon State 8th year in NFL

1996 Games-Starts: 3-0 Career Games-Starts: 22-1 Acquired: UFA (NY Jets) '96 Birthdate: 11/19/65

A veteran of seven seasons in Bengals system, Wilhelm returns after spending '96 in No. 2 QB role behind Jeff Blake ... Accurate thrower with good recognition skills and good command of huddle ... Contract status as of 6/23/97: In final season of a three-year deal.

COACH KEN ANDERSON SAYS: "Erik hasn't seen a lot of action, but there's a reason he's been here. He's a veteran quarterback who knows how to run an offense — particularly this one — and he'll put the ball in the receiver's hands. If you need him, he's ready."

1996 PARTICIPATION: Signed Feb. 21 with Bengals as unrestricted free agent ... (Had started 1995 season with Bengals, but finished it with N.Y. Jets; details below.) ... Active as Bengals No. 2 QB for all 16 games, and played in Games 2, 8 and 11.

1996 HIGHLIGHTS: Saw most game action since 1991 season with Bengals ... Spent first full NFL season in the primary backup role ... Directed 22-yard TD drive for the eventual winning points in Bruce Coslet's first win as head coach, on Oct. 27 vs. Jacksonville; called on to play the final two series of that game after Jeff Blake was sidelined with abdominal and back bruises ... Threw 12-yard TD pass to Tony McGee on Sept. 8 at San Diego after relieving Blake for game's final series ... Had his longest playing stint Nov. 17 at Buffalo, playing final 3 series; completed 3-of-9 for 61 yards with 2 INT, including personal season-long 38-yard completion to Damay Scott.

PREVIOUS SEASONS - 1989: Drafted by Bengals in third round (83rd overall) ... Signed July 22 ... Played in six games behind starter Boomer Esiason, posting 4/2 TD/INT ratio ... Saw most action at L.A. Raiders Nov. 5, subbing for injured Esiason and completing 15of-36 for 200 yards ... Hit 5-of-6 for 98 yds. and TD vs. Miami ... Had career-long pass of 46 yards for TD to Tim McGee vs. Tampa Bay Oct. 29 ... Had 10-yd. TD pass to Ira Hillary vs. Houston Dec. 17. 1990: Played in career-high seven games for AFC Central champs, but had only 19 pass attempts. 1991: Started for injured Esiason Oct. 27 at Houston ... Completed 12-of-24 for 106 yds, 0 TD and 2 INT 1992: Released Aug. 31 by Bengals ... Signed by Phoenix Sept. 16 and on inactive list for three games; released by Cardinals Oct. 12 ... Did not accrue credit for a year's NFL experience. 1993: Signed April 19 by Bengals as free agent, for second stint with Cincinnati ... Backed up David Klingler and Jay Schroeder ... Relieved Schroeder in 4th quarter Oct. 24 at Houston and completed 4-of-6 passes for 63 yds., including 27-yarder to Ostell Miles ... Active but DNP in Games 2-4 and 8-11, on inactive list weeks 1, 5-6 and 12-16. 1994: Waived following spring mini-camp Re-signed Oct. 25 (FA) for his third stint with Bengals Signed following Oct. 23 Cleveland game, in which QBs David Klingler and Don Hollas were injured ... Saw his only game action late in 4th quarter on Dec. 4 vs. Pittsburgh; no pass attempts ... DNP as No. 2 QB for Games 8-10 and 16 ... Inactive 3rd QB for Games 11-12 and 14-15. 1995: Saw action in all 4 preseason games for Cincinnati, completing 20 of 33 passes for 272 yards, 1 TD and 1 INT Active for first 7 games

(Erik Wilhelm - cont'd)

of regular season as backup QB to Jett Blake, but saw no game action ... Released Oct. 24 Signed Nov. 8 by N.Y. Jets On Jets inactive list for season's final 6 games.

COLLEGE: Closed Oregon State career as Pac-10's all-time leading passer with 9393 yards, surpassing mark of 9349 by John Elway ... Broke or tied 33 school and conference records.

PERSONAL: Born in Dayton, Ohio ... Hometown is Portland, Ore. ... Current off-season residence is Ridgefield, Wash.... Attended Lakeridge HS in Lake Oswego, Ore... Was offered a wrestling scholarship at Southern Oregon ... Hobbies include driving, golf, video games and tennis ... Full name is Erik Bradley Wilhelm.

TEAM Cincinnati Cincinnati Phoenix Cincinnati Cincinnati Cincinnati N.Y. Jets Cincinnati	1-0 1-0 DID ON 3-0	ATT 56 19 42	30 12 24 IVE LIS 4 0 2LAY	PCT 53.6 63.2 57.1 ST FOR 66.7	YDS 425 117 217 3 GAM 63 0	4 0	INT 2 0 2 0 0	46 19 29 27	87.3 80.4
Cincinnati Cincinnati Phoenix Cincinnati Cincinnati Cincinnati N.Y. Jets Cincinnati	6-0 7-0 4-1 0N 1-0 1-0 DID 0N 3-0	56 19 42 INACTI 6 0 NOT P INACTI	30 12 24 IVE LIS 4 0 2LAY	53.6 63.2 57.1 ST FOR 66.7	425 117 217 3 GAN 63	4 0 0 IES 0	2 0 2 0	46 19 29 27	87.3 80.4 51.4
Cincinnati Cincinnati Phoentx Cincinnati Cincinnati Cincinnati N.Y. Jets Cincinnati	7-0 4-1 0N 1-0 1-0 DID 0N 3-0	19 42 INACTI 6 0 NOT P INACTI	12 24 IVE LIS 4 0 2LAY	63.2 57.1 ST FOR 66.7	117 217 3 GAN 63	0 0 IES 0	0 2 0	19 29 27	80. 51.
Cincinnati Phoenix Cincinnati Cincinnati Cincinnati N.Y. Jets Cincinnati	4-1 ON 1-0 DID ON 3-0	42 INACTI 6 0 NOT P INACTI	24 IVE LIS 4 0 PLAY	57.1 ST FOR 66.7	217 3 GAN 63	0 IES 0	2	29 27	51.4
Phoenix Cincinnati Cincinnati Cincinnati N.Y. Jets Cincinnati	0N 1-0 1-0 DID 0N 3-0	INACTI 6 0 NOT P INACTI	IVE LIS 4 0 2LAY	ST FOR 66.7	3 GAN 63	IES D	0	27	
Cîncinnati Cîncinnati Cîncinnati N.Y. Jets Cîncinnatî	1-0 1-0 DID ON 3-0	6 0 NOT P INACTI	4 0 LAY	66.7	63	0			101.
Cincinnati Cincinnati N.Y. Jets Cincinnati	1-0 DID ON 3-0	0 NOT P	LAY	-					101.
Cincinnati N.Y. Jets Cincinnati	DID ON 3-0	NOT P	LAY		U	0			
N.Y. Jets Cincinnati	0N 3-0	NACTI					0	0	_
Cincinnati	3-0		YE LR	T COD	FON	EC.			
			7	53.8	D GAIN	ES 1		-	04.0
			/				2	-	61.9
	22-1	136	77	56.6	912	5	6	46	71.1
	_	ATT	Y	DS	AVG		L	G	TO
a		6		30	.5.0		1	4	C
		6		6	1.0			4	C
		1		9	9.0				C
			INAC	TIVE LI	ST FOR	3 G	AMES	S	
				Ū	-		-	-	C
				- M -	-		-	-	C
C. La construction (1999)									
			INAC		ST FOR	6 G	AMES	5	
Cincinnali		6		24	4.0		1	В	0
		19		69	3.6		18	3	0
	_	POST	TSFA	SON	_				
		0.000		0.04.02					
EAM	G-S				YDS	TD	INT	LG	RAT
Cincinnati	1-0	5			12	0	0	12	39.6
		R	ushin	g					
EAM		ATT			AVG		LC		TD
incinnati		3		-2	-0.7		()	0
	Cincinnati CEAM Cincinnati	Cincinnati Cincinnati Cincinnati Cincinnati Cincinnati Cincinnati Cincinnati Cincinnati Cincinnati	TEAM ATT Cincinnati 6 Cincinnati 1 Phoenix ON Cincinnati 0 Cincinnati 3 Cincinnati 3	TEAM ATT Y Cincinnati 6 Cincinnati 1 Phoenix ON INAC Cincinnati 0 19 19 POSTSEA Passin TEAM G-S ATT CM Cincinnati 1-0 Cincinnati 1-0 Cincinnati 3	Cincinnati 6 30 Cincinnati 6 6 Cincinnati 1 9 Phoenix ON INACTIVE LI Cincinnati 0 0 Cincinnati 0 0 Cincinnati 0 0 Cincinnati 0 0 Cincinnati 0 0 Cincinnati 6 24 19 69 POSTSEASON Passing EAM G-S ATT CMP PCT Cincinnati 1-0 5 1 20.0 Rushing EAM ATT YDS Cincinnati 3 -2	TEAM ATT YDS AVG Cincinnati 6 30 5.0 Cincinnati 6 6 1.0 Cincinnati 1 9 9.0 Cincinnati 1 9 9.0 Cincinnati 1 9 9.0 Cincinnati 0 0 Cincinnati 6 24 4.0 19 69 3.6 POSTSEASON Passing TeAM G-S ATT CMP PCT YDS Cincinnati 1-0 5 1 20.0 12 EAM ATT	TEAM ATT YDS AVG Cincinnati 6 30 5.0 Cincinnati 6 6 1.0 Cincinnati 1 9 9.0 Phoenix ON INACTIVE LIST FOR 3 G G Cincinnati 0 0 Dincinnati DID NOT PLAY VY Jets ON INACTIVE LIST FOR 6 G Cincinnati 6 24 4.0 19 69 3.6	TEAM ATT YDS AVG Li Cincinnati 6 30 5.0 1 Cincinnati 6 6 1.0 1 Cincinnati 1 9 9.0 9.0 Phoenix ON INACTIVE LIST FOR 3 GAMES 0 0	TEAM ATT YDS AVG LG Cincinnati 6 30 5.0 14 Cincinnati 6 6 1.0 4 Cincinnati 1 9 9.0 9 Phoenix ON INACTIVE LIST FOR 3 GAMES 0 0

ATTENDANCE RECORDS

The largest crowd to watch a football game at Cinergy Field/ Riverfront Stadium was 60,284 for the Cincinnati-Cleveland game on October 17, 1971

The single-season attendance record for the Bengals in Cinergy Field/Riverfront Stadium is 473,288 in 1990.

144 -



DAN WILKINSON - DE

Ht: 6-5 Wt: 313 College: Ohio State 4th year in NFL

1996 Games-Starts: 16-16 Career Games-Starts: 46-44 Acquired: D1 '94 (1st overall) Birthdate: 3/13/73

Top pick from 1994 draft is expected to move from DT to DE in '97 as Bengals switch to a 3-4 defensive scheme ... Started every game for first time in pro career in '96, and was Cincinnati's most productive defensive lineman ... Led team in sacks (6.5), and led line in tackles (59) and solo tackles (44, including 3 for-loss) ... Disruptive force inside, he led defense to fewest rushing yards allowed per game (102.7) in 13 seasons ... Led team with 37 OB "hurries," 15 more than second-place John Copeland ... Only 24 years old as he begins his fourth pro season ... Contract status as of 6/23/97. In final season of a four-year deal.

COACH DICK LEBEAU SAYS: "Dan is probably the strongest inside lineman in the league. If the opponent tries to leave just one person on him, he's going to make life very difficult on that guy. That affords you some really good opportunities defensively, when you've got someone the opponent has to locate and pay a lot of attention to."

1996 PARTICIPATION: Started every game at LDT Sixth on team and 2nd on defense with 968 scrimmage snaps played, 92.5% of total ... Played 76 special teams snaps, second on D-line to Artie Smith (77).

1996 HIGHLIGHTS: Led team in sacks for first time as a pro Had a sack in each of season's first five games ... Finished with a doublefigures lead among linemen in solo tackles, getting 44 to Tim Johnson's 30 ... With 59 total tackles, beat previous career high by 15 Led rushing defense which allowed lewest yards per game (102.7) since 1983 Bengals allowed 93.7 ... Led line with 8 tackles (3 solo) Sepl. 1 at St. Louis, and started string of 5 straight games with a sack with 7yard drop of Steve Walsh ... Also credited with team-leading 5 QB hurries at St. Louis ... Sacked Stan Humphries (6 yards) Sept. 8 at San Diego, and added 2 hurries and a deflected pass ... Sacked Jim Everett (9 yards) in victory Sept. 15 vs. New Orleans, as Saints tried unsuccessfully to drive for tying score in 4th guarter; led line vs. Saints with 4 solo tackles, and added 1 tackle-for-loss ... Had 16-yard sack, Bengals' longest of season, against John Elway on Sept. 29 vs. Denver, and led line with 6 tackles (3 solo) ... Completed streak of five straight games with sacks by dropping Chris Chandler (5 yards) Oct. 6 vs. Houston, and led line with 4 solos ..., Returned to sack column Oct. 27 vs. Jacksonville with 7-yard drop of Mark Brunell, and credited in that game with seasonhigh 6 hurries as well as 1 pass defensed ... Made first pro interception Nov. 3 at Baltimore, dropping in zone coverage to grab Vinny Testaverde pass which he returned 7 yards but fumbled when hit by Ravens' Eric Turner ... Led line with 3 solos Nov. 10 vs. Pittsburgh, and recovered Steelers fumble to halt drive at Bengals 36 ... Credited with 5 hurries Nov. 24 vs. Atlanta ... Led line with 5 solos Dec. 1 at Jacksonville and also had 2 hurries ... Had 3 hurries Dec. 8 vs. Baltimore despite being double-teamed most of game Had 4 hurries Dec. 15 at Houston Credited with one-half sack and 3 hurries Dec. 22 vs. Indianapolis.

COACH TIM KRUMRIE SAYS: "Danny's coming off a great year, but with our new scheme, we'll ask him to switch to the right defensive end (from left defensive tackle). It shouldn't be a big transition for him, but he'll work with a different hand on the ground and have a little more

145

(Dan Wilkinson - cont'd)

space between him and the opponent, because he'll be playing over a tackle instead of a guard. He definitely has the ability to do it, and he's excited about it, so everything should go fine."

WILKINSON ON THE '96 SEASON: "I was pretty happy with my season as an individual. I know there was a lot of criticism of me entering the year, but I knew things would work themselves out. I said once training camp started, I'd be ready to go, and all of the mouths would be shut then. I think I did a fairly good job of silencing the critics."

PREVIOUS SEASONS — 1994: Became first player drafted No. 1 overall by Bengals ... Signed May 5 ... Started every game except Dec. 4 vs. Pittsburgh and Dec. 24 vs. Philadelphia ... Played 89.6% of defensive snaps (943 total), fifth-most on defense ... Volunteered to yield his starting spot Dec. 24 vs. Philadelphia so Tim Krumrie could start his final Bengals game ... Had 2 sacks (16 yards) in reserve role in Philly game ... Led team with 7 tackles Nov. 20 vs. Indianapolis Led line in tackles (5) in victory Nov. 13 vs. Houston, and also had 1.5 sacks in that game Had 12-yard sack Oct. 23 at Cleveland, and three-yard sack Nov. 6 at Seattle ... Had season-high 6 solo tackles Dec. 4 vs. Pittsburgh ... His 78 special teams snaps tied Keith Rucker for most among DL. 1995: Led AFC interior linemen with 8 sacks despite missing last two games with neck injury His 8 sacks were most by a Bengals interior lineman since 1972, when Mike Reid had 12 Ranked second on team with 18 QB hurries ... Cited by coaches for only 1 missed assignment in his last 5 games Had 2 sacks for 14 yards and led defensive line with 5 tackles (all solo, 1 for loss) in Sept. 10 win vs. Jacksonville; sacked Steve Beuerlein for 10-yard loss in 2nd quarter to force punt, and sacked Mark Brunell on 4th down in final minute to preserve 24-17 victory ... Tied for line lead in total tackles (7) on Sept. 17 at Seattle, with 1 tackle-for-loss ____ Sacked Chris Chandler on 3rdand-7 in 3rd guarter Sept. 24 vs. Houston, forcing punt ... Had 2 sacks for 13 yards, 2 hurries and 1 batted pass Oct. 8 at Tampa Bay; sacked Trent Dilfer for 7 yards in 1st quarter and 6 yards in 2nd quarter Season-high 4 hurries Oct. 29 vs. Cleveland Led line with 6 tackles. (5 solo) Nov. 5 vs. Oakland, and had 5-yard sack against Jeff Hostetler ... Played key role in limiting Houston running game in Nov. 12 victory at Astrodome; coaches put him at NT over Pro Bowl C Mark Stepnoski, who had excelled vs. Bengals in Sept. 24 game ____ His 2 sacks for 14 yards Nov. 26 at Jacksonville included 7-yarder on Steve Beuerlein with forced fumble in 3rd quarter; also led line with 3 tackles. (2 solo) ... Played 829 snaps, second-most on line ... Played 89.5% of defensive snaps (874 of 976) in the 14 games for which he was active ... Played 78 special teams snaps, second-most among defensive. linemen ..., Started Games 1, 2 and 4 at RDE ... Started Game 2 at RDT and Games 5-14 at LDT ... Suffered broken right ring finger in final preseason game and played with cast in Games 1-2 Suffered neck injury in Game 14, Dec. 10 vs. Chicago, and was on inactive list for Games 15-16.

COLLEGE: Played in 1992-93 at OSU after redshirt year in 1991 Entered NFL draft after sophomore season ... Consensus All-American and All-Big Ten in '93 ... Played on scout team as a 348-pound OT during redshirt year; dropped to 300 pounds by the following season, and was moved to defense.

PERSONAL: Hometown is Dayton, Ohio ... Attended Dunbar HS... Has teamed with Star Bank to fund charitable foundation called "Big Daddy Fund" that encourages area middle school students to stay in school ... Recreational education major at Ohio State.

146 -

DAN WILKINSON'S STATISTICS

			U	CICIE	50				
YEAR	TEAM	G-S	TKL	AST	TOT	SACKS- YDS		FF	FR- YDS
1994	Cincinnati	16-14	37	7	44	5.5-33	0-0	0	0-0
1995	Cincinnati	14-14	30	10	40	8-48	0-0	1	0-0
1996	Cincinnati	16-16	44	15	59	6.5-51.5	1-7	0	1-0
CARE	ER	46-44	111	32	143	20-132.5	1-7	1	1-0

MISCELLANEOUS STATISTICS: Passes Defensed (7) — 1994 (1), 1995 (1), 1996 (5).

THE PLAYERS

OPPONENT	TKL	AST	TFL*	TOT	SACKS- YDS	INT- YDS	PD	FF	FR- YDS
at St. Louis		5	0	8	1-7	0-0	1	0	0-0
at San Diego		0	0	2	1-6	0-0	1	0	0-0
New Orleans		1	1	6	1-9	0-0	1	0	0-0
Denver		3	0	6	1-16	0-0	0.	0	0-0
Houston		0	0	4	1-5	0-0	0	0	0-0
at Pittsburgh	2	1	1	4	0-0	0-0	0	0	0-0
at San Francisco		0	0	.3	0-0	0-0	1	0	0-0
Jacksonville		0	0	3	1-7	0-0	1	0	0-0
at Baltimore		0	0	2	0-0	1-7	0	0	0-0
Pittsburgh		1	1	4	0-0	0-0	0	0	1-0
at Buffalo		2	0	5	0-0	0-0	0	0	0-0
Atlanta	0	0	0	0	0-0	0-0	0	0	0-0
at Jacksonville		0	0	5	0-0	0-0	0	0	0-0
Baltimore		1	0	2	0-0	0-0	0	0	0-0
at Houston		1	0	2	0-0	0-0	0	0	0-0
Indianapolis		0	0	3	0.5-1.5	0-0	0	0	0-0
TOTALS	41	15	3	59	6.5-51.5	1-7	5	0	1-0

NOTE: Tackles for loss (TFL) count as solo tackles (TKL) in career statistics.

BENGALS DOUBLE-DIGIT CLUB

Through 1996, 18 players shared the distinction of having played 10 or more seasons for the Bengals:

PLAYER	POS	YEARS	SEASONS
Ken Anderson	QB	16	1971-86
Ken Riley	CB	15	1969-83
Reggie Williams	LB	14	1976-89
Jim Breech Anthony Munoz	K T	13 13	1980-92 1980-92
Isaac Curtis Bob Johnson Bruce Kozerski Tim Krumrie Jim LeClair Joe Walter	WR C OL NT LB T	12 12 12 12 12 12 *12	1973-84 1968-79 1984-95 1983-94 1972-83 1985-96
Glenn Cameron Rodney Holman Max Montoya	LB TE G/T	11 11 11	1975-85 1982-92 1979-89
Louis Breeden Dave Lapham Pat McInally Bob Trumpy	CB G P/WR TE	10 10 10 10	1978-87 1974-83 1976-85 1968-77
*Still active with the E	Bengals enterin	ng 1997 training	camp

- 147 --

RD	PLAYER	POS	HT	WT	COLLEGE	SEL#
1	Reinard Wilson	LB	6-2	251	Florida State	14
2	Corey Dillon	HB	6-1	220	Washington	43
23	Rod Payne	C	6-4	295	Michigan	76
4	Tremain Mack	SS	6-0	193	Miami (Fla.)	111
5	Andre Purvis	NT	6-4	304	North Carolina	144
6	Canute Curtis	LB	6-2	256	West Virginia	176
7	William Carr	NT	6-0	314	Michigan	217





A leatured pass-rusher from one of the nation's top college programs, Wilson truly merits the description of "relentless" ... Earned Bengals' confidence for first-round selection not only with his 13.5 sacks in 1996, but with every-down effort which shows on game films ... Played DE at Florida State, but expected to make smooth transition to pass-rushing OLB position in Bengals' 3-4 defense ... Played OLB early in his college career ... Holds Seminoles career record with 35.5 sacks ... Sheds blocks effectively with upper body strength

COACH DICK LeBEAU SAYS: "Reinard is an intense, 100-percent effort, 60-minute player. Whatever he does, wherever he goes, he's going to do it with a lot of emphasis. I'm not going to say his moving to linebacker will be an overnight transition, but the good thing is, we won't have to teach him anything about going toward the quarterback. We can focus in on the part of the game that's going to be a little foreign to him for a while."

COLLEGE HIGHLIGHTS - 1996: All-American first-team selection by Football Writers Association and Walter Camp Foundation ... Second-team All-American on Associated Press and Football News teams ... Started every game at strong-side DE, serving as defensive captain while leading the team with 105 tackles (57 solo) ... Second on defense to Peter Boulware with 13.5 sacks, causing 67 yards in losses ... Also had 22 tackles-for-loss on running plays for minus-92 yards Had season-high 4 sacks in 34-16 victory over Miami ... Had 3 sacks vs. Georgia Tech and vs. Southern Mississippi ... Key sack late in game on Danny Wuerffel sealed 24-21 victory over Florida Named ACC Defensive Player of the Week vs. Duke and Miami. 1995: Finished second on team with 9 sacks, and was consensus All-ACC first-team pick while earning All-America honorable mention from AP and Football News Had 20-yard INT vs. Florida and sack on Danny Wuerffel Credited with 8 tackles and 2 sacks in 41-17 win over Mlami ... Sealed 31-26 win over Notre Dame in the Orange Bowl, forcing QB Tom Krug to intentionally ground ball from the end zone with 2:02 remaining. 1994: Despite starting no games as a sophomore, Wilson led the ACC with 11 sacks, just one short of Florida State school record at that time ... Played behind James Roberson at strong-side end, and saw most of his action with nickel unit ... Had 3 sacks vs. Wake Forest, 1993: Played reserve OLB as a freshman, with 24 tackles (16 solo) and 2 sacks ... First career sack was 5-yarder vs. Georgia Tech in 51-0 Seminole win.

48

WILSON'S LAW: "You can't take one down off in football. They go and score a touchdown on you on the play you loaf and don't hustle. I like to be aggressive every play, and I don't quit."

COACH MARK DUFFNER SAYS: "From first-hand experience, having coached in the same conference as Reinard, I know that he was a dominant player, probably the most dominant pass-rusher in our conference. He was the strongest player Florida State has ever had, bench-pressing over 500 pounds, and the hardest worker they've had, both in practice and in the game."

HIGH SCHOOL: Played OLB at Columbia High in Lake City, Fla., and named Northeast Florida Defensive Player of Year by *Florida Times-Union*... Also earned honorable mention All-America from USA Today ... Had school-record 20 sacks as a senior, and blocked 4 punts ... Had 51 sacks in his prep career.

THE PLAYERS

WILSON ON SACKS: "Everybody wants to get the quarterback. He's the guy making all the money. Sometimes you have to beat two or three guys to get him. You have to have a lot of determination. But growing up, I learned hard work pays off."

PERSONAL: Hometown is Lake City, Fla. ... Grew up on family farm, was given nickname "Big Country" by Florida State teammates ... Criminology major at FSU.

REINARD WILSON'S STATISTICS

Defense

YEAR	TEAM	G-S	TKL	AST	TOT	SACKS	YDS	FF	FR
1993	Florida State	12-0	16	8	24	2	0-0	0	0
1994	Florida State	11-0	30	10	40	11	1-(-2)	1	0
1995	Florida State	11-9	29	36	65	9	1-20	3	2
1996	Florida State	11-11	57	48	105	13.5	0-0	3	0
CARE	FR	45-20	132	102	234	35.5	2-18	7	2

MISCELLANEOUS STATISTICS: Tackles-for-Loss (26) — 1994 (1), 1995 (3), 1996 (22). Quarterback Pressures (89) — 1993 (5), 1994 (19), 1995 (32), 1996 (33). Passes Defensed (7) — 1994 (1), 1995 (4), 1996 (2).

– POSTSEASON —

Defense

YEAR	GAME	G-S	TKL	AST	TOT	SACKS	YDS	FF	FR
1993	Orange Bowl	1-0	0	0	0	0	0-0	0	0
	Sugar Bowl	1-0	2	0	2	0	0-0	0	0
1995	Orange Bowl	1-1	1	0	1	0	0-0	0	0
CARE	ER	3-1	3	0	3	0	0-0	0	0

MISCELLANEOUS POSTSEASON STATISTICS: Quarterback Pressures (1) — 1994 (1).

ROAD IS SWEET IN OT

Recent Bengals results have shown the home field "advantage" to be no edge at all in overtime games. The visiting team has, won the last five overtime games involving Cincinnati, as well as eight of the last nine.

In those nine games, the Bengals are 4-0 as the overtime visitor and 1-4 as the overtime home team.

149





College: Washington

Round 2 (#43 overall)

Ht: 6-1 Wt: 220

Birthdate: 10/24/75

Potential steal in the '97 draft, Dillon played only one season at Washington but brings credentials of a first-round pick to Bengals rushing attack ... Outstanding athlete with Ideal blend of size, strength and speed, he put his assets to remarkable use for '96 Huskies with school records for rushing yards (1555), attempts (271), TDs (23), rushing TDs (22), all-purpose yards (2185) and scoring (138) ... Added 2 more rushing TDs in '96 Holiday Bowl ... Has also demonstrated kickoff return ability ... Prime physical asset may be his leg strength, which led one Seattle-area columnist to dub him a "human jackhammer" ... Another columnist called him "a load, a locomotive with the speed and handling of a Jaguar" ... Classified as a Junior at Washington, tollowing two seasons of Junior college action.

COACH KEN ANDERSON SAYS: "This is a guy who clearly has the ability to carry the load as an NFL rusher. We did not expect him to be available when we made our second pick. Some people may have expected us to go for defense with each of our first two picks, but we thought Corey clearly was the best football player left on the board."

COLLEGE HIGHLIGHTS — 1996: Posted his multiple school records despite starting only 8 of 11 games; was backup to Rashaan Shehee until Shehee was sidelined with ankle injury in Game 3 Topped 100-yard mark in 8 games, including two games of 200-plus rushing vards Season-high rushing game was 259 yards on 32 carries vs. Oregon, when he scored 3 TDs ... Had 222 yards on 16 carries, including season-long 78-varder, and scored 3 TDs vs. San Jose State ... Scored 5 TDs in 41-21 conquest of UCLA, earning Sports Illustrated National Player of the Week honors as he rushed for 145 yards on 33 carries and added 53 yards on 3 receptions ... His 5 TDs vs. UCLA were the most in a game by a Husky since 1950, when Hugh McElhenny turned the trick vs. Washington State ... Dillon closed college career with 30 rushes for 144 yards and 2 TDs vs. Colorado in Holiday Bowl ... His 1555 rushing yards broke former UW record of 1390 by Napoleon Kaufman, and his 22 rushing TDs smashed mark of 15 set the year before by Rashaan Shehee ... Smashed another Kaufman mark with his 2185 all-purpose yards, beating former standard of 1851 ... Topped mark held by an NFL Hall of Famer when his 138 points broke McElhenny's record of 125, set in 1951. 1995: Played JC ball at Dixie College in St. George, Utah, and was chosen JC Offensive Back of the Year by College Sports magazine after rushing 279 times for 1899 vards and 20 TDs ... Gained 301 yards with 4 TDs in his first game, and went on to lead team to a 10-1 record. 1994: Played at Garden City (Kan.) JC, where he rushed for 1344 yards and 18 TDs as a freshman.

COACH JIM ANDERSON SAYS: "Corey is a big guy with the athletic skills of a smaller player. He will come here and get it done. We were very lortunate that this young man happened to be there in the second round. We feel he can compete right away and push people for playing time, and let's face it, a football team is only as strong as the competition among its players."

HIGH SCHOOL: Played at Franklin HS in Seattle, where he won All-State honors in football and also was named All-Metro Player of the Year ... Earned All-Metro honors in baseball as well ... Senior year in high school was 1992-93 ... Sat out 1993 football season before enrolling at Garden City JC for '94 season.


PERSONAL: Hometown is Seattle, Wash. ... Physical education major at Washington ... Selected by San Diego Padres in 1993 free agent baseball draft.

THE PLAYERS

	CONET	JILLU	N'S ST	ATIS	nes	-	
	2000		shing			5 63	
	TEAM	G	ATT	YD	-		TD
1994	Garden City (Kan.) J		163	116		7.1 78	16
1995	Dixle (Utah) JC	11	279	189	-	5.8 80	20
1996	Washington	11	271	155		5.7 78	22
CARE	ER	31	713	461	96	.5 80	58
			eiving				
	TEAM	NO	YDS		AVG	LG	TD
1994	Garden City (Kan.) JC	3	1		5.3	7	
1995	Dixie (Utah) JC	5	8		16.0	27	(
1996	Washington	15	273		18.2	83	1
CARE	ER	23	36	9	16.0	83	2
VEAD			f Retur				TO
	TEAM	NO	YDS		AVG	LG	TD
1994	Garden City (Kan.) JC	9	26		29.4	65	(
1995	Dixie (Utah) JC	1	1		19.0	19	(
1996	Washington	16	35		22,3	51	(
CARE	ER	26	64		24.7	65	0
		Sc	oring				
YEAR	TEAM T			D-P	TD-Rt	2-PtC	PTS
1994	Garden City (Kan.) JC	17	16	1	0	1	104
1995	Dixie (Utah) JC	20	20	0	0	1	122
1996	Washington	23	22	1	0	0	138
		60		2	0	0	
CARE			58 Passing			2 s -TD-Int	364
MISCE 45-0-1	ELLANEOUS STATIS 	TICS: I Punt 2). Defi	Passing Returns	AttCr NoY ackles	npYd: ds. (1-4	sTD-Int.	(3-1-(1-4)
MISCE 45-0-1 Interce	LLANEOUS STATIS 	TICS: I Punt 2) Defi POST Ru	Passing Returns ensive Ta SEASO shing	AttCr NoY ackles N —	npYd: ds. (1-4 (20) —	sTD-Int. I) — 1995 1994 (20)	(3-1- (1-4)
MISCE 45-0-1 Interce	LLANEOUS STATIS 	TICS: I Punt 2) Defi POST Ru	Passing Returns ensive Ta SEASO shing	AttCr NoY ackles	npYd: ds. (1-4	sTD-Int.	(3-1 (1-4)
MISCE 45-0-1	ELLANEOUS STATIS	TICS: I Punt 2) Defi POST Ru	Passing Returns ensive Ta SEASO shing	AttCr NoY ackles N —	npYd: ds. (1-4 (20) —	sTD-Int. I) — 1995 1994 (20)	(3-1- (1-4)
MISCE 45-0-1 Interco YEAR	ELLANEOUS STATIS	TICS: I Punt 2) Defi POST Ru -S	Passing Returns ensive Ta SEASO shing ATT	AttCr NoY ackles N —	npYd: ds. (1-4 (20) — AVG	sTD-Int. 1995 1994 (20) LG	(3-1- (1-4)
MISCE 45-0-1 Interco YEAR 1994	ELLANEOUS STATIS	TICS: I Punt 2) Defi POST Ru -S	Passing Returns ensive Ta SEASO shing ATT Y 35 23	AttCr NoY ackles N	npYd ds. (1-4 (20) — AVG 5.1	s,-TD-Int. 1995 1994 (20) LG 22	(3-1 (1-4)
MISCE 45-0-1 Interco YEAR 1994 1995	ELLANEOUS STATIS — 1995 (3-1-45-0-1) aptions (2) — 1994 (2	TICS: I Punt 2). Defi POST Ru -S -1 -1	Passing J Returns ensive Ta SEASO shing ATT 1 35 23 30	AttCr NoY ackles N YDS 179 87	npYds ds. (1-4 (20) — AVG 5.1 3.8	s,-TD-Int. 1994 (20) 1994 (20) LG 22 16	(3-1 (1-4)
MISCE 45-0-1 Interco YEAR 1994 1995 1996	ELLANEOUS STATIS	TICS: I Punt 2) Defi POST Ru -1 -1 -1 -3 Ret	Passing A Returns ensive Ta SEASO shing ATT 35 23 30 88 ceiving	AttCr NoY ackles N YDS 179 87 140 406	AVG 5.1 3.8 4.7 4.6	sTD-Int.) — 1995 1994 (20) LG 22 16 25 25	(3-1- (1-4)
MISCE 45-0-1 Interce YEAR 1994 1995 1996 CARE	ELLANEOUS STATIS	TICS: I Punt 2) Defi POST Ru -1 -1 -1 -3	Passing A Returns ensive Ta SEASO shing ATT 35 23 30 88	AttCr NoY ackles N YDS 179 87 140 406	npYd ds. (1-4 (20)	sTD-Int.) — 1995 1994 (20) LG 22 16 25 25 LG	(3-1- (1-4)
MISCE 45-0-1 Interce YEAR 1994 1995 1996 CARE	ELLANEOUS STATIS	TICS: I Punt 2) Defi POST Ru -1 -1 -1 -1 -3 Ret NO 1	Passing A Returns ensive Ta SEASO shing ATT 35 23 30 88 ceiving	AttCr NoY ackles N YDS 179 87 140 406	AVG 5.1 3.8 4.7 4.6	sTD-Int.) — 1995 1994 (20) LG 22 16 25 25	(3-1-4) (1-4) TE
MISCE 45-0-1 Interce 1994 1995 1996 CARE YEAR	ELLANEOUS STATIS	TICS: I Punt 2) Defi POST Ru -1 -1 -1 -1 -3 Rec NO	Passing A Returns ensive Ta SEASO shing ATT 35 23 30 88 88 ceiving YDS	AttCr NoY ackles N YDS 179 87 140 406	npYd ds. (1-4 (20)	sTD-Int.) — 1995 1994 (20) LG 22 16 25 25 LG	(3-1- (1-4)
MISCE 45-0-1 Interca 1994 1995 1996 CARE YEAR 1994	ELLANEOUS STATIS	TICS: I Punt 2) Defi POST Ru -1 -1 -1 -1 -3 Ret NO 1	Passing A Returns ensive Ta SEASO shing ATT 35 23 30 88 23 30 88 ceiving YDS 15	AttCr NoY ackles N YDS 179 87 140 406	AVG 5.1 3.8 4.7 4.6 VG 15.0	sTD-Int.) — 1995 1994 (20) LG 22 16 25 25 LG 15	(3-1 (1-4) TE 22 22 22 22 22 22 22 22 22 22 22 22 22

MISCELLANEOUS POSTSEASON STATISTICS: Kickoff Returns No.-Yds. (1-37): 1994 (1-37): Two-Point Conversions (1) --- 1995 (1).

- 151 -



ROD PAYNE – C

College: Michigan

Round 3 (#76 overall)

Ht: 6-4 Wt: 295



Birthdate: 6/14/74

A consistently top-level performer for one of the nation's topprograms, Payne has excellent agility and quickness for a 300-pounder ... Has the range and change-of-direction to work smoothly in space ... Started every game for Michigan the past three seasons ... Explosive first step as a drive blocker, but also solid in pass protection ... Can snap with either hand.

COACH PAUL ALEXANDER SAYS: "Rod is a big, strong guy with terrific balance. He's also a polished player, with less learning to do than most rookies, because he played in so many games at Michigan. We didn't draft him because we thought we had a huge immediate need at center. We drafted him because he was clearly the best player on the board at that point. It wasn't by just a little bit. We thought it was by a significant margin."

COLLEGE HIGHLIGHTS - 1996: Helped lead Michigan offense. to 381.9 yards per game ..., Credited in Wolverine coaches' system with 110 knockdown blocks on the season, earning first-team All-Big Ten honors ... His block on DT Stan Colinet cleared the way for Scott Dreisbach's 1-yard TD run and helped provide margin of victory in 20-14 win over Boston College Credited with 12 knockdowns against BC ... In another one-TD Michigan victory, 27-20 over Indiana, pushed DT Nate Davis into the end zone on one-yard TD run by FB John Anes ... Credited with 12 knockdowns vs. UCLA, and dropped two defenders on Chris Howard's 10-yard TD run. 1995: Credited by coaches with 84 knockdowns on the season as Michigan topped 200-yard mark in rushing average per game (201.6) ... Had season-high 11 knockdowns vs. Ohio State, including one on a 2-yard TD run by QB Brian Griese. as Wolverines piled up 381 yards in 31-23 victory In 623-yard offensive effort vs. Minnesota, Payne's block on LB Craig Sauer cleared the way for 52-yard TD run by Tim Biakabutuka ... Leveled two pass rushers on one play vs. Miami (Ohio), buying time for Griese to complete 22-yard scoring pass to Amani Toomer. 1994: Started every game as a sophomore and was credited by coaches with 71 knockdown blocks for offense that averaged 415 yards per game Earned team's Offensive Champion honors in victory vs. Purdue with 8 knockdowns, including one that keyed 7-yard scoring run by Tyrone Wheatley ... In 34-26 win vs. Boston College, had key block vs. Tim Morabito, current. Bengals NT, for one-yard TD run by Biakabutuka. 1993: Played in 8 games and started 3 as a redshirt freshman. 1992: Sat out season as a redshirt, retaining freshman eligibility.

MICHIGAN HEAD COACH LLOYD CARR ON PAYNE: "He's legitimately 'The Man," And that's not a bunch of bull."

PAYNE ON PLAYING CENTER: "Center is not a position, it's a description. You're in the middle of everything, and there is hitting all around you. As an offensive lineman, you've got to do what we do so that these twerpy running backs can get all the attention and the guarterback can get all the press."

152

HIGH SCHOOL: All-State selection at Killian HS in Miami, Fla.... Also excelled in wrestling, earning district heavyweight title as a senior

... First Florida blue-chip prep football star to accept a scholarship to Michigan since 1988, when Miamian Steve Everitt began career that would take him to NFL.

PERSONAL: Hometown is Miami, Fla.... Sports management & communications major at Michigan ... Says relatives have told him he is a "distant cousin" of Florida State's Reinard Wilson, Bengals' firstround pick in '97 draft ... Known for his gregarious personality and a wide range of personal interests, he has at times expressed desire to be an actor, a firefighter and a "controversial" radio talk-show host Full name is Reginald Gerald Payne.



TREMAIN MACK – SS

THE PLAYERS

College: Miami (Fla.)

Round 4 (#111 overall)

Ht: 6-0 Wt: 193

Birthdate: 11/21/74

Widely regarded as one of college football's hardest hitters, Mack carried on Miami tradition set by future NFL standouts such as Fred Marion, Bennie Blades and Darryl Williams ... Like Corey Dillon, Bengals second-round pick, Mack has been tabbed as a potential draft steal, since he was projected to be selected earlier ... His speed and power led Bengals coaches to assign him No. 1 strong safety spot on depth chart entering training camp ... Projected as a special teams standout, he averaged dazzling 39.5 yards on kickoff returns as a senior, and blocked nine kicks (6 punts, 3 FG) with two additional deflections over his final two college seasons ... Entered draft following junior season ... Contract status: Signed three-year deal on 6/5/97.

COACH DICK LEBEAU SAYS: "This man can play football. We like to blitz the safety, and his ability to block punts will correlate directly to being able to blitz and sack the quarterback. He has the strength and size to sack people, and he's also a very bright young man. He has won poetry competitions, and that's on the level."

COLLEGE HIGHLIGHTS - 1996: All-Big East first-team selection at strong safety, and named the conference's Special Teams Player of the Year Chosen as Big East Player of the Week in four games (West Virginia, Rutgers, Temple and Syracuse) ... His 514 yards. on kickoff returns broke Randal Hill's 1987 school record of 497, and he did it on just 13 attempts, averaging 39.5 vards ... Long kickoff return was 95 yards vs. Syracuse, and he also had a blocked field goal in that game to key 38-31 victory Made Miami's "Play of the Year" (chosen by media) in 10-7 win over West Virginia, when his block of a Brian West punt with 0:30 remaining was recovered by Jack Hamilton, who handed off to Nate Rooks for game-winning TD return ... Mack finished third on team with 73 tackles (37 solo) ... Had 2 interceptions, 4 forced fumbles and 2 fumble recoveries on season ... Blocked 2 punts in 33-0. win over Rutgers, continuing to terrorize Scarlet Knight punt protection which he had beaten for a block and a partial deflection the year before ... Also had a forced fumble, fumble recovery and 40-yard INT return in shutout win vs. Rutgers ... Blocked a FG vs. Temple that teammate Earl Little returned for 74-yard TD Had a 70-yard kickoff return in 57-26 romp over Temple ... Closed his career in explosive fashion in Carquest

- 153 -

(Tremain Mack - cont'd)

Bowl, keying 31-21 win over Virginia with 42-yard INT return and 79yard fumble return, both for TDs. **1995:** Played free safety as a sophomore, appearing in every game and starting five ... Blocked 3 punts, partially deflected 2 others and added a blocked field goal ... Made first career start in Florida State game, and had 13 tackles (9 solo) while adding a blocked punt that Trent Jones recovered for a TD ... Blocked punt which Nick Ward returned 24 yards for TD vs. Rutgers, and partially blocked another punt in that 56-21 win ... Keyed 17-12 win over West Virginia with one blocked punt and another partially blocked punt ... Had a blocked field goal vs. Syracuse, and intercepted two passes in final 8 minutes to seal 35-24 victory ... Season-high 14 tackles (9 solo) vs. Temple. **1994:** Played mostly on special teams as a freshman, including handling of long snapping duties. **1993:** Sat out season as a redshirt, retaining freshman eligibility.

COACH RAY HORTON SAYS: "Tremain is a guy who can turn a game around with his play. He's got great speed, and explosive playmaking ability. We expect him to come in and compete from day one, and to get a lot of playing time "

HIGH SCHOOL: Three-time All-East Texas selection at Chapel Hill HS in Tyler, Texas ... Played DB and tailback, and was named District Offensive MVP as a senior, rushing for 1267 yards and 22 TDs ... Also caught 16 passes for 244 yards as a senior and had 103-yard INT return ... Returned 4 INT for TDs as a junior ... All-district pitcher in baseball, and also lettered in basketball and track.

MACK ON MACK: "I was a little disappointed about not going higher in the draft, but I've put that behind me. I just want to get my toot in the door in the NFL, and the Bengals have given me the opportunity to do that."

PERSONAL: Hometown is Tyler, Texas ... Liberal Aris major at Miami ... Nephew of Phillip Epps, Green Bay wide receiver from 1982-88... Nickname is "T-Mack" ... Hobbies include fishing and poetry ... Earned a varsity track letter at Miami as a sophomore.

	TRE	MAIN N	ACK'	S STA	TISTICS		
		Int	ercep	tions			
YEAR	TEAM	G-S	NO	YD	S AVG	LG	TD
1993	Miami (Fla.)	REDSHIRT FR		RESHM	AN	-	
1994	Miami (Fla.)	8-0	0	1	0 -	-	0
1995	Miami (Fla.)	11-5	2	1	8 9.0	18	0
1996	Miami (Fla.)	9-9	1	4	0 40.0	40	0
CARE	R	28-14	3	5	8 19.3	40	0
			Defer	se			
					SACKS-		FR-
YEAR	TEAM	TKL	AST	TOT	YDS	FF	YDS
1994	Miami (Fla.)	5	3	8	0-0	0	0-0
1995	Miami (Fla.)	41	34	75	0-0	1	0-0
1996	Miami (Fla.)	35	35	70	0-0	4	1-0
CARE	R	81	72	153	0-0	5	1-0
		Kic	koff R	eturns			
YEAR	TEAM	NO	1 1	YDS	AVG	LG	TD
1994	Miami (Fla.)	()	0	-	-	0
1995	Miami (Fla.)		in a	24	24.0	24	0
1996	Miami (Fla.)	13	3	514	39.5	95	1
CARE	ER	14	1	538	38.4	95	1

- 154 -

MISCELLANEOUS STATISTICS: Punt Returns No.-Yds. (4-41) — 1995 (3-31), 1996 (1-10), Tackles-for-Loss (2) — 1995 (1), 1996 (1), Passes Defensed (10) — 1995 (8), 1996 (2). Special Teams Misc. — 1995 (3 blocked punts, 1 blocked field goal), 1996 (3 blocked punts, 2 blocked field goals).

	2	-	POS	STSE	ASO	N			
			1	Defen	se				
						SACKS-	INT-		FR-
YEAR	GAME	G-S	TKL	AST	TOT	YDS	YDS	FF	YDS
1994	Orange Bowl	1-0	0	0	0	0-0	0-0	0	0-0
1996	Carquest Bowl	1-1	2	1	3	0-0	1-42	0	1-79
CARE	ER	2-1	2	1	3	0-0	1-42	0	1-79
YEAR	GAME	т		Scori D-Int.		TD-FR.RI		s	PTS
1994	Orange Bowl	100	0		0	0		0	0
1996	Carquest Boy	vl	2		1	1		0	12
CARE	ER		2	_	1	1	-	0	12

MISCELLANEOUS POSTSEASON STATISTICS: Kickoff Returns No.-Yds. (1-14): 1996 (1-14): Passes Defensed (1): 1996 (1).

ANDRE PURVIS – NT

College: North Carolina

Round 5 (#144 overall)



THE PLAYERS

Ht: 6-4 Wt: 304 Birthdate: 7/14/73

Massive interior lineman from top college program will join Bengals' wide-open battle for playing time at nose tackle ... Has long arms to effect separation from blockers, and the power to handle double-teams Came into his own as a senior after spending junior season in reserve role behind first-team All-American Marcus Jones and team sack leader Rick Terry __Known for his hard work in conditioning programs and overall hustle ... Contract status: Signed three-year deal on 6/5/97.

COACH TIM KRUMRIE SAYS: "Andre has great size and a great motor. He runs through the ball. He loves the game. He's my kind of football player. With his strength and mass, he can clog things in the middle and create havoc in the backfield. The key for him in the pros is to get some technical fine tuning and to be able to recognize blocking schemes."

COLLEGE HIGHLIGHTS — 1996: Named co-recipient of learn's Most Improved Player Award ... Had 24 tackles, including 4,5 for-losses and 2.5 sacks ... Credited in coaches' reports with 14 QB pressures ... Had 3 tackles, a 12-yard sack and forced fumble in 45-0 win over Clemson ... Had 4 tackles and a 4-yard sack vs. Duke, 1995: Played in every game as backup DT ... Had 2 sacks, 4 QB pressures and 10 tackles (7 solo) ... Played key role in goal line stand vs. Wake Forest, stopping Deacons' ballcarrier for no gain on third down from one-yard line ... Played a season-high 35 snaps vs. Ohio U., collecting 5 tackles and a sack. 1994: Played in 10 of 11 regular-season games, and had 3 of his 4 QB pressures in the final two games ... Closed the season

(Andre Purvis - cont'd)

with playing time in the Sun Bowl. **1993:** Played in 9 regular-season games as a freshman Credited with 3 tackles. **1992:** Sat out season as a redshirt, retaining freshman eligibility.

HE SCORES! Defensive tackles don't often find themselves involved with punt return statistics, but Purvis is officially recognized as the only player in Tar Heel history to have two punt returns for touchdowns in the same game. It happened at Tulane in 1993, Purvis' freshman season, when he recovered two blocked punts in the end zone in the second half of the Heels' victory over the Green Wave. Statistically at UNC, the recoveries are recorded as punt returns. The player who blocked both punts was senior Bracey Walker, who is in his fourth season as a Bengals strong safety in 1997.

PURVIS ON PURVIS: "One thing I can say is that I'm a highmotor guy, I'm always running, trying to find the ball. That's just the way I play. I don't know about the nose tackle situation in Cincinnal, but I just hope to do the best that I can do."

HIGH SCHOOL: Became the first player from Swansboro (NC) HS to be selected for Shrine Bowl all-star game Had 10 sacks as a senior, and finished second on the team in tackles Named a *SuperPrep* All-America selection Four-year starter in his prep career, which began at White Oak HS in North Carolina Transferred to Swansboro to be near his grandmother, who was ill.

PERSONAL: Hometown is Jacksonville, N.C. ... Majored in communication studies at UNC ... Full name is Andre Lamont Purvis.

	AN	DRE	PUR	VIS' :	STAT	TISTICS			1
			D	efens	е				
						SACKS-	INT-		FR-
YEAR	TEAM	G-S	TKL	AST	TOT	YDS	YDS	FF	YDS
1992	North Carolina	REDS	SHIRT	FRESI	HMAN	1			
1993	North Carolina	9-0	3	0	3	1-8	0-0	0	2-0
1994	North Carolina	10-0	5	0	5	0-0	0-0	0	0-0
1995	North Carolina	11-0	7	3	10	2-15	0-0	0	0-0
1996	North Carolina	11-1	13	11	24	2.5-23	0-0	1	0-0
CARE	ER	41-1	28	14	42	5.5-46	0-0	1	2-0
YEAR	TEAM	TDs		corin I-Int.R		D-FR.Rt.	s		PTS
1993	North Carolin	a 2	h	0	1	2	0	0	12

MISCELLANEOUS STATISTICS: Tackles-for-Loss (10.5) — 1993 (1), 1994 (3), 1995 (2), 1996 (4.5). Quarterback Pressures (22) — 1994 (4), 1995 (4), 1996 (14). Passes Defensed (2) — 1995 (1), 1996 (1).

	POS	TSEAS	SON	-
--	-----	-------	-----	---

Defense

YEAR	GAME	G-S	TKL	AST	TOT	SACKS- YDS	INT- YDS	FF	FR- YDS
1993	Gator Bowl	1-0	0	0	0	0-0	0-0	0	0-0
1994	Sun Bowl	1-0	0	0	0	0-0	0-0	0	0-0
1995	Carquest Bowl	1-0	0	0	0	0-0	0-0	0	0-0
1996	Gator Bowl	1-0	3	0	3	0-0	0-0	0	0-0
CARE	ER	4-0	3	0	3	0-0	0-0	0	0-0

MISCELLANEOUS POSTSEASON STATISTICS: Quarterback Pressures (2) — 1996 (2).

- 156 ---



CANUTE CURTIS – LB

College: West Virginia

Round 6 (#176 overall)

Ht: 6-2 Wt: 256



THE PLAYERS

Birthdate: 8/4/74

Hard-charging LB from Amityville, N.Y., was a true version of the "Amityville horror" for Big East QBs, shattering West Virginia school record with 34.5 sacks ... A physical defender with superb upper body strength, he fits the mold for LB play in Bengals' new 3-4 scheme Strong contender as a senior for a host of major national awards.

COACH MARK DUFFNER SAYS: "Canute's forte is rushing the passer. When you get 34 sacks playing against the kind of schedule West Virginia faces, and you break the school record of a player like Renaldo Turnbull, you've obviously got some ability. He fits our scheme. This defense presents him a real opportunity to succeed in the NFL."

COLLEGE HIGHLIGHTS - 1996: All-American and All-Big East selection by Football News, and a finalist for Football News Defensive Player of the Year ... Semi-finalist for Football Writers Association's Bronko Nagurski Award, given to college football's top defensive player, and also for the Dick Butkus Award, given to top college LB ... Started all year at Mountaineer's "Rush LB" position, standing up for approximately 65% of plays and in three-point stance for approximately 35% ... Ranked second in the nation with a school-record 16.5 sacks for minus-121 yards, and in raising his career total to 34.5 he easily surpassed former mark of 22 by Renaldo Turnbull ... Became first player in WVU annals to get 10 or more sacks in two different seasons ... Led the team in tackles-for-loss with 11 for minus-27 yards, and finished career with 26 tackles-for-loss, third-most in school history ... His 67 tackles (42 solo) ranked third on the club ... Opened the season in strong fashion vs. Pittsburgh, wilh 2 sacks for minus-16 yards, 2 tackles-forloss for minus-14, a forced fumble and fumble recovery, a deflected pass and 5 tackles (4 solo) ... His 5-yard sack on Marcus Crandell killed final scoring threat to preserve 10-9 victory over East Carolina ... Had 3 sacks for minus-25 and an interception in 20-6 win over Purdue ..., Eight-yard sack and 2 tackles for minus-7 in 13-0 shutout of Maryland ... Had 2 sacks for minus-19 and 3 tackles-for-loss in 34-17 win over Boston College 2 sacks and a fumble recovery in victory over Temple ... 2 sacks and a fumble recovery in 55-14 romp over Rutgers ... Closed college career with 6 tackles (3 solo) and 7-yard sack vs. North Carolina in the Gator Bowl. 1995: Started every game as a junior and led team with 10 sacks for minus-75 yards, most sacks by a Mountaineer since 1989 ... His 62 tackles (43 solo) ranked 4th on team ... Had 2 sacks for minus-20 vs. Purdue and 3 tackles-for-loss, including one that caused fumble, vs. Maryland ... 2 sacks for minus-13 in 45-6 thrashing of Kent State ... 2 sacks and a forced lumble in 31-19 win over Boston College ... 2 sacks for minus-11 and a 4-yard tackle-for-loss vs. Miami, 1994: Started all year as a sophomore at right outside LB, and earned Player of the Game honors three times (vs. Ball State, Pittsburgh and Boston College) ... Plagued arch-rival Pitt in a 47-41 victory with 2 sacks for minus-20, 2 tackles-for-loss for minus-19, a forced fumble, a pass

deflection and 7 tackles (6 solo) ... Had 2 sacks for minus-11 and 7

(Canute Curtis - cont'd)

Carolina in Carquest Bowl. **1993:** Played in 6 games as a freshman and had 2 tackles (one for-loss) vs. Florida in Sugar Bowl. **1992:** Sat out season as a redshirt freshman, retaining freshman eligibility.

WVU HEAD COACH DON NEHLEN SAYS: "Canute is a leader and a tremendous person. He's extremely strong and quick, and a gifted athlete who has a lot of skills. We could do a lot of things with him by taking advantage of those skills."

HIGH SCHOOL: A Division I All-State player at Farmingdale (N.Y.) HS ... An honorable mention All-American by USA Today...Team captain as a senior, when he finished second in voting for New York State Defensive Player of the Year... Led team to a 10-0 record and Nassau County championship as a senior.

PERSONAL: Hometown is Amityville, N.Y. ... Physical education major at West Virginia.

CANUTE CURTIS' STATISTICS

			D	efen	se				
YEAR	TEAM	G-S	TKL	AST	TOT	SACKS- YDS	INT- YDS	FF	FR- YDS
1992	West Virginia	REDS	SHIRT	FRES	HMAN	15.00			
1993	West Virginia	6-0	1	0	1	0-0	0-0	0	0-0
1994	West Virginia	12-12	35	18	53	6-57	0-0	2	1-0
1995	West Virginia	11-11	43	19	62	10-75	0-0	2	1-0
	West Virginia			22	61	15.5-114	1-0	1	3-0
CARE	ER	40-34	118	59	177	31.5-246	1-0	5	5-0

MISCELLANEOUS STATISTICS: Tackles-for-Loss (25) — 1994 (7), 1995 (7), 1996 (11). Passes Defensed (14) — 1993 (1), 1994 (3), 1995 (5), 1996 (5).

— POSTSEASON ——

			D	etens	se				
YEAR	GAME	G-S	TKL	AST	TOT	SACKS- YDS	INT- YDS	FF	FR- YDS
1993	Sugar Bowl	1-0	1	1	2	0-0	0-0	0	0-0
1994	Carquest Bowl	1-1	-4	3	7	2-4	0-0	0	0-0
1996	Gator Bowl	1-1	3	3	6	1-7	0-0	0	0-0
CARE	ER	3-2	8	7	15	3-11	0-0	0	0-0

MISCELLANEOUS POSTSEASON STATISTICS: Tackles-for-Loss (1) — 1993 (1). Passes Defensed (1) — 1996 (1).

HARD ON HOUSTON

The Bengals' all-time high score in a game is 61. It has been done twice, and both times against Houston (now Tennessee). Cincinnati won 61-17 at the Astrodome in 1972, and 61-7 at Riverfront Stadium in 1989.

To further the coincidence, the date for both games was December 17.

The 54-point margin from the 61-7 game is the largest winning margin in Bengals history.



WILLIAM CARR - NT

College: Michigan

Round 7 (#217 overall)

Ht: 6-0 Wt: 314

96

THE PLAYERS

Birthdate: 1/13/75

A true nose tackle, Carr collected 34 tackles-for-loss during his final two seasons with one of the nation's top college programs ... Fits Bengals defensive scheme and should have an excellent chance in wide-open race for playing time at NT ... Showed superb lateral movement in Big Ten and made plays all over the field.

COACH TIM KRUMRIE SAYS: "This guy is a prototype nose tackle, and the only reason he was around so late in the draft is because not too many teams play a 3-4 and need a true nose tackle. In a 4-3, we might not have looked at him. But in this defense, he's got a real chance to find a home. If you want to compare him to somebody, compare him to Jerry Ball. He's that type of player,"

COLLEGE HIGHLIGHTS — 1996: All-Big Ten choice ... Started every game ... His 76 tackles (47 solo) ranked 4th on the team ... Had a 10-yard sack and 4 tackles-for-loss vs. UCLA ... 2 tackles-tor-loss, a deflected pass and 6 tackles vs. Minnesota ... Recovered a fumble vs. Purdue and had 9 tackles (8 solo), including one for 3-yard loss ... Had 4 tackles-for-loss among 11 total (6 solo) and a fumble recovery vs. Penn State. **1995**: Voted to second-team All-Big Ten squad as a lunior

. Played 13 games and started 9, including Alamo Bowl ... Ranked 4th in Big Ten with 21 tackles-for-loss for minus-78 yards ... His 82 tackles (46 solo) ranked fourth on the team ... Joined Mark Messner, Curtis Greer and former Bengal Mike Hammerstein as the only Wolverines to register 20 or more tackles-for-loss in a season ... Had 7 tackles (5 solo) and sacked Johnny Johnson for a 10-yard loss vs. Illinois ... Had 12 tackles (6 solo) vs. Indiana, and credited with 3 tackles-for-loss for minus-17 ... Tied school record with 6 tackles-for-loss in 52-17 win vs. Minnesota, and set a school record with minus-34 yards on those stops ... Followed Minnesota performance with 5 tackles-for-loss vs. Michigan State, for minus-10 ... Had 9 tackles (5 solo), including one for 6-yard loss in 31-23 win over Ohio State ... Closed season with 8 tackles (5 solo) and 2 for-loss in Alamo Bowl vs. Texas A&M. 1994: Played in 11 games as a sophomore, including Holiday Bowl victory over Colorado State, competing at nose tackle and strongside DT ... Had 1-yard sack and 2 solo tackles in Holiday Bowl. 1993: Played four games as a freshman as reserve nose tackle ... 2 solo tackles in his college debut vs. Iowa ... Had 2 tackles and his first career sack vs. Minnesota.

CARR ON THE BENGALS: "To have a chance to play in the National Football League is something special, and also having a chance to play with Cincinnati, they're young and up-and-coming. I just want to have a chance to do for Cincinnati what Russell Maryland did for the Dallas Cowboys and lead them to a Super Bowl."

HIGH SCHOOL: All-State selection at Carter HS in Dallas, Texas, and named state's Defensive Player of the Year by Austin American-Statesman ... Rated as top nose guard prospect in nation by Tom

- 159 -

(William Carr - cont'd)

Lemming's Prep Football Report ... Helped Carter to Class 5A state championship as a senior, with 126 tackles and 24 sacks ... Had 105 tackles and 9 sacks as a junior.

PERSONAL: Hometown is Dallas, Texas ... Sports management & communication major at Michigan.

	1	NILLIA	M CA	RR'S	S STA	TISTICS			
			D	efen	se				-
YEAR	TEAM	G-S	TKL	AST	TOT	SACKS- YDS	INT- YDS	FF	FR- YDS
1993	Michigan	4-0	3	1	4	1-7	0-0	0	0-0
1994	Michigan	10-0	9	5	14	0-0	0-0	0	0-0
1995	Michigan	12-8	41	33	74	6-41	0-0	3	0-0
1996	Michigan	11-11	47	29	76	3-18	0-0	0	3-0
CARE	ER	37-19	100	68	168	10-66	0-0	3	3-0

MISCELLANEOUS STATISTICS: Tackles-for-Loss (35) — 1993 (1). 1995 (19), 1996 (15). Passes Defensed (4) — 1995 (2), 1996 (2).

.....

	-		PU5	ISEA	SUN				
			D	efens	se				
YEAR	GAME	G-S	TKL			SACKS- YDS	INT- YDS	FF	FR- YDS
1994	Holiday Bowl	1-0	2	0	2	1-1	0-0	0	0-0
1995	Alamo Bowl	1-1	5	3	8	0-0	0-0	0	0-0
1996	Outback Bowl	1-1	0	0	0	0-0	0-0	0	0-0
CARE	ER	3-2	7	3	10	1-1	0-0	0	0-0

MISCELLANEOUS POSTSEASON STATISTICS: Tackles-for-Loss (3) — 1994 (1), 1995 (2).

		TENDAN	
Date	Opponent	In-House	Tickets Dist.
9/15	New Orleans	45,412	49,086
9/29	Denver	51,798	55,997*
10/6	Houston	44,680	51,610
10/27	Jacksonville	45,890	52,665
11/10	Pittsburgh	57,265	60,049*
11/24	Atlanta	44,868	51,186
12/8	Baltimore	43,022	52,454
12/22	Indianapolis	49,389	55,909
TOTAL AVERAGE		382,324 47,791	428,956 53,620

'97 BENGALS ROOKIE FREE AGENTS

STEVE BUSH - TE

6-3 258 Arizona State

A key "blue-collar" team performer in Arizona State's unbeaten drive to the Pac-10 championship and Rose Bowl last season ... "He's a tough, mean guy on the football field, and he can catch," said ASU coach Bruce Snyder. "He'll be right where the guarterback needs him to be" ... Had 65 career receptions for 737 yards (11.3 avg.) and 7 TDs, with long catch of 61 yards ... Caught 22 for 263 (12.0) with 3 TDs last season, third-best on team in both receptions and yards ... Missed 3 games with a sprained knee ligament in '96, but came back while still not 100 percent to post career highs of 7 catches and 78 yards in victory over Southern Cal ... Had 3 catches for 41 yards vs. Ohio State in Rose Bowl ... Says Bush: "Playing pro football has been my dream for as long as I can remember" ... Hometown is Paradise Valley, Ariz. ... Attended Paradise Valley HS, where he earned three varsity letters each in football, basketball and baseball Accounting major at ASU Full name is Steven Jack Bush ... Born 7/4/74 ... Contract status: In first season of a two-year deal.

DANA COTTRELL – LB

6-3 234 Syracuse

Versatile performer with good size and excellent work habits started for Syracuse at both inside and outside LB during his career. Slotted at left inside LB during Bengals' May mini-camp ... Played outside as a Syracuse senior and ranked 5th on team in tackles with 48 (25 solo) ... Had 6 tackles-for-loss for 23 yards and one sack for 7 yards ... Strong player against the run as Orangemen posted 8-3 regular season and 30-17 win over Houston in Liberty Bowl ... "Dana has always been a guy who really loves football, and a guy who loves studying football," says SU head coach Paul Pasqualoni. "You could see it every week as he got better and better" ... Hometown is Billerica, Mass. Attended Billerica HS, where he earned All-State honors from the *Boston Herald* and was named defensive MVP of Massachusetts Shriners All-Star Game ... Retailing major at Syracuse ... Full name is Dana Robert Cottrell ... Born 1/11/74 ... Contract status. In first season of a two-year deal.

DAMON DANIELS - WR

6-0 185 Delaware State

Playing in a run-oriented offense, Daniels led Delaware State in receptions (36), receiving yards (775) and TDs (8) last season, and earned honorable mention All-MEAC rating ... Ranked fourth in conference with 21.5-yard average per catch Had 4 catches of 40 or more yards in senior season, and bolstered reputation as a player who can make a catch in traffic ... Ran the 100 and 200-meter dashes for DSU track team, and was named school's Male Athlete of the Year for 1996-97 ... Also led the team in receptions, receiving yards and TDs as a junior (37-714-6) ... "I caught the ball well in all my (pro scouting) workouts, and the Bengals called me 10 minutes after the draft," Daniels recalls. "I could have waited for other offers, but the Bengals didn't draft any receivers, and I felt Cincinnati was the best place for me"... Hometown is Wilmington, Del. ... Attended Camden (NJ) HS ... Born 12/13/74 ... Contract status: In first season of a two-year deal.





THE PLAYERS

TY DOUTHARD – HB

6-1 214 Illinois

Native Cincinnatian and former star at LaSalle HS returns home for a crack at the NFL after playing four years as a starter in the Big Ten Played tailback his first two seasons with Illini, and operated mostly at fullback as a junior and senior ... Left UI as the school's No. 10 alltime rusher with 1851 yards, and also ranks 4th on school's all-time receptions list (128) ... Had 1250 career receiving yards ... Gained 599 yards as a freshman in '93, first freshman to lead Illinois in rushing in 49 years, and came back as a sophomore with team-leading 765 yards and 11 TDs ... Highlight rushing game of his career was in '94, when he gained 172 yards on 35 carries vs. Penn State ... Also topped 100vard mark in '94 against Missouri (126) and Northern Illinois (109) ... Rushing role was reduced after his move to fullback: gained 255 yards on 71 carries as a senior, with 3 TDs ... Had 25 catches in senior season for 227 yards and 1 TD ... Had 4605 career all-purpose yards in high school, including 4105 rushing yards and 40 TDs ... Earned 10 varsity letters at LaSalle (4 track, 3 football, 3 basketball) ... Program management and leisure studies major at Illinois ... Born 5/27/73 ... Contract status: In first season of a two-year deal.

BILLY GRANVILLE – LB

6-3 252 Duke

The leading tackler on Duke's defense last season with 134 stops (61 solo), Granville comes to Bengals with reputation as an all-out player who craves contact ... Tied for team lead with 3 forced fumbles ... Slotted in Bengals' mini-camp to compete at right inside LB position Undisputed leader of the Duke defensive unit, he called all signals Finished Duke career with 374 tackles (207 solo), good for 6th on school's all-time list ... Has earned a first-degree black belt in karate, completing regimen that included sparring against four adversaries at one time and running five miles barefoot in winter snow ... "Karate has helped the quickness of my reactions," Granville says, "but the most important thing is what it's done for my mental attitude. I feel like I can persevere through anything and overcome any odds" Graduated in December with a degree in sociology ... Hometown is Lawrenceville, N.J. ... Attended Lawrenceville HS, where he was named state Player of the Year by Trenton Times ... Born 3/11/74 Contract status: In first season of a two-year deal.

CHAD GROOVER - T



A fixture in the Mountaineer offensive line since 1993, Groover finished his career with 2733 snaps played, second-most in school history ... Has classic size for the pro game, and tests well for guickness and agility ... Credited in coaches' ratings with allowing just four sacks in his four seasons, and with yielding just two sacks in his last 1733. snaps at left tackle No sacks allowed in 645 snaps as a junior Started his last 19 games, and credited by coaches with 9 "winning performances" in 11 games as the starter at LT in 1996 ... Named firstteam All-Southern Conference in both media and head coaches' polls as junior and senior ... Hometown is Winston-Salem, N.C. Attended RJ Reynolds HS, where he was an all-conference performer in track and



'97 BENGALS ROOKIE FREE AGENTS

a letterman in basketball as well as a four-year football letterman ... Physical education major at Appalachian State Born 5/23/74 ... Contract status: In first season of a two-year deal.

MIKE JENKINS – WR

6-3 191 Hampton

An excellent prospect from the Division I-AA ranks with good size. improving hands and concentration, and what one scout called "sneakytype" speed ... Improved his reception and yardage marks in each of his four seasons while posting career totals of 148 receptions for 2629 yards (17.7 avg.) and 20 TDs ..., Career yardage total is a school record ..., Named a Division I-AA All-American as a junior when he caught 52 passes for B36 yards with 7 TDs, and caught 56 for 963 as a senior even though team took on more of a run-oriented personality that season

.... Set school record for receptions in a season in '95, and broke that mark himself in '96, ..., "Mike is a big, strong physical wide receiver who's hungry for the football," says Hampton head coach Joe Taylor. "With continuous hard work and dedication, he has a great chance of playing at the next level" Set a school record in '94 with 223 receiving yards against C.W. Post ... Hometown is Portsmouth, Va.... Accounting major at Hampton ... Born 8/25/74 Contract status: In first season of a two-year deal.

ERIC KRESSER – QB

6-2 223 Marshall

Prolific passer led Marshall to Division I-AA national title last season, completing 226-of-375 passes (60.2%) for 3407 yards, 35 TDs and 11 INT ... Completed 18-of-28 (64.3%) for 324 yards and 4 TDs in Thundering Herd's 49-29 victory over Montana in national little game ... "Eric plays a great game every Saturday," said MU coach Bob Pruett during the championship run. "He's an exceptional quarterback who just does not make many mistakes" ... Transferred to Marshall from Florida, where he posted excellent numbers in limited action as backup to Danny Wuerffel (1996 Heisman Trophy winner) ... Played for Gators from 1993-95, completing 93-of-160 (58.1%) for 1572 yards, 18 TDs and 5 INT

.... Threw for 12 TDs and just 2 INT at Florida in '95, and passed for a school-record 458 yards vs. Northern Illinois in his only start ... His 96-yard TD pass to Jacquez Green vs. Northern Illinois is second-longest pass in Florida history ... Born in Cincinnati, but moved as a youth to Palm Beach Gardens, Fla. ... Attended Palm Beach Gardens HS, where he finished with school records for passing yards (5364) and TD passes (44) and was named one of nation's Top 40 players by *Atlanta Journal-Constitution* ... Born 2/6/73 ... Full name is Eric Joel Kresser ... Contract status: In first season of a two-year deal.

ANTHONE LOTT – CB

5-9 194 Florida

A first-team All-Southeastern Conference performer the past two seasons, Lott played 803 snaps in the regular season (second-most on the defense) for the 1996 NCAA champion Gators ... Aggressive player who is stronger and more durable than his size might indicate ... Had 274 career tackles with 67 'Big Plays' (9 INT, 7 forced fumbles, 4 fumble

163 -

(e)

THE PLAYERS

'97 BENGALS ROOKIE FREE AGENTS

(Anthone Lott - cont'd)

recoveries, 5 tackles-tor-loss and 42 passes defensed) ... A four-time letter winner, he played in 51 games with 46 starts ... Three of his interceptions came last season, when he also had 54 tackles (37 solo) ... Named a third-team All-American by *Football News* in '96, and was one of 15 finalists for *Football News* 'Defensive Player of the Year Award

... Had 4 tackles in Sugar Bowl victory over Florida State, and 6 tackles with an INT the previous year vs. Nebraska in Fiesta Bowl ... As a junior, he was the only unanimous defensive selection by SEC coaches to the all-conference team ... Hometown is Jacksonville, Fla. ... Attended Raines HS, where he earned All-City honors in football and as a sprinter in track ... Born 7/22/74 ... Full name is Anthone Vouchan Lott ... Contract status: In first season of a two-year deal.

DARRELL MEDLEY – FB

6-2 237 Virginia

A powerful and durable blocking FB, Medley played a key role in the rushing success of Virginia TB Tiki Barber and will bid for a similar role in Bengals' attack ... Did not miss a game in his Virginia career, and hed a school record with 49 games played (including 4 bowls) Had 4 rushes for 15 yards and a 3-yard reception vs. Miami last season In Carquest Bowl ... Career regular-season totals were 183 rushing yards. on 54 carries and 1 TD, and 80 yards on 9 catches and 1 TD ... Rushed for 135 yards with 4.1 avg. as a junior, including career-high 59 yards on 10 carries vs. Georgia Tech ... Played in 1996 as a graduate student, having already earned an undergraduate degree in sociology ... Pursuing master's degree in counseling education ... Hometown is South Boston. Va. ... Attended Halifax County HS, where he earned multiple letters in football, baseball and basketball and was a member of the National Honor Society (academics) Hobbies include cycling, model cars and working on cars ... Born 1/3/74 ... Full name is Darrell Scott Medley ... Contract status: In first season of a two-year deal.

WAYNE MESSAM – WR

6-4 206 Florida State

Not a regular starter at highly-ranked Florida State, but is a big target who uses his size well and has deceptive speed ... Excellent prospect for future development ... Has shown a willingness to catch the ball in traffic ... Displayed potential to excel against top competition when he caught 6 for 103 yards in Seminoles' victory over Notre Dame in Orange Bowl following '95 season ... Caught 21 for 299 yards (14.2 avg.) and 3 TDs in '96, posting career highs in all categories ... Career receiving totals were 62 for 793 yards (12.8) and 4 TDs ... Started 2 games as a senior and played in all 11 ... Top games as a senior were 6 catches for 72 yards and a TD vs NC State and 5 catches for 90 yards and a TD vs. Virginia ... Score vs. Virginia was a 48-yarder, and he had a 51-yard TD catch as a sophomore ... Hometown is South Bay, Fla. ... Attended Central HS in Bell Glade, Fla., where he played both ways in football and was a Class 3A All-State selection ... Student body president at Central and member of the National Honor Society, and was FSU's student body vice-president as a senior Was only member of the FSU football learn with his own home page on the Internet Born 6/7/74 Contract status: In first season of a two-year deal.

GEROY SIMON – WR

6-0 183 Maryland

Solid, all-around receiver from major program ... Consistently productive career saw him leave Maryland with 185 receptions for 2059 yards, ranking No. 2 in both categories in school history ... Had 10 career TD receptions and an 11.1-yard avg. per catch ... Played at Maryland under head coach Mark Duffner, who joins Bengals in '97 as LBs coach

Simon's 16 catches vs. Florida State in 1995 stands as an Atlantic Coast Conterence record; gained 124 yards in that game ... Caught 35 for 534 yards and 3 TDs as a senior, posting career-high 15.3 avg. yards per catch ... Biggest season was 1994 as a sophornore, when he set an ACC record with 77 catches, and produced 891 yards with 5 TDs ... His 7.0 catches per game in '94 ranked 4th in the nation ... Had 94-yard kickoff return for TD in 1994 vs. N.C. State, and averaged 10.1 yards on 14 punt returns as a senior ... Hometown is Johnstown, Pa ... Attended Johnstown HS, where he was a captain and three-time letter winner in tootball and four-year letterman in track ... Born 9/11/75 ... Contract status. In first season of a two-year deal.

TIM TERRY – LB

6-3 248 Temple

A delensive lineman at Temple, Terry is a fine athlete with good speed and will try to crack Bengals' roster as an outside linebacker. Was slowed by groin pull as a senior, but still started all 11 games and produced 5 sacks and a team-high 11 DB pressures ... Had 56 tackles (29 solo) and three forced fumbles ... Had a 7-yard sack and 3 pressures vs. Rutgers, and a 5-yard sack and 2 pressures vs. Boston College ... Played all 44 games in his four years with Owls, and started 43 ... Had 208 career tackles (99 solo) and 27 OB pressures ... Top season for tackles was his junior year, when he had 72 (33 solo), including 8 for losses of 20 yards ... Hometown is Hempstead, N.Y. ... Attended Hempstead HS, where he was an All-New York State football honoree and competed in track and lacrosse, and also was a member of the National Honor Society (academics) ... Political science major at Temple Born 7/26/74 ... Contract status: In first season of a two-year deal.

KENNY WILKINS - FS

6-3 215 Colorado

Saw limited playing time at Colorado, due partly to injuries, and must be considered a developmental prospect. But he brings a blend of near-linebacker size and cornerback's quickness to the safety position

... Missed the entire '96 season due to a broken left foot suffered in preseason drills, but proved worthiness for NFL consideration as a junior in 1995, when he played all 12 games and started eight, including the Cotton Bowl ... Had 37 tackles, 7 passes defensed and 5 key third-down tackles ... Had an interception against Missouri ... Played mostly as a detensive reserve and on special teams in 1993 and '94 ... Clocked in 4.35 seconds in the 40-yard dash in '93 ... Redshirted in '92, and thus did not have the option to take '96 as a redshirt and continue college career ... Hometown is Mesa, Ariz ... Attended Westwood HS in Mesa, where he played running back as well as safety, earning honorable mention All-America honors from *USA Today* ... Also a prep track star, running 10.66 in 100 meters ... Unable to participate in Bengals May mini-camp due to exam schedule Born 4/11/73 ... Contract status; In first season of a two-year deal.



THE PLAYERS

6

LAWRENCE WRIGHT – SS 6-1 211 Florida

Key performer all season on Florida's national championship team. he won '96 Jim Thorpe Award as nation's top defensive back ... A firstteam All-SEC choice in '95 and '96 ... Finished career with 331 tackles, 12.5 tackles-for-loss, 5 INT, 20 passes defensed, 8 forced fumbles and 4 tumble recoveries ... Ranked 3rd on team in '96 with 76 tackles. Including team-high 18 (8 solo) in regular-season contest vs. Florida State ... Closed career by leading team with 7 tackles in Sugar Bowl vs. Florida State ... Led team in tackles as a junior (109) and also in coaches' designation of "Big Plays" (25) ... Tied with teammate Johnie Church for UF's defensive Best Effort Award ... Named four times to the SEC Academic Honor Roll, and named in 1996 to College Football Association's Scholar-Athlete Team ... Active in community affairs, he started the "Right Trak" program for underprivileged kids in his hometown of Miami, and was one of four "Good Sports" award winners from Sports Illustrated for Kids ... Attended North Miami HS through 1990, and attended Valley Forge Military Academy in Fort. Wayne, Pa., in 1991 Born 9/6/73 Full name is Lawrence D. Wright III Contract status: In first season of a two-year deal.

A SPECIAL EXPLOSION

The Bengals' record for most points in a game by the special teams is 31, from a 43-14 victory at Buffalo on Nov. 8, 1970.

Lemar Parrish scored two special teams touchdowns, one on a 95-yard kickoff return and another on an 83-yard return of a blocked field goal. Horst Muhlmann added 15 points on five field goals, and four PATs by Muhlmann completed the special teams onslaught.

The offense scored only one TD, one a one-yard run by Jess Phillips. The defense scored a TD on an eight-yard fumble return by Royce Berry.

DEFENSE DOES ITS PART

The Bengals' 61-17 victory at Houston on Dec. 17, 1972 tied for most points ever scored by Cincinnati — stands also as the only game in which the Cincinnati defense has scored three touchdowns.

All three TDs came on interception returns. Lemar Parrish scored on returns of 25 and 33 yards, and Neal Craig scored from 63 yards.

SECTION 3

BENGALS '96 IN REVIEW

NI

NCI

BENGALS 1996 STATISTICS

WON 8, LOST 8

DATE	W/L	SCORE	OPPONENT	ATT
Sept. 1	L	16-26	at St. Louis	62,659
Sept. 8	L		at San Diego	55,880
Sept. 15	W		New Orleans	45,412
		10-14		
				44,680
			at Pittsburgh	58,875
Oct. 20	L		at San Francisco	63,218
			Jacksonville	
			at Baltimore	
Nov. 10 .	W		Pittsburgh	57,265
Nov. 17 .	L		at Buffalo	75,549
Nov. 24 .	W		Atlanta	44,868
Dec. 1	L		at Jacksonville	57.408
Dec. 8	W		Baltimore	43.022
Dec. 15 .	W		at Houston	15,131
Dec 22	W	31-24	Indianapolis	49 389

TEAM STATISTICS	BENGAL	S	(PPON	
TOTAL FIRST DOWNS		32			317
Rushing		14			109
Passing					
Penalty		28			12
3rd Down: Made/Att.	102/2	36			4/214
3rd Down Pct.		43.2			
4th Down: Made/Att.		12			.8/13
4th Down Pct		41.7			61.5
POSSESSION AVG.		33			28:27
TOTAL NET YARDS		25			5469
Avg. Per Game		26.6			341.8
Total Plays		88			1047
Avg. Per Play					
NET YARDS RUSHING		93			1643
Avg. Per Game					
Total Rushes					
NET YARDS PASSING	34	32			3826
Avg. Per Game		14.5			239.1
Sacked/Yards Lost	47/2	94		3	2/202
Gross Yards	37	26			4028
Att./Completions	563/3	16		57	1/319
Completion Pct.		56.1			55.9
Had Intercepted		16			34
PUNTS/AVERAGE					
NET PUNTING AVG.	82/	34.0			61/38 5
PENALTIES/YARDS	90/6	78		10	2/768
FUMBLES/BALL LOST	19	19			16/10
TOUCHDOWNS		43			42
Rushing					
Passing					
Returns					
SCORE BY PERIODS	1 2	3	4	ОТ	TOTAL
Bengals 5	7 111	65	139		372
Opponents 6	7 105	86	108	3	369

SCORING	TD:	Ru	Pa	Rt	K-PAT	2-PtC	FG	S	TP
Pelfrey	0	0	0	0	41/41	0	23/28	0	110
Pickens	12	0	12	0	-	1	-	0	74
Carter	9	8	t	0	-	0	-	0	54
Scott	5	0	5	0	-	0	-	0	30
McGee	4	0	4	0	-	0	~	0	24
Bieniemy	2	2	0	0	-	0	-	0	12
Blake	2	2	0	0		0	-	0	12
Dunn	2	0	1	1		0		0	12
Hearst	1	0	1	0	-	1	3	0	8
Ambrose	1	0	0	- 1	-	0	~	0	6
Cothran	1	1	0	0	-	0	2	0	6
Francis	1	0	0	1	-	0	-	0	6
Hundon	1	0	1	0	-	0	-	0	6
Milne	1	1	0	0	-	0	2	0	6
Spencer	1	0	0	1	1.19	0	1.10	0	6
Bengals Opponents	43 42	14 15	25 22	4 5	41/41 40/40	2/2 1/2	23/28 25/30	0	372 369

SACKS: Wilkinson 6.5, McDonald 5.0, Copeland 3.0, Francis 3.0, Tovar 3.0, T, Johnson 2.5, Langford 2.0, Stallings 2.0, Sawyer 1.5, Orlando 1.0, Smith 1.0, von Oelhoffen 1.0, Morabito 0.5. Bengals Total: 32.0. Opponents Total: 47.0.

BENGALS '96 IN REVIEW

RUSHING	NO	YDS	AVG	LG	TD
Hearst		847	3.8	24	0
Blake		317	4.4	18	2
Bieniemy		269	4.8	33t	2
Carter		264	2.9	311	8
Colhran		44	2.9	9	1
Wilhelm		24	4.0	18	0
Milne		22	2.8	5	1
Scott		4	1.3	8	0
Pickens	2	2	1.0	2	0
Bengals	478	1793	3.8	331	14
Opponents	444	1643	3.7	45t	15
RECEIVING	NO	YDS	AVG	LG	TD
Pickens		1180	11.8	611	12
Scott	100	833	14.4	501	5
McGee	20	446	11.7	22	4
Dunn		509	15.9	40	1
Bieniemy	00	272	8.5	42	0
Carter	00	169	7.7	20	1

Opponents	319	4028	12.6	57	22
Bengals	316	3726	11.8	61t	25
Hundon		14	14.0	141	1
Sadowski	3	15	5.0	8	0
Milne		29	9.7	15	0
Cothran		49	7.0	14	0
Battaglia	8	79	9.9	17	0
Hearst		131	10.9	40	1
Carter	22	169	7.7	20	1

PASSIN	IG			CMP	YDS/		TD		INT		SACK/	
	ATT	CMP	YDS	%	ATT	TD	%	INT	%	LG	LOST	RAT
Blake	549	308	3624	56.1	6.60	24	4.4	14	2.6	611	44/278	80.3
Wilhelm	13	7	90	53.8	6.92	1	77	.2	15.4	38	3/16	61.9
Pickens	1	1	12	100.0	12.00	0	0.0	0	0.0	12	0/0	116,7
Bengals Opp.	563 571	316 319	3726 4028	56.1 55.9	6.62 7.05	25 22	4.4 3.9	16 34	2.8 6.0		47/294 32/202	79.4 66.1

169 -

(1996 Bengals Statistics - cont'd)

INTERCEPTIONS	NO	YDS	AVG	LG	TD
Ambrose		63	7.9	311	1
Spencer		48	9.8	34	0
Tovar		42	10.5	24	0
Francis		61	20,3	421	1
Walker		35	17.5	35	0
Myers		10	5.0	10	0
Rod Jones	2	2	1.0	2	0
Orlando	2	0	0.0	0	0
Sawyer	2	0	0.0	0	0
Roger Jones		30	30.0	30	0
Dixon	1	10	10.0	10	0
Wilkinson	1	7	7.0	7	0
Langford	1	0	0.0	0	0
Bengals	34	308	9.1	421	2
Opponents	16	172	10.8	61	1

PUNTING	NO	YDS	AVG	NET	TB	In-20	LG	B
L. Johnson	80	3630	45.4	34.4	17	16	67	1
Pelfrey	1	4	4.0	4.0	0	0	4	0
Bengals	82	3634	44.3	34.0	17	16	67	1
Opponents	61	2706	44.4	38.5	7	20	65	0

PUNT RETURNS	RET	FC	YDS	AVG	LG	TD
Sawyer		5	117	7.8	62	0
Myers		2	51	5.7	12	0
Dunn		1	54	7.7	20	0
Hundon	1	0	-7	-7.0	-7	0
Pickens	1	0	2	2.0	2	0
Bengals	33	8	217	6.6	62	0
Opponents	38	6	502	13.2	64	0

KICKOFF RETURNS	NO	YDS	AVG	LG	TD
Dunn	35	782	22.3	90t	1
Sawyer	12	241	20.1	.33	0
Hundon	10	237	23.7	.31	0
Hill	9	173	19.2	29	0
Sadowski	2	7	3.5	7	0
Baltaglia	1	8	8.0	8	0
Cothran	1	11	11.0	11	0
Bengals	70	1459	20.8	90t	1
Opponents	69	1642	23.8	95t	1

1-19	20-29	30-39	40-49	50+	TOTAL
1/1	7/7	10/11	5/9	0/0	23/28
1/1	7/7	10/11	5/9	0/0	23/28
0/0	9/9	6/7	9/12	1/2	25/30
	1/1 1/1	1/1 7/7 1/1 7/7	1/1 7/7 10/11 1/1 7/7 10/11	1/1 7/7 10/11 5/9 1/1 7/7 10/11 5/9	1/1 7/7 10/11 5/9 0/0 1/1 7/7 10/11 5/9 0/0

FIELD GOAL ATTEMPTS BY GAME:

Pelfrey: (27G.35G.47G) (-) (33G,21G,35G,37N) (44G) (42G,31G,40N) (19G) (-) (-) (41G,49G,34G) (32G,34G) (30G) (36G,20G) (42B,22G,34G) (49N, 23G,26G) (47N) (25G)

Opponents: (44N,42G,20G,29G,20G) (47G,23G) (51G,37G,25G) (-) (40G, 32G,49G) (33G,22G) (-) (-) (-) (46G,42N) (22G) (33G,54N) (25G,46G,40G, 39G,20G) (45N) (46G,34N,42G) (32G)

DEFENSIVE STATISTICS (Based on coaches' film evaluations)

69 75 53 63 55 38 	66 41 62 21 16	4 2 1 6	139 118 116	1-6 3-15	2-0	7	1	0-0
	62 21 16	1 6	116		4-42	10		
53 63 55 38	21 16	6	116			10	0	0-0
63 55 38	16			0-0	2-35	2	1	0-0
55			90	3-23	3-61	4	11	3-0
38		2	73	0-0	5-48	21	0	1-59
	24	2	64	5-32	0-0	1	1	0-0
1111 T. 1	15	3	59	6.5-51.5	1-7	5	0	1-0
46	11	0	57	0-0	8-63	20	1	0-0
30	19	0	49	2.5-22	0-0	3	0	0-0
	15	0	44	1.5-11.5	2-0	7	1	0-0
	8	8	43	3-18.5	0-0	6	1	0-0
	13	2	34	1-8	0-0	0	0	1-0
	9	0	31	0-0	1-10	0	0	0-0
	14	1	31	2-6	1-0	1	0	1-0
	8	0	29	0-0	0-0	2	0	0-0
	9	0	24	0-0	2-10	1	0	0-0
14	2	1	17	1-2.5	0-0	2	0	0-0
	4	1	14	2-6	0-0	0	2	0-0
9	3	0	12	0-0	2-2	2	0	0-0
5	6	1	12	0-0	0-0	1	0	0-0
	3	0	11	0-0	1-30	1	0	0-0
6	1	0	7	0.5-0	0-0	0	0	0-0
	1	1	5	0-0	0-0	0	0	0-0
1	0	0	1	0-0	0-0	0	0	1-0
1	0	0	1	0-0	0-0	0	0	0-0
0	0	0	0	0-0	0-0	0	σ	0-0
0	Ó	0	0	0-0	0-0	0	0	0-0
0	0	0	0	0-0	0-0	0	0	0-0
	29 27 19 22 16 21 15 14 9 9 5 8 6 3 1 1 0 0 0	29 15 27 8 19 13 22 9 16 14 21 8 15 9 4 9 5 6 8 3 6 1 3 1 1 0 0 0 0 0	$\begin{array}{cccccccccccccccccccccccccccccccccccc$	$\begin{array}{cccccccccccccccccccccccccccccccccccc$	$\begin{array}{cccccccccccccccccccccccccccccccccccc$	$\begin{array}{cccccccccccccccccccccccccccccccccccc$	$\begin{array}{cccccccccccccccccccccccccccccccccccc$	$\begin{array}{cccccccccccccccccccccccccccccccccccc$

 NOTE: Tackles for loss (TFL) in a player's final season statistics count as solo tackles (TKL) when added to his career statistics.

SPECIAL TEAMS

33357521121	17 16 13 13 12 11 10 9 8 8 8 8 7	FF 0 1 0 1 0 0 0 0 0 0 0 0 0 0 0	YDS 0-0		0 0 0 0 0 0 0 0 0 0 0 0 0 0	
53557	16 13 12 11 10 9 8 8	0 1 0 1 0 0 0 0 0 0 0	0-0 0-0 0-0 0-0 0-0 0-0 0-0 0-0 1-0 0-0		0 0 0 0 0 0 0 0 0 0 0 0 0 0	000000000000000000000000000000000000000
3	13 13 12 11 10 9 8 8	0000000	0-0 0-0 0-0 0-0 0-0 0-0 0-0 0-0 1-0 0-0			0
5	13 12 11 10 9 8 8	0000000	0-0 0-0 0-0 0-0 0-0 0-0 1-0 0-0			0
57	12 11 10 9 8 8	0000000	0-0 0-0 0-0 0-0 0-0 1-0 0-0			0
7521121	9 8 8	0000000	0-0 0-0 0-0 0-0 1-0 0-0		0 0 0 0 0	0
521	9 8 8	0000000	0-0 0-0 0-0 1-0 0-0	0 0 0 0 0	0000000	0
2112	9 8 8	000000	0-0 0-0 1-0 0-0	0 0 0 0	000000	0
1	8 8	0 0 0	0-0 1-0 0-0	0000	0 0 0	0
1	8	0	1-0 0-0	0	0	0
2		0	0-0	0	0	~
1	7	~		M.	M	
5				0	0	0
T	6	0	0-0	0	0	0
5					0	0
2 · ·			0.0		0	0
1		0		· · · · · · · · · · · · · · · · · · ·		0
0		0			0	0
4		1			0	0
1		0	N 10		0	0
Ł	2	0		~	0	0
	2	0	19 14		u o	
	4	0			0	
0	1	0			0	
0	1	0	~ ~	0	0	1
U.	0	0	1-0	0	0	0
	_	0 0 G — Bloc	1 5 0 1 4 0 0 3 0 1 2 1 1 2 0 1 0 0 1 0 0 0 0 1 0 0 0 0 1 0 0 0 0	1 5 0 0-0 1 4 0 0-0 0 3 0 1-0 1 2 1 0-0 1 2 1 0-0 1 2 0 0-0 1 2 0 0-0 1 2 0 0-0 1 2 0 0-0 0 1 0 0-0 0 1 0 0-0 0 1 0 0-0 0 0 0 1-0 G — Blocked Field Goal Field Goal	$ \begin{array}{cccccccccccccccccccccccccccccccccccc$	$ \begin{array}{cccccccccccccccccccccccccccccccccccc$

BENGALS '96 IN REVIEW

'96 BENGALS REGULAR SEASON

GAME 1 ST. LOUIS 26, BENGALS 16 Sunday, Sept. 1, at Trans World Dome

The Bengals opened the season with a highly frustrating loss, falling to a St. Louis team which would finish two games behind them in the final standings. Cincinnati was unable to hold a 16-7 lead, provided by Darnay Scott on a sixyard pass from Jeff Blake with 9.16 remaining in the third quarter. Cincinnatis defense allowed a season-low 209 yards, but in the final 24 minutes, the Bengats suffered two lost tumbles, an interception, a blocked punt and eight penalties. Cincinnati's Doug Pelfrey went 3-for-3 on field goals in the first half, but St. Louis' Chip Lohmiller went 4-tor-4 in the second half.

	icinnati	6 0	73	0 16	- 16 - 26
TEAM	SCORING PLAY				QTR/LEFT
CIN -	- D. Pelfrey FG 27				
STL -	- L. Phillips 1 run (C. Lohmiller ki	ck)			1/6:25
CIN -	 D. Pelfrey FG 35 				
CIN -	 D. Pelfrey FG 47 				2/3:18
CIN -	 D. Scott 6 pass from J. Blake (D. 	Pelfrev	kick)		3/9:16
STL -	 C. Lohmiller FG 42 		and a		3/4:45
STL -	 C. Lohmiller FG 20 				4/14:54
	 C. Lohmiller EG 29 				4/9/18
STL -	- L. Phillips 1 run (C. Lohmiller kin	ck)			4/7:33
STL -	 C. Lohmiller FG 20 				4/5:26

Missed FG: C. Lohmiller (STL) 44 WR. Attendance: 62.659. Time: 3.29

	CINCINNATI	ST. LOUIS
First Downs	14	
Third Down Efficiency	9-18-50%	5-16-31%
Total Net Yards	242	209
Net Yards Rushing	37	70
Net Yards Passing Sacks Against-Yards Lost		
Sacks Against-Yards Lost		2-15
Passes-Completions-Interceptions	40-23-2	35-13-1
Punis-Avg. Yards	3-26.3	3-45.3
Penalties-Yards	15-96	11-61
Fumbles-Lost	3-3	3-2
Time of Possession		

				RUS	HING				
BENGALS	ATT	YDS	LG	TD	RAMS	ATT	YDS	LG	TD
K. Carter E. Bieniemy G. Hearst J. Blake D. Scott	142/321	14 12 6 4 1	97 4 4	00000	L. Phillips H. Green S. Walsh G. Robinson D. Harris	21-5-573-1	46 15 13 -4 0	68350	20000
TOTAL	22	37	9	0	TOTAL	35	70	13	2
				PAS	SING				
BENGALS	ATT	CMP	YDS	TD/I	RAMS	ATT	CMP	YDS	TD/I
J. Blake	40	23	226	1/2	S. Walsh	35	13	154	0/1
TOTAL	40	23	226	1/2	TOTAL	35	13	154	0/1
BENGALS	NO	YDS	LG	RECE	IVING RAMS	NO	YDS	LG	TD
C. Pickens D. Scott K. Carter T. McGee E. Bienlemy M. Battaglia J. Cothran	665221-	91 76 22 19 10 4 4	46 27 18 8 4 4	0 1 0 0 0 0 0	E, Kennison I, Bruce H, Green G, Robinson	4 4 1	70 40 38 6	32 18 17 6	0000

TOTAL 23 226 TOTAL 46 1 13 154 32 n

INDIVIDUAL DEFENSE

 CINCINNATI — Leading Tackler: S. Tovar 7-3-10, Sacks: J. Francis 1-8, D. Wilkinson 1-7. Interceptions: A. Ambrose 1-0. Forced Fumbles: A. Ambrose 1, B. Walker 1, Fumble Recoveries: J. Francis 1, A. Smith 1.
 ST. LOUIS — Leading Tacklers: C. Jenkins 7-1-8, R. Jones 7-1-8, R. Phiter 6-2-8. Sacks: K. Carter 1-9, J. Jones 1-7, L. O'Neal 1-5. Interceptions: K. Lyle 1-58, C. Jenkins 1-(-3). Forced Fumbles: K. Carter 1, Fumble Recoveries: C. Jenkins 1, L. O'Neal 1-5. Jenkins 1, L. O'Neal 1

GAME 2

SAN DIEGO 27, BENGALS 14

Sunday, Sept. 8, at San Diego Jack Murphy Stadium

The Bengals' offense continued its early-season struggles, managing only 249 total net yards. Cincinnati had just 62 yards rushing on 22 attempts, and Jeff Blake completed only 14 of 33 passes. The Chargers jumped to a 14-0 lead by early in the second quarter, on a one-yard TD run by Leonard Russell and a 21-yard scoring pass from Stan Humphries to Tony Martin. The Bengals closed the gap to 14-7 at halftime on Blake's 27-yard TD connection to Carl Pickens, but the Chargers had moved to a 27-7 lead before Clincinnati scored again on a 12-yard pass from Erik Wilhelm to Tony McGee. The Bengals fell to 0-2, and San Diega improved to 2-0.

		innati	77	03	7 10	- 14 - 27
TEAL	N	SCORING PLAY				QTR/LEFT
SD SD SD SD SD SD CIN	THE	L. Russell 1 run (J. Garney kick) T. Martin 21 pass from 5. Humphr C. Pickens 27 pass from J. Blake J. Carney FG 47 J. Carney FG 23 L. Russell 1 run (J. Carney kick) T. McGee 12 pass from E. Wilhell	ries (J. (D. Pel	Carne Ifrey ki	y kick) ck)	2/10.52 2/1:53 3/10:39 4/13:13 4/11.51

Missed FG: None. Attendance: 55,880. Time: 3:07

	CINCINNATI	SAN DIEGO
First Downs	. 14	
Third Down Efficiency Total Net Yards		
Total Net Yards		383
Net Yards Rushing		
Nel Yards Passing		
Sacks Analost-Yards Lost	0-0	1-6
Paccas-Camplolings-Intercentions	36-17-1	42-27-2
Dunto Aug Varde	7-52	4-46.8
Penallies-Yards		8-79
Fumbles-Lost Time of Possession		
Time of Possession		

BENGALS '96 IN REVIEW

BENGALS	ATT	YDS	LG	TD	CHARGERS	ATT	YDS	LG	TD
E. Wilhelm G. Hearst K. Carter J. Blake D. Scott C. Pickens E. Bieniemy	2773111	22 16 13 8 8 2 -7	1899 10827	000000000000000000000000000000000000000	L Russell A Hayden S Humphries T. Fletcher S, Salisbury	16 13	62 46 43 -1	13 12 22 -1	200000000000000000000000000000000000000
TOTAL	22	62	18	0	TOTAL	34	114	13	2

Same and	1000		100		SING			-	T.D. //
BENGALS	ATT	CMP	YDS	10/1	CHARGERS	ALL	CIMP	102	10/1
J. Blake E. Wilhelm	33	14 3	163 24	1/1 1/0	Humphries Salisbury	41 1	27 0	275 0	1/1 0/1
TOTAL	36	17	187	2/1	TOTAL	42	27	275	1/2

				RECE	IVING				
BENGALS	NO	YDS	LG	TD	CHARGERS	NO	YDS	LG	TD
C, Pickens G, Hearst T, McGee M, Battaglia K, Carter J, Cothran E, Bieniemy D, Dunn	4322222	63 17 34 20 12 9 8	27 922 17 20 7 98	101000000	T. Martin T. Fletcher A. Coleman A. Pupunu C. Jones A. Hayden W. Reeves	00000011	96 51 70 22 23 10 3	21 13 32 10 13 10 3	000000000000000000000000000000000000000
TOTAL	17	187	27	2	TOTAL	27	275	32	1

INDIVIDUAL DEFENSE

CINCINNATI — Leading Tackler: B. Orlando 5-6-11. Sacks: D. Wilkinson 1-6. Interceptions: A. Ambrose 2-4. Forced Fumbles: None. Fumble Recoveries: None.

SAN DIEGO — Leading Tackler: T. Shaw 6-1-7. Sacks: None. Interceptions: K. Gouveia 1-21. Forced Fumbles: None. Fumble Recoveries: J. Seau 1.

('96 Bengals Regular Season — cont'd)

GAME 3 BENGALS 30, NEW ORLEANS 15 Sunday, Sept. 15, at Cinergy Field

The Bengals started their march to the NFL's 1996 turnover ratio championship with their home-opening victory over the Saints, Cincinnati led by a modest 319-314 in net offense, but posted a 4-0 margin in turnover differential, with threeinterceptions, one fumble recovery and no giveaways. Ki-Jana Carter's 31-yard louchdown run put Cincinnati ahead 17-6 at halftime, and Carter had a seasonhigh 63 rushing yards for the game. The Bengals improved to 1-2, and New Orleans lell to 0-3.

		Orleans	3 14	63	3 10	- 15 - 30
TEAL	M	SCORING PLAY				QTR/LEFT
CIN	-	D. Pelfrey FG 33			iasana	1/8:25
NO	-	D. Brien FG 51		umum	minim	1/2:42
CIN	-	D. Scott 24 pass from J. Blake (D	. Pelfre	v kick)		2/10:48
NO	-	D. Brien FG 37				2/3:44
CIN	-	K. Carter 31 run (D. Pelfrev kick)				2/1:43
NO	-	R Zellars 3 run (two-pt, attempt fa	ailed)			3/13:27
CIN	-	D. Peltrey FG 21				3/2:55
CIN	-	D. Pelfrey FG 35				4/14:39
NO	-	D. Brien FG 25				4/9:20
CIN	-	E Bieniemy 5 run (D. Pelfrey kick	1			4/4:00
						internet in the second

Missed FG: D. Pelfrey (CIN) 37 WL. Attendance: 45,412. Time: 3:11

	NEW ORLEANS	CINCINNATI
First Downs		24
Third Down Efficiency	5-11-45%	9-18-50%
Total Net Yards		319
Net Yards Rushing		
Net Yards Passing		
Sacks Analest-Yards Lost	1-9	2-7
Passes-Completions-Interceptions	39-21-3	39-22-0
Punts-Avg. Yards	1-44	3-53 3
Penalties-Yards		
Fumbles-Lost		0-0
Time of Possession		

				RUS	HING				
SAINTS	ATT	YDS	LG	TD	BENGALS	ATT	YDS	LG	TD
R. Zellars M. Bates T. Small D. Brown J. Everett	74121	2341340	010010	10000	K. Carter E. Bieniemy J. Blake J. Cothran G. Hearst	1974215	63 33 3 3 1	31 11 2 2 3	11000
TOTAL	15	27	9	1	TOTAL	37	101	31	2
SAINTS	ATT	CMP	YDS		SING BENGALS	ATT	CMP	YDS	TD/I
J. Everett	39	21	296	0/3	J. Blake	39	22	225	1/0
TOTAL	39	21	296	0/3	TOTAL	39	22	225	1/0

				RECE	IVING				
SAINTS	NO	YDS	LG	TD	BENGALS	NO	YDS	LG	TD
M. Haynes H. Jeffires T. Small J. Smith L. DeRamus D. Brown L. Neal H. Lusk M. Bates	543222111	156 34 425 19 4 2	474 870 194 2	000000000000000000000000000000000000000	C. Pickens D. Scott E. Bieniemy K. Carter T. McGee M. Battaglia	873211	89 83 17 15 12 9	19 24 15 8 12 9	0100000
TOTAL	21	296	47	0	TOTAL	22	225	24	1

INDIVIDUAL DEFENSE

NEW ORLEANS — Leading Tackler: W. Tubbs 12-0-12. Sacks: R. Turnbull 1-4. W. Martin 1-3. Interceptions: None. Forced Fumbles: None. Fumble Recoveries: None.

Coveries: None. CINCINNATI — Leading Tackler: S. Tovar 3-5-8. Sacks: D. Wilkinson 1-9 Interceptions: B. Walker 1-35, S. Tovar 1-13, Rod Jones 1-0, Forced Fumbles: None, Fumble Recoveries: K. Davidson 1.

GAME 4 **DENVER 14, BENGALS 10** Sunday, Sept. 29, at Cinergy Field

Denver, which would finish the season 13-3, had all it could handle from the Bengals in Cincinnati's first game following the bye week. But the Broncos erased a 10-7 halffime deficit by holding Cincinnali scoreless in the second half. Broncos quarterback John Elway, making his first playing appearance in Cincinnati, had an impressive day with 23 pass completions in 37 attempts for 335 yards, two touchdowns and one interception. Elway's 23-yard touchdown pass to Anthony Miller with 2:18 left in the third guarter provided the winning points. The Bengals fell to 1-3, and Denver improved to 4-1.

Der Cin	ver	0 7	7 0	0	- 14 - 10
TEAM	SCORING PLAY				QTR/LEFT
DEN -	 D. Peltrey FG 44 S. Sharpe 11 pass from J. Elway (J. Blake 2 run (D. Pelfrey kick) A. Miller 3 pass from J. Elway (J. 				

Missed FG: None. Attendance: 51,798. Time: 3:00

TOTAL

27 114

19 0

	DENVER	CINCINNATI
First Downs	22	17
Third Down Efficiency	10-16-63%	
Total Net Yards	402	253
Net Yards Bushing	114	
Net Yards Passing		147
Sacks Analost-Yards Lost	5-47	4-19
Passes-Completions-Interceptions	38-23-1	29-15-1
Punts-Avg. Yards		
Penalties-Yards		6-40
	2-2	
Time of Possession		28:45

RUSHING										
BRONCOS	ATT	YDS	LG	TD	BENGALS	ATT	YDS	LG	TD	
T. Davis R. Rivers	24	112	19	0	G. Hearst	10 6	71 21	24	0	
J. Elway	2	-1	Ő	ŭ	K. Carter J. Cothran F. Bieniemy	512	13	622	000	

				PAS	SING				
BRONCOS	ATT	CMP	YDS	TD/I	BENGALS	ATT	CMP	YDS	TD/I
J. Elway A. Craver	37	23 0	335 0	2/1 0/0	J. Blake	29	15	166	0/1
TOTAL	38	23	335	2/1	TOTAL	29	15	166	0/1

TOTAL

24

106 24

				RECE	IVING				
BRONCOS	NO	YDS	LG	TD	BENGALS	NO	YDS	LG	TD
S. Sharpe A. Miller E. McCalfrey M. Sherrard D. Carswell T. Kinchen A. Craver R. Rivers	655NN	60 131 80 21 5 27 12 -1	17 42 313 57 12 -1	1 0000000000000000000000000000000000000	T. McGee C. Pickens E. Bieniemy D. Dunn K. Carter D. Scott	400000	48 39 24 36 14 5	18 20 13 18 14 5	000000000000000000000000000000000000000
TOTAL	23	335	42	2	TOTAL	15	166	20	0

INDIVIDUAL DEFENSE

DENVER — Leading Tackler: J. Mobley 8-0-8. Sacks: J. Geathers 2-9, A. Williams 1-10, J. Mobley 1-0. Interceptions: T. Braxton 1-0. Forced Fumbles: None. Fumble Recoveries: None.

CINCINNATI — Leading Tackler: S. Tovar 10-2-12. Sacks: D. Wilkinson 1-16. C. Sawyer 1-9. R. McDonald 1-7. J. Francis 1-5. J. Copeland 0.5-5. T. Johnson 0.5-5. Interceptions: B. Walker 1-0. Forced Fumbles: J. Copeland 1. Fumble Recoveries: J. Francis 1.

('96 Bengals Regular Season - cont'd)

GAME 5 HOUSTON 30, BENGALS 27 (OT) Sunday night, Oct. 6, at Cinergy Field

Cincinnati lost in gut-wrenching tashion before a national audience on TNT, missing a chance to win in regulation when Doug Pelfrey's 40-yard field goal attempt sailed wide right at the fourth-quarter gun. The Bengals were unable to make a first down after getting the overtime kickoff, and Houston responded by driving 51 yards in eight plays to win on AI Del Greco's 49-yard field goal Houston's Eddie George rushed for 152 yards on 26 attempts, including a 45yard TD run. The Oilers' Mel Gray compiled 263 yards in kick returns — returning five kickoffs for 177 yards and three punts for 86 yards. The Bengals tell to 1-4, and the Oilers improved to 3-2.

Houston	3	7	7	10	3	-	30
Cincinnati	0	13	7	7	0	-	27

TEAM	SCORING PLAY	QTR/LEFT
HOU -	A. Del Greco FG 40	1/3:54
CIN -	D. Pelfrev FG 42	2/13/26
HOU -	F Wycheck 9 pass from C. Chandler (A. Del Greco kick)	2/7:43
CIN -	J. Spencer 59 fumble return (D. Pelfrev kick)	2/5:16
CIN -	D Pelfrey FG 31	2/0.25
CIN -	J. Colhran 2 run (D. Pelfrey kick)	3/9:49
HOU -	E. George 45 run (A. Del Greco kick)	3/6:59
HOU -	A Del Greco FG 32	
CIN -	D. Scott 1 pass from J. Blake (D. Peltrey kick)	4/6/46
HOU -	D. Russell 7 pass from C. Chandler (A. Del Greco kick)	
HOU -	A. Del Greco FG 49	OT/7:53

Missed FG: D. Pelfrey (CIN) 40 WR. Attendance: 44,680. Time: 3:21

	HOUSTON	CINCINNATI
First Downs		22
First Downs Third Down Efficiency		
Total Net Yards	335	315
Net Yards Rushing		163
Net Yards Passing	175	152
Sacks Against-Yards Lost		4-18
Passes-Completions-Interceptions	32-18-1	
Punts-Avg. Yards	4-44	
Penalties-Yards		
Fumbles-Lost	1-1	
Time of Possession	32:00	

				RUS	HING				
OILERS	ATT	YDS	LG	TD	BENGALS	ATT	YDS	LG	TD
E. George R. Harmon	26	152 8	45 4	10	G. Hearst J. Blake J. Cothran E. Bieniemy K. Carter	157572	90 35 25 10 3	23 11 9 6 2	00100
TOTAL	29	160	45	1	TOTAL	36	163	23	1
				PAS	SING				
OILERS	ATT	CMP	YDS	TD/I	BENGALS	ATT	CMP	YDS	TD/I
C Chandler	32	18	193	2/1	J. Blake	37	18	170	1/0
TOTAL	32	18	193	2/1	TOTAL	37	18	170	1/0
				RECE	IVING				
OILERS	NO	YDS	LG	TD	BENGALS	NO	YDS	LG	TD
F. Wycheck E. George W. Davis R. Harmon C. Sanders D. Russell	7322222	59 22 40 25 25 22	13 11 37 17 14 15	1 0 0 0 1	C. Pickens D. Scott T. McGee E. Bieniemy T. Sadowski	65421	48 56 49 9 8	18 25 17 5 8	0 1 0 0 0
TOTAL	18	193	37	2	TOTAL	18	170	25	1

INDIVIDUAL DEFENSE

HOUSTON — Leading Tackler: M. Barrow 7-2-9, Sacks: R. Young 1-8, A. Cook 1-7, J. Roberson 1-2, G. Walker 1-1. Interceptions: None, Forced Fumbles: None, Fumble Recoveries: None.

CINCINNATI — Leading Tackler: B. Walker 5-10-15. Sacks: B. McDonald 1-13, D. Wilkinson 1-5. Interceptions: J. Spencer 1-19. Forced Fumbles: C Sawyer 1. Fumble Recoveries: J. Spencer 1 (TD)

GAME 6 PITTSBURGH 20, BENGALS 10 Sunday, Oct. 13, at Three Rivers Stadium

The Steelers stilled the Cincinnati offense with 10 sacks, lying the learn record for a Cincinnati opponent, and the Bengals were unable to reach the end zone until Jeff Blake connected with Carl Pickens for a three-yard TD pass with 1:20 to play. The Steelers got 109 rushing yards on 28 carries from Jerome Bettis, and scored TDs on Mike Tomczak's 32-yard pass to Kordell Stewart and on Rod Woodson's 42-yard fumble return. The Bengals tied the score at 3-3 in the third guarter, but the Steelers responded with a 71-yard TD drive. The Bengals fell to 1-5 and Pittsburgh Improved to 5-1

Cincinnati0	0	3	7	- 10
Pittsburgh	0	7	10	- 20

TEAM	SCORING PLAY	QTR/LEFT
CIN PIT PIT	N. Johnson FG 33 D. Pelfrey FG 19 K. Stewart 32 pass from M. Tomczak (N. Johnson kick) N. Johnson FG 22 R. Woodson 42 tumble return (N. Johnson kick) C. Pickens 3 pass from J. Blake (D. Pelfrey kick)	1/8:55 3/7:03 3/5:03 4/11:35 4/3:29 4/1:20

Missed FG: None. Attendance: 58,875. Time: 2:48

	CINCINNATI	PITTSBURGH
First Downs		
Third Down Efficiency	4-12-33%	7-13-54%
Total Net Yards	252	
Not Varde Rushing	94	124
Nat Varde Passing	158	182
Conke Amainet Vande Loci	10-71	0-0
Passes-Completions-Intercentions	30-23-1	. 28-14-2
Punts-Avg, Yards	6-47.5	4-42 6
Penalties-Yards	7-58	
Fumbles-Lost		
Time of Possession	32.41	

				RUS	HING				
BENGALS	ATT	YDS	LG	TD	STEELERS	ATT	YDS	LG	TD
G. Hearst E. Bieniemy J. Blake K. Carter	14 34 2	51 16 14 13	11 6 7 10	0000	J. Bettis E. Pegram M. Tomczak	28 22 2	109 13 2	15 10 4	000
TOTAL	23	94	11	0	TOTAL	32	124	15	٥
				DAC	SING				

BENGALS	ATT	CMP	YDS	TD/I	STEELERS	ATT	CMP	YDS	TD/I
J. Blake	30	23	229	1/1	M. Tomczak	28	14	182	1/2
TOTAL	30	23	229	1/1	TOTAL	28	14	182	1/2
				RECE	IVING				

BENGALS	NO	YDS	LG	TD	STEELERS	NO	YDS	LG	TD
C. Pickens D. Scott T. McGee E. Bieniemy J. Cothran D. Dunn	0600221	81 59 37 29 17 6	15 15 19 17 14 6	1000000	A. Hastings E. Pegram C. Johnson K. Stewart	7-00-000	85 19 47 31	27 11 39 32	0001
TOTAL	23	229	19	1	TOTAL	14	182	39	1

INDIVIDUAL DEFENSE

CINCINNATI — Leading Tackler: B. Walker 5-4-9. Sacks: None. Interceptions: A. Ambrose 1-0, C. Sawyer 1-0. Forced Fumbles: None. Fumble Recoveries: None.

PITTSBURGH — Leading Tacklers: D. Figures 9-2-11, C. Brown 4-7-11 Sacks: C. Brown 4-5-32, L. Kirkland 2-18, J. Gildon 1-12, C. Emmons 1-5, D. Gibson 1-3, B. Johnson 0.5-1. Interceptions: C. Brown 1-4 Forced Fumbles: C. Brown 1, L. Kirkland 1. Fumble Recoveries: R. Woodson 1 (TD).

BENGALS '96 IN REVIEW

('96 Bengals Regular Season — cont'd)

GAME 7 SAN FRANCISCO 28, BENGALS 21 Sunday, Oct. 20, at 3Com Park

The Bengals roared to a 21-D lead by midway through the second quarter, scoring on Jeff Blake TD passes of five yards to Tony McGee. 15 yards to Garrison Hearst and 50 yards to Darnay Scott. But the 49ers closed the gap to 21-14 after three quarters, and San Francisco outscored Clincinnati 14-D in the final period, getting the winning TD on QB Steve Young's 15-yard run with 1:08 to play. Cincinnati fell to 1-6 and San Francisco improved to 5-2. The game marked Dave Shula's finale as Bengals head coach. On Mor., Oct. 21, he was replaced by offensive coordinator Bruce Coslet

		innati 14 Francisco 0	77	07	0 14	- 21 - 28
TEAL	M	SCORING PLAY				QTR/LEFT
CIN	-	T. McGee 5 pass from J. Blake (D.	Pelhe	v kick		1/8:58
CIN	-	G. Hearst 15 pass from J. Blake (E). Pello	ev kic	1	1/5:08
CIN	-	D. Scott 50 pass from J. Blake (D.	Pelfre	v kick)		2/8:42
SF	-	T. Popson 17 pass from E. Grbac (J. WII	kins ki	ck)	2/6:00
SF	-	T. Popson 39 pass from S. Young	(J. Wil	kins k		
SF	-	T. Owens 45 pass from S. Young (J. Wilk	tins kit	:k)	4/2:08
SF		S. Young 15 run (J. Wilkins kick)				4/1:08

Missed FG: None. Attendance: 63,218. Time: 3:05

	CINCINNATI	SAN FRANCISCO
First Downs	18	20
Third Down Efficiency	5-17-29%	5-13-38%
TOTAL INEL TAILOS	345	418
Net Yards Hushing	149	80
NEL TAROS PASSING	196	338
Sacks Against-Yards Lost	1-4	4-23
Passes-Completions-Interceptions	34-15-1	42-27-4
Punts-Avg. Yards Penalties-Yards		4-50.8
Penalties-Yards		3-15
FUMDIOS-LOST	. 1-0	1-1
Time of Possession		

				RUS	HING				
BENGALS	ATT	YDS	LG	TD	49ERS	ATT	YDS	LG	TD
G. Hearst E. Bieniemy K. Carter J. Blake J. Cothran	21 6 4 2 3	88 34 14 7 6	11 12 8 5 4	00000	S. Young D. Carter T. Kirby W. Floyd E. Grbac D. Loville A. Lynn	10 1 4 2 1 4 1	45 18 13 7 2 3 2	15 18 9 6 2 4 2	1000000
TOTAL	36	149	12	0	TOTAL	23	80	18	1
				PAS	SING				
BENGALS	ATT	CMP	YDS	TD/I	49ERS	ATT	CMP	YDS	TD/I
J. Blake	34	15	200	3/1	S. Young E. Grbac	30 12	19 8	274 87	2/3
TOTAL	34	15	200	3/1	TOTAL	42	27	361	3/4
				RECE	IVING				
BENGALS	NO	YDS	LG	TD	49ERS	NO	YDS	LG	TD
T. McGee K. Carter D. Scott G. Hearst C. Pickens D. Dunn M. Batlaglia E. Bieniemy	00000111	26 25 65 25 4 12 7	12 18 50 15 21 14 12 7		T. Popson J. Rice T. Kirby T. Owens W. Floyd I. Uwaezpoke	87-54N1	116 82 31 94 26 12	39 19 12 45 24 12	200100
TOTAL	15	200	50	3	TOTAL	27	361	45	3

INDIVIDUAL DEFENSE

CINCINNATI — Leading Tackler: S. Tovar 6-7-13. Sacks: R. McDonald 2-12, J. Copeland 1-6, S. Tovar 1-5. Interceptions: A. Ambrose 1-0, B. Orlando 1-0, J. Spencer 1-0, S. Tovar 1-0. Forced Fumbles: B. Orlando 1. Fumble Recoverles: J. Francis 1.

SAN FRANCISCO — Leading Tackler: T McDonald 10-0-10. Sacks: R. Barker 1-4. Interceptions: D. Dodge 1-0. Forced Fumbles: None. Fumble Recoveries: None

GAME 8 BENGALS 28, JACKSONVILLE 21 Sunday, Oct. 27, at Cinergy Field

In Bruce Coslel's debul as Bengals head coach, Cincinnati ran its series lead over Jacksonville to 3-0, burning the Jaguars for 21 fourth-quarter points and a 28-14 lead after trailing 14-7 at the three-quarter mark. Cincinnati scored four. TDs for the first time on the season, Carl Pickens getting the first two on passes of 11 and 10 yards from Jeff Blake, and Ki-Jana Carter scoring the final two on runs of one and four yards. The Bengals had the game's only two takeaways and pushed their season lurnover differential to plus-12. Cincinnali improved to 2-6 and Jacksonville fell to 3-6.

	nnati0 7	0 21	- 28
TEAM	SCORING PLAY		QTR/LEFT
CIN	M. Brunell 14 run (M. Hollis kick) C. Pickens 11 pass from J. Blake (D. Pr. N. Means 11 pass from M. Brunell (M. C. Pickens 10 pass from J. Blake (D. Pi K. Carter 1 run (D. Pellrey kick) M. Carter 4 run (D. Pellrey kick) J. Smith 11 pass from M. Brunell (M. F	eltrey kick) Hoffis kick) elfrey kick)	2/7:54 3/2:41 4/14:54 4/6:10 4/3:32

Missed FG: None. Attendance: 45,890. Time: 3:12

	JACKSONVILLE	CINCINNATI
First Downs		
Third Down Efficiency	5-13-38%	9-17-53%
Total Net Yards		
Net Yards Rushing	149	60
Net Vards Passing	189	
Sacks Against-Yards Lost		5-42
Passes-Completions-Interceptions	31-18-2	
Punts-Avg, Yards		
Penalties-Yards	8-48	5-33
Fumbles-Lost		0+0
Time of Possession	28/24	31:36

			RUSI	HING				
ATT	YDS	LG	TD	BENGALS	ATT	YDS	LG	TD
14 7 7	80 45 24	34 14 9	0 1 0	K. Carter G. Hearst J. Blake E. Bieniemy E. Wilhelm J. Cothran D. Scott	8845321	27 18 14 8 2 0 5	680005	200000000000000000000000000000000000000
28	149	34	1	TOTAL	31	60	10	2
			PAS			2.1		
ATT	CMP	YDS	TD/I	BENGALS	ATT	CMP		TD/I
31	18	215	2/2	J. Blake E. Wilhelm	30 1	19 1	244 5	2/0 0/0
31	18	215	2/2	TOTAL	31	20	249	2/0
			RECE	IVING				
NO	YDS	LG	TD	BENGALS	NO	YDS	LG	TD
50000	52 74 47 5 12 11 7 5 2	14 326 32 12 11 75 2	001001000	C: Pickens E. Bleniemy D. Dunn D. Scott T. McGee M. Battaglia K. Carter	6632111	51 47 66 51 18 8 8	13 26	0
18	045	0.0	0	TOTAL	20	040	46	2
	14 77 28 ATT 31 31 31 31 31 31 31	14 80 7 45 7 24 28 149 ATT CMP 31 18 31 18 S0 YDS 5 52 3 74 3 47 1 12 1 111 1 7 1 2	14 80 34 7 45 14 7 24 9 28 149 34 ATT CMP YDS 31 18 215 31 18 215 31 18 215 31 18 215 NO YDS LG 5 52 14 3 74 32 3 47 26 2 5 3 1 12 12 1 11 11 1 7 7 1 5 5 1 2 2	ATT YDS LG TD 14 80 34 0 7 45 14 1 7 24 9 0 28 149 34 1 7 24 9 0 28 149 34 1 PASS PASS 31 18 215 2/2 31 18 215 2/2 31 18 215 2/2 31 18 215 2/2 31 18 215 2/2 31 18 215 2/2 31 18 215 2/2 31 18 215 2/2 31 18 215 2/2 374 32 0 1 3 47 26 1 1 12 12 0 1 12 12 0 <td>14 80 34 0 K. Carter 7 45 14 1 G. Hearst 7 24 9 0 J. Blake 7 24 9 0 J. Blake 8 149 34 1 TOTAL PASSING PASSING BENGALS Bake 31 18 215 2/2 J. Blake 31 18 215 2/2 TOTAL RECEIVING NO YDS LG TO BENGALS 3 74 32 0 E. Beniemy 3 47 26 1 D. Dunn 2 5 3 D. Scott 1 1 12 12 0 T. McGee 1 12 12 0 T. McGee 1 7 7 0 K. Carter 1 2 2 0 T. McGee </td> <td>ATT YDS LG TD BENGALS ATT 14 80 34 0 K. Carter 8 7 45 14 1 G. Hearst 8 7 45 14 1 G. Hearst 8 7 24 9 0 J. Blake 4 E. Wilhelm 3 J. Cothran 2 D. Scott 1 28 149 34 1 TOTAL 31 31 ATT CMP YDS TD/I BENGALS ATT 31 18 215 2/2 J. Blake 30 5 52 14 0 C. Pickens 6 3 74 32 0 E. Bieniemy 6 3 74 32 0 D. Scott 31 2 5 3 0 D. Scott 2 1 12 12 0 T. McGee 1 <</td> <td>ATT YDS LG TD BENGALS ATT YDS 14 80 34 0 K. Carter 8 27 7 45 14 1 G. Hearst 8 18 7 24 9 0 J. Blake 4 14 24 9 0 J. Blake 4 14 E. Wilhelm 3 -2 0 0. Scott 1 -5 28 149 34 1 TOTAL 31 60 ATT CMP YDS TD/I BENGALS ATT CMP 31 18 215 2/2 J. Blake 30 19 1 11 11 1 1 1 1 1 31 18 215 2/2 TOTAL 31 20 NO YDS LG TD BENGALS NO YDS 5 52 14</td> <td>ATT YDS LG TD BENGALS ATT YDS LG 14 80 34 0 K. Carter 8 27 6 7 45 14 1 G. Hearst 8 18 8 7 24 9 0 J. Blake 4 14 10 E. Bieniemy 5 8 6 E. Wilhelm 3 -2 0 J. Cothran 2 0 D. Scott 1 -5 -55 28 149 34 1 TOTAL 31 60 10 ATT CMP YDS TD/I BENGALS ATT CMP YDS 31 18 215 2/2 TOTAL 31 20 249 NO YDS LG TD BENGALS NO YDS LG 5 52 14 0 C. Pickens 6 51 12 3</td>	14 80 34 0 K. Carter 7 45 14 1 G. Hearst 7 24 9 0 J. Blake 7 24 9 0 J. Blake 8 149 34 1 TOTAL PASSING PASSING BENGALS Bake 31 18 215 2/2 J. Blake 31 18 215 2/2 TOTAL RECEIVING NO YDS LG TO BENGALS 3 74 32 0 E. Beniemy 3 47 26 1 D. Dunn 2 5 3 D. Scott 1 1 12 12 0 T. McGee 1 12 12 0 T. McGee 1 7 7 0 K. Carter 1 2 2 0 T. McGee	ATT YDS LG TD BENGALS ATT 14 80 34 0 K. Carter 8 7 45 14 1 G. Hearst 8 7 45 14 1 G. Hearst 8 7 24 9 0 J. Blake 4 E. Wilhelm 3 J. Cothran 2 D. Scott 1 28 149 34 1 TOTAL 31 31 ATT CMP YDS TD/I BENGALS ATT 31 18 215 2/2 J. Blake 30 5 52 14 0 C. Pickens 6 3 74 32 0 E. Bieniemy 6 3 74 32 0 D. Scott 31 2 5 3 0 D. Scott 2 1 12 12 0 T. McGee 1 <	ATT YDS LG TD BENGALS ATT YDS 14 80 34 0 K. Carter 8 27 7 45 14 1 G. Hearst 8 18 7 24 9 0 J. Blake 4 14 24 9 0 J. Blake 4 14 E. Wilhelm 3 -2 0 0. Scott 1 -5 28 149 34 1 TOTAL 31 60 ATT CMP YDS TD/I BENGALS ATT CMP 31 18 215 2/2 J. Blake 30 19 1 11 11 1 1 1 1 1 31 18 215 2/2 TOTAL 31 20 NO YDS LG TD BENGALS NO YDS 5 52 14	ATT YDS LG TD BENGALS ATT YDS LG 14 80 34 0 K. Carter 8 27 6 7 45 14 1 G. Hearst 8 18 8 7 24 9 0 J. Blake 4 14 10 E. Bieniemy 5 8 6 E. Wilhelm 3 -2 0 J. Cothran 2 0 D. Scott 1 -5 -55 28 149 34 1 TOTAL 31 60 10 ATT CMP YDS TD/I BENGALS ATT CMP YDS 31 18 215 2/2 TOTAL 31 20 249 NO YDS LG TD BENGALS NO YDS LG 5 52 14 0 C. Pickens 6 51 12 3

INDIVIDUAL DEFENSE

JACKSONVILLE — Leading Tackler: D Thomas 10-0-10. Sacks: C Simmons 2.5-20.5, J. Smeenge 1-12, T. Brackens 1-6, J. Lageman 0.5-3.5, Interceptions: None, Forced Fumbles: None, Fumble Recoveries: None.

CINCINNATI — Leading Tackler: B. Walker 5-3-8. Sacks: T. Johnson 1-10, D. Wikinson 1-7, J. Copeland 1-6, R. Stallings 1-3. Interceptions: J. Francis 1-0, B. Orlando 1-0. Forced Fumbles: R. Stallings 1. Fumble Recoveries: None

('96 Bengals Regular Season - cont'd)

GAME 9 BENGALS 24, BALTIMORE 21 Sunday, Nov. 3, at Memorial Stadium

The Bengals improved to 2-0 under Bruce Coslet in spectacular style, staging the biggest road comeback (from 18 points down) in franchise history. Cincinnati trailed 21-3 at halftime, but outscored the Ravens 21-0 in the second half. Doug Pelfrey hit a 49-yard field goal into a tricky wind to tie the score at 21 with 1:49 to play, and connected from 34 yards for the game-winner at the final gun. Cincinnati's 433 yards were a season-high to that point, and the Bengals made 24 first downs to Baltimore's six in the second half. Starting guard Scott Brumfield, however, was lost for the remainder of the season with a spinal cord concussion. The result left both teams with 3-6 records:

Cincinnati0	3	7	14	- 1	24
Baltimore	14	0	0	- 1	21

TEAR	N	SCORING PLAY	OTR/LEFT
BAL	-	D. Alexander 17 pass from V. Testaverde (M. Stover kick) .	1/4:03
CIN	-	D. Pelfrey FG 41	0.00.00
BAL	-	B. Morris 1 run (M. Stover kick)	2/4:10
BAL	-	M. Jackson 26 pass from V Testaverde (M. Stover kick)	2/0:33
CIN	1	K. Carter 1 run (D. Pelírey kick)	3/7:55
CIN	-	J. Blake 4 run (C. Pickens pass from J. Blake)	4/14-17
CIN	_	D. Pelfrey FG 49	4/1-49
CIN	-	D. Pelfrey FG 34	4/0:00

Missed FG: None Attendance: 60,743 Time: 3:10

CINCINNATI
GINGINIATI

BALTIMORE

33	23
8-15-53%	7-12-58%
433	371
168	92
265	270
1-2	0-0
40-23-1	43-20-4
	3-45
3-1	
	33 8-15-53% 433 168 265 1-2 40-23-1 4-35.3 5-35 3-1 39:13

RUSHING									
BENGALS	ATT	YDS	LG	TD	RAVENS	ATT	YDS	LG	TO
G. Hearst J. Blake E. Bieniemy J. Cothran K. Carter	237513	80 49 30 5 3	10 17 13 63	01001	B. Morris E. Byner V. Testaverde	11 12 1	48 44 0	11 8 0	100
TOTAL	39	168	17	2	TOTAL	24	92	11	1

PASSING									
BENGALS	ATT	CMP	YDS	TD/I	RAVENS	ATT	CMP	YDS	TD/I
J. Blake C. Pickens	39 1	22	255 12	0/1 0/0	V. Testaverde	43	20	279	2/4
TOTAL	40	23	267	0/1	TOTAL	43	20	270	2/4

				RECE	IVING				
BENGALS	NO	YDS	LG	TD	RAVENS	NO	YDS	LG	TD
D. Scott C. Pickens	6	70 65	17	0	F. Turner D. Alexander	6	104	27	0
E. Bieniemy T. McGee	4	37	14	Ő	M. Jackson	130	52	26	1
D. Dunn	2	43	38	ő	E Green B. Morris	2	18	23 18	0
M. Battaglia J. Cothran	1	13	13	0	E. Byner R. Ethridge	2	9	5	0
TOTAL	23	267	38	0	TOTAL	20	279	27	2

INDIVIDUAL DEFENSE

CINCINNATI — Leading Tackier: S. Toyar 9-3-12. Sacks: None. Interceptions: A. Ambrose 1-28. D. Wilkinson 1-7. C. Sawyer 1-0. J. Spencer 1-0. Forced Fumbles: None. Fumble Recoveries: None.

BALTIMORE — Leading Tacklers: D. Brady 8-0-8, R. Lewis 7-1-8, Sacks: J. Williams 1-2, Interceptions: E. Turner 1-0, Forced Fumbles: None, Fumble Recoveries: None

GAME 10 **BENGALS 34, PITTSBURGH 24** Sunday, Nov. 10, at Cinergy Field

Sparked by David Dunn's 90-yard kickoff return, the most dramatic single play of the season, the Bengals rallied to beat the eventual AFC Central champions. Dunn scored on the linal play of the first half, out-racing Pittsburgh's Myron Bell to the end zone and avoiding a tackle that would have rendered the play meaningless. The TD lifted Cincinnali to a 17-17 fie, countering a touchdown Pitsburgh had scored with .05 remaining. The Bengals scored 17 unanswered points after Pittsburgh took a 24-17 lead. Carl Pickens' 12 receptions fied a team record. The Bengals improved their record to 4-6 (3-0 under Bruce Coslet), and Pittsburgh tell to 7-3.

Pitts Cinc	burgh0 innati	17 14	7 7	0 10	— 24 — 34
	SCORING PLAY				QTR/LEFT
PIT CIN PIT CIN PIT CIN PIT CIN PIT CIN CIN CIN CIN CIN CIN	D. Pelfrey FG 32 N. Johnson FG 46 J. Bettis 6 run (N. Johnson kick) K. Carter 1 run (D. Pelfrey kick) K. Stewart 1 run (N. Johnson kick D. Dunn 90 kickoff return (D. Pelf J. Bettis 1 run (N. Johnson kick) E. Bieniemy 33 run (D. Pelfrey kick K. Carter 12 pass from J. Blake (I D. Pelfrey FG 34	() Irey kick Sk) D. Pellfri	() ev kick		2/14:54 2/7:37 2/1:15 2/0:05 2/0:00 3/6:18 3/4:28 4/6:39

Missed FG: N. Johnson (PIT) 42 WR Attendance: 57,265. Time: 3:23

	PITTSBURGH	CINCINNATI
First Downs		25
Third Down Efficiency Total Net Yards		0-15-40%
Net Vands Rushinn	137	
Not Vante Passinn	180	200
Sacks Against-Yards Lost Passes-Completions-Interceptions	28-13-3	39-24-3
Punts-Avo Yards	3-42.7	3-42.7
Penalties-Yards		1-50
Fumbles-Lost Time of Possession	24:29	

				RUSI	HING				
STEELERS	ATT	YDS	LG	TD	BENGALS	ATT	YDS	LG	TD
J. Betlis E. Pegram J. Witman M. Tomczak K. Stewart	21 2113	111 15 8 3 0	27 20 8 3 2	20000	G. Hearst E. Bleniemy K. Carter J. Blake	19 4 4 5	61 42 6 3	8 33 4 7	01110
TOTAL	28	137	27	3	TOTAL	32	112	33	2
				PAS	SING				
STEELERS	ATT	CMP	YDS		BENGALS	ATT	CMP	YDS	TD/I
M. Tomczak	28	13	180	0/3	J. Blake	39	24	275	1/3
TOTAL	28	13	180	0/3	TOTAL	39	24	275	1/3
				RECE	IVING				
STEELERS	NO	YDS	LG	TD	BENGALS	NO	YDS	LG	TD
A. Hastings Y. Thigpen C. Johnson K. Stewart T. Lester	63211	56 63 21 36 4	18 39 11 36 4	00000	C. Pickens D. Dunn D. Scott G. Hearst K. Carter J. Cothran	1253211	103 79 32 38 12 11	21 37 16 40 12	

13 180 TOTAL TOTAL 39 0

INDIVIDUAL DEFENSE

PITTSBURGH — Leading Tackler: D. Figures 8-0-8. Sacks: J. Gildon 1+11. Team 1-4. Interceptions: R. Woodson 2-32, C. Brown 1-16. Forced Fumbles: None. Fumble Recoveries: None. CINCINNATI — Leading Tackler: B. Orlando 4-5-9. Sacks: R. McDonald 1-0. Interceptions: Roger Jones 1-30, A. Ambrose 1-0, J. Spencer 1-(-5). Forced Fumbles: R. McDonald 1. Fumble Recoveries: D. Wilkinson 1.

40

24 275

('96 Bengals Regular Season - cont'd)

GAME 11 BUFFALO 31, BENGALS 17 Sunday, Nov. 17, at Rich Stadium

Buffalo's defense posted seven sacks and held the Bengals to a season-low 105 net passing yards. The Bills mounted a 14-0 lead early in the second quarter after one-yard TD runs by Thurman Thomas and Jim Kelly. The Bengals closed to 14-7 in the second period on Ashley Ambrose's 31-yard interception return, but the Bills scored again before halftime on David White's 12-yard fumble return and pushed their lead to 31-7 before the Bengals added 10 late points. Cincinnati fell to 4-7; Buffalo improved to 8-3.

Cincinnati	0	7	0	10	-	17	
Buffalo	7	17	7	0	-	31	

TEAM		SCORING PLAY	QTR/LEFT
BUF	-	T. Thomas 1 run (S. Christie kick)	1/11:26
BUF	-	J. Kelly 1 run (S. Christie kick)	
CIN		A. Ambrose 31 interception return (D. Pelfrey kick)	
BUF	-	D. White 12 fumble return (S. Christie kick)	2/3.51
BUF	-	S. Christie, FG 22	2/0.09
BUF	-	S. Tasker 22 pass from J. Kelly (S. Christie kick)	3/11-11
CIN	-	K. Carter 1 run (D. Pelfrey kick)	4/7:45
CIN	-	D. Pelfrey FG 30	4/0.00

Missed FG: None, Attendance: 75,549. Time: 3:15

	CINCINNATI	BUFFALO
First Downs	13	
Third Down Efficiency	2-15-13%	6-18-23%
Total Net Yards	224	308
Net Yards Hushind	119	134
Net Yards Passing	105	174
Sacks Adainst-Yards Lost	8-51	3.21
Passes-Completions-Interceptions	31-11-3	25-14-2
Punts-Avg. Yards		8-45
Penalties-Yards	6-33	5-26
Fumbles-Lost		0-0
Time of Possession	26:21	33.30

				RUS	HING				
BENGALS	ATT	YDS	LG	TD	BILLS	ATT	YDS	LG	TD
G. Hearst E. Bieniemy K. Carter J. Blake E. Wilhelm J. Cothran	11 4 6 3 1 1	55 34 12 12 4 2	23 18 3 13 4 2	0010000	T. Thomas D. Holmes J. Kelly	19 28 4	78 46 10	13 10 7	101
C. Pickens	1	0	0	0					
TOTAL	27	119	23	1	TOTAL	51	134	13	2
				PAS	SING				
BENGALS	ATT	CMP	YDS		BILLS	ATT	CMP	YDS	TD/I
J. Blake E. Wilhelm	22 9	83	95 61	0/1	J Kelly T Collins	22	13	199 -4	1/1
TOTAL	31	11	156	0/3	TOTAL	25	14	195	1/2
				RECE	IVING				
BENGALS	NO	YDS	LG	TD	BILLS	NO	YDS	LG	TD
C. Pickens D. Scott E. Bieniemy G. Hearst T. McGee	53111	62 13 12 7	34 38 13 12 7	00000	A. Reed L. Johnson S. Tasker Q. Early C. Brantley D. Holmes	632111	105 22 42 18 12 -4	28 11 22 18 12 -4	001000

TOTAL 11 156 38 0 TOTAL

INDIVIDUAL DEFENSE

14 195 28 1

CINCINNATI — Leading Tacklers: B. Orlando 9-5-14, B. Walker 5-9-14 Sacks: S. Tovar 1-10, A. Smith 1-8, R. Stallings 1-3. Interceptions: J. Spencer 1-34, A. Ambrose 1-31 (TD). Forced Fumbles: None. Fumble Recoveries: None BUFFALO — Leading Tackler: C. Spielman 8-2-10. Sacks: J. Jellcoat 2-9 P. Hansen 2-4, B. Smith 1.5-11, K. Irvin 1-11, G. Northern 1-6, S. Rogers 0.5-6 Interceptions: K. Schulz 2-19, M. Stevens 1-0. Forced Fumbles: B. Smith 1, C. Spielman 1, Fumble Recoveries: D. White 1 (TD).

GAME 12 BENGALS 41, ATLANTA 31 Sunday, Nov. 24, at Cinergy Field

The Bengals scored their most points in 109 regular season games, dating back to a 61-7 romp over Houston in 1989. Cincinnali posted a season-high to date in net offense (463 yards), as well as a season high in net passing yards (342). OB Jett Blake threw a season-high tour TD passes, including three to Carl Pickens, who logged the second-highest totals of his career in receptions (11) and yards (176). Pickens was named AFC Ottensive Player of the Week, Blake's 61-yard TD pass to Pickens in the first quarter was Cincinnal's longest pass play of the season. By Intercepting three Atlanta passes, the Bengals set a team season record with 28. The Bengals improved to a 5-7 record; Atlanta fell to 2-10.

Atla	anta		10	7	14	- 31
	cinnati	17	3	7	14	- 41
FAM	SCORING PLAY					OTB/LEFT

τı

1 CAN	11	SCONING FLAT	dill/set i
CIN	-	D. Pelfrey FG 36	1/12:32
CIN	-	D. Scott 20 pass from J. Blake (D. Pelfrey kick)	
CIN	-	C. Pickens 61 pass from J. Blake (D. Pelfrey kick)	1/3:17
ATL	-	M. Andersen FG 33	
ATL	-	B. Emanuel 15 pass from B. Hebert (M. Andersen kick)	
CIN	-	D. Pellrey FG 20	
ATL		J. Anderson 4 run (M. Andersen kick)	3/13:22
CIN	-	C. Pickens 7 pass from J. Blake (D. Pellrey kick)	
ATL		E. Metcalf 26 pass from B. Hebert (M. Andersen kick)	
CIN	-	B. Milne 1 run (D. Pelfrey kick)	
CIN	-	C. Pickens 14 pass from J. Blake (D. Pelfrey kick)	
ATL	-	E. Metcali 27 pass from B. Hebert (M. Andersen kick)	4/6:14

Missed FG: M. Andersen (ATL) 54 S. Attendance: 44,868. Time: 3:10

	ATLANTA	CINCINNATI
First Downs		
Third Down Efficiency	6-12-50%	8-15-53%
Total Net Yards	417	
Net Yards Bushing		121
Net Yards Passing		
Sacks Against-Yards Lost	1-3	1-1
Passes-Completions-Interceptions	42-24-3	36-21-0
Punts-Avg. Yards		. 5-40
Penalties-Yards	8-55	
Fumbles-Lost		. 1+0
Time of Possession	31:03	

				RUS	HING				
FALCONS	ATT	YDS	LG	TD	BENGALS	ATT	YDS	LG	TD
J. Anderson C. Heyward	16 4	86 26	13 12	10	G. Hearst E. Bieniemy J. Blake B. Milne	23 4 5 3	67 37 13 4	13 19 11 3	0001
TOTAL	20	112	13	1	TOTAL	35	121	19	1

				PAS	SING				
FALCONS	ATT	CMP	YDS	TD/I	BENGALS	ATT	CMP	YDS	TD/I
B. Hebert B. Nagle	40 2	23 1	304 4	3/2 0/1	J. Blake	36	21	349	4/0
TOTAL	42	24	308	3/3	TOTAL	36	21	349	4/0

- desine					IVING		VDD	10	TO
FALCONS	NO	YDS	LG	TD	BENGALS	NO	YDS	LG	TD
E Metcall	9	122	27	2	C Pickens	11	176	61.	3
T Mathis	7	70	26	0	D. Scott	4	79	44	1
B. Emanuel	5	50	15	1	E Bieniemy	2	52	-42	0
J. Birden	2	55	57	0	D. Dunn	2	30	16	0
T. Brown	1	11	11	0	M. Battaglia	1	9	9	0
to Britania			- 22		T. Sadowski	1	3	3	0
TOTAL	24	308	57	3	TOTAL	21	349	61	4

INDIVIDUAL DEFENSE

ATLANTA — Leading Tackler: A. Phillips 7-0-7 Sacks: D. Owens 1-7. Interceptions: None. Forced Fumbles: None. Fumble Recoveries: None. CINCINNATI — Leading Tackler: B. Orlando 8-5-13. Sacks: J. Langlord 1-3. Interceptions: S. Tovar 2-29. J. Langlord 1-0. Forced Fumbles: None. Fumble Recoveries: None.

BENGALS '96 IN REVIEW

('96 Bengals Regular Season - cont'd)

GAME 13 JACKSONVILLE 30, BENGALS 27 Sunday, Dec. 1, at Jacksonville Municipal Stadium

The Bengals gained a season-high 485 yards, and the defense limited. Jacksonville to one touchdown, Bul the Jaguars got five field goals (in five attempts) from Mike Hollis, and scored a special teams TD on Mickey Washington's 65yard return of Clyde Simmons' blocked field goal on the Bengals' first possession, Cincinnati's Doug Pelfrey qualified as the NFL's career field goal accuracy leader when he made his 100th field goal on a 20-yard kick in the second quarter. MLB Steve Tovar, Cincinnati's leading tackler, was lost for the remainder of the season with a knee injury suffered in the third quarter.

Cincinnati	7	10	3	7	-	27
Jacksonville		3	11	З	-	30

TEAM		SCORING PLAY	QTR/LEFT
JAC	-	M. Washington 65 blocked FG return (M. Hollis kick)	1/11:28
JAC	-	M. Hollis FG 25 C. Pickens 23 pass from J. Blake (D. Pelfrey kick)	1/6:24
CIN	_	C. Pickens 23 pass from J. Blake (D. Pelfrey kick)	1/3:26
JAC	-	M. Hollis FG 46	1/2:05
CIN	-	D. Pelfrey FG 22	2/11:35
CIN	-	C. Pickens 8 pass from J. Blake (D. Pelfrey kick)	
JAC	-	M. Hollis FG 40	2/0:05
JAC	-	M. Hollis FG 39	3/10:09
CIN	-	D. Pelirev FG 34	3/4.42
JAC	-	K. McCardell 48 pass from M. Brunell (W. Jackson pass from M. Brun	ell)
JAC	-	M Hollis EG 20	4/2.04
CIN	-	C. Pickens 25 pass from J. Blake (D. Peltrey kick)	4/0:15

Missed FG: D. Pelliev (CIN) 42 B. Attendance: 57,408. Time: 3:01.

	CINCINNATI	JACKSONVILLE
First Downs	27	
Third Down Efficiency	6-13-46%	
Total Net Yards	485	
Net Yards Rushing		66
Net Yards Passing		
Sacks Against-Yards Lost		1-0
Passes-Completions-Interceptions	39-23-2	
Punts-Avg. Yards		3-51.7
Fumbles-Lost		
Time of Possession	32:38	27:22

RUSHING										
BENGALS	ATT	YDS	LG	TD	JAGUARS	ATT	YDS	LG	TD	
G. Hearst J. Blake K. Carter E. Bieniemy	18643	78 50 36 8	19 16 22 6	0000	N. Means M. Brunell	21 2	56 10	9 11	0 0	
TOTAL	31	172	22	0	TOTAL	23	66	11	0	

PASSING											
BENGALS	ATT	CMP	YDS	TD/I	JAGUARS	ATT	CMP	YDS	TD/I		
J. Blake	39	23	313	3/2	M. Brunell	34	21	356	1/0		
TOTAL	39	23	313	3/2	TOTAL	34	21	356	1/0		

	RECEIVING								
BENGALS	NO	YDS	LG	TD	JAGUARS	NO	YDS	LG	TD
C. Pickens T. McGee E. Bieniemy D. Scott D. Dunn G. Hearst K. Carter B. Milne	74422211	109 52 13 60 27 20 17 15	26 19 6 48 15 16 17 15	30000000	J. Smith K. McCardell P. Mitchell W. Jackson D. Brown L. Maston N. Means	7442211	162 79 55 24 16 13 7	49 48 19 16 12 13 7	0100000
TOTAL	23	313	48	3	TOTAL	21	356	49	1

INDIVIDUAL DEFENSE

CINCINNATI — Leading Tackler: B. Orlando 4-4-8. Sacks: S. Tovar 1-0. Interceptions: None. Forced Fumbles: R. Stallings 1. Fumble Recoveries: None.

JACKSONVILLE — Leading Tackler: T. McManus 8-1-9. Sacks: None. Interceptions: M. Washington 1-1, A. Beasley 1-0. Forced Fumbles: None. Fumble Recoveries: None.

GAME 14 BENGALS 21, BALTIMORE 14 Sunday, Dec. 8, at Cinergy Field

Cincinnali staged a goal-line stand in the final minute of the fourth quarter to preserve a season sweep against the Ravens. Baltimore reached a second-and-goal situation from the Bengals one-yard line with 0:44 remaining, but the defense stuffed two Bam Morris rushes for no gain, and reserve DB Sam Shade dropped Carwell Gardner for no gain after a lourth-down pass reception. Bengals OB Jeff Blake completed a season-high 26 passes for 272 yards, two TDs and no interceptions, and was named AFC Offensive Player of the Week. The Bengals improved to 6-8 on the season, and the Ravens fell to 4-10.

		imore0 innati	7 10	0	7 11	Ξ	14 21
TEAN	N	SCORING PLAY				0	TR/LEFT
BAL	17	B. Kinchen 23 pass from V. Testar C. Pickens 14 pass from J. Blake	verde (N	A Sto	ver kick)	2/13:33
CIN	-	D. Pelfrey FG 23	(D. Fei	пеу кі	GK)		
CIN		D. Pelfrey FG 26 J. Lewis 6 pass from V. Testaverd	e IM S	tover l	uck)		4/13:03
CIN		T. McGee 1 pass from J. Blake (G					4/3:09

Missed FG: M. Stover (BAL) 45 S. D. Pellrey (CIN) 49 S. Attendance: 43,022. Time: 2:55

	BALTIMORE	CINCINNATI
First Downs		25
Third Down Efficiency		
Total Net Yards		360
Net Yards Rushing	123	93
Net Yards Passing	199	267
Sacks Against-Yards Lost		2.5
Passes-Completions-Interceptions	39-21-1	42-26-0
Punts-Avg. Yards		4.44.5
Penalties-Yards	4-37	
Fumbles-Lost		
Time of Possession	24:13	35:47

BENGALS '96 IN REVIEW

RUSHING										
RAVENS	ATT	YDS	LG	TD	BENGALS	ATT	YDS	LG	TD	
B. Morris	21	117	19	0	G. Hearst	20	50	9	0	
V. Testaverde	2	7	8	0	J. Blake	7	34	14	0	
D Alexander	1	1	1	0	B. Milne.	2	5	3	0	
C. Gardner	1	-2	-2	D	K. Carter	2	-4	5	0	
TOTAL	25	123	19	0	TOTAL	31	93	14	0	

					SING				
RAVENS	ATT	CMP	YDS	TD/I	BENGALS	ATT	CMP	YDS	TD/I
V. Testaverde	39	21	205	2/1	J. Blake	42	26	272	2/0
TOTAL	39	21	205	2/1	TOTAL	42	26	272	2/0
BAVENS	NO	YDS	10		IVING	NO	VDS	10	TD

RAVENS	NO	YDS	LG	TD	BENGALS	NO	YDS	LG	TD
M. Jackson	7	81	28	0	D. Scott	8	103	27	0
B. Morris	5	22	12	0	C. Pickens	7	75	19	1
J. Lewis	3	43	24	1	D. Dunn	3	46	18	0
B Kinchen	-3	39	23	1	B Milne	2	14	8	0
D. Alexander	2	20	10	0	K. Carter	2	13	7	.0
C. Gardner	1	0	0	0	G. Hearst	1	11	11	0
					E. Bienlemy	1	5	5	0
					T. Sadowski	1	.4	4	D
					T. McGee	1	1	1	1
TOTAL	21	205	28	2	TOTAL	26	272	27	2

INDIVIDUAL DEFENSE

BALTIMORE — Leading Tacklers: E. Sulter 7-0-7 R. Lewis 6-1-7. Sacks: A. Pleasant 1-2, D. Footman 0.5-1 5, R. Lewis 0.5-1 5. Interceptions: None. Forced Fumbles, None. Fumble Recoveries: None.

CINCINNATI — Leading Tacklers: G. Myers 6-4-10, B. Orlando 5-5-10, Sacks: B. Orlando 1-6. Interceptions: G. Myers 1-10, Forced Fumbles: None. Fumble Recoveries: None.

('96 Bengals Regular Season - cont'd)

GAME 15 BENGALS 21, HOUSTON 13 Sunday, Dec. 15, at The Astrodome

For the fifth time in six victories under Bruce Coslet, the Bengals overcame a second-halt deficit. Cincinnati not only trailed 6-0 at intermission, but was held to 23 net yards and one first down in the first half. LB James Francis, however, kept the Bengals within striking distance by sacking Oilers QB Chris Chandler and forcing a furnble after the Oilers had reached the Cincinnati five in the final minute of the second quarter. Francis also had two interceptions, including a 42yarder for a TD in the second half, and was named AFC Defensive Player of the Week. The attendance of 15,131 was the smallest ever for a Bengals regularseason game. Both teams left the contest with 7-8 records.

Cincinnati	0	14	7	-	21
Houston 3	3	0	7	_	13

TEAM	SCORING PLAY QTE	R/LEFT
HOU -	A. Del Greco FG 46	1/6:33
	A. Del Greco FG 42	2/5:53
CIN -	J. Hundon 14 pass from J. Blake (D. Pelfrey kick)	3/4:34
CIN -	J. Francis 42 Interception return (D. Pelfrey kick)	3/2:07
CIN -	K. Carter 9 run (D. Pelfrey kick)	4/3:47
HOU	F. Wycheck 16 pass from S. McNair (A. Del Greco kick)	4/0:37

Missed FG: D. Peltrey (CIN) 47 WR: A. Del Greco (HOU) 34 WR, Attendance: 15.131, Time: 2:53

	CINCINNATI	HOUSTON
First Downs	12	
Third Down Efficiency	5-12-42%	
Total Net Yards	205	341
Net Yards Rushing		
Net Yards Passing		
Sacks Against-Yards Lost		
Passes-Completions-Interceptions		39-22-3
Punts-Avg. Yards		2-46
Penalties-Yards		
Fumbles-Lost	0-0	
Time of Possession		

RUSHING									
BENGALS	ATT	YDS	LG	TD	OILERS	ATT	YDS	LG	TD
K. Carter	4	25	11	1	E. George	24	76	9	0
G. Hearst	11	24	9	0	R. Thomas	2	13	11	0
J. Blake	3	19	15	0	S. McNair	1	11	11	0
B. Milne	2	8	5	0	C. Chandler	2	3	2	0
E. Bieniemy	1	3	3	0	R. Harmon	2	3	3	0
TOTAL	21	79	15	1	TOTAL	31	106	11	0

	PASSING								
BENGALS	ATT	CMP	YDS	TD/I	OILERS	ATT	CMP	YDS	TD/I
J. Blake	23	13	158	1/0	C. Chandler S. McNair	29 10	16 6	178 72	0/3 1/0
TOTAL	22	12	158	1/0	TOTAL	30	22	250	1/3

				RECE	IVING				
BENGALS	NO	YDS	LG	TD	OILERS	NO	YDS	LG	TD
D. Dunn C. Pickens T. McGee K. Carter J. Hundon G. Hearst	7-72-1-1-1	95 10 16 15 14 8	27 16 15 14 8	000010	C. Sanders F. Wycheck E. George D. Russell R. Harmon R. Thomas M. Floyd R. Lewis	650001-1-T	89 57 30 31 7 5	26 16 16 21 7 5 1	01000000
TOTAL	13	158	27	1	TOTAL	22	250	26	1

INDIVIDUAL DEFENSE

CINCINNATI — Leading Tackler: B. Orlando 5-8-13. Sacks: J. Francis 1-10, K. von Oelhoffen 1-2.5, T. Morabito 0.5-0, C. Savyer 0.5-2.5. Interceptions: J. Francis 2-61 (1 TD), G. Myers 1-0. Forced Fumbles: J. Francis 1. Fumble Recoveries: J. Langlord, 1.

HOUSTON — Leading Tacklers: M. Robertson 6-1-7, A. Cook 3-4-7. Sacks: A. Cook 2:5-17, R. Young 1:5-15. Interceptions: None. Forced Fumbles: None. Fumble Recoveries: None.

GAME 16 BENGALS 31, INDIANAPOLIS 24 Sunday, Dec. 22, at Cinergy Field

The Bengals closed the season at the .500 mark against the playoff-bound Colts, who finished 9-7 but were denied home-field advantage in the first round of postseason play. Cincinnati never trailed in a game that was tied four times. The Bengals broke the final tie, at 24-24, on Jeff Blake's third TD pass of the day, a nine-yarder to TE Tony McGee with 5:27 to play. McGee's 93 receiving yards was his season high, marking the third straight year for the Indiana native to have his season high against the Colts. The Bengals timshed 5-0 at home under Bruce Coslet, and held the Colts to 266 total yards and 35 rushing yards, both figures being the second-fewest by a Cincinnali opponent on the season.

TEAM	N	SCORING PLAY	QTR/LEFT
CIN	-	D. Dunn 10 pass from J. Blake (D. Pelfrey kick)	1/12:16
IND			
CIN	=	D. Pelfrey FG 25	
IND	-	C. Blanchard FG 32	2/1.32
CIN	-	K. Carter 1 run (D. Pelfrey kick)	
IND	-	K. Dilger 1 pass from J. Harbaugh (C. Blanchard kick)	3/0.43
CIN		C. Pickens 2 pass from J. Blake (D. Pelfrey kick)	
IND	-	A. Bailey 95 kickoff return (C. Blanchard kick)	4/10/38
CIN		T. McGee 9 pass from J. Blake (D. Pelfrey kick)	

Missed FG: None, Attendance: 49,389, Time: 2:55

	INDIANAPOLIS	CINCINNATI
First Downs		
Third Down Efficiency		
Total Net Yards		441
Net Yards Rushing		157
Net Yards Passing	231	284
Sacks Against-Yards Lost	3-13	0-0
Passes-Completions-Interceptions	34-23-2	37-22-1
Punts-Avg. Yards	3-32.3	2-525
Penalties-Yards	5-36	4-30
Fumbles-Lost		
Time of Possession		

				RUS	HING				
COLTS	ATT	YDS	LG	TD	BENGALS	ATT	YDS	LG	TD
M. Faulk 1 C. Groce J. Harbaugh L. Warren		25 11 -2	7 11 2 0	0000	G. Hearst J. Blake K. Carter E. Bieniemy B. Milne	17 4 7 2 1	93 31 18 10 5	14 18 15 10 5	00100
TOTAL	19	35	11	0	TOTAL	31	157	18	1
				PAS	SING				
COLTS	ATT	CMP	YDS	TD/I	BENGALS	ATT	CMP	YDS	TD/I
J. Harbaugh	34	23	244	1/2	J. Blake	37	22	284	3/1
TOTAL	34	23	244	1/2	TOTAL	37	22	284	3/1
				RECE	IVING				
COLTS	NO	YDS	LG	TD	BENGALS	NO	YDS	LG	TD
M. Faulk M. Harrison K. Dilger A. Bailey C. Doering	76631	64 85 43 42 10	22 37 11 19 10	00100	T. McGee C. Pickens D. Dunn D. Scott K. Carter	86332	93 93 59 31 8	16 52 40 17 5	11100
TOTAL	23	244	37	1	TOTAL	22	284	52	3
			1.						

INDIVIDUAL DEFENSE

INDIANAPOLIS — Leading Tackler: R. Buchanan 5-1-6. Sacks: None. Interceptions: J. Belser 1-21 (TD). Forced Fumbles: None. Fumble Recoveries: E. Daniel 1.

CINCINNATI — Leading Tackler: R. McDonald 7-2-9. Sacks: T. Johnson 1-7, J. Langford 1-3, J. Copeland 0.5-1.5, D. Wilkinson D.5-1.5. Interceptions: G. Dixon 1-10, Rod Jones 1-2. Forced Fumbles: None. Fumble Recoveries: None.

BENGALS '96 IN REVIEW

24

31

BENGALS 1996 PARTICIPATION CHART

		1	2	3	4	5	6	7
PLAYER	GP-GS	@StL	@SD	NO	Den	Hou	@Pit	@SF
Ambrose, Ashley	16-16	LCB	LCB	LCB	LCB	LCB	LCB	LCB
Anderson, Willie	16-10	P	P	P	P	P	P	LT
Battaglia, Marco Bieniemy, Eric	16-0	P	P	P	P	P	P	P
Blackman, Ken	14-10	RG	RG	RG	P	ŰL.	ρ	P
Blake, Jeff	16-16	QB	QB	QB	QB	OB	QB	QB
Braham, Rich	16-16	C	C	C	LG	LG	LG	LG
Brilz, Darrick	13-13 7-0	IL.	DNP	IL P	C: DNP	CP	C	IL.
Brown, Anthony Brumfield, Scott	9-8	p:	LG	LG	RG	RG	RG	RG
Carter, Ki-Jana	16-4	HB	HB	HB.	HB	P	Р	P
Collins, Andre	14-0	IL	IL	P	Р	P	P	P
Copeland, John	13-13	LE	IL	IL	LE	IL FB	LE FB	LE FB
Cothran, Jeff	11-11 3-1	FB	FB	FB	FB	LE	FD-	NWT
Davidson, Kenny Davis, Joel	0-0	MR	MB	MR	MB	MR	MR	MR
Dixon, Gerald	16-1	P	RLB	P	P	P	P	P
Dunn, David	16-0	P	P	P	P	P	P	P
Francis, James	16-15	LLB	LLB	LLB	LLB	LLB	LLB	LLB
Gutierrez, Brock Hearst, Garrison	0-0	DNP	P	DNP	P	IL HB	HB	HB
Hetherington, Chris		PS	PS	PS	PS	PS	PS	PS
Hill, Jeff	10-0	P	IL	IL	P	P	11	P
Hundon, James	5-0	PS	PS	PS	PS	PS	PS	PS
Johnson, Lee	16-0	P	BDT	RDT	RDT	RDT	RDT	RDT
Johnson, Tim Jones, Rod (G)	14-13 3-1	RDT	P	IL	IL	IL	IL	IL
Jones, Rod (CB)	8-1	NWT	P	P	IL	P	IL	IL.
Jones, Roger	14-1	IL	Ρ	Ρ	P	IL.	P	P
Jordan, Kevin	0-0	NWT	NWT	NWT	NWT	NWT	NWT	IL.
Joseph, Kerry	0-0	11	"IL	ADATT	-IL	AUNT	NWT	NWT
Keeney, Brad Kelly, Todd	0-0 2-0	PS	PS	NWT	NWT	NWT	NWT	P
Langford, Jevon		P	P	P	P	IL	Р	ÍL.
McCullough, Delar	1d 0-0	IR	IR	IR	IR	IR	IR	IR
McDonald, Ricardo	16-15	RLB	P	RLB	RLB	RLB	RLB	RLB
McGee, Tony	16-16	TE	TE	TE	TE	TE	DNP	DNP
Milne, Brian Morabito, Tim	6-5 7-1	P	P	PS	PS	PS	PS	PS
Myers, Greg	14-0	P	P	P	P	P	P	P
Neal, Randy	1-0	PS	PS	PS	PS	PS	PS	PS
Orlando, Bo	16-16	FS	FS	FS	FS	FS	FS	FS
Pelfrey, Doug	16-0	WB	WR	P WR	WR	WR	WR	WB
Pickens, Carl Pitts, Stephen	0-0	NWT	NWT	NWT	NWT	NWT	NWT	NWT
Pollard, Trent	0-0		NWT	NWT	NWT	NWT	NWT	NWT
Sadowski, Troy	16-0	P	P	P	P	P	P	P
Sargent, Kevin	0-0	IR	IR	IR	IR	IR	IR	IR P
Sawyer, Corey Scott, Darnay	15-2	and the second	WR	WB	RCB	WB	WR	WR
Shade, Sam	12-0		P	P	P	P	P	P
Shelling, Chris	1-0	P	NWT	NWT	NWT	NWT	NWT	NWT
Smith, Artie	16-12	RE	RE	RE	RE	RE	RE	RE
Spencer, Jimmy	15-14	RCB	RCB	RCB	P	RCB	RCB	RCB
Stallings, Ramond Tovar, Steve	13-3		MLB	MLB	MLB	MLB	MLB	MLB
Truitt, Greg	16-0	P	P	P	P	P	P	P
Tumulty, Tom	16-3		P	P	P	P	P	P
Tuten, Melvin	16-7		LT	LT	LT	LT PS	LT PS	P
Twyner, Gunnard	0-0	PS	PS	PS	PS	PS	PS	PS
von Oelhoffen, Kin Walker, Bracey	16-16			SS	SS	SS	SS	SS
Wallerstedt, Brett	0-0	IB	IR.	IR	IR	IR	IR	IR
Walter, Joe	15-15	BT	RT	RT	RT	RT	RT	RT
Wheeler, Leonard	13-0 3-0		IL	DNIP	DNP	DNP	DNP	DNP
Wilhelm, Erik Wilkinson, Dan	16-16	LDT	LOT	DNP	LDT	LDT	LDT	LDT
Winans, Tydus	2-0		P	P	IL	IL	- TL	NWT
A CONTRACTOR OF CONTRACTOR								

LEGE	ND -	- Position Abbreviation Indic	ates Star	t	
P	-	Played	IL	-	Inactive List
DNP	-	Did Not Play	PS	-	Practice Squad
		(on active roster but DNP)		_	Designated Third QB
HR.	_	Injured Reserve	MB	-	Military Reserve
NWT		Not With Team			100 0000

	8	9	10	11	12	13	14	15	16
PLAYER	Jac	@Balt	Pit	@Buf	Atl	@Jac	Balt	@Hou	Ind
Ambrose	LCB	LCB	LCB	LCB	LCB	LCB	LCB	LCB	LCB
Anderson	LT	LT	LT	LT	LT	LT	LT	LT	LT
Battaglia Bieniemy	P	P	P	P	P	P	P	P	P
Blackman	DNP	P	RG	RG	RG	RG	RG	RG	RG
Blake	QB	QB	QB	QB	QB	QB	QB	QB	QB
Braham	LG	LG	LG	LG	LG	LG	LG	LG	LG
Brilz	С	С	С	C	С	С	С	С	С
Brown	DNP	DNP RG	DNP	P	P	DNP	P	P	P
Brumfield Carter	RG	P	IR	IR P	IR P	IR P	IR P	IR P	IR P
Collins	P	P	P	P	P	P	P	P	P
Copeland	LE	LE	LE	LE	RDT	LE	LE	LE	LE
Cothran	FB	FB	FB	FB	IL	IL	IL	IL	IL
Davidson	NWT	NWT	NWT	NWT	NWT	NWT	NWT	NWT	NWT
Davis Dixon	MR	MR	MR	MR	MR	MR	MR	MR	MR
Dunn	P	P	P	P	P	P	P	P	P
Francis	LLB	LLB	LLB	LLB	P	LLB	LLB	LLB	LLB
Gutierrez	IL	IL	IL	IL	IL	IL	IL	IL	IL
Hearst	HB	HB	HB	HB	HB	HB	HB	HB	HB
Hetherington	NWT	NWT	NWT	NWT	NWT	NWT	NWT	NWT	NWT
Hill Hundon	P PS	P PS	P PS	P PS	IL P	IL P	IL P	P	P
Johnson, L.	P	P	P	P	P	P	P	P	P
Johnson, T.	RDT	RDT	RDT	RDT	P	RDT	iL.	iL	RDT
Jones, Rod (G)	IL	IL	IL	DNP	P	IL	IL	DNP	IL
Jones, Rod (CE		IL	P	IL	Р	Р	IL	IL	RCB
Jones, Roger	P	P	P	P	CB	P	P	P	P
Jordan Joseph	1L *1L	1L *1L	*IL	1L *1L	PS *IL	PS *IL	PS *IL	PS *IL	PS *IL
Keeney	NWT	NWT	NWT	NWT	NWT	NWT	NWT	NWT	NWT
Kelly	IL	P	NWT	NWT	NWT	NWT	NWT	NWT	NWT
Langford	Р	IL	IL	Р	RE	Р	Р	RE	RE
McCullough	IR	IR	IR	IR	IR	IR	IR	IR	IR
McDonald McGee	RLB	RLB TE	RLB	RLB	LE TE	RLB	RLB	RLB	RLB
Milne	IL	IL	IL	IL	FB	TE FB	TE FB	TE FB	TE FB
Morabito	PS	PS	P	P	IL	IL	RDT	P	P
Myers	P	Р	Р	IL	Р	IL	Р	P	P
Neal	PS	PS	PS	PS	PS	PS	Р	IL	IL
Orlando Pelfrey	FS	FS	FS	FS	FS	FS	FS	FS	FS
Pickens	WR	WR	WR	WR	WR	WR	P WR	WR	P WR
Pitts	NWT	NWT	NWT	NWT	NWT	NWT	PS	PS	PS
Pollard	NWT	NWT	IL	IL	IL	IL	IL	IL	IL
Sadowski	Р	Р	P	Р	Р	Р	Р	Р	Р
Sargent	IR	IR	IR	IR	IR	IR	IR	IR	IR
Sawyer Scott	P WR	P WR	P WR	P WR	CB	P WR	P WR	P WR	P WR
Shade	IL	IL	IL	P	IL	P	P	P	P
Shelling	NWT	NWT	NWT	NWT	NWT	NWT	NWT	NWT	NWT
Smith	RE	RE	RE	RE	Р	RE	Р	Р	Р
Spencer Stallings	RCB	RCB	RCB	RCB	RCB	RCB	RCB	RCB	IL
Tovar	MLB	MLB	MLB	MLB	MLB	MLB	RE	IL IR	IL IR
Truitt	P	P	P	P	P	P	P	P	P
Tumulty	Р	Р	Р	Р	Р	Р	MLB	MLB	MLB
Tuten	P	P	P	P	P	P	P	RT	P
Twyner von Oalhoffen	PS	PS	PS	PS	PS	PS	PS	PS	PS
von Oelhoffen Walker	SS	P SS	P SS	SS	P SS	P SS	P SS	RDT SS	P SS
Wallerstedt	IR	IR	IR	IR	IR	IR	IR	IR	IR
Walter	RT	RT	RT	RT	RT	RT	RT	DNP	RT
Wheeler	P	P	P	Р	IL	P	P	Р	Р
Wilhelm	P	DNP	DNP	P	DNP	DNP	DNP	DNP	DNP
Wilkinson Winans	LDT	LDT NWT	LDT	LDT NWT	LDT	LDT NWT	LDT	LDT NWT	LDT

BENGALS '96 IN REVIEW

BENGALS DAILY LOG

1996

June 27:	Signed TE Demetrius Davis (FA)	
July 2:	Signed S Greg Myers (D5)	
July 5:	BB Harold Green (UFA-Cin) signed with St. Louis	
July 10:	Acquired QB Dave Barr on waivers from Kansas City; waived WR Marlon Estes.	
July 11	Announced the retirement of G Bruce Kozerski.	
July 12	Signed DT Tim Johnson (UFA-Wash) to a two-year contract.	
July 15	Signed TE Marco Battaglia (D2), LB Tom Tumulty (D6) and OL Rod Jones	
	(D7), each to a three-year contract; waived DB Anthony Prior.	
July 16:	Signed G Ken Blackman (D3) to a three-year contract: signed WR Jay Kearney	
and re-	(FA) to a two-year contract.	
July 19:	Re-signed TE Tony McGee (RFA-Cin) to a four-year contract.	
July 24	Placed G Joel Davis on the reserve/military list.	
July 26	Re-signed K Doug Pelfrey to a five-year contract, replacing one-year deal he	
and ra	had signed June 8, walved WR Jay Kearney.	
July 29:	Waived LE Gerald Collins. S Thomas McGaughey. DT Junior Tagoal and	
many and	RB T.C. Wright.	
July 31	Acquired QB Jay Fiedler on waivers from Philadelphia, waived QB Dave Barr.	
Aug. 5:	Signed T Willie Anderson (D1) to a five-year contract and DE Jevon Langford	
Hund in	(D4) to a three-year contract, waived CB Nick Ferguson.	
Aug. 12		
Aug. 14	Placed G/T Kevin Sargent on injured reserve list	
Aug. 16:	C Darrick Brilz underwent right foot surgery.	
Aug. 19:	Terminated the contract of DT Keith Rucker; waived WR Thomas Bailey, LB	
truth. 12.	Shawn Banks, TE Demetrius Davis, WR Tyree Davis, OB Damon Huard	
	and DE Todd Kelly.	
Aug. 20.	Waived LB Kevin Jefferson.	
Aug. 21:	Acquired RB Garrison Hearst on waivers from Anzona; acquired FB Brian	
Triald of the	Milne on waivers from Indianapolis, waived FB Chris Hetherington and WR	
	Gunnard Twyner.	
Aug. 22:	Re-signed LB Andre Collins (UFA-Cin)	
Aug. 23:	Terminated the contract of FB James Joseph.	
Aug. 25:	Placed RB Deland McCullough and LB Brett Wallerstedt on injured reserve	
ringi sol	list; terminated the contract of CB Rod Jones, waived RB Anthony Daigle,	
	OB Jay Fiedler, LB Randy Neal and OL Trent Pollard.	
Aug. 26:	Signed three players to the practice squad: FB Chris Hetherington, LB Randy	
Trange and	Neal and WR Gunnard Twyner.	
Aug. 27:		
- legi e i i	Keeney to the practice squad.	
Aug 28.	Signed WR James Hundon to the practice squad.	
Sep. 3	Signed CB Rod Jones (FA) to a one-year contract; waived S Chris Shelling.	
Sep. 11:	Signed DE Kenny Davidson (FA); waived DT Tim Morabito.	
Sep 13:	Signed DT Tim Morabito to practice squad: released DT Brad Keeney from	
-	practice squad.	
Oct. 14:	Signed DE Todd Kelly (FA); terminated the contract of DE Kenny Davidson.	
Oct. 16:	Acquired WR Kevin Jordan on walvers from Arizona; waived WR Tydus Winans.	
Oct. 21	Announced that offensive coordinator Bruce Coslet replaced Dave Shula as	
	head coach and quarterbacks coach Ken Anderson was promoted to offensive	
	coordinator/quarterbacks coach	
Oct. 22:	FB Chris Hetherington signed to Indianapolis' 53-player roster from Bengals'	
	practice squad.	
Oct. 24:	T Joe Walter signed a contract extension through 1997	
Oct. 28:	RB Eric Bieniemy signed a contract extension through 1998.	
Nov. 5:	Signed DT Tim Morabito from Bengals practice squad; released DE Todd Kelly.	
Nov. 8:	Signed OL Trent Pollard (FA); placed G Scott Brumfield on Injured Reserve list.	
Nov. 19:	Signed WR James Hundon from Bengals practice squad, waived WR Kevin Jordan.	
Nov. 20;	Signed WR Kevin Jordan to the practice squad	
Dec. 2	Placed LB Steve Tovar on injured teserve list, signed LB Randy Neal from	
	Bengals practice squad	
Dec. 5.	Signed RB Stephen Pitts to the practice squad; suspended FB Jeff Cothran for	
-	the week of the Dec. 8 Baltimore game, due to conduct detrimental to the club.	
Dec: 11;		
Dec. 15:		
	extension, through the 2000 season, and that the contract will be extended through	
n	2001 if the Bengals make the playoffs in 1999 or 2000.	
Dec: 23:	Announced that AI Roberts accepted a contract as special teams coach for the	
	1997 season: announced that offensive poordinator Ken Anderson, running	
	backs coach Jim Anderson, offensive line coach Paul Alexander and	
	defensive line coach Tim Krumrie accepted contracts for 1997; announced that four coaches from the '96 staff will not be offered contracts for 1997: defensive	
	coordinator Larry Peccatiello, linebackers coach Joe Pascale, secondary	
	coach Ron Meeks and staff assistant Bobby DePaul.	
	a series of the	
	1997	
Jan. 13.	Announced that John Garrett will return to the coaching staff in 1997 as	
aani 14	offensive staff assistant, and that Joe Wessel will not re-join the staff for 1997	
Jan. 17	Announced the hiring of Dick LeBeau as assistant head coach/defensive	

Jan. 17 Announced the hiring of Dick LeBeau as assistant head coach/defensive coordinator, and the hiring of Louie Ciotfi as defensive staff assistant.

Jan 28	Announced the hiring of Ray Horton as detensive backs coach.
Jan. 30.	Announced the hiring of Mark Duffner as linebackers coach
Feb. 6	Announced the hiring of Bob Wylie as tight ends coach.
Feb. 17-	Signed P/K Aaron Kanner (FA)
Mat. 7:	RB Garrison Hearst (UFA-Cincinnati) signed with San Francisco.
Mar 12	Signed LB Eddie Sutter (UFA-Ballimore) to a two-year contract.
Mar. 13	Signed T Kevin Sargent (UFA-Cincinnali) to a two-year contract.
Mar 25:	Signed CB Jocelyn Borgella (FA)
Apr 2	Re-signed DE Ramondo Stallings (RFA-Cin) to a two-year contract.
Apr. 3.	Waived RB Stephen Pitts.
Apr. 5	Signed OB Boomer Esiason (FA) to a two-year contract.
Apr. 15:	Signed G Rich Braham (RFA-Cin) to a three-year contract
Apr. 16	Signed RB Scottie Graham (UFA-Minn) to a two-year contract; re-signed DL
	Kimo von Oelhoffen to a one-year contract.
Apr. 18:	Re-signed SS Bracey Walker (RFA-Cin) to a one-year contract.
Apr. 21-	Re-signed G Scott Brumfield (UFA-Cin) to a two-year contract.
Apr. 23:	Re-signed FB Jeff Cothran (RFA-Cin) to a one-year contract
Apr. 24:	Re-signed T/G Anthony Brown (RFA-Cin) to a one-year contract.
Apr. 25:	Signed 15 college free agents: TE Steve Bush, LB Dana Cottrell, WR Damon
1.4	Daniels, RB Ty Douthard, LB Billy Granville, T Chad Groover, WR Mike
	Jenkins, QB Eric Kresser, CB Anthone Lott, FB Darryl Medley, WR Wayne
	Messam, WR Geroy Simon, LB Tim Terry, SS Kenny Wilkins and FS
	Lawrence Wright
May 6.	Waived OB Kerry Joseph, P/K Aaron Kanner and G Trent Pollard
1	hard and hardy boaching the harder kannet and 5 frem Fundra.

June 5.

Signed SS Tremain Mack (D4) and NT Andre Purvis (D5)

BENGALS '96 GAME-BY-GAME STATISTICS

				OFF	ENS	E				
GAME	TOT YDS	RUSH- YDS	PASS YDS	COMP- ATT	TD/I	SACKS- YDS	10	3D CNV	F- FL	POSS
@SIL	242	22-37	205	23-40	1/2	3-21	14	9-18	3-3	29:51
@S.D.	249	22-62	187	17-36	2/1	0-0	14	5-14	2-1	27:19
N.D.	319	37-101	218	22-39	1/0	2-7	24	9-18	0-0	36:32
Den	253	24-106	147	15-29	0/1	4-19	17	4-12	1-0	28:45
Hou.	315	36-163	152	18-37	1/0	4-18	22	6-16	0-0	35:07
@Pitt.	252	23-94	158	23-30	1/1	10-71	20	4-12	2-1	32.41
@S.F_	345	36-149	196	15-34	3/1	1-4	18	5-17	1-0	32:30
Jac.	267	31-60	207	20-31	2/0	5-42	18		0-0	31:36
@Balt.	433	39-168	265	23-40	0/1	1-2	33	8-15	3-1	39:13
Pitt_	372	32-112	260	24-39	1/3	2/15	25	6-15	1-0	35:31
@Bul.	224	27-119	105	11-31	0/3	8-51	13	2-15	3-1	26:21
AIL	463	35-121	342	21-36	4/0	1/7	24	8-15	1-0	28:57
@Jax.	485	31-172	313	23-39	3/2	0-0	27	6-13	0-0	32:38
Ball.	360	31-93	267	26-42	2/0	2-5	25	6-14	0-0	35:47
@Hou.	205	21-79	126	13-23	1/0	4-32	12	5-12	0-0	24:53
Ind.	441	31-157	284	22-37	3/1	0-0	26	10-13	2-2	30:46
Totals	5225	478-1793	3432	316-563	25/16	47-294	332	102-236	19-9	31:33

DEFENSE

GAME	TOT YDS	RUSH- YDS	PASS YDS	COMP- ATT	TD/I	SACKS- YDS	1D	3D CNV	FF- FB	POSS
@St.L	209	35-70	139	13-35	D/1	2-15	18	5-16	3-2	30:09
@S.D.	383	34-114	269	27-42	1/2	1-6	25	8-15	0-0	32:41
N.O.	314	15-27	287	21-39	0/3	1-9	35	5-11	1-1	23:28
Den.	402	27+114	288	23-38	2/1	5-47	23	10-16	2-2	31:15
Hou.	335	29-160	175	18-32	2/1	2-18	18	6-14	.1-1	32:00
@Pitt.	306	32-124	182	14-28	1/2	0-0	17	7-13	1-0	27:19
@S.F.	418	23-80	338	27-42	3/4	4-23	20	5-13	1-1	27:30
Jac.	338	28-149	189	18-31	2/2	4-26	19	5-13	2-0	28:24
@Balt.	371	24-92	279	20-43	2/4	0-0	23	7-12	0-0	20:47
Pitt.	317	28-137	180	13-28	0/3	1-0	18	3-10	1-1	24:29
@Buf	308	51-134	174	14-25	1/2	3-21	23	6-18	0-0	33:39
Atl.	417	20-112	305	24-42	3/3	1-3	21	6-12	1-1	31:03
@Jax.	422	23-66	356	21-34	1/0	1-0	19	3-11	1-0	27:22
Balt,	322	25-123	199	21-39	2/1	1-6	21	5-12	1-0	24:13
@Hou.	341	31-106	235	22-39	1/3	3-15	22	7-16	1-1	35:07
Ind.	266	19-35	231	23-34	1/2	3-13	16	6-12	D-D	29.14
Totals	5469	444-1643	3826	319-571	22/34	32-202	317	94-214	16-10	28:27

BENGALS '96 IN REVIEW

BENGALS '96 RED ZONE REPORT

The Bengals came away with points on 50 of their 55 possessions inside the opponent's 20-yard line, and two of their five failures to score were intentional. They let the clock run out after taking possession inside the 20 in the final minute of the Nov. 24 win over Atlanta, and deliberately gave up the ball on downs to Pittsburgh on Nov. 10 after taking possession on the Steelers 1-yard line with a Cincinnati victory already assured.

Take away the two intentional situations, and the Bengals failed to score only three times in the red zone all season. Even with the two intentional instances, the Bengals scored on 90.9% of their red-zone chances, nearly 13 percent more than opposing offenses. The Bengals scored five more red-zone TDs than their foes (31-26) and two more field goals (19-17).

The Cincinnati defense held opponents without a score in 12 redzone situations.

BENGALS: Inside-20 poss: 55 TDs: 31 (56.4%) FGs: 19 (34.5%) Total scores: 50 (90.9%) No score: 5 (9.1%) Missed FG: 1 (1.8%) Interceptions: 1 (1.8%) Lost on downs: 1 (1.8%) Game ends: 1 (1.8%) OPPONENTS:

Inside-20 poss: 55 TDs: 26 (47.3%) FGs: 17 (30.9%) Total scores: 43 (78.2%) No score: 12 (21.8%) Missed FG: 2 (3.6%) Interceptions: 6 (10.9%) Lost on downs: 2 (3.6%) Lost fumble: 2 (3.6%)

IN 1996,	THE BENGALS WERE
6-2	. at home
2-6	on the road
	when scoring first
4-5	when opponent scored first
	when leading at halftime
	when tied at halftime
	when trailing at halftime
	when leading after three quarters
	when tied after three quarters
	when trailing after three quarters
	., when rushing for 100 yards
	when opponent rushed for 100 yards
7-3	with plus turnover differential
	with even turnover differential
	with minus turnover differential
	when passing for 300 yards
1-2	when opponent passed for 300 yards
	when scoring 20 or more
5-7	when opponent scored 20-plus
	when game was in a dome
	when game was outdoors
	on artificial turf
1-3	on natural grass

BENGALS '96 PRESEASON STATISTICS

WON 2, LOST 2

Date W/L Score Opponent Att. Aug. 3 W 28-25 Indianapolis 45.024 Aug. 10 L 10-13 at Auzona 22.490 Aug. 16 W 23-7 at Washington 44.885 Aug. 23 L 17-24 Detroit 44.484	RUSHING (contd) No Yds Avg Lg TD Wilhelm 2 10 5.0 7 0 Dayle 2 9 4.5 5 0 J. Joseph 2 6 3.0 5 0 Durin 1 5 5 0
TEAM STATISTICS Bengals Opponents TOTAL FIRST DOWNS 69 67	Blake 2 3 1.5 0 0 Bengals 139 530 3.8 18 3 Opponents 97 440 4.5 501 2
Rushing 27 26 Passing 37 37 Panalty 5 4 3rd Down, Made/Att 24/54 15/46 3rd Down Pcl 44.4 82.6 4th Down, Made/Att 5/8 1/2 4th Down Pcl 62.5 50.0 POSSESSION AVG 12/39 27.21 TOTAL NET VARDS 1210 1146 Avg. Per Game 302.5 285.5 Total Plays 25.3 239 Avg. Per Game 132.5 110.0 Avg. Per Game 132.5 110.0 Avg. Per Game 132.5 110.0 Avg. Per Game 132.5 100.0 NET VARDS RUSHING 680 706 Avg. Per Game 132.5 170.0 NET VARDS PASSING 680 706 Avg. Per Game 132.5 753 Gross Yards 705 759 Atl./Completions 1171/05 136/10 Completion Pct. 58.6	RECEIVING No Yds Avg Lg TD Branseny 8 83 104 36 07 Scath 7 744 101 851 2 Pickens 7 79 11.3 18 2 Carter 6 74 12.3 76 0 Mucdon 5 44 86 13 0 Dunn 4 23 83 14 0 Huil 3 387 12.1 16 0 Huil 3 387 12.1 16 0 Battagliai 2.3 7.7 111.1 1 0 Battagliai 2.2 13.0 17 0 17 0 Battagliai 2.2 13.0 17 0 17 0 Battagliai 2.2 10.5 5 0 1 0 16 Battagliai 2.10 5.0
PUNTS/AVERAGE 17/44.9 21/41.9 NET PUNTING AVG 17/37.1 21/33.7 PENALTIES/NARDS 20/46 27/166 FUMBLES/RALL LOST 11/5 7/4 TOUCHODWNS 11 0 Rushing 3 2 Passing 7 5 Returns 1 1	INTERCEPTIONS No Yds Avg Lg TD Stavyor 1 7 7 0 7 0 Shade 4 2 2 0 2 0 5 Shelling 1 2 2.0 2 0 0 0 0 Bengals 4 11 2.8 7 0 0 0 Workshift 3 22 7.3 22 0 0 0
Score by Periods 1 2 3 4 0T Tot Bengals 21 31 24 7 0 83 Opponents 31 14 6 18 0 69	PUNTING No Yds Avg Net TB In20 Lg B L Johnson 13 596 45.8 36.9 0 6 60 0 K Joseph 4 168 42.0 37.8 0 2 46 0 Bengals 17 764 44.9 37.1 0 8 60 0
SCORING TD-Ru-Pa-Rt K-PAT FG S TP Pelfrey 0 0 11/11 2/5 0 17 Pickens 2 0 2 - - 0 12 Scott 2 0 2 - - 0 12 Battaglia 1 0 1 0 - - 0 6	Opponents 21 880 41.9 33.7 4 4 56 0 PUNT RETURNS Ret FC Yds Avg Lg TO Myens 8 3 63 164 25 0 Sawyer 1 1 0 00 0 Bengals 9 4 93 10.3 25 0 Opponents 12 2 133 11.1 80 1
$\begin{array}{cccccccccccccccccccccccccccccccccccc$	KICKOFF RETURNS No Yds Avg Lg TO Dunn 4 85 21.3 33 0. Hundpin 4 91 22.8 27 0. Hull 2 35 17.5 21 0. McCulfough 2 41 20.5 26 0. Cottrian 1 2.02 2 0 1. Davis 1 44 40.0 14 0. Bengals 1 4 46.0 14 0. 0. 0. 0. 0. 0.5 2.6 0. 1. Davis 1 44 0.0 14 0.0
RUSHING McCullough No. Yds. Avg. Lg. TD. McCullough 50 201 4.0 18 1 Bleniemy 35 140 4.0 12 1 Carter 22 60 2.7 14 1 Hearst 6 39 6.5 16 0 Burnts 7 31 4.4 8 D. Fredlet 3 20 6.7 15 0 K Josephon 7 12 1.7 6 0	Opponents 10 E22 17.3 34 54 FIELD GOALS 1-19 0/1 1/1 0/2 50.4 Peltrey 1/1 0/1 1/1 0/2 0/0 Bengals 1/1 0/1 1/1 0/2 0/0 Opponents 0/0 2/2 1/3 1/1 SACKS: Wilkinson 2.0. Frances 1.0. Kelly 1.0. Langtoid 10. Spenents Total: 3.0. Bengals 1.0 Bengals 1.0
PASSING Att Cmp Yds Passing PASSING Att Cmp Yds Passing Blake 38 25 368 684 9.6 Withelm 38 21 151 55.3 4.1 K. Joseph 13 6 97 462.2 7.4 Huard 3 22 667 7.3 L.Johnson 0 0.0 0.0 Bengals 111 55 705 58.6 6.3 3.2 51.9 5.6 53	Int Sack/ t TD % Lg Lost Rat 3 4 10.5 1 2.6 851 D/U 123.6 4 1 2.6 0 0.0 23 3/6 74.6 7 0 D.0 23 3/6 74.6 5 1 7 0 0.0 323 0 97.3 3 1 33.3 0 0.0 332 0 97.3 3 1 33.3 0 0.0 133 1/10 127.8 0
Sacks- Int-	Sarks- Int-

							- 1		LIVOL								
			S	acks-	Int-							1	Sacks-	Int-			
	Tkl	Ast	Tot	Yds	Yds	PD	FF	FR		Tk)	Ast	Tot	Yds	Yds	PD	FF	FR
Dixon	15	3	18	0-0	0-0	3	0	0	Shelling	5	1	6	0-0	1-2	1	2	0
Sawyer	15	1	16	0-0	1-7	1	Đ.	1	Wilkinson	5	- 0	5	2-18	0.0	1	0	0
Ambrose	10	2	12	0-0	0-01	5	0.	0	Smith	- 4	- 1	-5	1-5	0-0	1.1	- 0	1
Tumulty	9	3	12	0-0	0-0	0	0	0	McDonalis	- 4	. 1	-5	0.0	Th-O	17	0	- Ú
Neal	.7	5	12	0.0	D=0	12	Œ	0	Shade	-4	G	4	0.0	1.2	1	0	÷Ū.
Jones	- 9	1	10	0-0	D-0	.4	0.0	0	Erancia	-4	0.	4	1-8	0.0	-3	0	10
Orlando	9	. 1	10	0-0	0-0	Ū	- 0	0	T. Johnson	1.3	0.	3	0-0	0-0	Ū.	0.	- 10
Tovar	12	- 2	0	0.0	0-0	1	0	0	Morabito	- 3	0	3	0.0	0-0	0	0	0
Wheeler	7	2	g	0-0	D-0	0	- O	Ū.	Rucker	1	2	3	0.0	0.0	0	a	Ű.
Banks	6	3	-9	0-0	0-0	0	0	0	Roger Junes	-2	0	2	0-0	0.0	1	0	D.
Myers	7	1	8	0-0	0-0	1	1	Û	Langtond	- 1	11	-2	1-3	11-0	- 0	0	0
Walket	6	2	6	0-0	0-0	0	0	Ú.	Wallersted	1.1	1	- 2	0-0	0-0	- 0	0	10
Stallings	ß	1	7	1-9	0.0	0	0	0	Washell	17	- T	- 2	0.0	73-0	- 0	- 0	- 10
Spencer	tő	0.	6	0.0	1-0	6	a	0	Keily	11	- 07	-Ĩ	1-10	D	0	Ū.	0.

193

BENGALS '96 IN REVIEW

FINAL 1996 NFL STANDINGS

NFL



AFC I	AFC EASTERN				ISIO	VS.	CON	VS. DIV.				
	W	L	τ	PCT	PF	PA	W	L	T	W	L	T
New England	11	5	0	688	418	313	9	3	0	6	2	0
Buffalo*	10	6	0	625	319	266	6	6	0	4	4	0
Indianapolis*	9	7	0	.563	317	334	6	6	0	4	4	0
Miami	8	8	0	500	339	325	7	5	0	6	2	0
New York Jets	1	15	0	063	279	454	0	12	0	0	8	0

AFC	CENTRAL			DIVISION			VS.	CON	VS. DIV.			
	W	L	T	PCT	PF	PA	W	L	τ	W	L	Τ
Pittsburgh	10	6	0	625	344	257	8	4	0	4	4	0
Jacksonville*	9	7	0	.563	325	335	7	-5	0	5	3	0
Cincinnali	8	8	D	.500	372	369	6	6	O	5	3	0
Houston	8	8	D	500	345	319	6	6	0	5	3	0
Baltimore	4	12	Q	.250	371	441	2	10	0	1	7	0

AFC V	WESTERN			DIV	1810	VS.	CON	VS. DIV.				
	W	L	T	PCT	PF	PA	W	L	T	W	L	T
Denver	13	3	0	813	391	275	10	2	0	6	2	0
Kansas City	.9	7	0	.563	297	300	5	7	0	4	4	0
San Diego	8	8	0	.500	310	376	7	5	0	5	3	0
Oakland	7	9	0	.438	340	293	6	6	0	3	5	0
Seattle	7	9	0	.438	317	376	5	7	0	2	6	D

NFC EA	ST	ER	N	DIVISION			VS.	COL	VS. DIV.			
	W	L	T	PCT	PF	PA	W	L	T	W	L	T
Dallas	10	6	0	.625	286	250	8	4	0	5	3	0
Philadelphia*	10	6	0	.625	363	341	8	4	0	.5	3	0
Washington	9	7	.0	.563	364	312	6	6	0	4	4	0
Arizona	7	9	0	.438	300	397	7	5	0	4	4	0
New York Giants	6 6	10	0	.375	242	297	4	8	0	2	6	0

NFC	CEN	CENTRAL			1810	VS.	CON	VS. DIV.				
	W	L	Т	PCT	PF	PA	W	L	Т	W	L	T
Green Bay	13	3	- ()	.813	456	210	10	2	0	7	1	0
Minnesota*	9	7	0	563	298	315	8	4	0	5	3	0
Chicago	7	9	0	.438	283	305	-5	7	0	3	5	0
Tampa Bay	6	10	0	375	221	293	4	8	0	2	6	- 0
Detroit	5	11	0	.313	302	368	4	8	0	3	5	0

NFC W	ESTERN			DIV	ISIO	VS.	CON	VS. DIV.				
	W	L	T	PCT	PF	PA	W	L	T	W	L	T
Carolina	12	4	0	750	367	218	9	3	0	7	1	0
San Francisco*	12	4	0	750	398	257	B	4	0	6	2	0
St. Louis	6	10	0	.375	303	409	4	8	0	4	4	0
Atlanta	3	13	0	188	309	461	3	9	0	3	5	0
New Orleans	3	13	0	188	229	339	2	10	0	D	8	0

* Wild card qualifier for playoffs

POSTSEASON RESULTS -

(Home Team in CAPS)

AFC WILD CARD PLAYOFFS

Jacksonville 30, BUFFALO 27 PITTSBURGH 42, Indianapolis 14

AFC DIVISIONAL PLAYOFFS Jacksonville 30, DENVER 27 NEW ENGLAND 28, Pittsburgh 3

AFC CHAMPIONSHIP NEW ENGLAND 20, Jacksonville 6 NFC WILD CARD PLAYOFFS DALLAS 40, Minnesota 15 SAN FRANCISCO 14, Philadelphia 0

NFC DIVISIONAL PLAYOFFS GREEN BAY 35, San Francisco 14 CAROLINA 26, Dallas 17

NFC CHAMPIONSHIP GREEN BAY 30, Carolina 13

SUPER BOWL XXXI at Louisiana Superdome, New Orleans Green Bay (NFC) 35, New England (AFC) 21

AFC-NFC PRO BOWL at Aloha Stadium, Honolulu AFC 26, NFC 23 (0T)

ININATI BENGALS.CIN **SECTION 4**

BEN

BENGALSOCINCINNATI

ATI BENGALS•CINCINNAT

SINNATI BENGALS+CINCINI

BENGALS HISTORY SINCINNATI BENGALS

S.CINCINNATI BENGALS.

GALS•CINCINNATI BENGA

BENGALS•CINCINNATI BEN

ATI BENGALS•CINCINNATI

NNATI BENGALS•CINCINN

NCINNATI BENGALS•CINCI

BENGALS ALL-TIME RESULTS

(Regular Season and Postseason) All-Time Record: 205-242-1

All games on Sunday afternoon unless noted otherwise.

Date	Opponent	W·L	Score	Att.	Stadium/Remarks
Sept. 6	@San Diego	L	13-29	33,687	San Diego/Fri night
Sept. 15	Denver	W	24-10	25.049	Nippert
Sept. 22	Buttalo	W	34-23	24,045	Nippert
	San Diego				
Det 6	@Deriver	1	/-10	41,257	Bears
Oct. 13	@Kansas City	1	3-13	47,096	Municipal
Jet. 20	Miam)		22-24	25.942	Nippert
Jct. 27	@Oakland	1	10-31		Dakland Goliseum
Voy. 3					
Vov. 10	Kansas City	1	9-16	25,537	Nippert
Nov. 17.	@Miami	W	38-21	3t,747	Orange Bowl
Voy. 24	Oakland	1	0-34	27,116	Nippert
Jec. 1	@Boston	1.	14-33	17.796	Fenway
Jec. 8	@New York Jets .		14-27		Shea
	/e Dec. 15)		15-329		Total home att.: 180,343

1969 Record: 4-9-1 (5th in AFL West) Head Coach: Paul Brown

Date	Opponent	W-L	Score	Att.	Stadium/Remarks
Sept 14	Miami	W	27-21	25,335	Nippert
Sept 21	San Diego	W	34-20	26,243	
Sept 28	Kansas Čity	W	24-19	27,812	
Oct 4	@/San Diego	1			San Diego/Sat. night
Oct. 12	New York Jets				
	Denver				
Oct. 26	@Kansas City _	_ L.	22-42	. 50,934	Municipal
Nov. 2	Dakland				
	@Houston				
Nov. 16	Boston	- L .	14-25	27,927	Nippert
Nov. 23	@New York Jets	L.	7-40	62,128	Shea
	@Buffalo				War Memorial
	@Oakland				
Dec. 14	@Denver				
			80-367		Total home att.: 191,091

1970 Record: 8-6-0 (1st in AFC Central) Head Coach: Paul Brown

Opponent	W-L	Score	Att.	Stadium/Remarks
Oakland .	W	31-21	56.616	Riverfront
@Detroit	- 1	3-38	58.202	Tiget
Houston	- L.	13-20	55.094	Riverfront
@Cleveland	L	27-30	83.520	Cleveland
Kansas City	- L -	19-27	57.265	Rivertront
@Washington	L	0-20	50.415	RFK
@Pittsburgh	L	10-21	38,968	Three Rivers/Mon night
@Buttalo	W	43-14	43,587	War Memorial
Cleveland	W	14-10		Riverfront
Pittsburgh	W		59.276	Riverfront
@San Diego	W	17-14	41,461	San Diego
Boston	W	45-7	60.157	Biverfront
	3	12-255		Total home att .: 407.757
	Dakland @Detroit Houston @Cleveland Kansas City @Washington @Pittsburgh @Buttalo Cleveland Pittsburgh New Orieans @San Diego @Houston	Dakland W @Detroit L Houston L @Cleveland L Kansas City L @Washington L @Pitsburgh L @Buttalo W Cleveland W Pitsburgh W Washington W @San Diego W @Houston W Boston W	Dakiand W 31-21 @Detroit L 3-38 Houston L 13-20 @Cleveland L 27-30 Kansas City L 19-27 @Washington L 0-20 @Pittsburgh L 10-21 @Buffalo W 43-14 Cleveland W 14-10 Pittsburgh W 34-7 New Orleans W 26-6 @San Diego W 17-14 @Houston W 45-7	Dakiand W 31-21 56.616 @Detroit L 3-38 58.202 Houston L 13-20 55.094 @Cleveland L 27-30 83.520 Kansas City L 19-27 57.265 @Washington L 0-20 50.415 @Pittsburgh L 10-21 38.968 @Buttalo W 43.14 43.867 Cleveland W 14-10 60.007 Pittsburgh W 34-7 59.276

AFC DIVISIONAL PLAYOFFS

Dec. 26 @Baltimore

0-17 ____ 51_127 Memorial/Sat: atternoon

A RARE RUNNER

The only Bengals quarterback ever to rush for 100 yards in a game was Virgil Carter, who gained 110 on nine carries against Cleveland on Nov. 15, 1970.

The game was the first Bengals-Browns match in Riverfront Stadium (now Cinergy Field), and marked Cincinnati's first victory (14-10) over its Ohio rival.

1971 Record: 4-10-0 (4th in AFC Central) Head Coach: Paul Brown

Date	Opponent	W-L	Score	Att.	Stadium/Remarks
Sept 19	Philadelphia	W	37-14		Riverfront
Sept. 26	@Pittsburgh	(10-21	48.448	Three Rivers
	@Green Bay				
	Miami				
Oct. 17	Cleveland	L	. 24-27		Riverfront
Oct. 24	@Oakland	L	27-31	54 699	Oakland Colliseum
Oct 31	@Houston	Lan		37.947	Astrodome
	Atlanta				
	@Denver				
	Houston				
Nov 28	San Diego	W			Riverfront
	@Cleveland				
	Pittsburgh				
	@New York Jet				
	and the second			1	Total home att.: 414.859

1972 Record: 8-6-0 (3rd in AFC Central) Head Coach: Paul Brown

Date	Opponent	W-L	Score	Alt.	Stadium/Remarks
Sept. 17	@New England	W		60.999	Schaefer
Sept. 24	Pittsburgh	W	15-10		Riverfront
Oct. 1	@Cleveland		6-27	81.564	Cleveland
Oct. 8	Denver	W.:		55.812	Riverfront
	@Kansas City				Arrowhead
					Los Angeles Coliseum
Oct. 29	Houston	W	30-7	59,409	Riverfront
Nov. 5	@Pittsburgh	-1-	17-40	50.350	Three Rivers
Nov. 12	Dakland			59,485	Riverfront
Nov. 19	Baltimore	- E -	19-20	49.512	Riverfront
Nov. 26	@Chicago	W	13-3	55,701	Soldier
Dec. 3	New York Giants .	. W	. 13-10		Riverfront.
Dec. 9	Cleveland				Riverfront/Sat_afternoon
Dec. 17	@Houston	W			
			299-229		Total home att.: 397,557

1973 Record: 10-4-0 (1st in AFC Central) Head Coach: Paul Brown

Date	Opponent	W-L	Score	Att.	Stadium/Remarks	
Sept 16	@Denver		10-28	_ 49.059	Mile High	_
Sept 23	Houston	W	24-10	51,823	Rivertront	
Sept 30	@San Diego	W	.20-13	46.733	San Diego	5
	@Cleveland					
	Pittsburgh					15
Oct. 21	Kansas City	W	14-6	56.397	Riverfront	F
	@Pittsburgh					C
	@Dallas					
	@Bulfalo					
	New York Jets .					-
	St. Louis					
	Minnesota					1
Dec 9	Cleveland	W	.34-17	58.266	Riverfront	
	@Houston					
- 4 - 1 W			86-231	- Conne	Total home att.: 386.827	-

AFC DIVISIONAL PLAYOFFS 16-34 74,651 Drange Bowl

Dec. 23 @Miami

1974 Record: 7-7-0 (3rd in AFC Central) Head Coach: Paul Brown

- 197 ---

Date	Opponent	W-L	Score	Att.	Stadium/Remarks
Sept 15	Cleveland	W	33-7	53,113	Rivertront.
Sept 22	San Diegu	- L -	17-20	51,178	Rivertront
	@San Francisco	W	21-3	49.895	Candlestick
Oct 6	Washington	W	28-17	.56.175	Riverfront
	@Cleveland	W	34-24	70.897	Cleveland
	@Oakland		27-30	51.821	Dakland
	Houston		21-34	55.434	Riverfront
	@Baltimore			36,110	Memorial
Nov. 10	Pittsburgh				
Nov. 17	@Houston				Astrodome
Nov. 24	Kansas City				Riverfront
	@Miami				Orange Bowl/Mon. night
	Detroit				Riverfront
Dec. 14	@Pittsburgh				Three Rivers/Sat. atternoon
			83-259		Total home att.: 368.368

BENGALS HISTORY

(All-Time Results - cont'd)

Date	Opponent	W-L	Score	Att.	Stadium/Remarks
Sept 21	Cleveland	W	24-17	_ 52,874	Riverfront.
Sept 28	@New Orleans	W	21-0	52,531	Superdome
lct. 5	@Houston	W	21-19	45,321	Astrodome
Jct. 12	New England	W	27-10	51,220	Riverfront
Oct. 19	Oaklarid	W .	14-10	48,122	Riverfront
)ct. 26	@Atlanta	W		45,811	Atlanta-Fulton County
lov.2	Pittsburgh	L	24-30		Biverfront
	CODenver				Mile High
Vov. 17	Buttalo	W	33-24	56,666	Riverfront/Mon. night
Nov. 23	@Cleveland	L .	23-35	56,427	Cleveland.
Nov. 30	Houston	W	23-19	46,128	Riverfront
Dec. 7	@Philadelphia	W	31-0	56.984	Veterans
Dec. 13	@Pittsburgh	_ L _	14-35	48.889	Three Rivers/Sat. alternoon
Dec. 21	San Diego	W	47-17	46.474	Rivertropt
		3	40-246		Total home att.: 359,902
		A	FC DIVIS	IONAL PL	AYOFFS
Dec. 28	@Oakland	_ L -	.28-31	53,030	Oakland Coliseum

1976 Record: 10-4-0 (2nd in AFC Central) Head Coach: Bull Johnson

Date	Opponent	W-L	Score	Att.	Stadium/Remarks
Sept. 12	Denver	W		53,464	Riverlinit
	@Baltimore				
	Green Bay				
	@Cleveland				
Oct. 10	Tampa Bay	W	21-0	49,700	Riverfront
Oct. 17					
Oct 24	@Houston	W			Astrodome
	Cleveland				
Nov. 8	L.A. Rams	W	20-12	52,480	Rivertront/Mon night
Nov. 14	Houston	W	31-27	53,243	Riverfront
Nov. 21	@Kansas City_	W	27-24	46,259	Arrowhead
Nov. 28	Pittsburgh	- L .	3-7	55,142	Riverfront
Dec. 6	@Oakland	_ L	20-35	52,430	Oakland Collseum/Mon. night
Dec. 12	@New York Jets	_ W .	42-3	31.067	Shea
		3	35-210		Total home att.: 362,908

1977 Record: 8-6-0 (3rd in AFC Central) Head Coach: Bill Johnson

Date	Opponent	W-L	Score	Att.	Stadium/Remarks
Sept 18	Cleveland	. L .	3-13		Riverfront
	Seattle				
0d. 2	@San Diego	. L.		40.352	San Diego
					Milwaukee Dounty
Oct. 17	@Pittsburgh	L	14-20	47.950	Three Rivers/Mon. night
Oct. 23	Derivet	- L	13-24	54,395	Riverfront
Oct. 30	Houston	W	. 13-10*	.53,194	Riverfront/*OT
Nov. 6	Cleveland	W	10-7	81,932	Cleveland
	@Minnesota				
Nov. 20	Miami	W	23-17	46,733	Riverfront 1
Nov. 27					
Dec. 4	@Kansas City				
					Riverfront/Sat. atternoon
Dec. 18					
			38-235		Total home att.: 321,586

1978 Record: 4-12-0 (4th in AFC Central) Head Coaches: Bill Johnson (0-5), Homer Rice (4-7)

Date	Opponent	W-L	Score	Att.	Stadium/Remarks
Sept. 3	Kansas City	- L	23-24	41,810	Riverfront
Sept. 10	Cleveland	_ L	10-13'	72,691	Cleveland/*OT
Sept. 17	Pittsburgh	_ L	3-28		Riverfront
Sept. 24	New Orleans	L	18-20	40.455	Rivertront
Oct. T	@San Francisco	L	. 12-28	41,107	Candlestick
Oct. 9	@Miami	- L	0-21		Orange Bowl/Mon night
Oct. 15	New England				Rivertront
Oct. 22	@Buttalg	. L .	0-5	47.754	Rich
Oct. 29	Houston	W	28-13	50,532	Rivertront
Nov. 5	@San Diego	- L .	13-22	43.639	San Diego
Nov. 13	Oakland.	L	21-34	51,374	Riverfront/Mon. night
Nov. 19	@Pittsburgh	- L		47,578	Three Rivers
Nov. 26	@Houston	_ L		43.245	Astrodome
Dec. 3	Atlanta	W		25.336	Rivertront
Dec. 11	COLA Rams				
Dec. 17.	Cleveland		48-16	46.985	Riverfront
			52-284		Total home att : 355 451

- 198 -

1979 Record: 4-12-0 (4th in AFC Central) Head Coach: Homer Rice

Date	Opponent	W-L	Score	Att.	Stadium/Remarks
Sept. 2	@Denver	L	0-10		Mile High
Sept. 9	@Buffalo	L	24-51		Bich
Sept. 16	New England	L	14-20	41.805	Riverfront
Sept. 23	Houston				
Sept. 30	@Dallas	L	13-38		Texas
Dct. 7	Kansas City	L	7-10	40.041	Riverfront
Dct. 14					
Oct 21	@Cleveland		27-28	75.119	Cleveland
Det 28					
Vov. 4					
VOV. 11	San Diego				
Nov. 18.	@Houston		21-42	49.829	Astrodome
Vov. 25	St. Louis	W	34-28	25.103	Riverfront
Dec. 2	@Pittsburgh		17-37	46.521	Three Rivers
	Washington				
	Cleveland				
			37-421		Total home att.: 329,946

1980 Record: 6-10-0 (4th in AFC Central) Head Coach: Forrest Gregg

Date	Opponent	W-L	Score	Att.	Stadium/Remarks
Sept. 7	Tampa Bay	1	12-17		Riverfront
Sept. 14					
Sept. 21	Pittsburgh				
	Houston				
Oct. 5	@Green Bay	. L .	_ 9-14 _	55,006	Lambeau
Oct 12	@Pittsburgh	. W	17-16	53 668	Three Rivers
Jct 19	Minnesota	W	14-0	44,487	Riverfront
Dct. 26	@Houston	1.	3-23	49,189	Astrodome
Vov. 2	@Houston San Diego		14-31		Riverfront
e vol	@Oakland	L		44,132	Oakland Coliseum Riverfront
Vov. 16	Buffalo	L	0-14	40.836	Riverfront
Vov. 23	@Cleveland			79,253	Cleveland
lov. 30	@Kansas City	. W .	20-6		Arrowhead
Dec. 7	Baltimore				
Dec. 14					Soldier Field/*0T
Jec 21	Cleveland				
		2	44-312		Total home att.: 363.552

Record: 12-4-0 (1st in AFC Central) Head Coach: Forrest Gregg

Date	Opponent	W-L	Score	Att.	Stadium/Remarks
Sept. 6	Seattle	W .	27-21		Riverfront
Sept. 13	@New York Jets	W .		49,454	Shea
Sept 20	Cleveland	L.	17-20	52,170	Rivertront
Sept 27	Buffalo	W	27-24*	46,418	Riverfront/*DT
Oct 4	@Houston		10-17	44.350	Astrodome
Oct. 11	@Baltimore	W	41-19	33.060	Memorial
Oct. 18	Pittsburgh	W.		57.090	Riverfront
Oct. 25	@New Orleans .				
Nov. 1	Houston	W		54,736	Riverfront
Nov. 8					San Diego Jack Murphy
Nov. 15	Los Angeles	W .			Riverfront
Nov. 22	Denver	W	38-21	57.207	Rivertront
Nov. 29	@Cleveland	W	. 41-21		Cleveland
	San Francisco				
	@Piltsburgh				
Dec. 20					
000 20	Contraction		21-304		Total home att.: 422,430
		1.13	AFC DIVIS	SIONAL P	LAYOFF
Jan 3	Bultato	W		_ 55.420	Rivertront
				AMPION	
Jan 10	San Diego	W	27-7	46.302	Riverfront/-59 wind chill

SUPER BOWL XVI IN PONTIAC, MICHIGAN

Jan 24 San Francisco

1981

L 21-26 81 270 Pontiac Silverdome

TOPS ON THE ROAD

The Bengals' best-ever road record came in their AFC Championship season of 1981, when they went 6-2. Cincinnati won its last four away from home after splitting the first four.

Date	Opponent	W-L	Score	Att.	Stadium/Remarks
Sept. 12 Sept. 19	Houston Pittsburgh — 57-DAY P	- C.	20-26*	53,973	Riverfront Three Rivers/"OT
Nov. 28 Dec. 5	@Philadelphia L.A. Raiders @Battimore Cleveland @San Diego Seattle	W W W L W	18-14 31-17 20-17 23-10 34-50 24-10	65,172 53,330 23,598 54,305 51,296 55,330 26,522	Riverfront
Jan 9	FII New York Jets -				Riverfront
19	983	Rei Hea	cord: 7- d Coach:		f in AFC Central)
Date	Opponent	W-L	Score	Att.	Stadium/Remarks
Sept 11 Sept 15 Sept 25 Oct 2	@Tampa Bay Baitimore Pittsburgh @Denver	L W L L	6-10 7-17 23-17 31-34 14-24 17-24	46,839 79,700 56,023 48,104 56,086 74,305	Riverfront Cleveland/Thu: night Tampa Riverfront Riverfront/Mon: night Mile High
Oct. 23	Cleveland	W	28-21	50.047	Riverfront

		34	6-302		Total home att.: 397 484
Dec. 17	@Minnesota				Metrodome/Sat allemoon
	Detroit				
					Three Rivers
					Orange Bowl/Mon night
	Houston				
Nov. 13	@Kansas City	L	15-20		Arrowhead
Nov. 6	@Houston	W	. 55-14	39,706	Astrodome
	Green Bay				
	Cleveland				
	MALDERVER				

(All-Time Results -

(h'tnoo



)ate	Opponent	W-L	Score	Att.	Stadium/Remarks
xt 2	@Denver		_ 17-20 _		Mile High
0	Kansas City		22-27	47,111	Riverfront
. 16	Will New York Jets	L	23-43	64,193	Giants
23	L.A. Rams	n La	14-24	45,406	Riverfront
1	@Pittsburgh	L	17-38	57.098	Three Rivers/Mon Iright
7	Houston	W		43,637	Riverfront
14	@New England			48,154	Sullivan
21	Cleveland	W .	12-9	50,667	Rivertront
28	@Houston	W	31-13	34,010	Astrodome
.4	@San Francisco	L	17-23	58,324	Candlestick
. t1	Pittsburgh	W	. 22-20	52,497	Riverfront
v 18	Seattle				Riverfront
1.25	Atlanta				Riverfront
2	@Cleveland	W	20-17*		Cleveland/*OT
9	@New Orleans				Superdome
16	Bullalo	W	52-21		Riverfront
			39-339		Total home att.: 390.047

1985 Record: 7-9-0 (2nd in AFC Central) Head Coach: Sam Wyche

Date	Opponent	W·L	Score	Att.	Stadium/Remarks
Sept. 8	Seattle	L	24-28	51.625	Riverfront
Sept. 15	@St. Louis	_ L_	27-41	46.321	Busch
Sept. 22	San Diego	1	41-44		Rivertront
Sept. 30					Three Rivers/Mon. night
Oct 6					
Oct. 13	New York Glants				Riverfront
Oct. 20	@Houston				Astrodomé
Oct. 27	Pittsburgh	W	26-21		Riverfront
				25,640	
Nov. 10	Cleveland				
					Las Angeles Collseum
	@Cleveland				Cleveland
Dec. 1	Houston	Ŵ	45-27	46:140	Riverfront
Dec. 8	Dallas	W	50-24	56.936	Rivertront
Déc. 15	@Washington	Ĺ.	24-27		
Dec 22	@New England	L -	.23-34	57.953	Sullivan
		4	41-437		Total home att.: 424,582

- 200 -

1988

1986 Record: 10-6-0 (2nd in AFC Central) Head Coach: Sam Wyche

Date	Opponent	W-L	Score	Att.	Stadium/Remarks
Sept. 7	@Kansas City	L		43,430	Arrowhead
Sept. 14	Buttalo	W		52.714	Riverfront/*OT
Sept. 18		W	_ 30-13 _	78,779	Cleveland/Thu. night
Sept. 28	Chicago				
Oct. 5	@Green Bay	W	34-28	51,230	Milwaukee County
	Pittsburgh				
	Houston				
	@Pittsburgh				
	@Detroit				
	@Houston				
	Seattle				
	Minnesota				
	@Denver				
	@New England				
	Cleveland				
	New York Jels				
www.m.r					Total home att.: 433,081

1987 Record: 4-11-0 (4th in AFC Central) Head Coach: Sam Wyche

Date	Opponent	W-L	Score	Att.	Stadium/Remarks
Sept 13	CIndianapolis	W	.23-21	59.387	Hoosier Dome
Sept 20	San Francisco	- L	26-27		Riverfront
Sept 27	@L.A. Rams#				#Game cancelled/players strike
Oct. 4	San Diego	- L -	9-10**	18.074	Riverfront/**Strike replacement game.
Oct. 11	@Seattle	W	17-10**	31,739	Kingdome/**Strike replacement game
	Cleveland			40,179	Riverfront/**5trike replacement game
Oct. 25	@Pittsburgh	L		53,692	Three Rivers
Vov. 1	Houston	L	29-31	52,700	Riverfront
B vol				53,840	Rivertront
Nov. 15	@Atlanta				Atlanta-Fulton County
Nov. 22	Pittsburgh	_L_		59,910	Rivertront
Nov. 29	@New York Jets	- L.			Giants
Dec. 6			30-27*		Riverfront/"OT
Dec. 13	@Cleveland	. L .	24-38	77.331	Cleveland
Dec. 20	New Orleans				Riverfront
	@Houston				Astrodome
and bri			85-370		Total home att.: 376.249

Record: 12-4-0 (1st in AFC Central) Head Coach: Sam Wyche

Date	Opponent	W-L	Score	Att.	Stadium/Remarks
Sept 4	Phoenix	W	21-14	50,404	Riverfront
Sept 11	@Philadelphia	W	28-24	66,459	Veterans
Sept. 18	@Pittsburgh	W	17-12	56,647	Three Rivers
Sept. 25	Cleveland	W	24-17	54,943	Rivertront
Oct. 2	@L.A. Raiders	W	45-21	42,594	Los Angelés Coliseum
	New York Jets				
Oct. 16	@New England .		21-27	59,969	Foxboro
Oct. 23	Houston	W	44-21		Riverfront
Oct. 30	@Cleveland	- 1	16-23	79,147	Cleveland
MAN 6	Pillehunh	10/	12-7	56 403	Rivertrant
Nov 13	@Kansas City @Dallas	_ L .	28-31	34,614	Arrowhead
Nov. 20	@Dallas	W	_ 38-24	37,865	Texas
Nov. 27	Buttalo		35-21	58,672	Riverfront
Dec. 4	San Diedo	. W .	27=10	- 50.866	HIVERTONI
Dec. 11	42Houston	and the last		- 30.209	ASTODOME
Dec 17	Washington	W	48-329	52,157	Riverfront/Sat. attempon/*01 Total home att.: 441,586
			AFC DIVIS		
Dec. 31	Seattle	W	21-13	_ 58.560	Riverfront/Sat. alternoon
				AMPION	
Jan. 8	Buttalo	W	21-10	59.747	Rivertront
1.10					AMI, FLORIDA
Jan. 22	San Francisco		16-20		JOB HODDIE

PERFECTION AT HOME

The Bengals have gone undefeated at home in the regular season three times: 8-0 in the Super Bowl season of 1988, 7-0 in the '73 playoff season, and 4-0 in the strike-shortened '82 campaign. The 1996 Bengals were 6-2 at home, but were 5-0 in "The Jungle" after Bruce Coslet's Oct. 21 promotion to head coach.

201

(All-Time Results - cont'd)

Date	Opponent	W-L	Score	Att.	Stadium/Remarks
Sept. 10	@Chicago	1	14-17		Soldier
Sept. 17	Pittsburgh	W	41-10	53,885	Riverfront
Sept. 25	Cleveland	W		55,996	Riverfront/Mon. night
Oct. 1	@Kansas City	W		61,165	Arrowhead
Oct. 8	@Pittsburgh	W .		52,785	Three Rivers
Oct. 15	Miami		. 13-20		Riverfront
Oct. 22	Indianapolis		12-23	57,642	Rivertrant
Men E	Iampa Bay	- W -	30-23	57,225	Rivertront
Nov 13	WEA Halders	1	24.28	60,604	Astrodomo/Mon_night
Nov. 19	Detroit	ŵ	42-7	55 720	Riverfront
Nov. 26	@Bullalo	L.	7-24	80.074	Rich
Dec. 3	@Cleveland				Cleveland
Dec. 10	Seattle	L	17-24		Riverfront
Dec. 17	Houston	W	61-7	47,510	Riverfront
Dec. 25	@Minnesota	L.	21-29		Metrodome/Mon. night
		4	04-285		Soldier Rivertront Rivertront/Mon. night Arrowhead Three Rivers Riverfront Riverfront Los Angeles Coliseum Astrodome/Mon. night Riverfront Rive
1	990	Rea	cord: 9-	7-0 (1s Sam Wych	t in AFC Central)
Date	Opponent	W-L	Score	Att.	Stadium/Remarks
Sept. 9	New York Jets	W	25-20	56,467	Riverfront
Sept 16	@San Diego	W	21-16	48,098	SD Jack Murphy
Sept 23	New England	W	41-7	56.470	Riverfront
Oct. 1	@Seattle	L	. 16-31	60,135	Kingdome/Mon right
Oct 7	@L.A. Rams		. 34-31*	62,619	Anaheim/*OT
Oct. 14	ReHouston	L	. 17-48	_ 53,501	Astrodome
Oct. 22	ADCleveland		. 34-13	78,567	Cleveland/Mon. night
JCI. 28	Man Onlesson		17-38	53,214	Atlanta-Fulton County
Nov. 4	Ditchurch	IN L	07.9	00,007	Hivenront
Nov 25	Indianapolie	- W - 1	20.24	60.051	Riventost
Dec. 2	@Piltshutnh	W	16-12	58 200	Three Rivers
Dec. 9	San Francisco	1	17-20*	60.084	Riverfront/*OT
Dec. 16	@L.A. Raiders	L	7-24	54.132	os Angeles Coliseum
Dec. 23	Houston	W	40-20	60.044	Rivertront
Dec. 30	Cleveland	- W -	21-14	60.041	Riverfront
(B)	yê Nov. 11)	3	60-352		Stadium/Remarks Riverfront SD Jack Murchy Riverfront Kingdome/Mon right Anaheim/*0T Cleveland/Mon. night Atlanta-Futton County Riverfront River
		in F	41-14	CARD PI 60.012	AYOFF
	Houston			00/016	The state of the s
lan. 6	Houston	1.11			AVOEE
Jan. 6		1.11		10NAL PI 92.045	AYOFF Los Angeles Coliseum
Jan. 6		L ⁴	FC DIVIS	92.045	Los Angeles Coliseum
lan. 6	©LA Raiders .	Rec	FC DIVIS	92,045 13-0 (4) Sam Worthe	Los Angeles Coliseum
lan: 6 lan: 13	ØLA Raiders	Rec Head	FC DIVIS 10-20 ord: 3- Coach: 5 Score	92.045 13-0 (4) Sam Wyche Att.	Los Angeles Coliseum In in AFC Central)
Jan. 6 Jan. 13 1 Q Date Sept. 1	OLA Raiders .	Rec Head W-L	FC DIVIS 10-20 cord: 3- Coach: 5 Score	92.045 13-0 (4) Sam Wyche Att. 72.855	Los Angeles Coliseum th in AFC Central) Stadium/Remarks
Jan: 6 Jan: 13 1 0 Date Sept: 1	OLA Raiders .	Rec Head W-L	FC DIVIS 10-20 cord: 3- Coach: 5 Score	92.045 13-0 (4) Sam Wyche Att. 72.855	Los Angeles Coliseum th in AFC Central) Stadium/Remarks
Jan: 6 Jan: 13 1 0 Date Sept: 1	OLA Raiders .	Rec Head W-L	FC DIVIS 10-20 cord: 3- Coach: 5 Score	92.045 13-0 (4) Sam Wyche Att. 72.855	Los Angeles Coliseum th in AFC Central) Stadium/Remarks
Jan. 6 Jan. 13 1 Date Sept. 1 Sept. 8 Sept. 15 Sept. 15	WLA Raiders 9991 Opponent WDenver Houston Cleveland	Head W-L	FC DIVIS 10-20 cord: 3- i Coach: 5 Score 14-45 7-30 13-14	92,045 13-0 (4) Sam Wyche Att. 72,855 56,463 78,269	Los Angeles Coliseum th in AFC Central) stadium/Remarks Mile High River(ton/Sun. nigh) Cleveland
Jan 6 Jan 13 1 0 Date Sept 1 Sept 8 Sept 15	WLA Raiders 9991 Opponent WDenver Houston Cleveland	Head W-L	FC DIVIS 10-20 cord: 3- i Coach: 5 Score 14-45 7-30 13-14	92,045 13-0 (4) Sam Wyche Att. 72,855 56,463 78,269	Los Angeles Coliseum th in AFC Central) stadium/Remarks Mile High River(ton/Sun. nigh) Cleveland
Jan 6 Jan 13 1 0 Date Sept 1 Sept 8 Sept 15	WLA Raiders 9991 Opponent WDenver Houston Cleveland	Head W-L	FC DIVIS 10-20 cord: 3- i Coach: 5 Score 14-45 7-30 13-14	92,045 13-0 (4) Sam Wyche Att. 72,855 56,463 78,269	Los Angeles Coliseum th in AFC Central) stadium/Remarks Mile High River(ton/Sun. nigh) Cleveland
Jan 6 Jan 13 1 0 Date Sept 1 Sept 8 Sept 15	WLA Raiders 9991 Opponent WDenver Houston Cleveland	Head W-L	FC DIVIS 10-20 cord: 3- i Coach: 5 Score 14-45 7-30 13-14	92,045 13-0 (4) Sam Wyche Att. 72,855 56,463 78,269	Los Angeles Coliseum th in AFC Central) stadium/Remarks Mile High River(ton/Sun. nigh) Cleveland
Jan 6 Jan 13 1 0 Date Sept 1 Sept 8 Sept 15	WLA Raiders 9991 Opponent WDenver Houston Cleveland	Head W-L	FC DIVIS 10-20 cord: 3- i Coach: 5 Score 14-45 7-30 13-14	92,045 13-0 (4) Sam Wyche Att. 72,855 56,463 78,269	Los Angeles Coliseum th in AFC Central) stadium/Remarks Mile High River(ton/Sun. nigh) Cleveland
Jan 6 Jan 13 1 0 Date Sept 1 Sept 8 Sept 15	WLA Raiders 9991 Opponent WDenver Houston Cleveland	Head W-L	FC DIVIS 10-20 cord: 3- i Coach: 5 Score 14-45 7-30 13-14	92,045 13-0 (4) Sam Wyche Att. 72,855 56,463 78,269	Los Angeles Coliseum th in AFC Central) stadium/Remarks Mile High River(ton/Sun. nigh) Cleveland
Jan 6 Jan 13 1 0 Date Sept 1 Sept 8 Sept 15	WLA Raiders 9991 Opponent WDenver Houston Cleveland	Head W-L	FC DIVIS 10-20 cord: 3- i Coach: 5 Score 14-45 7-30 13-14	92,045 13-0 (4) Sam Wyche Att. 72,855 56,463 78,269	Los Angeles Coliseum th in AFC Central) stadium/Remarks Mile High River(ton/Sun. nigh) Cleveland
Jan. 6 Jan. 13 Date Sept. 1 Sept. 1 Sept. 8 Sept. 15 Sept. 15 Sept. 15 Oct. 27 Oct. 21 Oct. 27 Oct. 27 Nov. 3 Nov. 10 Nov. 17	WLA Raiders. D991 Opponent Washington Seattle @Dallas @Butato. @Houston Cleveland Whouston Cleveland @Houston @Houston	W-L L W-L L L L L L L L L L L L L L L L	FC DIVIS 10-20 FORM: 3- 10-20 10-	92.045 13-0 (4) Sam Wyche Att. 72.855 56.463 78.269 52.038 60.010 63.275 80.131 58.634 55.073 65.503 63.189	Los Angeles Coliseum th in AFC Central) Stadium/Remarks Mile High Rivertront/Sun. night Cleveland Rivertront Rivertront Rivertront Rivertront Rivertront Rivertront Rivertront Rivertront Rivertront Rivertront Rivertront Rivertront Rivertront Rivertront Rivertront Rivertront Rivertront Rivertront
Jan. 6 Jan. 13 Date Sept. 1 Sept. 1 Sept. 8 Sept. 15 Sept. 15 Sept. 15 Oct. 27 Oct. 21 Oct. 27 Oct. 27 Nov. 3 Nov. 10 Nov. 17	WLA Raiders. D991 Opponent Washington Seattle @Dallas @Butato. @Houston Cleveland Whouston Cleveland @Houston @Houston	W-L L W-L L L L L L L L L L L L L L L L	FC DIVIS 10-20 FORM: 3- 10-20 10-	92.045 13-0 (4) Sam Wyche Att. 72.855 56.463 78.269 52.038 60.010 63.275 80.131 58.634 55.073 65.503 63.189	Los Angeles Coliseum th in AFC Central) Stadium/Remarks Mile High Rivertront/Sun. night Cleveland Rivertront Rivertront Rivertront Rivertront Rivertront Rivertront Rivertront Rivertront Rivertront Rivertront Rivertront Rivertront Rivertront Rivertront Rivertront Rivertront Rivertront Rivertront
Jan. 6 Jan. 13 1 Sept. 1 Sept. 1 Sept. 15 Sept. 15 Sept. 15 Sept. 22 Det. 6 Det. 13 Det. 21 Det. 27 Det. 27 Nov. 3 Nov. 10 Nov. 17	WLA Raiders. D991 Opponent Washington Seattle @Dallas @Butato. @Houston Cleveland Whouston Cleveland @Houston @Houston	W-L L W-L L L L L L L L L L L L L L L L	FC DIVIS 10-20 FORM: 3- 10-20 10-	92.045 13-0 (4) Sam Wyche Att. 72.855 56.463 78.269 52.038 60.010 63.275 80.131 58.634 55.073 65.503 63.189	Los Angeles Coliseum th in AFC Central) Stadium/Remarks Mile High Rivertront/Sun. night Cleveland Rivertront Rivertront Rivertront Rivertront Rivertront Rivertront Rivertront Rivertront Rivertront Rivertront Rivertront Rivertront Rivertront Rivertront Rivertront Rivertront Rivertront Rivertront
Jan. 6 Jan. 13 Date Sept. 1 Sept. 1 Sept. 8 Sept. 15 Sept. 15 Sept. 15 Oct. 27 Oct. 21 Oct. 27 Oct. 27 Nov. 3 Nov. 10 Nov. 17	WLA Raiders. D991 Opponent Washington Seattle @Dallas @Butato. @Houston Cleveland Whouston Cleveland @Houston @Houston	W-L L W-L L L L L L L L L L L L L L L L	FC DIVIS 10-20 FORM: 3- 10-20 10-	92.045 13-0 (4) Sam Wyche Att. 72.855 56.463 78.269 52.038 60.010 63.275 80.131 58.634 55.073 65.503 63.189	Los Angeles Coliseum th in AFC Central) Stadium/Remarks Mile High Rivertront/Sun. night Cleveland Rivertront Rivertront Rivertront Rivertront Rivertront Rivertront Rivertront Rivertront Rivertront Rivertront Rivertront Rivertront Rivertront Rivertront Rivertront Rivertront Rivertront
Jan. 6 Jan. 13 1 Sept. 1 Sept. 1 Sept. 15 Sept. 15 Sept. 15 Sept. 22 Det. 6 Det. 13 Det. 21 Det. 27 Det. 27 Nov. 3 Nov. 10 Nov. 17	WLA Raiders. D991 Opponent Washington Seattle @Dallas @Butato. @Houston Cleveland Whouston Cleveland @Houston @Houston	W-L L W-L L L L L L L L L L L L L L L L	FC DIVIS 10-20 FORM: 3- 10-20 10-	92.045 13-0 (4) Sam Wyche Att. 72.855 56.463 78.269 52.038 60.010 63.275 80.131 58.634 55.073 65.503 63.189	Los Angeles Coliseum th in AFC Central) stadium/Remarks Mile High River(ton/Sun. nigh) Cleveland

LONG DISTANCE LEADERS

Chris Bahr and Doug Pellrey are the only Bengals to kick two field goals of 50 or more yards in the same game.

Bahr booted field goals of 55 and 52 yards vs. Houston on September 23, 1979. Pelfrey connected from 53 and 50 yards at Houston on October 24, 1993.

202 -

1992 Record: 5-11-0 (4th in AFC Central) Head Coach: Dave Shula

Date		W-L	Score	Att.	Stadium/Remarks	
Sept. 6	@Seattle	W	_21-3	.57,350	Kingdome	
Sept. 13	L.A. Raiders	W	24-21*	54,240	Rivertront/*OT	
Sept. 20	@Green Bay		23-24	51,212	Lambeau	
sept. 27	Minnesota	i de su	7-42	53,847	Riverfront	
Dct 11	OPittsburgh	- A	0.20	04,204	Riverfront Three Rivers/Mon. night	
	@Houston				Astrodome	
Vov. 1	Cleveland	W	30-10	54 765	Riverfront	
B.vov	Cleveland @Chicago @New York Jets	W			Soldier/*0T	
Vav. 15	@New York Jets	L	14-17	60,196	Giants	
VOV: 22	Detroit		13-19	48.574	Riverfront	
Vov. 29	Pittsburgh @Cleveland	1.	9-21	54,253	Riverfront	
Dec. 6	@Cleveland	. 1.		68,368	Cleveland	
Dec. 13	San Diego		10-27	50,579	San Diego Jack Murphy	
Dec. 20	New England	. W .	20-10	45.355	Riverfront	
	Indianapolis	. L .	74-364	47,837	Riverfront Total home att.: 413.125	
1 (e Oct. 4)				th in AFC Central)	
13	190	Hea	d Coach: I	Dave Shula		
Date				Att.	Stadium/Remarks	_
Sept. 5	@Cleveland	1	14-27	75,508	Cleveland	
Sept. 12	Indianapolis @Pittsburgh	1	7 94	DU,299	Biverfront Three Rivers	
Sept. 19 Sept. 26	Seattle	1	10-10	45 880	Riverfront	
Oct. 10	@Kansas City	1	15-17	75 394	Arrowhead	
Oct. 17	Cleveland	Ĩ.	17-28	55.647	Rivertrant	
Jct. 24	Cleveland	. L .	12-28		Astrodome	
Nov 7	Pittsburgh		16-24	51,202	Riverfront	
Nov. 14	Houston	1	2.28	42 347	Riverfront	
Nov. 21	@New York Jets L.A. Raiders	L	12-17		Giants	
Nov. 28	L.A. Raiders	W	16-10	- 43,272	Riverfrant	
Dec. 5	WSan Francisco	1	8-21	00,039	Gandlestick	
Dec. 12	WWWEW England	L.	15.0	29,794	Foxbora	
	L.A. DdUIS	YV .	15-9		Rivertront	
Dec. 19	Atlanta	W	21-17	27 014	Rivertrool	
Dec. 19 Dec. 26 Jan 2	Atlanta	. W	21-17 13-20	27,014	Rivertront	
Dec. 19 Dec. 26 Jan. 2 (By	@San Francisco @New England L.A. Rams Atlanta @New Orleans es Oct. 3 & Oct. 31				Superdome Total home att.: 353.273	1
19	994	Re Hea	cord: 3- d Coach:	13-0 (3 Dave Shula	Superdome Total home att.: 353,273 rd in AFC Central)	[
19	994 Opponent	Re Hea	cord: 3- d Coach: Score	13-0 (3 Dave Shula Att.	Superdome Total home att.: 353.273 rd in AFC Central) Stadium/Remarks	
1 C Date Sept. 4	0pponent Cleveland	Re Hea W-L	cord: 3- d Coach: Score 20-28	13-0 (3 Dave Shula Att. 52,778	Superdome Total home att.: 353,273 and in AFC Central) Stadium/Remarks Rivertront	_
Date Sept. 4 Sept. 11	0994 Opponent Cleveland @San Diego	Re Hea W-L	cord: 3- d Coach: Score 20-28 10-27	13-0 (3 Dave Shula Att. 52,778 53,217	Superdome Total home att.: 353,273 and in AFC Central) Stadium/Remarks Rivertront San Diego Jack Murphy	-
Date Sept. 4 Sept. 18	994 Opponent Cleveland @San Diego New England	Re Hea	cord: 3- d Coach: Score 20-28 10-27 28-31	13-0 (3 Dave Shula Att. 52,778 53,217 46,640	Superdome Total home att.: 353,273 and in AFC Central) a Stadium/Remarks Rivertront San Diego Jack Murphy Rivertront	_
Date Sept. 4 Sept. 18	994 Opponent Cleveland @San Diego New England	Re Hea	cord: 3- d Coach: Score 20-28 10-27 28-31	13-0 (3 Dave Shula Att. 52,778 53,217 46,640	Superdome Total home att.: 353,273 rd in AFC Central) stadium/Remarks Rivertront San Diego Jack Murphy Rivertront Astrodome	-
Date Sept. 4 Sept. 11 Sept. 18 Sept. 25 Oct. 2	0994 opponent Cleveland @San Diego New England @Houston Miami	Re Hea	cord: 3- d Coach: 20-28 10-27 28-31 13-20 7-23	13-0 (3 Dave Shula Att. 52,778 53,217 46,640 44,253 55,056	Superdome Total home att.: 353,273 rd in AFC Central) Stadium/Remarks Rivertront San Diego Jack Murphy Rivertront Astrodome Rivertront/Sun. night	- [
1 Date Sept. 4 Sept. 11 Sept. 18 Sept. 25 Oct. 2 Oct. 16	994 Opponent Cleveland @San Diego 	Re Hea	Cord: 3- d Coach: 20-28 10-27 28-31 13-20 7-23 10-14 13-37	13-0 (3 Dave Shula 52,778 53,217 46,640 44,253 55,056 55,353 77,588	Superdome Total home att.: 353.273 rd in AFC Central) s Stadium/Remarks Rivertront San Diego Jack Murphy Rivertront Astrodome Rivertront/Sun: night Three Rivers	_
Date Sept. 4 Sept. 18 Sept. 25 Oct. 2 Oct. 16 Oct. 23	9994 opponent Cleveland @San Diego New England @Houston Miami @Cleveland @Ditsburgh @Cleveland	Re Hea	Cord: 3- d Coach: 20-28 10-27 28-31 13-20 .7-23 .10-14 	13-0 (3 Dave Shula Att. 52,778 53,217 46,640 44,253 55,056 55,353 77,588 57,096	Superdome Total home att.: 353,273 rd in AFC Central) s Stadium/Remarks Rivertront San Dirgo Jack Murphy Rivertront Astrodome Rivertront/Sun. night Three Rivers Cleveland	_
Date Sept. 4 Sept. 11 Sept. 18 Sept. 25 Oct. 2 Oct. 16 Oct. 23 Oct. 30	9994 opponent Cleveland @San Diego New England @Houston Miami @Cleveland @Ditsburgh @Cleveland	Re Hea	Cord: 3- d Coach: 20-28 10-27 28-31 13-20 .7-23 .10-14 	13-0 (3 Dave Shula Att. 52,778 53,217 46,640 44,253 55,056 55,353 77,588 57,096	Superdome Total home att.: 353.273 rd in AFC Central) s Stadium/Remarks Rivertront San Diego Jack Murphy Rivertront Astrodome Rivertront/Sun: night Three Rivers	_
Date Sept. 4 Sept. 11 Sept. 18 Sept. 25 Oct. 2 Oct. 16 Oct. 23 Oct. 30 Nov. 6	9994 Opponent Cleveland @San Diego New England @Houston Miami @Pittsburgh @Cleveland Dallas @Seattle Houston	Rea Hea	Cord: 3- d Coach: 20-28 10-27 28-31 13-20 7-23 10-14 13-37 20-23 20-23 20-27 20-23 20-17" 34-31	13-0 (3 Dave Shula Att. 52,778 53,217 46,640 44,253 55,056 55,353 57,096 57,096 57,096 54,908	Superdome Total home att.: 353,273 rd in AFC Central) s Stadium/Remarks Rivertront San Dirgo Jack Murphy Rivertront Astrodome Rivertront/Sun. night Three Rivers Cleveland Rivertront Kingdome/*OT Rivertront	_
1 Sept. 4 Sept. 11 Sept. 18 Sept. 25 Oct. 2 Oct. 16 Oct. 23 Oct. 30 Nov. 6 Nov. 13 Nov. 20	9994 Opponent Cleveland @San Dego New England @Houston Miami @Pittsburgh @Cleveland Dallas @Seattle Houston Houston	Re Hea	cord: 3- d Coach: 20-28 10-27 28-31 13-20 7-23 10-14 13-37 20-23 20-17* 34-31 13-17	13-0 (3 Dave Shula Att. 52,778 53,217 46,640 44,253 55,056 55,353 57,096 46,630 54,908 55,565	Superdome Total home att.: 353,273 rd in AFC Central) a Stadium/Remarks Rivertront San Diego Jack Murphy Rivertront Astrodome Rivertront Rivertront Cleveland Rivertront Kingdome/*OT Rivertront Rivertront Rivertront Rivertront	_
Date Sept. 4 Sept. 11 Sept. 18 Sept. 25 Oct. 2 Oct. 20 Oct. 30 Nov. 6 Nov. 13 Nov. 20 Nov. 27	9994 opponent Cleveland 3San Diego New England @Houston Miami @Pittsburgh @Cleveland Dallas @Seartle Houston Indianapolis @Denver	Re Hea W-L	cord: 3- d Coach: 20-28 10-27 28-31 13-20 7-23 10-14 13-37 20-23 .20-17* 34-31 13-17 13-15	13-0 (3) Dave Shula 52,778 53,217 46,640 44,253 55,056 55,353 57,058 	Superdome Total home att.: 353,273 rd in AFC Central) a Stadium/Remarks Rivertront San Diego Jack Murphy Rivertront Astrodome Rivertront/Sun: night Three Rivers Cleveland Rivertront Rivertront Rivertront Rivertront Rivertront Rivertront Rivertront Rivertront Rivertront Rivertront Rivertront Rivertront Rivertront Rivertront Rivertront Rivertront Rivertront Rivertront	_
1 Sept. 4 Sept. 11 Sept. 18 Sept. 25 Oct. 25 Oct. 22 Oct. 16 Oct. 23 Oct. 10 Nov. 6 Nov. 6 Nov. 20 Nov. 27 Dec. 4	9994 opponent Cleveland 3San Diego New England @Houston Miami @Pittsburgh @Cleveland Dallas @Seartle Houston Indianapolis @Denver	Re Hea W-L	cord: 3- d Coach: 20-28 10-27 28-31 13-20 7-23 10-14 13-37 20-23 .20-17* 34-31 13-17 13-15	13-0 (3) Dave Shula 52,778 53,217 46,640 44,253 55,056 55,353 57,058 	Superdome Total home att.: 353,273 rd in AFC Central) s Stadium/Remarks Rivertront San Dingo Jack Murphy Rivertront Astrotiome Rivertront Astrotiome Rivertront Cleveland Rivertront Kingdome/*OT Rivertront Rivertront Rivertront Rivertront Rivertront Rivertront Rivertront Rivertront Rivertront Rivertront Rivertront Rivertront	_
1 Sept. 4 Sept. 11 Sept. 18 Sept. 25 Oct. 26 Oct. 23 Oct. 30 Nov. 6 Nov. 13 Nov. 20 Nov. 27 Dec. 4 Dec. 11	9994 opponent Cleveland San Diego New Ergland @Houston Miami @Pittsburgh @Cleveland Dallas @Seattle Houston Indianapolis @Denver Pittsburgh @Mew York Giant	Re Hea W-L L L L L L L L L L L L L L L L L L L	cord: 3- d Coach: 20-28 10-27 28-31 13-20 7-23 10-14 13-37 .20-23 .20-17 34-31 13-17 13-15 13-38 .20-27 .20-23 .20-17 .34-31 .13-17 .13-15 .15-38 .20-27	13-0 (3 Dave Shula 52,778 53,217 46,640 44,253 55,056 55,353 55,558 57,096 46,630 55,568 55,568 55,568 55,568 55,568	Superdome Total home att.: 353,273 rd in AFC Central) a Stadium/Remarks Rivertront San Diego Jack Murphy Rivertront Astrodome Rivertront Stretent/Sun: night Three Rivers Cleveland Rivertront Rivertront Rivertront Rivertront Rivertront Rivertront Rivertront Rivertront Rivertront Rivertront Rivertront Rivertront Rivertront Rivertront Rivertront Rivertront Rivertront Rivertront Rivertront	_
Date Sept. 4 Sept. 11 Sept. 18 Sept. 25 Oct. 2 Oct. 2 Oct. 2 Oct. 2 Oct. 20 Oct. 20 Oc	9994 opponent Cleveland San Diego New Ergland @Houston Miami @Pittsburgh @Cleveland Dallas @Seattle Houston Indianapolis @Denver Pittsburgh @Mew York Giant	Re Hea W-L L L L L L L L L L L L L L L L L L L	cord: 3- d Coach: 20-28 10-27 28-31 13-20 7-23 10-14 13-37 .20-23 .20-17 34-31 13-17 13-15 13-38 .20-27 .20-23 .20-17 .34-31 .13-17 .13-15 .15-38 .20-27	13-0 (3 Dave Shula 52,778 53,217 46,640 44,253 55,056 55,353 55,558 57,096 46,630 55,568 55,568 55,568 55,568 55,568	Superdome Total home att.: 353,273 rd in AFC Central) a Stadium/Remarks Rivertront San Diego Jack Murphy Rivertront Astrodome Rivertront Stretent/Sun: night Three Rivers Cleveland Rivertront Rivertront Rivertront Rivertront Rivertront Rivertront Rivertront Rivertront Rivertront Rivertront Rivertront Rivertront Rivertront Rivertront Rivertront Rivertront Rivertront Rivertront Rivertront	_
Date Sept. 4 Sept. 11 Sept. 12 Sept. 12 Sept. 13 Sept. 12 Oct. 22 Oct. 22 Oct. 26 Oct. 23 Oct. 30 Nov. 6 Nov. 13 Nov. 27 Dec. 4 Dec. 11 Dec. 11 Dec. 24	9994 Opponent Cleveland @San Diego New Ergland @Houston Miami @Pittsburgh @Cleveland Dallas @Seattle Houston Indianapolis @Derver Pittsburgh @New York Giant @Arizona Philadelphia	Re Hea	Cord: 3- d Coach; 20-28 10-27 28-31 13-20 7-23 10-14 13-37 20-23 20-17 34-31 13-17 13-15 15-38 20-27 7-28 33-30	13-0 (3 Dave Shula 52,778 53,217 46,640 44,253 55,056 55,353 55,558 57,096 46,630 55,568 55,568 55,568 55,568 55,568	Superdome Total home att.: 353.273 rd in AFC Central) a Stadium/Remarks Rivertront San Diego Jack Murphy Rivertront Astrotome Rivertront/Sun. night Three Riverts Cleveland Rivertront Rivertront Rivertront Rivertront Rivertront Rivertront Rivertront Rivertront Sun Devil Rivertront Sun Devil Rivertront/Sat. afternoon	
Date Sept. 4 Sept. 11 Sept. 12 Sept. 12 Sept. 13 Sept. 12 Oct. 22 Oct. 22 Oct. 26 Oct. 23 Oct. 30 Nov. 6 Nov. 13 Nov. 27 Dec. 4 Dec. 11 Dec. 11 Dec. 24	9994 opponent Cleveland San Diego New Ergland @Houston Miami @Pittsburgh @Cleveland Dallas @Seattle Houston Indianapolis @Denver Pittsburgh @Mew York Giant	Re Hea W-L L L L L L L W W U L L S L W W Re	Cord: 3- d Coach: Score 20-28 10-27 28-31 13-20 7-23 10-14 13-37 20-23 .20-17* .34-31 13-17 13-15 15-38 20-27 7-28 .33-30 276-406 cord: 7-	13-0 (3 Dave Shula Att. 52,778 53,217 46,640 44,253 55,056 55,353 77,588 57,096 46,630 55,566 55,566 59,714 53,401 67,530 59,714 53,3401 67,530 59,714 53,3401 67,530 59,714 53,2401 67,530 50,110 51,100 50,100 50,	Superdome Total home att.: 353.273 rd in AFC Central) a Stadium/Remarks Rivertront San Diego Jack Murphy Rivertront Astrodome Rivertront/Sun. night Three Rivers Cleveland Rivertront Rivertront Rivertront Rivertront Rivertront Rivertront Rivertront Giants Sun Devil Rivertront/Sat. alternoon Total home att.: 415,368 d in AFC Central)	_
Date Sept. 4 Sept. 11 Sept. 12 Sept. 12 Sept. 13 Sept. 12 Oct. 22 Oct. 22 Oct. 26 Oct. 23 Oct. 30 Nov. 6 Nov. 13 Nov. 27 Dec. 4 Dec. 11 Dec. 11 Dec. 24	9994 Opponent Cleveland San Diego New England Miami Phitsburgh Cleveland Dallas Seattle Houston Indianapolis Oenver Phitsburgh Mew York Giant Phitspurgh Phitspurgh Phitspurgh Phitspurgh Phitspurgh Dallas Opponent	Re Hea W-L L L L L L L L L L L L L L	Cord: 3- d Coach: Score 20-28 10-27 28-31 13-20 7-23 10-14 13-37 20-23 20-23 20-27 34-31 13-17 13-15 15-38 20-27 7-28 33-30 276-406 Coach: 7- d Coach: Score	13-0 (3 Dave Shula Att. 52,778 53,217 46,640 44,253 55,056 55,353 77,588 57,096 46,630 55,566 55,566 59,714 53,401 67,530 59,714 53,3401 67,530 59,714 53,3401 67,530 59,714 53,2401 67,530 50,110 51,100 50,100 50,	Superdome Total home att.: 353.273 rd in AFC Central) a Stadium/Remarks Rivertront San Diego Jack Murphy Rivertront Astrodome Rivertront/Sun. night Three Rivers Cleveland Rivertront Rivertront Rivertront Rivertront Rivertront Rivertront Rivertront Giants Sun Devil Rivertront/Sat. alternoon Total home att.: 415,368 d in AFC Central)	
1 Control Co	9994 opponent Cleveland @San Diego New England @Houston Miami @Pittsburgh @Cleveland Dallas @Seattle Houston Indianapolis @Denver Pittsburgh @New York Giant @Arizona Philadelphia re Oct. 9) 9955 Opponent	Re Hea W-L L L L L L L L L L L L L L L L L L L	Cord: 3- d Coach: Score 20-28 10-27 28-31 13-20 7-23 10-14 13-37 20-23 20-17 34-31 13-17 34-31 13-15 15-38 20-27 7-28 33-30 276-406 coord: 7- coord: 7- coord: 24-21	13-0 (3 Dave Shulz Att. 52,778 53,217 46,640 44,253 55,056 55,353 77,588 57,096 46,630 55,5566 55,566 55,566 55,566 55,401 67,530 50,110 39,923 -9-0 (2n Dave Shul	Superdome Total home att.: 353,273 rd in AFC Central) a Stadium/Remarks Rivertront San Diego Jack Murphy Rivertront Astrodome Rivertront/Sun. night Three Rivers Cleveland Rivertront Rivertront Rivertront Rivertront Rivertront Rivertront Giants Sun Devil Rivertront/Sat. afternoon Total home att.: 415,368 rd in AFC Central) a Stadium/Remarks	
Date Sept. 4 Sept. 4 Sept. 11 Sept. 18 Sept. 25 Oct. 2 Oct. 2 Oct. 2 Oct. 30 Oct. 30 Oct. 30 Oct. 30 Oct. 30 Oct. 30 Oct. 4 Oct. 10 Dec. 4 Dec. 4 Dec. 4 (B) Date Date Sept. 3	9994 opponent Cleveland @San Diego New England @Houston Miami @Pittsburgh @Cleveland Dallas @Seattle Houston Indianapolis @Denver Pittsburgh @New York Giant @Arizona Philadelphia re Oct. 9) 9955 Opponent	Re Hea W-L L L L L L L L L L L L L L L L L L L	Cord: 3- d Coach: Score 20-28 10-27 28-31 13-20 7-23 10-14 13-37 20-23 20-17 34-31 13-17 34-31 13-15 15-38 20-27 7-28 33-30 276-406 coord: 7- coord: 7- coord: 24-21	13-0 (3 Dave Shula Att. 52,778 53,217 46,640 44,253 55,056 55,353 77,588 57,096 44,253 55,566 69,714 55,566 55,566 69,714 53,401 67,530 50,110 50,110 50,212 49,902 -9-0 (2n Dave Shul Att.	Superdome Total home att.: 353,273 rd in AFC Central) a Stadium/Remarks Rivertront San Diego Jack Murphy Rivertront Astrodome Rivertront Sun Devil Rivertront/Sat. afternoon Total home att.: 415,368 rd in AFC Central) a. Stadium/Remarks RCA Dome/*0T	
1 (C) Date Sept. 4 Sept. 11 Sept. 18 Sept. 25 Dot. 2 Dot. 2 Dot	9994 opponent Cleveland @San Diego New England @Houston Miami @Pittsburgh @Cleveland Dallas @Seattle Houston Indianapolis @Denver Pittsburgh @New York Giant @Arizona Philadelphia re Oct. 9) 9955 Opponent	Re Hea W-L L L L L L L L L L L L L L L L L L L	Cord: 3- d Coach: Score 20-28 10-27 28-31 13-20 7-23 10-14 13-37 20-23 20-17 34-31 13-17 34-31 13-15 15-38 20-27 7-28 33-30 276-406 coord: 7- coord: 7- coord: 24-21	13-0 (3 Dave Shula Att. 52,778 53,217 46,640 44,253 55,056 55,353 77,588 57,096 44,253 55,566 69,714 53,401 55,566 69,714 53,401 53,923 -9-0 (2n Dave Shul Att. 42,445	Superdome Total home att.: 353,273 rd in AFC Central) a Stadium/Remarks Rivertront Astrodome Rivertront Astrodome Rivertront San Diego Jack Murphy Rivertront Astrodome Rivertront Rivertront Rivertront Rivertront Rivertront Rivertront Rivertront Sun Devil Rivertront San Devil Rivertront Statium/Remarks RCA Dome/*0T Rivertront	
Date Sept. 4 Sept. 11 Sept. 18 Sept. 25 Oct. 2 Oct. 2 Oct. 30 Oct. 30 Oct. 30 Oct. 30 Oct. 30 Oct. 30 Oct. 30 Oct. 42 Oct. 2 Oct. 2 Oct. 2 Oct. 2 Oct. 2 Oct. 2 Oct. 3 Dec. 4 (B) Dec. 4 (B) Dec. 4 (B) Dec. 4 Sept. 3 Sept. 10 Sept. 3	9994 opponent Cleveland San Diego New England Miami Phitsburgh Cleveland Dallas Seattle Houston Miami Cleveland Dallas Seattle Houston Misourgh Mew York Giant Phitsburgh Mew York Giant Phitspurgh Phitspurgh Denver Phitspurgh Mew York Giant Constant Phitspurgh Denver Phitspurgh Denver Phitspurgh Denver Phitspurgh Denver Phitspurgh Constant Denver Phitspurgh Denver Phitspurgh Constant Denver Phitspurgh Mew York Giant Constant Denver Phitspurgh Constant Denver Phitspurgh Mew York Giant Constant Denver Phitspurgh Constant Denver Phitspurgh Constant Denver Phitspurgh Constant Denver Phitspurgh Constant Denver Phitspurgh Constant Denver Phitspurgh Constant Denver Phitspurgh Constant Denver Phitspurgh Constant Denver Phitspurgh Constant Denver Phitspurgh Constant Denver Phitspurgh Constant Denver Phitspurgh Constant Denver Phitspurgh Constant Denver Phitspurgh Constant Denver Denver Phitspurgh Constant Denver	Re Hea W-L L L L L L L L L L L L L L L L L L L	Cord: 3- d Coach: Score 20-28 10-27 28-31 13-20 7-23 10-14 13-20 7-23 20-21 20-23 20-21 34-31 13-17 13-15 15-38 20-27 7-28 34-31 13-17 13-15 15-38 20-27 7-28 20-27 7-28 20-27 20-28 20-28 20-27 20-29 20-20	13-0 (3 Dave Shula Att. 52,778 53,217 46,640 44,253 55,056 55,353 77,588 57,096 44,253 55,566 69,714 53,401 53,401 57,530 50,110 39,923 -9-0 (2n Dave Shul Att. 42,445 48,318 39,492 46,332	Superdome Total home att.: 353,273 rd in AFC Central) Stadium/Remarks Rivertront San Diego Jack Murphy Rivertront Astrodome Rivertront/Sun night Three Rivers Cleveland Rivertront Rivertront Rivertront Rivertront Rivertront Rivertront Rivertront Sun Devil Rivertront Sun Devil Rivertront/Sat. afternoon Total home att.: 415,368 d in AFC Central) a Stadium/Remarks RCA Dome/*0T Rivertront Kingdome Rivertront	
Date Sept. 4 Sept. 4 Sept. 11 Sept. 18 Sept. 25 Oct. 2 Oct. 2 Oct. 2 Oct. 2 Oct. 2 Oct. 30 Nov. 6 Nov. 20 Nov. 43 Nov. 20 Nov. 20 Nov. 20 Nov. 20 Dec. 4 Dec. 11 Dec. 18 Dec. 24 (B) Date Sept. 3 Sept. 10 Sept. 17 Sept. 17 Sept. 17 Sept. 17 Sept. 17	9994 Opponent Cleveland @Asan Diego New England @Houston Miami @Pittsburgh @Cleveland Dallas @Seattle Houston Indianapolis @Denver Pittsburgh @New York Giant @Arizona Philadelphia re Oct. 9) 9995 Opponent @Indianapolis Daponent @Indianapolis Daponent @Indianapolis Daponent @Indianapolis Iacksonville @Seattle Houston Miami	Re Hea W-L L L L L L L L L L L L L L L L L L L	Cord: 3- d Coach: Score 20-28 10-27 28-31 13-20 7-23 10-14 13-37 20-27 20-17 34-31 13-17 13-17 13-15 38 20-27 7-28 33-30 276-406 Coach: Score 24-21 24-17 24-17 24-21 24-17 21-24 28-38 23-26	13-0 (3 Dave Shulz Att. 52,778 53,217 46,640 44,253 55,056 55,353 77,588 55,056 55,353 77,588 55,056 55,353 54,908 55,566 59,714 53,401 69,714 53,401 69,714 53,401 69,724 50,100 39,923 -9-0 (2n Dave Shul Att. 42,445 48,318 39,492 46,332 52,671	Superdome Total home att.: 353,273 rd in AFC Central) a Stadium/Remarks Rivertront San Diego Jack Murphy Rivertront Rivertront San: night Three Rivers Cleveland Rivertront Rivertront Rivertront Rivertront Rivertront Sun Devi Rivertront Giants Sun Devi Rivertront/Sat. afternoon Total home att.: 415,368 rd in AFC Central) a Stadium/Remarks RCA Dome/*0T Rivertront Kingdome Rivertront	
Date Sept. 4 Sept. 11 Sept. 25 Dot. 25 Dot. 25 Dot. 25 Dot. 25 Dot. 25 Dot. 26 Dot. 16 Dot. 16 Dot. 16 Dot. 16 Dot. 16 Dot. 16 Dot. 16 Dot. 16 Dot. 24 (B) Date Sept. 3 Sept. 3 Sept. 17 Sept. 24 Dot. 19 Dot.	9994 opponent Cleveland San Diego New England Miami Phitsburgh Cleveland Dallas Ceveland Dallas Ceveland Dallas Ceveland Dallas Ceveland Dallas Ceveland Dallas Ceveland Dallas Ceveland Dallas Ceveland Dallas Ceveland Dallas Ceveland Dallas Ceveland Dallas Ceveland Dallas Ceveland Dallas Ceveland Dallas Ceveland Dallas Conver Phitsburgh Ceveland Ceveland Dallas Conver Phitsburgh Ceveland	Re Hea U L L L L L L L L W W U L L W W W U L L W W C Hea	Cord: 3- d Coach: Score 20-28 10-27 28-31 13-20 7-23 10-14 13-37 20-23 20-23 20-17* 34-31 13-47 13-15 15-38 20-27 7-28 33-30 276-406 Coach: 7- 24-21* 24-22* 24-21* 24-22* 24-21* 24-22* 24-24* 24-22* 24-24*	13-0 (3 Dave Shula Att. 52,778 53,217 46,640 44,253 55,056 55,353 77,588 57,096 44,253 55,656 69,714 53,401 67,530 50,110 39,923 -9-0 (2n Dave Shul Att. 42,445 48,318 39,492 46,332 52,671 41,732	Superdome Total home att.: 353,273 ind in AFC Central) a Stadium/Remarks Rivertront San Diego Jack Murphy Rivertront Astrodome Rivertront Rivertront Rivertront Rivertront Rivertront Rivertront Rivertront Rivertront Rivertront Rivertront Bivertront Sub Devil Rivertront Sub Devil Rivertront Sub Devil Rivertront Stadium/Remarks RCA Dome/*0T Rivertront	
Date Sept. 4 Sept. 11 Sept. 18 Sept. 25 Oct. 2 Oct. 2 Oct. 2 Oct. 2 Oct. 30 Nov. 6 Nov. 43 Nov. 20 Nov. 42 Nov. 20 Nov. 20 Nov. 20 Nov. 42 Oct. 14 Dec. 14 Dec. 44 (B) Date Sept. 33 Sept. 10 Sept. 17 Sept. 17 Sept. 17 Oct. 8 Sept. 10 Oct. 9 Oct. 19 Oct. 19 Oct. 19 Oct. 19	9994 opponent Cleveland San Diego New England Miami Phitsburgh Cleveland Dallas Ceveland Dallas Ceveland Dallas Ceveland Dallas Ceveland Dallas Ceveland Dallas Ceveland Dallas Ceveland Dallas Ceveland Dallas Ceveland Dallas Ceveland Dallas Ceveland Dallas Ceveland Dallas Ceveland Dallas Ceveland Dallas Ceveland Dallas Conver Phitsburgh Ceveland Ceveland Dallas Conver Phitsburgh Ceveland	Re Hea U L L L L L L L L W W U L L W W W U L L W W C Hea	Cord: 3- d Coach: Score 20-28 10-27 28-31 13-20 7-23 10-14 13-37 20-23 20-23 20-17* 34-31 13-47 13-15 15-38 20-27 7-28 33-30 276-406 Coach: 7- 24-21* 24-22* 24-21* 24-22* 24-21* 24-22* 24-24* 24-22* 24-24*	13-0 (3 Dave Shula Att. 52,778 53,217 46,640 44,253 55,056 55,353 77,588 57,096 44,253 55,656 69,714 53,401 67,530 50,110 39,923 -9-0 (2n Dave Shul Att. 42,445 48,318 39,492 46,332 52,671 41,732	Superdome Total home att.: 353,273 ind in AFC Central) a Stadium/Remarks Rivertront San Diego Jack Murphy Rivertront Astrodome Rivertront Rivertront Rivertront Rivertront Rivertront Rivertront Rivertront Rivertront Rivertront Rivertront Bivertront Sub Devil Rivertront Sub Devil Rivertront Sub Devil Rivertront Stadium/Remarks RCA Dome/*0T Rivertront	
Date Sept. 4 Sept. 11 Sept. 18 Sept. 25 Dot. 2 Dot. 16 Dot. 16 Dec. 18 Dec. 18 Dec. 18 Dec. 18 Date Sept. 3 Sept. 3 Sept. 17 Sept. 24 Sept. 10 Sept. 17 Sept. 24 Sept. 17 Sept. 17 Sept	9994 Opponent Cleveland @Asan Diego New England @Houston Miami @Pittsburgh @Cleveland Dallas @Seattle Houston Indianapolis @Denver Pittsburgh @New York Giant @Arizona Philadelphia re Oct. 9) 9995 Opponent @Indianapolis Jacksonville @Seattle Houston Miami @Cleveland Dallas @Denver Pittsburgh @Arizona Philadelphia re Oct. 9) 000000000000000000000000000000000000	Re Hea U U U U U U U U U U U U U U U U U U U	Cord: 3- d Coach: Score 20-28 10-27 28-31 13-20 7-23 10-14 13-37 20-27 20-27 34-31 13-17 13-15 38 20-27 34-31 15-38 20-27 7-28 33-30 276-406 Coach: Score 24-21 24-17 24-17 24-17 24-17 24-17 24-17 24-21 24-17 21-24 28-38 23-26 26-29	13-0 (3 Dave Shulz Att. 52,778 53,217 46,640 44,253 55,056 55,353 55,353 55,353 55,353 55,353 55,353 55,353 55,356 55,355 53,401 65,730 50,110 39,923 -9-0 (2n Dave Shul Att. 42,445 48,318 39,492 46,332 52,671 141,732 56,664 458,6684 58,6684	Superdome Total home att.: 353,273 rd in AFC Central) a Stadium/Remarks Rivertront San Diego Jack Murphy Rivertront Astrodome Rivertront Sun: night Three Rivers Cleveland Rivertront Rivertront Sun Devil Rivertront Giants Sun Devil Rivertront Sun Devil Rivertront Stadium/Remarks RCA Dome/*0T Rivertront Kingdome Rivertront Rivertr	
Contemporation Contempo	9994 Opponent Cleveland San Diego New Ergtand Memilian Mamilian Pittsburgh Cleveland Dallas Seattle Houston Indianapolis Denver Pittsburgh Marizona Pittsburgh Marizona Pittsburgh Marizona Pittsburgh Marizona Pittsburgh Cleveland Dallas Opponent Indianapolis Jacksonville Moston Mamilianapolis Jacksonville Moston Mamilianapolis Jacksonville Moston Mamilianapolis Jacksonville Moston Mamilianapolis Jacksonville Moston Mamilianapolis Jacksonville Moston Mamilianapolis Jacksonville Moston Mamilianapolis Jacksonville Moston Mamilianapolis Jacksonville Moston Mamilianapolis Jacksonville Mamilianapolis Mam	Rea W-L L L L L L L L L L L L L L L L L L L	Cord: 3- d Coach: Score 20-28 10-27 28-31 13-20 7-23 10-14 13-32 20-23 20-17* 34-31 13-17 13-15 15-38 20-27 7-28 33-30 276-406 Coach: 7- d Coach: Score 24-21* 24-22* 24-21* 24-22* 24-24* 24-24* 24-24* 24-24* 24-24* 24-24* 24-24* 24-24* 24-24* 24-2	13-0 (3 Dave Shule Att. 52,778 53,217 46,640 44,253 55,056 55,353 77,588 57,096 44,253 55,566 69,714 53,401 67,530 55,566 69,714 53,401 67,530 50,110 39,923 -9-0 (2n Dave Shul Att. 42,445 48,318 39,492 46,332 56,684 951,265 56,684 51,265 51,265	Superdume Total home att.: 353,273 rd in AFC Central) a Stadium/Remarks Rivertront Astrodome Rivertront Astrodome Rivertront Stan Diego Jack Murphy Rivertront Astrodome Rivertront Rivertront Rivertront Rivertront Rivertront Rivertront Rivertront Bivertront Bivertront Sun Davil Rivertront Sun Davil Rivertront Sun Davil Rivertront Sun Davil Rivertront	
Constant of the second se	9994 opponent Cleveland San Diego New England Miami Phitsburgh Cleveland Dallas Cleveland Dallas Cleveland Dallas Cleveland Phitsburgh Cleveland Phitsburgh Cleveland Dallas Cleveland Cleve	Re Hea W-L L L L L L W W U L L L W W U L L W W U L L W W U L L W W U L L W W U L L W W W U L L U U U U	Cord: 3- d Coach: Score 20-28 10-27 28-31 13-20 7-23 10-14 13-20 7-23 20-21 20-23 20-21 34-31 13-17 13-15 15-38 20-27 7-28 34-31 13-17 13-15 15-38 20-27 7-28 7-28 20-27 20-27 20-	13-0 (3 Dave Shulz Att. 52,778 53,217 46,640 44,253 55,056 55,353 77,588 57,096 46,630 54,908 55,566 69,714 53,401 67,530 50,110 39,923 -9-0 (2n Dave Shul Att. 42,445 48,318 39,492 46,332 52,671 41,732 56,664 53,296	Superdome Total home att.: 353,273 rd in AFC Central) a Stadium/Remarks Rivertront San Diego Jack Murphy Rivertront Astrodome Rivertront Rivertront Rivertront Rivertront Rivertront Rivertront Rivertront Mile High Rivertront Rivertront Rivertront Bitertront Rivertront Stadium/Remarks RCA Dome/*0T Rivertront	
Date Sept. 4 Sept. 11 Sept. 18 Sept. 25 Oct. 2 Oct. 2 Oct. 2 Oct. 2 Oct. 2 Oct. 2 Oct. 32 Oct. 30 Nov. 6 Nov. 6 Nov. 72 Dec. 18 Dec. 19 Oct. 10 Sept. 3 Sept. 3 Sept. 3 Sept. 10 Sept. 17 Sept. 24 Dec. 11 Dec. 18 Dec. 18 Dec. 19 Dec. 10 Dec. 10 Dec	9994 Opponent Cleveland San Diego New England OHOuston Miami Pritsburgh Cleveland Dallas Seattle Houston Indianapolis Openver Pitsburgh Onew York Giant Caleveland Dallas Opponent Opponent Opponent Opponent Opponent Cleveland Cleveland Opponent Cleveland Clevela	Re Hea W-L L L L L L L L L L L L L L L L L L L	Cord: 3- d Coach: Score 20-28 10-27 28-31 13-20 7-23 10-14 13-37 20-27 34-31 13-17 13-17 13-17 13-17 13-15 38 20-27 7-28 33-30 276-406 Coach: Score 24-21 24-17 21-24 28-38 23-36 24-21 24-17 21-24 28-38 23-26 16-19 27-29 17-20 32-29 17-20 32-29	13-0 (3 Dave Shulz Att. 52,778 53,217 46,640 44,253 55,056 55,353 77,588 57,096 46,630 55,5566 53,401 65,534 53,401 65,534 53,401 69,714 53,401 69,714 46,630 50,110 20,923 9,923 -9,0 (20,000) 7,0000 7,0000 7,0000 7,0000 7,0000 7,0000 7,0000 7,0000 7,0000 7,0000 7,00000000	Superdome Total home att.: 353,273 rd in AFC Central) a Stadium/Remarks Rivertront San Diego Jack Murphy Rivertront Astrodome RivertrontSun: night Three Rivers Cleveland Rivertront Rivertront Rivertront Rivertront Sun Devil Rivertront Sun Devil Rivertront Sun Devil Rivertront Stadium/Remarks RCA Dome/"0T Rivertront	
Contemporation Contempo	9994 opponent Cleveland San Diego New England Miami Pitisburgh Cleveland Dallas Seattle Houston Indianapolis Denver Pitisburgh Mew York Giant Pitisburgh Mew York Giant Pitisburgh Denver Pitisburgh Cleveland Dallas Denver Pitisburgh Cleveland Dallas Deponent Indianapolis Jacksonville Mouston Miami Cleveland Daklad Cleveland Daklas Pitisburgh Cleveland Daklad Cleveland Daklas Cleveland Daklas Cleveland Daklas Cleveland Daklas Cleveland Daklas Cleveland Daklas Cleveland Daklas Pitisburgh Cleveland Daklas Cleveland Cleveland Cleveland Daklas Cleveland Cleveland Daklas Cleveland Daklas Cleveland Clevel	Rea W-L L L L L L L L L L L L L L	Cord: 3- d Coach: Score 20-28 10-27 28-31 13-20 7-23 10-14 13-37 20-23 20-27 34-31 13-17 13-15 15-38 20-27 7-28 33-30 276-406 Coach: Score 24-21 -24-17 21-24 26-38 23-26 16-19 27-9 26-29 17-20 32-25 31-49 17-13	13-0 (3 Dave Shulz Att. 52,778 53,217 46,640 44,253 55,056 55,353 77,588 57,096 65,353 77,588 55,566 69,714 53,401 67,530 50,110 39,923 -9-0 (2n Dave Shul 42,445 48,318 39,492 46,332 56,684 46,332 56,684 41,732 56,684 51,265 32,998 51,265 32,998 54,636 68,249	Superdome Total home att.: 353,273 rd in AFC Central) a Stadium/Remarks Rivertront San Diego Jack Murphy Rivertront Astrodome Rivertront Rivertront Rivertront Rivertront Rivertront Rivertront Rivertront Rivertront Rivertront Rivertront Rivertront Rivertront Rivertront Rivertront Rivertront Sun Devil Rivertront Sun Devil Rivertront Sun Devil Rivertront Rivertront Sun Devil Rivertront Rivertro	
Constant of the second se	9994 opponent Cleveland San Diego New England Miami Pittsburgh Cleveland Dallas Cleveland Cleveland Cleveland Cleveland Dallas Cleveland Clevel	Rea W-L L L L L L L L L L L L L L L W W L L L W W L L L W W L L L W W L	Cord: 3- d Coach: Score 20-28 10-27 28-31 13-20 7-23 10-14 13-20 7-23 20-21 20-23 20-21 20-23 20-21 34-31 13-17 13-15 15-38 20-27 7-28 34-31 13-17 13-15 15-38 20-27 7-28 20-27 20 20-27 20-27 20-27 20-27 20-27 20-27 20-27 20-27 20-2	13-0 (3 Dave Shulz Att. 52,778 53,217 46,640 44,253 55,056 55,353 77,588 57,096 44,253 55,566 69,714 53,401 53,401 57,530 50,110 39,923 -9-0 (2n Dave Shul Att. 42,445 48,318 39,492 46,332 55,566 48,318 39,492 46,325 55,566 48,318 39,492 46,325 55,566 48,318 39,492 46,325 55,566 46,368 32,998 54,636 51,255 51,	Superdome Total home att.: 353,273 rd in AFC Central) a Stadium/Remarks Rivertront San Diego Jack Murphy Rivertront Astrodome Rivertront Rivertront Rivertront Rivertront Rivertront Rivertront Rivertront Rivertront Rivertront Rivertront Anie High Rivertront Rivertront Stadium/Remarks RCA Dome/*0T Rivertront	
Date Sept. 4 Sept. 11 Sept. 18 Sept. 25 Oct. 2 Oct. 2 Oct. 2 Oct. 2 Oct. 2 Oct. 30 Oct. 40 Oct. 40 Oct	9994 Opponent Cleveland San Diego New England OHOuston Miami Pritsburgh Cleveland Dallas Seattle Houston Indianapolis Opponent Pitsburgh Pitsburgh Cleveland Dallas Poponent Pitsburgh Cleveland Dallas Pitsburgh Cleveland Dallas Pitsburgh Cleveland Dallas Opponent Cleveland Cleveland Clevela	Real W-L L L L L L L L L L L L L L L L L L L	Cord: 3- d Coach: Score 20-28 10-27 28-31 13-20 7-23 10-14 13-37 20-23 20-27 34-31 13-17 13-15 38 20-27 7-28 33-30 276-406 Coach: Score 24-21 24-17 21-24 28-38 23-30 Coach: Score 24-21 24-17 21-24 28-38 23-26 25 31-49 7-28 7-29 7-29 7-29 7-20 7-29 7-20 7-20 7-20 7-20 7-20 7-20 7-20 7-20	13-0 (3 Dave Shulz Att. 52,778 53,217 46,640 44,253 55,056 55,353 77,588 57,096 46,630 55,5566 46,630 54,908 55,5566 53,401 67,7530 50,110 39,923 -9-0 (2n Dave Shul Att. 42,445 48,318 39,492 46,332 52,6711 41,732 56,664 45,664 45,664 45,664 46,332 51,265 53,2996 54,636 54,636 55,2996 54,636 54,636 55,2996 54,636 54,636 54,636 54,636 55,2996 54,636 54,536 54,536 54,536 54,536 54,536 54,536 54,536 54,536 54,536 55,556 51,557 50,556 50,557 50	Superdome Total home att.: 353,273 rd in AFC Central) a Stadium/Remarks Rivertront San Diego Jack Murphy Rivertront Astrodome Rivertront/Sun: night Three Rivers Cleveland Rivertront Rivertront Rivertront Rivertront Sun Devil Rivertront Sun Devil Rivertront Sun Devil Rivertront Stadium/Remarks RCA Dome/*0T Rivertront	
Comparison of the second	9994 Opponent Cleveland San Diego New England OHOuston Miami Pritsburgh Cleveland Dallas Seattle Houston Indianapolis Opponent Pitsburgh Pitsburgh Cleveland Dallas Poponent Pitsburgh Cleveland Dallas Pitsburgh Cleveland Dallas Pitsburgh Cleveland Dallas Opponent Cleveland Cleveland Clevela	Re Hea U U U U U U U U U U U U U U U U U U U	Cord: 3- d Coach: Score 20-28 10-27 28-31 13-20 7-23 10-14 13-37 20-23 20-27 7-23 20-23 20-17* 34-31 13-17 13-15 15-38 20-27 7-28 33-30 276-406 Coach: Score 24-21* 24-22* 24-21* 24-22* 24-22* 24-21* 24-22* 24-24*	13-0 (3 Dave Shulz Att. 52,778 53,217 46,640 44,253 55,056 55,353 77,588 57,096 46,630 55,5566 46,630 54,908 55,5566 53,401 67,7530 50,110 39,923 -9-0 (2n Dave Shul Att. 42,445 48,318 39,492 46,332 52,6711 41,732 56,664 45,664 45,664 45,664 46,332 51,265 53,2996 54,636 54,636 55,2996 54,636 54,636 55,2996 54,636 54,636 54,636 54,636 55,2996 54,636 54,536 54,536 54,536 54,536 54,536 54,536 54,536 54,536 54,536 55,556 51,557 50,556 50,557 50	Superdume Total home att.: 353,273 rd in AFC Central) a Stadium/Remarks Rivertront San Diego Jack Murphy Rivertront Astrodome Rivertront Rivertront Rivertront Rivertront Rivertront Rivertront Rivertront Rivertront Rivertront Rivertront Bivertront Sun Devil Rivertront Sun Devil Rivertront Sun Devil Rivertront Sun Devil Rivertront Sun Devil Rivertront Rivertront Sun Devil Rivertront	

- 203 -

(All-Time Results - cont'd)

1996

Record: 8-8-0 (3rd in AFC Central) Head Coaches: Dave Shula (1-6), Bruce Coslet (7-2)

Date	Opponent	W-L	Score	Att.	Stadium/Remarks
Sept. 1	10 St. Louis	1.	16-26	62.659	Trans World Dome
Sept. 8	D San Diego	- L-	14-27	55.880	SD Jack Murphy
5601.15	New Orleans	W	. 30-15	45.412	Cinergy Field
					Cinergy Field
Oct. 6	Houston	ma k m	. 27-30*	44,680	Cinergy Field/*OT/Sun, night
Oct. 13	@ Pittsburgh	L	. 10-20	58,875	Three Rivers
Oct. 20	@ San Francisco	1 L			3Com Park
Oct. 27	Jacksonville	W	28-21	45.890	Cinergy Field
Nov. 3	@ Baltimore	W	24-21	60.743	Memorial Stadium
	Pittsburgh				
Nov. 17	Buffalo	- L.	17-31	75,549	Rich
Nov. 24	Atlanta				
Dec. 1	@Jacksonville	1	27-30	57:408	Jacksonville, Municipal
Dec. 8	Baltimore	W		43.022	Cinerov Field
Dec. 15	@Houston	W	21-13	15,131	Astrodome
	Indianapolis				
	e Sept. 22)				

BENGALS PRESEASON RESULTS

All-Time Preseason Record: 69-65-2

All games night games unless noted with (D).

Date	Opponent	Score	W-L
A.3	Kansas City	14-38	L
A.10	@Denver	13-15	L
A.17	Buffalo	6-10	1
A 25(D)	Pittsburgh-a	19-3	W
A 30	New York-Jets-b	13-9	W
a-al Mor	ganlown, W.Va.		
b-at Mer	riphis, Tenn.		
	1000 /0 /		

1969 (3-2-0)

Date	Opponent	Score	W-L
A.10(D)	Boston-a	13-21	L
A.16	Kansas City-b	. 7-23	L
A.23	Miami	28-21	W
A.30	@Pittsburgh	23-13	W
S.6	Denver	13-11	W
a-at Bow	ling Green, Ohio		
b-at Jacl	kson Miss.		

1970 (2-3-1)

Date	Opponent	Score	W-L
A.8	Washington	27-12	W
A.15	@Miami	10-20	L
A.22	@St. Louis	20-41	L
A.29	Cleveland	31-24	W
\$5	@Green Bay-a	10-10	T
\$ 12	Detroit	14-31_	1
a-at Mi	Iwaukee		

1971 (5-0-1)

Date	Opponent	Score	W-L
A.7	@Miami	27-10	W
A.14	@Detroit		W
A.23	Pittsburgh	20-13	W
A:28	St. Louis	22-21	W
S.4	Green Bay	27-24	W
S 11	@Washington	17-17	T

1972 (3-3-0)

Date	Opponent	Score	W-L
A.5	@Green Bay	14-24	L
A 12	Detroit		
A.19	Miami	17-35	L
A.28	@Philadetphia	34-20.	W
S.3(D)	Cleveland+a	27-21	W
S.9		14-44	L
a-al Col	umbus. Ohio		

1973 (4-2-0)			
Date	Opponent	Score	W-L
A.4	@Miami	13-14	L
A.11	Philadelphia		W
A.19(D)	Cleveland-a		L
A.24	@Detroit	17-10	W
S.1	Atlanta	31-20	W
S.8	Green Bay	13-10	W
a-al Coli	umbus, Ohio		

1974 (4-2-0)

Date	Opponent	Score	W-L
A.3	Miami	19-13	W
A.10	Philadelphia	35-21	Ŵ
A.17	@Atlanta	13-71	W
A 26	Detroit	27-14	W
S.1(D)	Cleveland-a	17-21	L
S.6	@Green Bay-b	24-26	L
a-at Col	umbus. Ohia		
b-at Mil	waukee		
LO. wat			

Uvertime

1975 (4-3-0)

Date	Opponent	Score	W-L
A 2(D)	Washington-a	9-17	. L
A.9	@Mlami	3-7	L
A.15	Buffalo	38-28	W
A.23	Green Bay	27-10	W
A.28	@Philadelphia	20-30	L
S.6(D)	Detroit	22-14	W
S.13	New Orleans	20-0	W
a-Hall o	f Fame Game at Canto	n Ohio	

1076 (4.2.0)

	19/0	(4-2-0)	
Date	Opponent	Score	W-L

@Green Bay	23-17	W
Butfalo	31-10	W
Detroit	25-14	W
@Minnesota	17-23	L
@New Orleans	10-13	- L
@Tampa Bay	24-13	W
	Butfalo Detroit @Minnesota @New Orleans	Bulfalo

1977 (5-1-0)

Date	Opponent	Score	W-L
A.5	Green Bay	20-23	L
A.13	Tampa Bay		W
A.21(D)	@Detroil	17-13	W
A.27	@St. Louis		W
S.3			W
S:10	@Chicago	24-6	W

Date	1978 (2-2 Opponent	-U) Score	W-L
A.5	@Tampa Bay		_
A.12	Detroit	10-14	
A.19	Chicago	.27-3	
A.26		17-14	W
a-at Mil	1979 (2-2	-01	
Date	Opponent	Score	W-L
A.4	@Detroit	40-28	W
A.11	Green Bay	20-5	Ŵ
A.18	@Chicago	13-17	L
A.25	Tampa Bay		L
Date	1980 (1-3 Opponent	Score	W-L
A.9	@Denver .	6-17	L
A.16	Chicago	21-3	W
A.23	@Tampa Bay	14-20†	
A.30 †Overti	Detroit	10-15	L
Loven	1981 (2-2	2-01	
Date	Opponent	Score	W-L
A.8	@Tampa Bay	24-17	W
A.15	@Detroit	30-20	W
A.22 A.29	@Chicago		L.
A.29	1982 (1-3		
Date	Opponent	Score	W-L
A.13	@Kansas City	20-26	_
A.20	@Green Bay-a	27-41	L
A.28	Detroit	23-27	L
S.3 a-at Mi	Washington	28-21	W
	1983 (0-4	1-0)	
Date	Opponent	Score	W-L
A.6	Kansas City	7-24	. L
A.12	@Washington	23-27	t
A.18 A.27	New York Jels @Detroit	7-34	ĩ
tOvert			
	1984 (3-1	1-0)	
Date	Opponent	Score	W-L
A.4	@New York Jets		W
A 11	@Tampa Bay @Chicago	25-17	W
A 18 A 24	Detroit	35-14	Ŵ
	1985 (2-)	2-0)	
Date	Opponent	Score	W-L
A.10	Kansas City	27-35	
A 17 A 23	New York Jets @Detroit	17-31	1
A.30	@Indianapolis	31-21	W
	1986 (1-		
Date	Opponent	Score	W-L
A.9	@Kansas City	0-20	L
A.16	@New York Jets	17-28	W
A.23 A.29	Green Bay Detroit	34-12 20-30	
	1987 (2-		
Contra	190712		
Date	Opponent	Score	W-L
Date A 15	Opponent @Tampa Bay	Score 	W-L W
Date	Opponent	Score 31-30 9-23	

1988 (4-1-0)

Date	Opponent	Score	W-L
J 30(D)	Los Angeles Rams-a	14-7	W
A.6	@Kansas City	21-34	L
A.13	@Bulfalo	24-13	
A.20	Detroit	24-7	
A.26	@New England	27-21	W
a-Hall o	f Fame Game at Canton	Ohio	

1989 (2-2-0)

Date	Opponent	Score	W-L	
A.13	Buffalo	24-20	W	
A.19	@Detroit	35-3	W	
A.28	@New Orleans	10-27	L	
S.T	@Minnesola	10-17	1	

1990 (1-3-0)

Date	Opponent	Score	W-L		
A.11	@Tampa Bay	17-30	L		
A 18	ØAtlanta	17-34	_ L		
A 24	@New England	13-101	W		
A.31	Detroit	24-26	L L		
t Overt	Detroit	24-20			

1991 (2-2-0)

-24 1
-29 L
-241 W
-16t W

a-at Mitwaukee

1992 (2-2-0)

Date	Opponent	Score	W-L
A.Q	@New York Giants	. 7-13	L
A.15	@Philadelphia	17-27	_ L
A.22	Indianapolis		W
A 28	Detroit	34-17	W
		-	

1993 (2-2-0)

Date	Opponent	Score	W-L
A.7	New York Grants	16-27	L
A.14	@indianapolis	24-7	W
A.20	@Detroit		L
A.27	Philadelphia		W
	100111 0		

1994 (1-3-0) pponent Score W-L Date Opponent

A.6	@Tampa Bay	16-17	- L
A 13	Indianapolis	21-26	L
A.20	@Philadelphia	7-17	1
A 26	Detroit	38-14	W
	1005 /1 2	0)	

	1995 (1-3-	·U)		
Date	Opponent	Score	W-L	
A.4	@Indianapolis	.34-21	W	
A.11	Tampa Bay		L	
A.17	@Detroit	13-20	L	
A.25	New York Jets	_ 24-30	L	

1996 (2-2-0)

Date	Opponent	Score	W-L
A.3	Indianapolis	28-25	W
A.10	@Arizona	10-13	L
A.16 A.23	2Washington Detroit	17-24	

BENGALS HISTORY

BENGALS IN SUPER BOWL XVI

SAN FRANCISCO 26, BENGALS 21 Sunday, Jan. 24, 1982, at Pontiac Silverdome, Pontiac, Mich.

Coach Forrest Gregg's Bengals outgained San Francisco by 81 yards (356-275), marking the first time in the game's history the losing team led in yardage. Cincinnati OB Ken Anderson set Super Bowl records (since surpassed) for completions (25) and completion percentage (73.5), and Anderson's 300 passing yards nearly doubled the 157 by Joe Montana of the 49ers. But Cincinnati suffered four turnovers to San Francisco's one, and three of those giveaways led to 17 first-half points for the 49ers, who led 20-0 at intermission.

Leading 20-7, the 49ers staged a memorable goal-line stand late in the third quarter, stopping the Bengals for no gain on three straight plays from the one-yard line. The Bengals still closed the gap to 20-14 with 10:06 left in the fourth quarter, but the 49ers moved to a 26-14 lead on two Ray. Wersching field goals before the Bengals crept within 26-21 on the game's second Anderson-to-Dan Ross TD pass with 16 seconds to play. Dwight Clark's recovery of a Bengals onside kick sealed the victory for San Francisco.

San Francisco	1	13	0	6	-	26
Cincinnati)	0	7	14	-	21

TEAI	M	SCORING PLAY	QTR/LEFT
SF	-	J. Montana 1 run (R. Wersching kick)	
SF SF SF	-	E. Cooper 11 pass from J. Montana (R. Wersching kick)	2/6:53
SF	-	R. Wersching FG 22	2/0:15
SF	-	R. Werschind FG 26	2/0-02
CIN	-	K. Anderson 5 run (J. Breech kick)	3/11:25
CIN	-	D. Ross 4 pass from K. Anderson (J. Breech kick)	4/10:06
SF	-	R. Wersching FG 40	4/5:25
SF	-	B. Werschind FG 23	4/1:57
CIN	-	D. Ross 3 pass from K. Anderson (J. Breech kick)	4/0:16

Missed FG: None. Attendance: 81,270. Time: 3:21

	SAN FRANCISCO	CINCINNATI
First Downs	20	24
Total Net Yards Net Yards Rushing	275	356
Net Yards Rushing	127	72
Nel Yards Passino	148	284
Sacks Against-Yards Lost	1-9	5-16
Passes-Completions-Interceptions	22-14-0	34-25-2
Punts-Avg. Yards	4-46.3	3-437
Penalties-Yards	8-65	8-57
Fumbles-Lost		2-2
Time of Possession		27:47

RUSHING									
49ERS	ATT	YDS	LG	TD	BENGALS	ATT	YDS	LG	TD
R. Pallon	17	55	10	σ	P. Johnson	14	36	5	0
E. Cooper J. Montana	96	34	14	U	C. Alexander	5	17	13	0
B. Ring	5	17	7	ů.	A Griffin	4	15	0	1
J. Davis	2	5	4	ŏ	n. Grinni		4	4	v
D. Clark	1	-2	. 2	n					

				PAS	SING				
49ERS	ATT	CMP	YDS	TD/I	BENGALS	ATT	CMP	YDS	TD/I
J. Montana	22	14	157	1/0	K. Anderson	34	25	300	2/2
49ERS	NO	YDS	LG	RECE	IVING BENGALS	NO	YDS	LG	TD
F. Solomon D. Clark E. Cooper M. Wilson C. Young R. Patton B. Ring	4421111	52 45 15 22 14 8 3	20 17 11 22 14 6 3	0010000	D. Ross C. Collinswo I. Curtis S. Kreider P. Johnson C. Alexander	11 532222	104 107 42 36 8 3	16 49 219 53	200000

			IN	TERC	EPTIONS				
49ERS	NO	YDS	LG	TD	BENGALS	NO	YDS	LG	TD
D. Hicks E. Wright	1	27 25	27 25	0	none		-	1	

206 -

BENGALS IN SUPER BOWL XXIII

SAN FRANCISCO 20, BENGALS 16 Sunday, Jan. 22, 1989, at Joe Robbie Stadium, Miami, Fla.

Commissioner Pete Rozelle termed it the most exciting of the first 23 games in Super Bowl history, and the result regained some respect for the AFC, which had lost the last four games by an average of more than 27 points. But the dominant emotion of the day still was heartbreak for coach Sam Wyche's underdog Bengals, who took a 16-13 lead with 3:20 to play on Jim Breech's 40-yard field goal before succumbing to a 92-yard, 11-play TD drive led by San Francisco QB Joe Montana. John Taylor's game-winning 10-yard TD pass from Montana came with just 34 seconds remaining. Never before had a Super Bowl been won on a TD so late in the game.

The teams were tied 3-3 at halftime, fied again at 6-6 late in the third quarter, and then swapped touchdowns in quick succession, A.93-yard kickoff return by Cincinnati's Stanford Jennings was countered by a four-play San Francisco TD drive. The third of Breech's three field goals gave Cincinnati its third lead of the day before Montana's final heroics saved the day for San Francisco. The victory made San Francisco the first NFC team to win three Super Bowls.

Cincinn San Fra	anciso	co		0	3 10 0 3	3 14	-	16 20	
		G PLAY						QTR/	EFT
SF J.M.S. CIN J.M.S. SCIN J.J. SCIN J.J. SCIN SF	Breech Jennin Rice 14 Breech Taylor	FG 34 FG 43 FG 32 gs 93 k 4 pass fi FG 40 10 pass	ickoff re rom J. 1	eturn (J Montan . Monta	I. Breech kick) a (M. Cofer kir ana (M. Cofer I	:k)		23 33 33 4/4	/1:15 /5:39 /0:50 /0:34 14:03
Missed FG:	M. Col	ler (SF)	19 L. 4	19 R. A	Ittendance: 75				-
			_		CINCINNA		SAN F		
Total Net Yard Net Yards Rus Net Yards Pas Sacks Agains Passes-Comp Punts-Avg. Ya Penalties-Yar	ls shing t-Yards bletions ards ds	: Lost s-Interce	eptions		2: 11 5- 25-11 5-44 7- 7- 1 32	29 23 21 55 		36	451 112 339 4-18 -23-0 -37.0 4-32 4-1
	ees, err			RUSI	HING				
BENGALS	ATT	YDS	LG	TD	49ERS	ATT 17	YDS 71	13	TD
I. Woods J. Brooks S. Jennings	20	79 24 30	10 11 30	0000	R. Craig T. Rathman J. Montana J. Rice	541	23	11115	0000
B. Esiason		0	0				9		0
BENGALS	ATT	CMP	YDS		49ERS	ATT	CMP	YDS	TD/I
B. Esiason	25	11	144	0/1	J Montana	36	23	357	2/0
BENGALS	NO	YDS	LG	RECE	IVING 49ERS	NO	YDS	LG	TD
E. Brown	4	44	17	0	J Rice	11	215	44	1
C. Collinswo	orth 3	40 23	23	0	R. Craig J. Frank	82	101 15	40 8	0
T. McGee J. Brooks T. Hillary	1	20 17	20 17	000	J. Taylor		16 10	16 10	01
N.S.A.S.			IN	TERC	EPTIONS				
BENGALS	NO	YDS	LG	TD	49ERS	NO	YDS	LG	TD

BENGALS HISTORY

BENGALS ALL-TIME SERIES RECORDS

(Includes Postseason Games)

Cincinnati vs. Arizona — Cincinnati leads series, 3-2
Cincinnati vs. Atlanta - Cincinnati leads series, 7-2
Cincinnati vs. Baltimore Ravens - Cincinnati leads series, 2-0
Cincinnati vs. Buffalo — Cincinnati leads series, 11-8
Cincinnati vs. Carolina — Teams have not met
Cincinnati vs. Chicago — Cincinnati leads series, 4-2
Cincinnati vs. Cleveland - Cleveland leads series, 27-24
Cincinnati vs. Dallas — Dallas leads series, 4-2
Cincinnati vs. Denver - Denver leads series, 12-6
Cincinnati vs. Detroit — Series tied, 3-3
Cincinnati vs. Green Bay - Series tied, 4-4
Cincinnati vs. Indianapolis — Indianapolis leads series, 10-7
Cincinnati vs. Jacksonville — Cincinnati leads series, 3-1
Cincinnati vs. Kansas City — Kansas City leads series, 11-9
Cincinnati vs. Miami — Miami leads series, 12-3
Cincinnati vs. Minnesota — Series tied, 4-4
Cincinnati vs. New England - New England leads series, 9-7
Cincinnati vs. New Orleans — New Orleans leads series, 5-4
Cincinnati vs. New York Giants — Cincinnati leads series, 4-1
Cincinnati vs. New York Jets - New York leads series, 10-6
Cincinnati vs. Oakland — Oakland leads series, 17-7
Cincinnati vs. Philadelphia — Cincinnati leads series, 6-1
Cincinnati vs. Pittsburgh — Pittsburgh leads series, 30-23
Cincinnati vs. St. Louis Rams — Cincinnati leads series, 5-3
Cincinnati vs. San Diego — San Diego leads series, 14-9
Cincinnati vs. San Francisco — San Francisco leads series, 9-1
Cincinnati vs. Seattle - Cincinnati leads series, 8-7
Cincinnati vs. Tampa Bay — Cincinnati leads series, 3-2
Cincinnati vs. Tennessee — Series tied, 28-28-1
Cincinnati vs. Washington - Washington leads series, 4-2

DOUBLING UP

Twice in Bengals history, a Cincinnati player has managed 100-plus yards both rushing and receiving on the same day.

Essex Johnson was the first, rushing for 121 yards on 21 carries and getting 116 yards on two receptions on Sept. 30, 1973 at San Diego. He stood alone in the category until Dec. 7, 1986, when James Brooks burned the Patriots at New England for 163 yards on 18 rushes and 101 yards on six receptions. Cincinnali won both games.

Bengals opponents also have managed double 100-yard performances twice, and Cincinnati lost both those games.

On Nov. 23, 1976, Cleveland's Greg Pruitt had 121 yards on 17 rushes and 106 yards on seven receptions vs. Cincinnati at Cleveland Stadium. On Sept. 22, 1985, San Diego's Lionel James became the only NFL player to record dual 100s at Riverfront Stadium (now Cinergy Field). James had 127 yards on 12 rushes and 118 yards on 5 receptions.

BENGALS ALL-TIME RESULTS VS. 1997 OPPONENTS

REGULAR SEASON

ARIZONA CARDINALS

August 31 at Cincinnati

Bengals Lead Regular Season Series 3-2-0 (Cardinals franchise known as Phoenix prior to 1994 and in St. Louis prior to 1988)

YEAR	SITE	SCORE
1973	Cincinnati	Cincinnati 42, St. Louis 24
1979	Cincinnati	Cincinnati 34, St. Louis 28
1985	St. Louis	St. Louis 41, Cincinnati 27
1988	Cincinnati	Cincinnati 21, Phoenix 14
1994	Arizona	Arizona 28, Cincinnati 7

BALTIMORE RAVENS

September 7 at Baltimore; December 21 at Cincinnati

	Bengals	Lead	Regular	Season	Series	2-0-0	
--	---------	------	---------	--------	--------	-------	--

YEAR	SITE	SCORE			
1996	Baltimore Cincinnati	Cincinnati 24, Baltimore 21 Cincinnati 21, Baltimore 14			

DALLAS COWBOYS

December 14 at Cincinnati

Cowboys Lead Regular Season Series 4-2-0

YEAR	SITE	SCORE
1973	Dallas	Dallas 38, Cincinnati 10
1979	Dallas	Dallas 38, Cincinnati 13
1985	Cincinnali	Cincinnati 50, Dallas 24
1988	Dallas	Cincinnati 38, Dallas 24
1991	Dallas	Dallas 35, Cincinnati 23
1994	Cincinnati	Dallas 23, Cincinnati 20

DENVER BRONCOS

September 21 at Denver

Broncos Lead Regular Season Series 12-6-0

YEAR	SITE	SCORE
1968	Cincinnati	Cincinnati 24, Denver 10
	Denver	
1969	Cincinnati	Denver 30, Cincinnati 23
1995	Denver	Denver 27, Cincinnati 16
1971	Deriver	Cincinnati 24, Denver 10
1972	Cincinnati	Cincinnati 21, Denver 10
1973	Denver	Denver 28, Cincinnati 10
1975	Denver	Cincinnati 17, Denver 16
1976	Cincinnati	Cincinnati 17, Denver 7
1977	Cincinnati	
1979	Denver	
1981	Cincinnali	Gincinnali 38, Denver 21
1983	Denver	Denver 24, Cincinnati 17
1984	Denver	
1986	Denver	Denver 34, Cincinnal 28
1991	Denver	Denver 45, Cincinnati 14
1994	Denver	Denver 15, Cincinnali 13
1996	Cincinnati	

- 209 -

BENGALS HISTORY

(All-Time Results vs. '97 Opponents - cont'd)

INDIANAPOLIS COLTS

November 9 at Indianapolis Colts Lead Regular Season Series 9-7-0; Colts Lead Postseason Series 1-0 (Colts franchise in Baltimore prior to 1984)

YEAR	SITE	SCORE
1970	*Baltimore	Baltimore 17, Cincinnati D
1972	Cincinnati	Baltimore 20, Cincinnati 19
1974	Baltimore	Cincinnati 24, Baltimore 14
1976		Baltimore 28, Cincinnati 27
1979	Baltimore	Baltimore 38. Cincinnati 28
1980	Cincinnati.	Cincinnati 34, Baltimore 33
1981	Baltimore	Cincinnati 41, Baltimore 19
1982		Cincinnati 20, Baltimore 17
1983	Cincinnati	Baltimore 34, Cincinnati 31
1987	Indianapolis	Cincinnati 23, Indianapolis 21
1989	Cincinnati	Indianapolis 23. Cincinnati 12
1990	Cincinnati	Indianapolis 34, Cincinnati 20
1992		Indianapolis 21, Cincinnati 17
1993		Indianapolis 9, Cincinnati 6
1994	Cincinnati	
1995		Cincinnati 24, Indianapolis 21 (OT)
1996		Cincinnati 31, Indianapolis 24
"AFC D	Ivisional Playoff	

JACKSONVILLE JAGUARS

October 5 at Jacksonville; November 23 at Cincinnati

Bengals Lead Regular Season Series 3-1-0

YEAR	SITE	SCORE
1995	Cincinnati	Cincinnati 24, Jacksonville 17
	Jacksonville	Cincinnati 17, Jacksonville 13
1996	Cincinnati Jacksonville	Cincinnati 28, Jacksonville 21 Jacksonville 30, Cincinnati 27

NEW YORK GIANTS

October 26 at New York

Bengals Lead Regular Season Series 4-1-0

YEAR	SITE	SCORE				
1972	Cincinnati	Cincinnati 13, New York 10				
1977	Cincinnati	Cincinnati 30, New York 13				
1985	Cincinnati	Cincinnati 35, New York 30				
1991	Cincinnati	Cincinnati 27, New York 24				
1994	New York	New York 27. Cincinnati 20				

NEW YORK JETS

September 28 at Cincinnati

Jets Lead Regular Season Series 9-6-0;

	Jets	Lead	Postseason	Series	1-0	
F					800	D

TEAH	SILE	SCORE
1968	New York	New York 27, Cincinnati 14
1969		New York 21, Cincinnati 7
		New York 40, Cincinnati 7
1971	New York	New York 35, Cincinnati 21
1973	Cincinnati	Cincinnati 20, New York 14
1976	New York	Cincinnati 42. New York 3
1981	New York	Cincinnati 31, New York 30
1982	*Cincinnati	New York 44, Cincinnati 17
1984	New York	New York 43, Cincinnati 23
1985	Cincinnati	New York 29. Cincinnati 20
1986	Cincinnati	Cincinnati 52 New York 21
1987	New York	New York 27, Cincinnati 20
1988	Cincinnati	
1990	Cincinnati	Cincinnati 25. New York 20
1992	New York	New York 17, Cincinnati 14
1993	New York	
*AEC E	inst-Round Playoff	the state of the s

*AFC First-Round Playoff

-210-

PHILADELPHIA EAGLES

November 30 at Philadelphia Bengals Lead Regular Season Series 6-1-0

YEAR	SITE	SCORE
1971	Cincinnati	Cincinnati 37, Philadelphia 14
1975	Philadelphia	Cincinnati 31, Philadelphia 0
1979	Cincinnati	Cincinnati 37, Philadelphia 13
1982	Philadelphia	Cincinnati 18, Philadelphia 14
1988	Philadelphia	Cincinnati 28, Philadelphia 24
1991	Philadelphia	Philadelphia 17, Cincinnati 10
1994	Cincinnati	Cincinnati 33, Philadelphia 30

PITTSBURGH STEELERS

October 19 at Cincinnati; November 16 at Pittsburgh Steelers Lead Regular Season Series 30-23-0

YEAR	SITE	SCORE
1970	Pittsburgh	
10/0	Cincinnati	Cincinnati 34, Pittsburgh 7
1971	Pittsburgh	Pittsburgh 21, Cincinnati 10
13/1	Cincinnati	Pittsburgh 21, Cincinnati 13
1972	Cincinnati	Cincinnati 15, Pittsburgh 10
1912		Pittsburgh 40, Cincinnati 17
1973		Cincinnati 19, Plttsburgh 7
19/2	Dittohungh	Pittsburgh 20, Cincinnati 13
	Plitsburgh	Plusburgh 20, Chichard 13
1974	Cincinnati	Cincinnati 17, Pittsburgh 10
	Pittsburgh	
1975	Cincinnati	Pittsburgh 30, Cincinnati 24
1	Pittsburgh	Pittsburgh 35, Cincinnali 14
1976	Pittsburgh	Pittsburgh 23, Cincinnatl 6
	Cincinnati	Pittsburgh 7, Cincinnati 3
1977	Pittsburgh	Pittsburgh 20, Cincinnati 14
	Cincinnati	Cincinnati 17, Pittsburgh 10
1978	Cincinnati	
	Pittsburgh	Pittsburgh 7, Cincinnati 6
1979	Cincinnati	Cincinnali 34, Piltsburgh 10
101.0	Pittsburgh	Pittsburgh 37, Cincinnati 17
1980	Cincinnati	Cincinnati 30, Pittsburgh 28
1000	Pittshurah	Cincinnati 17, Pittsburgh 16
1981	Cincinnati	Cincinnati 34, Pittsburgh 7
1901	Ditteburgh	Cincinnati 17, Pittsburgh 10
1000	Pillsburgh	Pittsburgh 26, Cincinnati 20 (OT)
1982	Philopolitic and a second	Pittsburgh 24, Cincinnati 14
1983	Cincinnali	Cincinnati 22, Cincinnati 14
	Pittsburgh	Gincinnati 23, Pittsburgh 10
1984	Pittsburgh	Pittsburgh 38, Cincinnati 17
11.00	Cincinnati	Cincinnati 22, Pittsburgh 20
1985	Pittsburgh	Cincinnati 37, Pittsburgh 24
	Cincinnati	Cincinnati 26, Pittsburgh 21
1986	Cincinnati	Cincinnati 24, Pittsburgh 22
	Pittsburgh	Pittsburgh 30, Cincinnati 9
1987	Pittsburgh	Pittsburgh 23, Cincinnati 20
	Cincinnati	Pittsburgh 30, Cincinnati 16
1988	Pittsburgh	Cincinnati 17, Pittsburgh 12
	Cincinnati	Cincinnati 42, Pittsburgh 7
1989	Cincinnati	Cincinnati 41, Pittsburgh 10
1000	Pittsburgh	Cincinnati 26, Pittsburgh 16
1990	Cincinnati	Cincinnati 27, Pittsburgh 3
1000	Pittshurah	Cincinnati 16, Pittsburgh 12
1991	Cincinnati	Pittsburgh 33, Cincinnati 27 (OT
1991	Pittehurah	
1992	Ditteburgh	
1992	Cincipati	Pittsburgh 21, Cincinnati
1002	Ditteburgh	Pittsburgh 34, Cincinnat
1993	Cincipati	Pittsburgh 24, Cincinnati 1
1001	Cincinnati	Ditteburgh 14 Cincinnali 10
1994	Pittsburgh	
	Gincinnati	Pittsburgh 38, Cincinnati 1
1995	Pillsburgh	Cincinnati 27, Pittsburgh
	Cincinnati	Pittsburgh 49, Cincinnati 3
1996	Pittsburgh	Pittsburgh 20, Cincinnati 1
	Cincinnati	Cincinnati 34, Pittsburgh 24

-211

BENGALS HISTORY

SAN DIEGO CHARGERS

November 2 at Cincinnati

Chargers Lead Regular Season Series 14-8-0; Bengals Lead Postseason Series 1-0

YEAR	SITE	SCORE
1968	San Diego	San Diego 29, Cincinnati 13
		San Diego 31, Cincinnati 10
1969	Cincinnati	Cincinnati 34, San Diego 20
	San Diego	San Diego 21, Cincinnati 14
1970	San Diego	Cincinnati 17, San Diego 14
1971	Cincinnati	
1973	San Diego	
1974	Cincinnati	
1975		Cincinnati 47, San Diego 17
1977	San Diego	
1978	San Diego	San Diego 22, Cincinnati 13
1979		San Diego 26, Cincinnati 24
1980	Cincinnati	San Diego 31, Cincinnati 14
1981	San Diego	Cincinnati 40, San Diego 17
	*Cincinnati	Cincinnati 27, San Diego 7
1982		
1985		San Diego 44, Cincinnati 41
1987		
1988	Cincinnati	Cincinnati 27, San Diego 10
1990		Cincinnati 21, San Diego 16
1992		San Diego 27, Cincinnati 10
1994		San Diego 27, Cincinnati 10
1996		San Diego 27, Cincinnati 14
*AFC	Championship	

TENNESSEE OILERS

October 12 at Tennessee; December 4 at Cincinnati Oilers Lead Regular Season Series 28-27-1;

Bengals Lead Postseason Series 1-0

(Oilers franchise in Houston prior to 1997)

YEAR	SITE	SCORE
1968	Cincinnati	Houston 27, Cincinnati 17
1969	Houston	Cincinnati 31, Houston 31 (Tie)
1970	Cincinnati	Houston 20, Cincinnati 13
		Cincinnati 30, Houston 20
1971	Houston	
	Cincinnati	Cincinnati 28, Houston 13
1972	Cincinnati	Cincinnati 30, Houston 7
		Cincinnati 61, Houston 17
1973	Cincinnati	Cincinnati 24, Houston 10
		Cincinnati 27, Houston 24
1974		Houston 34, Cincinnati 21
		Houston 20, Cincinnati 3
1975		Cincinnati 21, Houston 19
	Cincinnati	Cincinnati 23, Houston 19
1976	Houston	Cincinnati 27, Houston 7
	Cincinnati	Cincinnati 31, Houston 27
1977	Cincinnati	Cincinnati 13, Houston 10 (OT)
	Houston	Houston 21, Cincinnati 16
1978	Cincinnati	Cincinnati 28, Houston 13
	Houston	Houston 17, Cincinnati 10
1979	Cincinnati	Houston 30, Cincinnati 27 (OT)
	Houston	Houston 42, Cincinnati 21
1980	Cincinnati	Houston 13, Cincinnati 10
		Houston 23, Cincinnati 3
1981	Houston	Houston 17, Cincinnati 10
	Cincinnati	Cincinnati 34, Houston 21
1982	Cincinnati	Cincinnati 27, Houston 6
		Cincinnati 35, Houston 27
1983		Cincinnati 55, Houston 14
		Cincinnati 38, Houston 10

1984	Cincinnati
ALC.	Houston
1985	Houston
	Cincinnati Cincinnati 45, Houston 27
1986	Cincinnati
	Houston
1987	Cincinnati
	Houston
1988	Cincinnati
	Houston
1989	Houston
	Cincinnati
1990	Houston
	Cincinnati Cincinnati 40, Houston 20
	*Cincinnati Cincinnati 41, Houston 14
1991	Cincinnati
	Houston
1992	Cincinnati
1233	Houston
1993	Houston
	Cincinnati
1994	Houston
	Cincinnati Cincinnati 34, Houston 31
1995	Cincinnati
	Houston
1996	Cincinnati Houston 30, Cincinnati 27 (OT)
	Houston
- AFC	Divisional Playoff

BI	ENGALS	S PL	AYOF	F RESULTS
	(WON S	, LOS	T 7)
Date	Opponent	1970 S Score	Season W-L	(0-1) Playoff Game
Dec 26	@Baltimore	0-17 .	L	AFC Divisional Playoff
Date	Opponent	1973 Score	Season W-L	(0-1) Playoff Game
Dec. 23	@Miami	16-34 .	L	AFC Divisional Playoff
Date	Opponent	1975 Score	Season W-L	(0-1) Playoff Game
Dec. 28	@Oakland	28-31 .		AFC Divisional Playoff
Date	Opponent	1981 Score	Season W-L	(2-1) Playoff Game
Jan. 3 '82 Jan. 10 '82 Jan. 24 '82	Buffalo San Diego San Francisco	27-7	W	AFC Divisional Playoff AFC Championship Super Bowl XVI at Pontiac, Mich
Date	Opponent	1982 Score	Season W-L	(0-1) Playoff Game
Jan, 9 '83	New York Jets	17-44 .	L	AFC First-Round Playoft
Date	Opponent	1988 Score	Season W-L	(2-1) Playoff Game
Dec. 31 Jan. 8 '89 Jan. 22 '89	Seattle Buffalo San Francisco	21-10	W	AFC Divisional Playoff AFC Championship Super Bowl XXIII at Miami, Fla.
Date	Opponent	1990 Score	Season W-L	(1-1) Playoff Game
Jan. 6 '91 Jan. 13 '91	Houston @L.A. Raiders			AFC Wild Card Playoff AFC Divisional Playoff

BENGALS HISTORY

BENGALS ALL-TIME RESULTS VS. 1997 OPPONENTS

PRESEASON

DETROIT LIONS

August 8 at Detroit

Bengals Lead Preseason Series 14-13-0

SITE	SCORE
Cincinnati	Detroit 31, Cincinnati 14
Detroit	Cincinnati 31, Detroit 24
Cincinnati	Cincinnati 28, Detroit 20
Detroit	
Cincinnati	Cincinnati 27, Detroit 14
Cincinnati	Detroit 15, Cincinnati 10
Detroit	Cincinnati 30. Detroit 20
Cincinnati	Detroit 27. Cincinnati 23
Detroit	Detroit 34, Cincinnati 7
Cincinnati	Cincinnati 35. Detroit 14
Detroit	
Cincinnati	Detroit 30, Cincinnati 20
Detroit	
Cincinnati	Cincinnati 24. Detroit 7
Cincinnati	Detroit 26. Cincinnati 24
Detroit	Detroit 24, Cincinnati 20
	Cincinnati 38. Detroit 14
Cincinnati	Detroit 24, Cincinnati 17
	Cincinnati Detroit Cincinnati Cincinnati Detroit Cincinnati Cin

INDIANAPOLIS COLTS

August 1 at Indianapolis

Bengals Lead Preseason Series 5-1-0

YEAR	SITE	SCORE
1985	Indianapolis	
1992	Cincinnati	
1993	Indianapolis	
1994	Cincinnati	
1995		
1996	Cincinnati	

MINNESOTA VIKINGS

August 16 at Cincinnati

Preseason Series Tied 2-2-0

YEAR	SITE	SCORE
1976	Minnesota	Minnesota 23, Cincinnati 17
1977	Cincinnati	Cincinnati 26, Minnesota 7
1989	Minnesota	Minnesota 17, Cincinnati 10
1991	Cincinnati	Cincinnati 27, Minnesota 24 (07)

SEATTLE SEAHAWKS

August 22 at Cincinnati

Teams Have Not Met in Preseason

-214-

BENGALS DRAFT CHOICES 1968-97

1968					
RD.	PLAYER	POS.	COLLEGE	SEL. #	
1	Bob Johnson	C	Tennessee	2	
2	Bill Staley	DE/T	Utah State		
2a	Tom Smiley		Lamar Vanderbilt		
3	Gary Davis	QB	Vanderbilt		
3a	Paul Robinson		Arizona		
3b	Dale Livingston	K	Western Michigan Michigan State		
4	Jess Phillips	DB	Michigan State		
4a	Warren McVea	RB	Houston	109	
5	Dave Middendorf	G	Washington State Southern U.	. 112	
5a	Al Beauchamp	LB	Southern U.		
6	Howard Fest	T	Texas	139	
6a	Bill Kendricks	DT	. Alabama A&M	143	
60	John Neidert		Alabama A&M		
6c	Dewey Warren	QB	. Tennessee	155	
6d	Essex Johnson	RB	Grambling	156	
6e	Elmo Maples	WR	Southern U.	158	
6f			Jackson State		
6g	Monk Williams	BB	Arkansas A.M&N	163	
6h	.lim .lohnson	DB	South Carolina State	165	
7	Steve Smith	TE	Miami (Fla.)	166	
7a	Wes Bean	LB	Grambling	192	
8	Harry Gunner	LB	Oregon State	193	
8a	Ed Brantley	T	North Texas State	219	
9	Phil Johnson	DB	Long Beach State	220	
9a	Steve Hanrahan	DT	Weher State	246	
10	Wayne Patrick	RB		247	
10a	James Russell	TF	North Texas State	273	
11	Wally Scott	CB	Arizona	274	
11a	leff Banks	IB	Pacific	300	
12	Roh Trumov	TF	Utah	301	
12a	Harold Jones	T	Grambling	327	
13	Jamae Bivine	1 B	Grambling Texas Southern	200	
13a	Tod Washington	DD	San Diego State	254	
14	Loc Washington	DD	Iowa State		
14			Texas-El Paso		
144	Larvey Dalmore		Morgan State	100	
15a	harvey rainure	W/D	Minmi (Els.)	400	
16	Job Williame	DP	Miami (Fla.) Alcorn A&M	400	
10 16a	Brown Marks	LD .	Indiana	409	
16a 17			UCLA		
17a	Jon Walling	TE	Jackson State	430	
1/4	James Suntu manual		- Dackson Sigle	402	

RD.	PLAYER	POS.	COLLEGE	SEL. #
1	Greg Cook	QB	Cincinnati	
2	Bill Bergey	LB	Arkansas State	
3	Speedy Thomas	WB	Utah	
4	Clem Turner		Cincinnati	
234567	Guy Dennis	G	Florida	
6	Ken Riley		Florida A&M	
7	Royce Berry	DE	Houston Hawaii	
89	Tim Buchanan	LB	Hawaii	
9	Mike Stripling	np		
10	Steve Howell		Ohio State	
11	Mark Stewart		. Georgia	
12	Lonnie Paige	DT	North Carolina State	
13	Chuck Benson	WR	Southern Illinois	
14	Mike Wilson		Dayton	
15	Bill Shoemaker	PK	Stanford	
16	Bill Schmitt	LB	Missouri	
17	Terry Story		Georgia Tech	

(Draft Choices - cont'd)

1970

RD.	PLAYER	POS.	COLLEGE	SEL. #
1	Mike Reid	DT	Penn State	
2	Ron Carpenter	DT	North Carolina State	
3	Chip Bennett	LB	Abilene Christian	
4	Joe Stephen	G	Jackson State	
4a	Billie Haves			
5	None			
6	Sandy Durko	S	Southern California	
7	Lemar Parrish	CB	. Lincoln U. (Mo.)	
6 7 8 9	Bill Trout	DT	Miami (Fla.)	
9	Bill Bolden	HB	UCLA	
10	Nick Roman	LB	. Ohio State	
11	Sam Wallace	LB	Grambling	
12			, Ohio Wesleyan	
13			. U.S. International	
14	Joe Johnson	WR	Johnson C. Smith	
15			Alcorn A&M	
16	Larry Ely	LB	lowa	
17			Washington	

1971

RD.	PLAYER	POS.	COLLEGE	SEL. #
1	Vernon Holland	Τ.	Tennessee State	. 15
2	Steve Lawson	G	Augustana (III.) Boston College	
3	Ken Anderson	QB .	Augustana (III.)	
4	Fred Willis	RB	Boston College	
5	Arthur May	DE	Tuskegee	
6	None			
7	Neal Craig		Fisk	
8	Fred Herring	CB	Tennessee State	
7 8 9 10	Gary Gustafson	LB	Montana State	223
10	Jack Stambaugh	G	Oregon	
11 12 13	Ed Marshall		Cameron	
12	J. Rod Havden	DE	Memohis State	
13	David Knapman		Central Washington	
14	Irvin Mallory	DB	Virginia Union	353
14 15	Bob Thomas	BB	Arizona State	379
16	Mark Debevc	LB.	Ohio State	405
17	Sam Pearson		Western Kentucky	

RD.	PLAYER	POS.	COLLEGE	SEL. #
1	Sherman White	DE	California	
2	Tommy Casanova		Louisiana State	
3	Jim LeClair	LB	North Dakota	54
4	Bernard Jackson		Washington State	
2345	Tom DeLeone	C.	Ohio State	106
6	None			
7	Steve Conley	LB/RB	Kansas	158
7 8 9	Dan Kratzer	WR	Missouri Valley	185
9	Stan Walters	T	Syracuse	
10	Brian Foster	CB	Colorado	237
11	Kent Pederson	TE	. Cal-Santa Barbara	
12	Rick Wegis	S	. Cal Poly-SLO	
13	James Hamilton	P/QB	Cal Poly-SLO Arkansas State	
14	Steve Porter	WB	Indiana	341
15	Hosea Minnieweather	DT	Jackson State	366
16	John Wiegmann	WR		
17	Dave Green		. Ohio U.	418

	1973				
RD.	PLAYER	POS.	COLLEGE	SEL. #	
1	Isaac Curtis	WR	San Diego State		
23	Al Chandler Tim George	W/P	Oklahoma	43	
4	None	······ WD			
5	Bob McCall	PP	Arizona	121	
6	Bob Jones	no	Virginia Union	146	
7	Bob Maddox	DT/DC	Erecthura State	140	
8	Joe Wilson	DI/DE	Holy Cross	100	
9	John Dampeer	G	Notre Dame		
10	Lenvil Elliott	DD	NE Miscouri Stato	040	
11	William Montgomery	nD	Marahauna (Ca)		
12	Boobie Clark	RR	Rethung Conkman	202	
13	Brooks West	DT	Tavar, El Daco	207	
14	Hurles Scales	DR	North Tayas State	250	
15	Ted McNulty	OR	Indiana	380	
16	Harry Unger	RR	Auborn	405	
17	Wayne Estabrook	OB	Whittier	400	
	wayno colabrook	197			
-	DIAVED	POS.	4 COLLEGE	0.51	
RD.	PLAYER			SEL. #	
1	Bill Kollar	IIII III III III	Montana State		
2	Charlie Davis		Colorado		
3	Dave Lapham	manual u	Syracuse		
3a	Evan Jolitz	LB	Cincinnati		
4	Mike Boryla		Stanford		
4a	Daryl White Richard Williams	G.	. Nebraska		
40	Richard Williams	WR	Abilene Christian		
5	Haskel Stanback		lennessee	114	
5a	Richard Bishop		Louisville	12/	
6	Robin Sinclair		Washington State		
6a	William Bryant		Grambling	153	
7	Ken Sawyer		. Syracuse		
8	John McDaniel	WH	. LINCOIN		
10	Ed Johnson Chuck Herd	WD	Southern Methodist .	231	
	Chuck Held	mum yvn m			
11	Ed Kezirlan		Venice (Ohio)	200	
12	Rudy McClinon	LINIT DB			
13 14	IEG JOINOV	LD			
	Mike Phillips Isaac Jackson	DD DD	Cornell		
15	Dand Plahoo				
16 17	Daryl Bishop Jim Smith	RB	North Carolina Centra	410	
		197			
RD.	PLAYER	000	COLLEGE	SEL. #	
1	Glenn Cameron	18	Florida	14	
2	Al Krevis Gary Burley	T	Boston College	30	
3	Gary Burley	DE	Pittsburgh	55	
3a	Gary Sheide	QB	Brigham Young	64	
3b	Bo Harris		Louisiana State		
4	Stan Fritts	BB	North Carolina State	97	
5	Pat McInally	P/WR	Harvard		
5a	Jeff West	P/TE	Cincinnati	122	
6	Tom Shuman				
.6a	Rollen Smith				
7	Chris Devlin	LB	Penn State		
8	Ricky Davis		Alabama		
9	Greg Dubinetz		Yale		
9a	Lotell Williams	. WR/RB	Virginia Union		
10	Rocky Felker	QB	Mississippi State		
11	Marvin Cobb	CB	Southern California		
12	Jack Novak		Wisconsin		
13	Ron Rosenberg	LB	Montana		
14	Frank Haywood	DT	. North Carolina State		
15	Grea Enright	PK	Southern Oregon		
1.5	MICH MITHING	sellinet			
16	Frank Haywood Greg Enright John Tuttle Elvin Charity	WR	Kansas State		

BENGALS HISTORY

(Draft Choices - cont'd)

1976

RD.	PLAYER	POS.	COLLEGE	SEL. #
1	Billy Brooks		. Oklahoma	mumu 11
ta	Archie Griffin		Ohio State	
2	Glenn Buinoch		Texas A&M	
2a	Chris Bahr	PK	Penn State	
3	Danny Reece	DB	Southern California	
3a	Requie Williams	LB	Dartmouth	
4	Tony Davis	RB	. Dartmouth Nebraska	106
4a	Greg Fairchild	T/G	Tulsa	
5	Willie Shelov	UB/WB	RUEDELA	1.38
5a	Scott Perry	DB	Williams	147
6	Orlando Nelson	TF	Utah State	176
7	Bob Bateman	0B	Brown	187
7a	Pete Rome	DB	Miami (Ohio)	192
70	Ken Kuhn	IB	Ohio State	205
8	Ron Hunt	T	Oregon	232
9	Lonnie Allgood	WR	Syracuse	250
10	Tom Klahan	K	Ohio State	297
11	Malvia Morgan	DR	Mississippi Valley State	31/
12	loo Dalo Harrie	WP	Alabama	340
13	Due Dale Hallis	DD	Miami (Ohio)	271
14	Crog Colomon	D/DV	a Florida A&M	200
	Greg Coleman	OP	a FIUTUR AGIVI	
15			Indiana (Pa.)	
16	George Demopoulos		Miami (Fla.)	
17	Scott Dannelley	1/G	Ohio State	

RD.	PLAYER	POS.	COLLEGE	SEL. #
1	Eddie Edwards	DT	Miami (Fla.)	
1a	Wilson Whitley		Houston	
1b	Mike Cobb		Michigan State	
2	Pete Johnson	RB	Ohio State	
3	Mike Voight		North Carolina	
4	Rick Walker	TE.	UCLA	
4a	Mike Wilson	T.	Georgia	
4b	Jerry Anderson	СВ	Oklahoma	
5	Ray Phillips		Nebraska	
	Tom Duniven	OB	Texas Tech	
7	Louis Breeden	DB.	North Carolina Central	187
7a	Jim Corbett	TE.	Pittsburgh	
8	Jose Saint-Victor	G	Pittsburgh Syracuse	214
9	Willie Zachary	WB	Central State (Ohio)	245
9 10	Bob Bialik	P	Hillsdale (Mich.)	272
11	Joel Parrish	G	Georgia	292
11a	Carl Allen	DB	Southern Mississipni	299
12	Alex Percival		Southern Mississippi . Morehouse (Ga.)	
		197	8	
-	DI AVED	000	0011505	0.01 #

RD.			COLLEGE	
1	Ross Browner		Notre Dame	
1a	Blair Bush		Washindlon	16
2	Ray Griffin	CB	. Ohio State	
2a	Deacon Turner	RB	. San Diego State	45
3	led vincent	and the second s	wichila Slate	
3a	Don Bass		Houston	
4	Dennis Law	WR	East Tennessee State	99
5			Kansas	
5a	Rob Hertel	OB	Southern California	131
6	Steve Geise	RB	Penn State	155
7	Joe Branson		Livingstone (N.C.)	182
7a	Danny Bass		Elon (N.C.)	193
8	Bill Miller	T.,	Western Illinois	211
9			Wichita State	
8 9 10			Penn State	
11	Calvin Prince	RB	Louisville	293
11a	Mark Donahue	G	. Michigan	294
12	Kim Featsent		Kent State	

RD.	PLAYER	POS.	COLLEGE	SEL. #
1	Jack Thompson	QB	Washington State	
ta	Charles Alexander		Louisiana State	12
2	Dan Ross	TE	Northeastern	
23	Barney Cotton	G	Nebraska	
4	James White	DT	. Albany State	
4a	Vaughn Lusby		Arkansas	91
5 6 7	Casey Merrill	DE	Cal-Davis	
6	Steve Kreider	WR	Lehigh	139
7	Max Montoya	T	UCLĂ	
8	Howie Kurnick	LB	Cincinnati	
8 9 10	Scott Burk	S	Oklahoma State	
	Nathan Poole		Louisville	
11	Ken Bungarda	DE	Missouri	
12	Jim Browner	S	Notre Dame	

RD.	PLAYER	POS.	COLLEGE	SEL. #
1	Anthony Munoz	Τ.	Southern California	3
2	Kirby Criswell		Kansas	31
3	Rod Horn		. Nebraska	
456	Bill Glass	G	Baylor	
5	Brvan Hicks		McNeese State	113
6	Jo Jo Heath	KR/DB	. Pittsburgh	
6a	Andrew Melontree	LB	Baylor	
7	Ron Simpkins	LB	Michigan	
7a	Gary Don Johnson	DT	Baylor	
8			Florida State	
9	Greg Bright	S	Morehead State	
10	Sandro Vitiello	К	Massachusetts	
11	Alton Alexis	WR	Tulane	
12	Mike Wright	QB	Vanderbilt	

PLAYER	POS.	COLLEGE	SEL. #
David Verser	WR	Kansas	
Cris Collinsworth		Florida	
John Simmons	CB	Southern Methodist	
Jeff Schuh	LB	Minnesota	
Bobby Kemp	S	Cal State-Fullerton	
Jim Hannula	OL	Northern Illinois	229
Samoa Samoa		Washington State	
Hubert Simpson	RB	Tennessee	
Robert Jackson	S	Central Michigan	
Mark O'Connell	QB/K	Ball State	
	David Verser Cris Collinsworth John Simmons Guy Frazier Benjie Pryor Rex Robinson Jeff Schuh Bobby Kemp Jim Hannula Samoa Samoa Hubert Simpson Robert Jackson	David Verser WR Cris Collinsworth WR John Simmons CB Guy Frazier LB Benjie, Pryor TE Rex Robinson PK Jeff Schuh LB Bobby Kemp S Jim Hannula OL Samoa Samoa RB Rubert Jickson S	PLAYER POS. COLLEGE David Verser WR Kansas Cris Collinsworth WR Florida John Simmons CB Southern Methodist Guy Frazier LB Wyoming Benjie Pryor TE Pittsburgh Rex Robinson PK Georgia Jeft Schuh LB Minnesota Bobby Kemp S Cal State-Fullerton Jim Hannula OL Northern Illinois Samoa Samoa RB Washington State Hubert Simpson RB Central Michigan Mark O'Connell OB/K Ball State

BENGALS HISTORY

RD.	PLAYER	POS.	COLLEGE	SEL. #
1	Glen Collins	DE	Mississippi State	
2	Emanuel Weaver	NT	South Carolina	
3			Tulane	
4			Texas	
23456789			Washington State	
6			Grambling	
7	Ben Needham	LB	Michigan	
8	Kari Yli-Renko	T	Cincinnati	
9	James Bennett	WR	Northwestern State (La.) .	250
10	Larry Hoque	CB	Utah State	
11			Idaho	
12	Dan Feraday	QB	Toronto	

(Draft Choices - cont'd)

1983 SEL. # RD. PLAYER POS. COLLEGE 25 Dave Rimington C Nebraska 1 53 Washington Jimmy Turner CB UCLA 81 3 Steve Maidlow LB ... Jeff Christensen QB ______ Kiki DeAyala LB ______ Michigan State 109 4 5 6 Texas Larry Kinnebrew RB Tennessee State 165 6a 7 8 Illinois 221 Stanley Wilson RB 248 9 Oklahoma..... 11 12 Andre Young LB Bowling Green

1984

Cincinnati traded No. 1 selection to New England for the Nos. 16 & 28 picks. Cincinnati had obtained the No. 1 pick from a 1983 trade of QB Jack Thompson to Tampa Bay.

RD.	PLAYER	POS.	COLLEGE	SEL. #
1	Ricky Hunley		Arizona	
1a	Pete Koch	DE	Maryland	
1b	Brian Blados	OL	North Carolina	
2	Boomer Esiason	QB	Maryland	38
23	Stanford Jennings		Furman	
4	John Farley		Cal State-Sacramento	
4 5	Barney Bussey	DB	South Carolina State	
67			Arizona State	
7			New Mexico State	
89	Bruce Reimers		Iowa State	
9			Holy Cross	
10	Aaron Jackson	LB	North Carolina	262
10a	Brent Ziegler		Syracuse	
11	Steve McKeaver	RB	Syracuse Central State (Okla.)	
12	Steve Racquet	LB .	Holy Cross	

1985

RD.			COLLEGE	
1	Eddie Brown		Miami (Fla.)	
1a	Emanuel King	LB	Alabama	
2	Carl Zander			
3	Sean Thomas	CB	Texas Christian	
4	Anthony Tuggle	CB	. Nicholls State	
4			Texas	
5a			Mississippi	
6 6a			Northeastern	
6a	Keith Lester	TE	Murray State	
7	Kim Locklin	RB	New Mexico State	172
7a			Texas Tech	
			lowa	
89			Northwestern	
10			Syracuse	
11			Mississippi College	
12			New Mexico State	

EXPLOSION OF THE DECADE

The Bengals amassed a club-record 621 yards net offense in a 52-21 victory over the New York Jets on Dec. 21, 1986. No NFL team has since matched that total in a regulation-time game. The only higher output came in an overtime game in 1990, as Washington produced 676 yards in a 41-38 victory over Detroit.

- 220 -

RD.	PLAYER	POS.	COLLEGE	SEL. #
1	Joe Kelly	LB	Washington	
1a	Tim McGee	WR	Tennessee	
23	Lewis Billups	CB	North Alabama	38
3	Jim Skow	DF	Nebraska	58
3a	Mike Hammerstein	DE	Michigan	
3b	David Fulcher		Arizona State	
4	Eric Kattus		Michigan	
4a	Doug Gaynor	QB	Cal State-Long Beach	99
5	Leon White		Brigham Young	
5 6 7 8	Gary Hunt		Memphis State	152
7	Pat Franklin	RB	Southwest Texas State	177
	David Douglas	T	Tennessee	
9	Cary Whittingham	LB	Brigham Young	
10	Jeff Shaw	NT	Salem College	
11	Tim Stone	T	Kansas State	289
11a	Tom Flaherty	LB	Northwestern	294
12	Steve Bradley	QB	Indiana	

RD.	PLAYER	POS.	COLLEGE	SEL. #
1	Jason Buck	DE	Brigham Young	
2	Eric Thomas	CB	Tulane	
3			Indiana	
3 3a	Skip McClendon	DE	Arizona State	
4	Jim Riggs	TE .	Clemson	103
45			Kentucky	
5a			Arkansas	
6	Sonny Gordon	FS .	Ohio State	157
7	Chris Thatcher		Lafayette	188
6 7 8 9 10	Solomon Wilcots	CB	Colorado	215
9	Craig Raddatz	LB	Wisconsin	242
10	David McCluskey	RB	Georgia	269
	Jim Warne	Τ.	Arizona State	296
12			West Virginia	
12	addin Honnibia unitant	Intraction IID in	as west virginia	

RD.	PLAYER	POS.	COLLEGE	SEL. #
1	Rickey Dixon	CB	. Oklahoma	
2	Elbert "Ickey" Woods		Nevada-Las Vegas	
3	Kevin Walker	LB	. Maryland	
4	David Grant	NT	. West Virginia	
123456	Herb Wester	T	lowa	
6	Paul Jetton			
7	Rich Romer			
89	Curtis Maxey	NT	. Grambling	
9	Brandy Wells			
10	Ellis Dillahunt	DB	East Carolina	
11	Paul Hickert	K	Murray State	
12	Carl Parker	WR	. Vanderbilt	

Cincinnati traded the No. 27 selection to Atlanta for the Nos. 35, 89 & 256 picks.

RD.	PLAYER	POS.	COLLEGE	SEL. #
1	None		August and a	
2	Eric Ball		UCLA	
2 2a			Arkansas	
3	Erik Wilhelm		Oregon State	
4	Kerry Owens	LB	Arkansas	
4a	Rob Woods	T	Arizona	
5	Natu Tuatagaloa	NT	California	
56	Craig Taylor	RB	West Virginia	
7	Kendal Smith	WR	Utah State	194
89	Chris Chenault		Kentucky	
9	Richard Stephens	T	Tulsa	
10	Cornell Holloway		Pittsburgh	
10a	Bob Jean	QB	New Hampshire	
11	Dana Wells	NT	Arizona	
12	Scott Jones			

BENGALS HISTORY

(Draft Choices - cont'd)

	-	-	-	
-	n	n	n	
	u	9		

RD.	PLAYER	POS.	COLLEGE	SEL. #
1	James Francis	LB	Baylor	
2	Harold Green		South Carolina	
3456	Bernard Clark	LB	Miami (Fla.)	
4	Mike Brennan	ummun This	Notre Dame	
5	Lynn James	WR	Arizona State	
6	Don Odegard	CB	Nevada-Las Vegas	
7	Craig Ogletree	LB	Auburn	
8	Doug Wellsandt	TE	Washington State	204
9	Mitchell Price		Tulane	
10	Eric Crigler	T	Murray State	
11	Tim O'Connor	T	Virginia	
12	Andre Riley	WR	Washington	

1991

RD.	PLAYER	POS.	COLLEGE	SEL. #
1	Alfred Williams		Colorado	18
1234	Lamar Rogers	DE	Auburn	
3	Bob Dahl	DE	Notre Dame	
4	Donald Hollas	QB	Rice	
4a	Rob Carpenter	WR	Svracuse	
567	Mike Arthur	C	Texas A&M	
6	Richard Fain		Florida	
7	Fernandus Vinson		. North Carolina State	
8 9 10	Mike Dingle	RB	South Carolina	
9	Shane Garrett	WR	Texas A&M	
10	lim Lavin	G/T	Georgia Tech	
11	Chris Smith		Brigham Young	
12	Antoine Bennett	CB	Florida A&M	

1992

Cincinnati traded the No. 5 selection to Washington for the No. 6 & No. 28 picks.

RD.	PLAYER	POS.	COLLEGE	SEL. #
1	David Klingler	QB	. Houston	
1a	Darryl Williams	S	. Miami (Fla.)	
	Carl Pickens		Tennessee	
3			Troy State	
23456	Ricardo McDonald	LB	. Pittsburgh	
5	Craid Thompson	TE	North Carolina A&T	
6	Chris Burns	DE	. Middle Tennessee State	
7	Lance Olberding	T	lowa	
8	Roosevelt Nix		. Central State (Ohio)	
9	Ostell Miles	RB	. Houston	
8 9 10	Horace Smith	CB	. Oregon Tech	
11	John Earle	OL	Western Illinois	
12	Eric Shaw	LB	. Louisiana Tech	

1993

RD.	PLAYER	POS.	COLLEGE	SEL. #
1	John Copeland	DE	Alabama	
2	Tony McGee	TE	. Michigan	
3	Steve Tovar	LB	Ohio State	
3a	Ty Parten	DT	. Arizona	
4	Marcello Simmons		Southern Methodist	
5	Forey Duckett	CB	Nevada-Reno	
67	Tom Scott		East Carolina	
7	Lance Gunn		Texas	
8	Doug Pelfrey	K.,	Kentucky	

RD.	PLAYER	POS.	COLLEGE	SEL. #
1	Dan Wilkinson	DT	. Dhio State	1
2 3 3a	Darnay Scott	WR	San Diego State	
3	Jeff Cothran		. Ohio State	
3a	Steve Shine	LB	Northwestern	
4	Corey Sawyer	CB	Florida State	
5	Trent Pollard	T	Eastern Washington	132
6	Kimo von Oelhotten	DT	Boise State	
6a	Jerry Reynolds	T.,	Nevada-Las Vegas	
7	Ramondo Stallings	DE	. San Diego State	

222 -

Cincinnali traded the No. 5 & No. 36 selections to Carolina for the No. 1 pick.

RD.	PLAYER	POS.	COLLEGE	SEL. #
1234	Ki-Jana Carter	RB	Penn State	
2	None			
3	Melvin Tuten		Syracuse	
4	Sam Shade		Alabama	102
5	David Dunn			
67	Ryan Grigson	Τ	Purdue	175
7	John Walsh	OB	Brigham Young	

1996

RD.	PLAYER	POS.	COLLEGE	SEL. #
1	Willie Anderson	T.,	Auburn	
234	Marco Battaglia	TE	Rutgers	
3			_ Illinois	
4	Jevon Langford	DE	Oklahoma State	108
5			Colorado State	
5	Tom Tumulty	LB.	Pittsburgh	178
7	Rod Jones	G/T	Kansas	
		100	7	

1997

RD.	PLAYER	POS.	COLLEGE	SEL. #
1	Reinard Wilson	LB	Florida State	14
2	Corey Dillon		. Washington	
23	Rod Payne	C	. Michigan	
4	Tremain Mack	Ś	. Miami (Fla.)	
5	Andre Purvis	NT	. North Carolina	144
5 6			West Virginia	
7	William Carr	NT	Michigan	

THE LONGEST SHOTS

The latest-drafted player ever to make the Bengals roster for a regular-season game was placekicker/punter **Dave Green** of Ohio University.

Green was the 418th selection in the 1972 draft, taken in the 17th round. He didn't make the roster in '72, and had a brief stint (no games played) with Houston in '73 before being re-acquired by Cincinnati.

Green played for the Bengals in 1974-75, scoring 70 points and averaging 40.1 yards on 134 punts. He was acquired by Tampa Bay in 1976, and stayed in the NFL through 1979.

The latest-drafted player ever to make the Bengals roster in the same season of his selection was RB **Ted Washington** of San Diego State. Washington was the 354th selection in 1968, a 13th-round pick. He played in the NFL only in 1968.

Though not among the very latest draft picks in team history, tight end/wide receiver **Bob Trumpy** of Utah stands out most for the way he exceeded the potential accorded him by the pro football world on draft day. Trumpy was the 301st selection in the 1968 draft, a 12th-round pick. He went on to play 10 years with Cincinnati (1968-77) and played in the Pro Bowl following the 1970 and '73 seasons.

Two notably successful late draftees on recent Bengals teams are tackle **Joe Walter** of Texas Tech and kicker **Doug Pelfrey** of Kentucky. Walter, who can log a 13th season with the Bengals in 1997, was a 7th-round pick in 1985, the 181st player selected. Pelfrey who enters the 1997 season with the NFL career record for field goal accuracy, was an 8th-round choice in 1993, the 202nd player selected.

BENGALS ALUMNI LIST 1968-96

SCHOOL	PLAYERS
Abilene Christian	2
Alabama A&M	1
Albany State (Ga.)	1
Albany State (Ga.) Alcorn State (Alcorn Al	2.645
Appalachian State	3(1V1)1
Appalacillari State	A
Arizona	
Arizona State	
Arkansas	
Arkansas A,M&N Arkansas State	2
I THE REAL PROPERTY OF THE PARTY OF THE PART	
Auburn	
Augustana (III.)	
Augustana (S.D.)	
Ball State	
Baylor Bethune-Cookman	
Boise State	
Boston College	
Boston U.	
Bowling Green	
Brigham Young	
Buffalo	
California	
Cal State-Fullerton	2
Cal State-Long Beach	
Cal State-Sacramento	
Cameron	
Carroll College Carson-Newman	
Carson-Newman	
Catawba	
Central Michigan	
Central State (Ohio)	
Central State (Okla.)	
Chico State	
Cincinnati	
Clemson	
Colorado	
Colorado State	
Dartmouth	1
Davidson	T.
Dayton	
Duke	
Earlham College	
East Carolina	
East Tennessee State .	1
Eastern Illinois	
Eastern Michigan	
Eastern Washington	
Evansville	
Findlay	
Fisk	
Florida	
Florida A&M	
Florida State	
Fresno State	
Frostburg State	1
Furman	
Georgia	
Grambling	
Harvard	
Hawaii	1
Holy Cross	
Houston	

SCHOOL	PLAYERS
Howard Payne	
Idaho	
Illinois	
Indiana	
lowa	
Iowa State	
Jackson State	
Jacksonville State	1
Johnson C. Smith	1
Kansas	7
Kansas State	3
Kent State	
Kentucky	4
Lamar	
Langston	Charles and a second se
Lehigh	2
Liberty	1
Lincoln	2
Los Angeles State	2
Louisiana State	5
Louisiana Tech	2
Louisville	Δ.
Maine	2
Mankato State	1
Marshall	
Maryland	
Massachusetts	
McMurry	
McNeese State Memphis (Memphis S	
Memphis (Memphis 5	(ale)Z
Miami (Fla.)	······································
Miami (Ohio) Michigan	
Michigan	
Michigan State	
Michigan Tech Middle Tennessee Stat Miles College	anna anna anna anna anna anna anna ann
Middle Tennessee Stat	e
Millikin	T mannen 1
Minnesota	
Mississippi	2
Mississippi Mississippi State Mississippi Valley Sta	
Mississippi Valley Sta	te 3
Missouri Montana	
Montana State	
Morehead State	
Nebraska	
Nevada-Las Vegas	
Nevada-Reno	
New Mexico State	
New York Tech	
North Alabama	
North Carolina	
North Carolina A&T	
North Carolina Central	
North Carolina State	
North Dakota	1
North Dakota State	
Northeast Missouri St	
Northeastern	1
Northern Illinois	
Northern Michigan	
Northwestern	
Northwestern Oklahon	18

SCHOOL

PLAYERS

SCHOOL	FLATENS
Northwestern State (La.)	
Notre Dame	
Ohio State	
Ohio U.	
Ohio Wesleyan	1
Oklahoma	6
Oklahoma State	
Oregon	
Oregon Oregon State	
Pacific	
Penn State	
Pittsburgh	
Portland State	
Princeton	
Purdue	
Rice	
Rutgers	
Samford	
San Diego State	
San Jose State	
South Carolina	
South Carolina State	
South Dakota	
Southern Arkansas	2
Southern California	
Southern Illinois	
Southern Methodist	
Southern Mississippi Southern U. Southwest Texas State	
Southern U.	
Southwest Texas State	
Stanford	
Syracuse	6
Taylor	
Temple	1
Tennessee	
Tennessee State	

SCHOOL	PLAYERS
Texas	
Texas A&I	1
Texas A&M	
Texas Christian	
Texas Southern	1
Texas Tech	
Toledo	
Troy State	
Tufts	
Tulane	
Tulsa	ummumm 1
UCLA	
Union (N.Y.)	1
United States Internation	
Utah	
Utah State	
Vanderbilt	
Virginia	
Virginia Tech	
Virginia Union	
Wake Forest	
Washington	
Washington State	
West Chester	
West Virginia	
Western Illinois	
Western Kentucky	
Western Michigan	
Wichita State	
Williams	1
Wisconsin	
Wooster	
Wyoming	1
Xavier (Ohio)	
Yale	
No college	

NITTANY LION INVASION

The Bengals welcomed three former Penn State players to their first year in stripes in 1996, making the Nittany Lions only the second college program to claim 10 player entries on the Bengals' all-time roster. The new additions from Penn State were RB Ki-Jana Carter, DT Tim Johnson and FB Brian Milne.

Ohio State, with strong historical ties to Bengals founder Paul Brown, continues to lead the Bengals' Alumni List. Fifteen former Buckeyes have worn Bengals colors and been on active status for at least one regular-season or playoff game day.

Twenty schools, including the University of Cincinnati and Miami of Ohio, have provided seven or more players to the Bengals. The leaders:

-225 -

Ohio State 15	
Penn State 10	
Arizona State	
Auburn 9	
Florida 8	
Houston 8	
West Virginia 8	
Cincinnati7	
Colorado7	
Kansas 7	

Miami (Fla.)	7
Miami (Ohio)	7
Michigan	7
Nebraska	7
Pittsburgh	7
San Diego State	7
Southern California	7
Tennessee	7
Tennessee State	
Washington State	7

BENGALS ALL-TIME ROSTER

Note: To be eligible for the all-firme roster, a player must have been on the active roster for at least one regular season or postseason game day.

NAME	POSITION	YEARS	COLLEGE
	144 C 14	- A	
Adams, Doug	IB	1971-74	Ohio State
Alexander, Charles		1979-85	Louisiana State
Alexis, Alton	WR	1980	Tulane
Ambrose, Ashley	CB	1996	Mississippi Valley Stat
		1970	Evansville
Amsler, Martin			
Anderson, Jerry	00	1977	Oklahoma
Anderson, Ken		1971-86	Augustana (III.)
Anderson, Willie		1996	Auburn
Archer, Dan		1968	Oregon
Aronson, Doug	G	1987	San Diego State
Arthur, Mike		1991-92	Texas A&M
Avery, Ken	LB	1969-74	So. Mississippi
	-	- B —	
Baccaglio, Martin.	DE	1968-70	San Jose State
Bacon, Coy	DE	1976-77	Jackson State
Bahr, Chris		1976-79	Penn State
Bailey, Thomas	WR	1995	Auburn
Ball, Eric	RB/KB	1989-94	UCLA
Banks, Estes	BB	1968	Colorado
Barber, Chris		1987-89*	North Carolina A&T
Barber, Mike	WR	1990-91	Marshall
Barker, Leo	1 B	1984-91	New Mexico State
Dainel, Louissin	M/D/TE	1978-81	Houston
Bass, Don	TE		
Battaglia, Marco	DD	1996	Rutgers
Battle, Ralph	UB	1984	Jacksonville State
Beauchamp, Al		1968-75	Southern U.
Bell, Leonard		1987	Indiana
Benjamin, Ryan		1993	Pacific
Bennett, Antoine	СВ	1991-92	Florida A&M
Bennett, Ben	QB	1987	Duke
Bentley, Ray	LB	1992	Central Michigan
Bergey, Bill		1969-73	Arkansas State
Berry, Royce		1969-75*	Houston
Berthusen, Bill	DE	1987	Iowa State
Bieniemy, Eric	BB	1995-96	Colorado
Billups, Lewis	CB	1986-91	North Alabama
Blackman, Ken	G	1996	Illinois
Blackwood, Lyle	S	1973-75	Texas Christian
Blados, Brian	G/T	1984-91	North Carolina
Blake, Jeff	08	1994-96	East Carolina
			Indiana
Borders, Nate		1987	
Boyarsky, Jerry	UI CONCORDINA	1982-85	Pittsburgh
Brabham, Dan	LB	1968	Arkansas
Bradley, Chuck		1993	Kentucky
Brady, Ed	LE LB	1986-91	Illinois
Braham, Rich		1994-96*	West Virginia
Braxton, David	LB	1994	Wake Forest
Breech, Jim		1980-92	California
Breeden, Louis		1978-87	N. Carolina Central
Breen, Adrian	QB	1987	Morehead State
Brennan, Brian	WR	1992	Boston College
Brennan, Mike		1990-91	Notre Dame
Bright, Greg	S	1980-81	Morehead State
Brilz, Darrick		1994-96	Oregon State
Brim, Mike		1993-95	Virginia Union
Brooks, Billy		1976-79	Oklahoma
Brooks, James		1984-91	Auburn
Broussard, Steve .		1994	Washington State
		1995-96	Utah
	1/1-		Utall
Brown, Anthony			Arkansas A M&M
	DT	1975-76 1985-91	Arkansas A,M&N Miami (Fla.)

- 226 --

NAME POSITION	YEARS	COLLEGE
Brown, Ken WR	1987	Southern Arkansas
Brown, Tom WR	1987	Augustana (S.D.)
Browner, Jim	1979-80	Notre Dame
Browner, Ross DE	1978-86	Notre Dame
Brumfield, Scott G	1993-96	Brigham Young
Buchanan, Tim LB	1969	Hawaii
Buck, Jason DE	1987-90	Brigham Young
Buie, Drew WR	1972	Catawba
Bujnoch, Glenn G	1976-82	Texas A&M
Buncom, Frank LB	1968	Southern California
Burk, Scott	1979	Oklahoma State
Burley, Gary	1976-83	Pittsburgh
Burns, Jason	1995	Wisconsin
	1978-82	
Bush, Blair		Washington
Bussey, Barney S	1986-92	South Carolina State
	- C —	
Cadigan, Dave G	1994	Southern California
Cameron, Glenn LB	1975-85	Florida
Canale, Justin G	1969	Mississippi State
Carey, Richard	1989	Idaho
Carpenter, Ron DT/DE	1970-76	North Carolina State
Carpenter, Ron	1993	Miaml (Ohio)
Carroll, Wesley WR	1993	Miami (Fla.)
Carler, Carl	1990	Texas Tech
Carter, Ki-Jana	1995-96*	Penn State
Carter, Virgil	1970-73*	
Casanova, Tommy S/KR	1970-73	Brigham Young
		Louisiana State
Catchings, Toney LB	1987	Cincinnati
Chandler, Al	1973-74	Oklahoma Footore Michigan
Chapman, Clarence	1980-81	Eastern Michigan
Chomyszak, Steve, DT/DE	1968-73	Syracuse
Christensen, JeffQB	1983	Eastern Illinois
Clark, Bernard LB	1990-91	Miami (Fla.)
Clark, Booble	1973-78	Bethune-Cookman
Clark, Bryan QB	1984	Michigan State
Clark, Wayne QB	1974	U.S. International
Cobb, Marvin S	1975-79	Southern California
Cobb, Mike TE	1977	Michigan State
Coleman, Al S	1969-71	Tennessee State
Collins, Andre LB	1995-96	Penn State
Collins, Gerald LB	1995	Vanderbilt
Collins, Glen DE	1982-85	Mississippi State
Collinsworth, Cris	1981-88	Florida
Conley, Steve	1972	Kansas
Cook, Greg QB	1969-74*	Cincinnati
Copeland, John DE	1993-96	Alabama
Corbett, Jim TE	1977-80	
Cornish, Frank DT	1977-80	Pittsburgh
Coslet, Bruce	1.2.1.1	Grambling
Colbran loff	1969-76	Pacific
Colhran, Jeff	1994-96	Unio State
Cotton, Barney G	1979	Nebraska
Cousino, Brad LB	1975	Miami (Ohio)
Grabtree, Eric WR	1969-71	Pittsburgh
Craig, Neal	1971-73	Fisk
Cupp, Keith	1987	Findlay
Curtis, Isaac WR	1973-84	San Diego State
	- D —	
Davidson, Kenny DE	1996	Louisiana State
Davis, Charlie	1974-75*	Colorado
Davis, Lee CB	1985	Mississippi
Davis, Oliver	1981-82	Tennessee State
Davis, Ricky S	1975	Alabama
Davis, Tony	1976-78	
DeAyala, Kiki LB	19/6-/8	Nebraska
	1986-87	Texas Obio State
loc coltoproid Allen	1332	Ohio State
		Obio Cista
DeGraffenreid, Allen WR DeLeone, Tom	1972-73 1969-72	Ohio State Florida

BENGALS HISTORY

227

NAME	POSITION	YEARS	COLLEGE
Dennis, Mark		1994	Illínois
DePaso, Tom	18	1978	Penn State
Derdsu, Tulli	10	1975-78*	Penn State
Devlin, Chris	LD		e paperer and the
Dillahunt, Ellis		1988	East Carolina
Dingle, Mike		1991-92*	South Carolina
Dinkel: Tom	LB	1978-83, 85	Kansas
Dixon, Gerald	LB	1996	South Carolina
Dixon, Rickey	DB	1988-92	Oklahoma
Dixun, nickey			
Donahue, Mark	Chiefer and Chiefe	1978-79	Michigan
Douglas, David		1986-88	Tennessee
Dressler, Doug		1970-74"	Chico State
Duckett, Forey	DB	1994	Nevada-Reno
Dunn, David	WR/KR	1995-96	Fresno State
Dunn, Paul	RR	1970	U.S. International
Durin, Faul			
Durko, Sandy	6	1970-72*	Southern California
Dyer, Ken	mutmutmut S	1969-71	Arizona State
	-	- E —	
Eaddy, James	NT	1987	New York Tech
Edwards, Eddie		1977-88	Miami (Fla.)
Elliott, Lenvil		1973-78	NE Missouri State
Ely, Larry	1 R	1970-71	lowa
Ely, Edity	I D	1222	Toledo
Elzey, Paul	LD	1968	141444
Erickson, Bernard .		1968	Abilene Christian
Ernst, Mike	QB	1973-74	Cal-Fullerton
Eslason, Boomer	QB	1984-92	Maryland
	-	- F	
Fain, Richard		1991	Florida
Fairchild, Greg	G	1976-77	Tulsa
Farlow John	DD	1984	Cal State-Sacrament
Farley, John	no no		
Fears, Willie		1987	Northwestern St. (La
Fenner, Derrick		1992-94	North Carolina
Fest, Howard	G/T	1968-75	Texas
Flaherty, Tom	18	1987	Northwestern
Fletcher, John	G	1987	Texas A&I
		2 · · · · · · · · · · · · · · · · · · ·	Certain a crac
Ford, Mike	u	1982	Southern Methodist
Francis, James		1990-96	Baylor
Franklin, Pat	RB	1987	Southwest Texas Sta
Frazier, Curt	CB	1968	Fresno State
Frazier, Guy	1 B	1981-84	Wyoming
Frier, Mike	DE	1992-94	
Filel, Ivike	UE		Appalachian State
Frisch, David		1993-94	Colorado State
Fritts, Stan		1975-76	North Carolina State
Fulcher, David		1986-92	Arizona State
Fulhage, Scott	P	1987-88	Kansas State
Fuller, Mike	S/PR	1981-82	Auburn
	-	- G —	
Gallery, Jim		1989	Minnesota
Garrett, John	WR	1989	Princeton
		1991-92*	
Garrett, Shane		1 C C 1 C C C C C C C C C C C C C C C C	Texas A&M
Gaynor, Doug	QB	1986	Cal State-Long Beac
Gehrke, Jack	WR	1969	Utah
George, Tim	WR	1973	Carson-Newman
Gibler, Andy	TE	1983	Missouri
Glass, Bill	G	1980	Baylor
Cardon Alen	D		
Gordon, Alex	LU	1991-93	Cincinnati
Graham, Kenny		1970	Washington State
Grant, Alan	CB	1993	Stanford
Grant, David	NT	1988-91	West Virginia
Graves, White		1968	Louisiana State
Crean Dave	1100 miles		
Green, Dave		1974-75	Ohio U.
Green, Harold		1990-95	South Carolina
Griffin, Archie		1976-83*	Ohio State
Griffin, James		1983-85	Middle Tennessee St.
Griffin, Jim	DE	1968	Grambling

- 228 -

NAME	POSITION	YEARS	COLLEGE
Guillory, John		1969-70	Stanford
Gunn, Lance	S	1993	Texas
Gunner, Harry	DE	1968-69	Oregon State
Gutierrez, Brock		1996	Central Michigan
	_	н —	
Haddix, Wayne	CB	1991	Liberty
Haffner, Mike		1971	UCLA
Hammerstein, Mil		1986-90*	Michigan
Hannula, Jim		1983	Northern Illinois
Hardy, Adrian	CB	1994-95	Northwestern St. (La
Hargrove, Jim	RB	1981	Wake Forest
Harmon, Ed		1969	Louisville
Harris, Bo		1975-82	Louisiana State
Harris, Jim		1971	Howard Payne
Harris, M.L.	TE	1980-85	Kansas State
Hayes, Jeff	D	1986	North Carolina
Headrick, Sherrill	I D		
		1968	Texas Christian
Hearst, Garrison		1996	Georgia
Heath, Jo-Jo		1980	Pillsburgh Obio State
lenson, Champ		1975	Ohio State
Herock, Ken		1968	West Virginia
Hertel, Rob		1978	Southern California
libler, Mike		1968	Stanford
licks, Bryan		1980-84*	McNeese State
till, Jeff	WR/KR	1994-96	Purdue
Hillary, Ira		1987-89	South Carolina
linkle, George	DE	1993	Arizona
olden, Steve	WR	1977	Arizona State
folifield, John		1989	West Virginia
folland, Vernon .	Turning	1971-79	Tennessee State
follas, Don	QB	1991-94*	Rice
Jolman, Rodney.	TE	1982-92	Tulane
Horn, Rod		1980-81	Nebraska
Horne, Greg	P	1987	Arkansas
Horton, Ray	CB	1983-88	Washington
Howe, Garry	NT	1993	Colorado
lundon, James	WR/KR	1996	Portland State
funt, Bobby	S. S. S.	1968-69	Auburn
Hunt, Gary	DB	1987	Memphis State
Hunt, Ron		1976-78	Oregon
		-1-	
nglis, Tim	L.B	1987-88	Toledo
	-	- J —	
Jackson, Bernard		1972-76	Washington State
lackson, Robert		1981-87, 89*	Central Michigan
lames, Lynn	WR	1990-91	Arizona State
lauron, Dick		1978-81"	Yale
lefferson, Kevin	LB	1994-95	Lehigh
lettries, Curtis	TE	1987	Louisville
lennings, Stanfor		1984-90	Furman
letton, Paul	C/G	1989-91	Texas
Johnson, Bill		1985-87	Arkansas State
lohnson, Bob		1968-79	Tennessee
Johnson, Donnell	J monomoni	1993	Johnson C. Smith
Johnson, Essex		1968-75	Grambling
Johnson, Jim		1969	South Carolina State
		1994	Clemson
Johnson, John	DE	1971-77	Indiana
		1988-96	Brigham Young
Johnson, Ken	P/K		
lohnson, Ken Iohnson, Lee		1987	Western Kentucky
Johnson, Ken Johnson, Lee Johnson, Mark	S	1987 1977-83	Ohio State
Johnson, Ken Johnson, Lee Johnson, Mark Johnson, Pele Johnson, Tim			Ohio State
Johnson, John Johnson, Ken Johnson, Lee Johnson, Mark Johnson, Pele Johnson, Tim Johnson, Walter .		1977-83	
Johnson, Ken Johnson, Lee Johnson, Mark Johnson, Pele Johnson, Tim Johnson, Walter . Joiner, Charlie	S FB DT DT WR	1977-83 1996	Ohio State Penn State
Johnson, Ken Johnson, Lee Johnson, Mark Johnson, Pete	S FB DT DT WR	1977-83 1996 1977	Ohio State Penn State Los Angeles State

BENGALS HISTORY

229

NAME	POSITION	YEARS	COLLEGE
Jonés, Dan		1993-95	Maine
Jones, Rod		1996	Kansas
			Southern Methodist
Jones, Rod		1990-96	
Jones, Roger		1994-96	Tennessee State
Jones, Scott		1989, 91	Washington
Jones, Willie Lee	DT/DE	1968, 70-71	Kansas State
Joseph, James	RB	1995	Auburn
	-	-к —	
Kalis, Todd	G	1995	Arizona State
Kattus, Eric		1986-91	Michigan
Kearney. Tim	LB	1972-74	Northern Michigan
Keeling, Rex		1968	Samford
Kellerman, Ernie	S	1972	Miami (Ohio)
Kelly, Bob		1968	New Mexico State
Kelly, Joe	IR	1986-89	Washington
Kelly, Mike	TC		and the second se
Kelly, IVIIKe	00	1970-72	Davidson
Kelly, Todd		1995-96	Tennessee
Kemp, Bobby		1981-86	Cal State-Fullerton
Kern, Don		1984-85	Arizona State
Kindricks, Bill	DT	1968	Alabama A&M
King, Charlie		1968-69	Purdue
King, Emmanuel	1.6	1985-88	Alabama
King, Joe	S	1991	Oklahoma State
Kinnebrew, Larry		1983-87	Tennessee State
Kink Dandu	1.0		
Kirk, Randy		1992-93	San Diego State
Klingler, David	UD DT	1992-95	Houston
Koch, Pete		1984	Maryland
Koegel, Vic	LB	1974	Ohio State
Kollar, Bill	In DI Internet	1974-76	Montana State
Kors, R.J.		1993	Cal State-Long Beach
Kozerski, Bruce	C/G/T	1984-95	Holy Cross
Kreider, Steve	WR	1979-86	Lehigh
Krevis, Al	T	1975	Boston College
Krumrie, Tim	NIC	1983-94	Wisconsin
Kurnick, Howie		1979-80*	Cincinnati
	_	-L	
Lamb, Ron	RB	1968-71	South Carolina
Langford, Jevon		1996	Oklahoma State
Lapham, Dave		1974-83	Syracuse
Lapitalli, Dave	VDAND		
Law, Dennis	NR/WPI	1978	East Tennessee State
Lawson, Steve		1971-72	Kansas
LeClair, Jim		1972-83	North Dakota
Levenseller, Mike .	WR	1979-80	Washington State
Lewis, Dave	P/QB	1970-73	Stanford
Linn, Jack		1993	West Virginia
Livingston, Dale	P/K	1968-69	Western Michigan
Logan, James	LB	1995	Memphis
Logan, Marc	RR	1987-88	Kentucky
Lusby, Vaughn	KR/CB	1979	Arkansas
		- M	
Maddox, Bob	DE	1974	Frostburg State
Maidlow, Steve		1983-84	Michigan State
Marica, Massimo		1987	Penn State
Manning, Aaron		1987	Iowa State
Manos, Sam		1987	Marshall
Marshall, Ed		1971	Cameron (Okla.)
Martin, Mike		1983-89	Illinois
Matlock, John		1968	Miami (Fla.)
Matson, Pat		1968-74	Oregon
Maxey, Curtis		1988	Grambling
Mayes, Rufus		1970-78	Ohio State
McCall, Ed	Will DC	1968 1987-91	Miles College
			attrans sign
McClendon, Skip McClure, Wayne		1968, 70	Arizona State Mississippi

(All-Time Roster - cont'd)

- 230 -

NAME	POSITION	YEARS	COLLEGE
McCluskey, David	RB	1987	Georgía
McDaniel, John	WR	1974-77	Lincoln
McDonald, Ricardo		1992-96	Pittsburgh
McGee, Tim		1986-92, 94-95*	
McGee, Tony		1993-96	Michigan
McGhee, Kanavis		1994	
			Colorado
McGill, Karmeeleyah		1993	Notre Dame
McInally, Pat	P/WB	1976-85	Harvard
McVea, Warren		1968	Houston
Meehan, Greg	WR	1987	Bowling Green
Melander, Jon	G	1992	Minnesota
Mellontree, Andrew	LB	1980	Baylor
Middendorf, Dave	G	1968-69	Washington State
Miles, Ostell		1992-93	Houston
Milne, Brian		1996	Penn State
Mitchell, Mack		1979	Houston
		12221	
Mitz, Alonzo	UE UE	1991-92	Florida
Montgomery, Cleotha	KH/HB	1980	Abilene Christian
Montoya, Max		1979-89	UCLA
Moore, Blake		1980-83	Wooster
Moore, Eric	T	1994	Indiana
Moore, Maulty		1975	Bethune-Cookman
Morabito, Tim		1996	Boston College
Morgan, Melvin		1976-78	Mississippi Valley St.
Morrison, Reece		1972-73	Southwest Texas State
Moyer, Ken	C/T		
Muhlmann, Haral		1989-94*	Toledo
Muhlmann, Horst		1969-74	none
Munoz, Anthony		1980-92	Southern California
Myers, Chip		1969-76	Northwestern Oklahoma
Myers, Greg	S	1996	Colorado State
Neal, Randy Neidert, John Niehott, Rob Nix, Robsevelt	LB 	1995-96 1968 1987 1992-93	Virginia Louisville Cincinnati Central State (Ohio)
Norseth, Mike	QB	1987-88	Kansas
Novak, Jack	TE	1975	Wisconsin
	-	- 0 -	
Obrovac, Mike	C/T	1981-83	Rowling Green
Oglachy Alked	DT		Bowling Green
Oglesby, Alfred	omanina MI	1995	Houston
Ogletree, Craig		1990	Auburn
Oliver, Louis		1994	Florida
Orlando, Bo	S	1996	West Virginia
	_	- P	C. 10 C. 10 C.
Park, Ernie	G	1969	McMurry
Parker, Carl		1988-89	Vanderbilt
Parrish, Lemar		1970-77	Lincoln
Parten, Ty		1993-95	Alizona
Peacock, Elvis	DD		Oklahoma
		1981	
Pelfrey, Doug	K	1993-96	Kentucky
Perreault, Pete		1968	Boston U.
Perry, Scott		1976-79	Williams
Peters, Frank		1969	Ohio U.
Peterson, Bill	LB	1968-72	San Jose State
Philcox, Todd	OB	1990	Syracuse
Phillips, Jess	BB/DB	1968-72	Michigan State
Phillips, Ray	IR	1977-78	Nebraska
Pickens, Carl	M/D	1992-96	Tennessee
Diokorina Clau	WD		1 TO 1 TO 1 TO 1 TO 1
Pickering, Clay		1984-85	Maine
Pillman, Brian		1984	Miami (Ohio)
Pleasant, Marguis		1987	Southern Methodist
	G	1987	Morehead State
Pollard, Trent	G/T	1994-96"	Eastern Washington
Poe, Bill Pollard, Trent Poole, Nathan Price, Mitchell	G/T RB	1994-96* 1979-80 1990-93	Eastern Washington

BENGALS HISTORY

NAME	POSITION	YEARS	COLLEGE
Pritchard, Ron		1972-77	Arizona State
Pureifory, Dave		1978	Eastern Michigan
	-	· Q —	
Query, Jeff	WR	1992-95	Millikin
	-	- R -	
Randall, Dennis	DE	1968	Oklahoma State
Randolph, Al	CB	1972	Towa
Rayam, Tom	G	1992-93	Alabama
Razzano, Rick		1980-84	Virginia Tech
Reasons, Gary	LB	1992	Northwestern St. (La.
Reaves, John	QB	1975-78	Florida
Reid, Mike	DI CIT	1970-74	Penn State
Reimers, Bruce Reinke, Jeff	G/T	1984-91 1987	Iowa State Mankato State
Rembert, Reggie	WB	1991-93	West Virginia
Rice, Andy	DT	1968-69	Texas Southern
Rice, Dan		1987	Michigan
Richey, Tom	G/T	1987	Kentucky
Ridgle, Elston		1992	Nevada-Reno
Riggs, Jim	TE-	1987-92	Clemson
Riley, Bob	00	1987	Indiana Florida A&M
Riley, Ken Rimington, Dave	C C	1969-83 1983-87	Nebraska
Robinson, Frank		1992	Boise State
Robinson, Patrick.	WR/KR	1993	Tennessee State
Robinson, Paul	RB	1968-72	Arizona
Rogers, Lamar	DE	1991-92	Auburn
Roman, Nick	DE	1970-71	Ohio State
Romasko, Dave		1987	Carroll College
Romer, Rich Ross, Dan		1988-89 1979-83, 85	Union (N.Y.) Northeastern
Rourke, Jim		1988	Boston College
Rucker, Keith		1994-95	Ohio Wesleyan
Russell, Wade		1987	Taylor
Ruud, Tom	LB	1978-79	Nebraska
	-	- S —	
Saddler, Rod	DE	1991	Texas A&M
Sadowski, Troy		1994-96	Georgia
Saffold, Saint		1968	San Jose State
St. Clair, Mike		1980-82	Grambling
Sargent, Kevin		1992-96*	Eastern Washington
Savage, Tony Sawyer, Corey	CRIVE	1992 1994-96	Washington State Florida State
Sawyer, Ken	S CD/Nn	1974	Syracuse
Schonert, Turk	QB	1980-85, 87-89	
Schroeder, Jay	QB	1993	UCLA
Schuh, Jeff	LB	1981-85	Minnesota
Schutt, Scott		1987	North Dakota State
Scott, Bill		1968	Idaho San Diago State
	M/D		San Diego State
Scott, Darnay		1994-96	
Scott, Darnay Scott, Tom	Treasurenteen	1993	East Carolina
Scott, Darnay	T. T		
Scott, Darnay Scott, Tom Scrafford, Kirk Sellers, Lance Shade, Sam	T T LB S	1993 1990-92 1987 1995-96	East Carolina Montana Boise State Alabama
Scott, Darnay Scott, Tom Scrafford, Kirk Sellers, Lance Shade, Sam Shaw, Eric	LB S LB	1993 1990-92 1987 1995-96 1992-94	East Carolina Montana Boise State Alabama Louisiana Tech
Scott, Darnay Scott, Tom Scrafford, Kirk Sellers, Lance Shade, Sam Shaw, Eric Shelby, Willie	LB KR/RB	1993 1990-92 1987 1995-96 1992-94 1976-77	East Carolina Montana Boise State Alabama Louisiana Tech Alabama
Scott, Darnay Scott, Tom Scrafford, Kirk Sellers, Lance Shade, Sam Shaw, Eric Shelby, Willie Shelby, Willie	LB KR/RB S	1993 1990-92 1987 1995-96 1992-94 1976-77 1995-96	East Carolina Montana Boise State Alabama Louisiana Tech Alabama Auburn
Scott, Darnay Scott, Tom Scrafford, Kirk Sellers, Lance Shade, Sam Shaw, Eric Shelby, Willie Shelling, Chris Sherman, Rod	LB KR/RB S WB/K	1993 1990-92 1987 1995-96 1992-94 1976-77 1995-96 1968	East Carolina Montana Boise State Alabama Louisiana Tech Alabama Auburn Southern California
Scott, Darnay Scott, Tom Scrafford, Kirk Sellers, Lance Shade, Sam Shaw, Eric Shelby, Willie Shelling, Chris Sherman, Rod Shinners, John	LB KR/RB S WR/K	1993 1990-92 1987 1995-96 1992-94 1976-77 1995-96 1968 1973-77	East Carolina Montana Boise State Alabama Louisiana Tech Alabama Auburn Southern California Xavier (Ohio)
Scott, Darnay Scott, Tom Scrafford, Kirk Sellers, Lance Shade, Sam Shaw, Eric Shelby, Willie Shelling, Chris Sherman, Rod Shinners, John Shumon, Ron Simmons, John	T LB S LB KR/RB S WR/K G LB CB/KR	1993 1990-92 1987 1995-96 1992-94 1976-77 1995-96 1968	East Carolina Montana Boise State Alabama Louisiana Tech Alabama Auburn Southern California
Scott, Darnay Scott, Tom Scrafford, Kirk Sellers, Lance Shade, Sam Shaw, Eric Shelby, Willie Shelling, Chris Sherman, Rod Shinners, John Shumon, Ron Simmons, John Simmons, Marcell	T LB S LB KR/RB S WR/K G LB CB/KR 0CB	1993 1990-92 1987 1995-96 1992-94 1976-77 1995-96 1968 1973-77 1978 1981-86 1993	East Carolina Montana Boise State Alabama Louisiana Tech Alabama Auburn Southern California Xavier (Ohio) Wichita State
Scott, Darnay Scott, Tom Scrafford, Kirk Sellers, Lance Shade, Sam Shaw, Eric Shelby, Willie Shelling, Chris Sherman, Rod Shinners, John Shumon, Ron Simmons, John	T LB S LB KR/RB S WR/K G LB CB/KR 0 CB LB	1993 1990-92 1987 1995-96 1992-94 1976-77 1995-96 1968 1973-77 1978 1981-86	East Carolina Montana Boise State Alabama Louisiana Tech Alabama Auburn Southern California Xavier (Ohio) Wichita State Southern Methodist

- 232 -

.

NAME	POSITION	YEARS	COLLEGE
Smiley, Tom		1968	Lamar
Smith, Artie		1994-96	Louisiana Tech
Smith, Brad		1993	Texas Christian
Smith, Daryl		1987-88	North Alabama
Smith, Dave		1988	Southern Illinois
Smith, Fletcher	CR/S/P	1968-71	Tennessee State
mith Caru	00/0/T	1984	
Smith, Gary			Virginia Tech
Smith, Jeff		1987	Earlham College
Smith, Ken		1987	Miami (Ohio)
Smith, Kendal	WR/KR	1989-90	Utah State
Smith, Tommie	WR.	1969	San Jose State
Spencer, Jimmy		1996	Florida
Spiller, Phil	S	1968	Los Angeles State
Staley, Bill		1968-69	Utah
Stallings, Ramondo.	DE	1994-96	
			San Diego State
Stegall, Milt		1992-94	Miami (Ohio)
Stephens, Santo		1994	Temple
Stola, John		1968-69	Buffalo
Stubbs, Daniel		1991-93	Miami (Fla.)
Suggs, Shaler		1980	Ball State
Sunter, Ian		1980	none
Sunder, Iall	D		
Swanson, Terry	F	1969	Massachusetts
	1	-1-	
amm, Ralph	G	1991	West Chester
late, Rodney	RB/KR	1982-83	Texas
Taylor, Craig	BB/KB	1989-91	West Virginia
Thomas, Eric	CB	1987-92	Tulane
		a second second	Jackson State
Thomas, Lee		1973	
homas, Sean	Contraction CB	1985	Texas Christian
homas, Speedy	WR	1969-72	Utah
Thomason, Jeff		1992-93	Oregon
hompson, Craig	TE	1992-93	North Carolina A&T
hompson, Jack		1979-82	Washington State
Thornton, Reggie	WB	1993	Bowling Green
ligges, Mark		1987	Western Illinois
Tovar, Steve	10	1993-96	Ohio State
		1000	
lownsend, Brian		1992	Michigan
fruitt, Greg	LS LS	1994-96	Penn State
frumpy, Bob	TE/WR	1968-77	Utah
luatagaloa, Natu	DE	1989-91	California
fumully, Tom	LB	1996	Pittsburgh
furner, Clem	RP	1969	Cincinnati
		1978-80	
lurner, Deacon			San Diego State
furner, Jimmy		1983-86	UCLA
luten, Melvin		1995-96	Syracuse
weet, Rodney		1987	South Dakota
	-	- V —	
/erser, David	WR/KR	1981-84	Kansas
/incent, Ted	Ph 97	1978	Wichita State
Vinson, Fernandus.		1991-94	North Carolina State
vitiello, Sandro		1980	Massachusetts
von Delhoffen. Kimo		1994-96	Boise State
on Ochonen, Millo	THIO DI/DL		EDIDE DIGIE
	1	- W —	Mark Black
Wagner, Ray	Tummunu	1982	Kent State
Walker, Bracey		1994-96	North Carolina
Walker, Kevin		1988-92	Maryland
Walker, Rick	TE	1977-79	UCLA
Wallerstedt, Brett	LB	1994-96*	Arizona State
Walter, Dave		1987	Michigan Tech
Walter, Joe		1985-96*	Texas Tech
Walters, Stan		1972-74	Syracuse
Ward, David	LB	1987	Southern Arkansas
Ware, Derek	TE	1995	Central State (Okla.)
AAGIE! DRIEN communic		1.0.00	

BENGALS HISTORY

- 233 -

(All-Time Roster - cont'd)

CB 	1985	Mississippi Valley St
	1968	San Diego State
RB	1972	Tufts
NT	1982-83*	South Carolina
	1989	Arizona
	1977	Illinois
	1992-96*	Troy State
	1968	Florida A&M
	1986-91	Brigham Young
	1979-80	Albany State (Ga.)
	1993	Miami (Ohio)
	1972-75	California
		Houston
	1981	Kansas
S/CB	1987-90	Colorado
		96 Oregon State
	1994-96	Ohio State
	1991-94	Colorado
		Miami (Fla.)
	1974-75	Langston
	1984	Ohio State
		Alcorn State
		Arkansas A.M&N
		Dartmouth
		Boston College
		Holy Cross
		Dayton
		Georgia
BB		
		Fresno State
		Fresno State
BB		Nevada-Las Vegas
	1987	Findlay
T		Ohio State
QB	1968-70	Furman
_	-7	
	NT NT OB CB CB DT CB DT CB DT T S/CB DT T S/CB OB DT LB/DE S S B RB WR DB DT LB/DE S S RB WR CB DT T T S/CB DT T T S/CB DT T T S/CB CB DT T T S/CB DT T T S/CB DT T T S/CB DT T T S/CB DT T T S/CB DT T T T S/CB DT T T T S/CB DT T T T S/CB DT T T T S/CB DT T T T S/CB DT T T T T S/CB DT T T T T S/CB DT T T T S/CB DT T T T S/CB DT T T T S/CB DT T T T S/CB DT T T T S/CB DT T T T S/CB DT T T T S/CB DT T T T S/CB DT T T T S/CB DT T T T S/CB DT T T T S/CB DT T T T S/CB DT T T T S/CB DT T T T S/CB DT T T T S/CB DT T T S/CB DT T T T S/CB DT T T T S/CB DT T T T S/CB DT T T T S/CB DT T T T S/CB DT T T T S/CB DT T T T S/CB DT T T T S/CB DT T T T S/CB DT T T T S/CB DT T T T S/CB T T T T S/CB T T T T T T S/CB T T T T T T T T S/CB T T T T T T T T T T T T T T T T T T T	NT 1982-83* NT 1989 QB 1977 CB 1992-96* TE 1968 LB 1986-91 DT 1979-80 CB 1993 DE 1972-75 DT 1977-82 T 1981 S/CB 1987-90 QB 1987-90 QB 1989-91, 93- DT 1994-96 LB/DE 1991-94 S 1992-95 RB 1974-75 WR 1984 DD 1991-94 S 1992-95 RB 1974-75 WR 1984 DB 1969 WR 1984 DB 1969 WR 1984 DB 1969 WR 1984 DB 1969-70 T 1978-85 RB 1987-70 T

Zander, Carl ...

LB 1985-91

Tennessee

*— Players whose all-time roster listing includes an asterisk were with the team for one or more seasons in which they did not play in a game:

5			
Chris Barber	1988	Bryan Hicks 1	983-84
Royce Berry	1975	Don Hollas	1993
Rich Braham	1995	Robert Jackson	
Ki-Jana Carlet		Dick Jauron	
Virgil Carter		Howie Kurnick	
Greg Cook 1970-72.		Tim McGee	1995
Charlie Davis	1975	Ken Moyer	1002
Chris Devlin	1077	Trent Pollard	1006
Mike Dingle		Kevin Sargent	1006
Doug Dressler	1072	Ron Simpkins	
Sandy Durko	1072	Brett Wallerstedt	
Shahe Garrett		Joe Walter	
		Emanuel Weaver	
Archie Griffin			
Mike Hammerstein	1999	Leonard Wheeler	1994

DOUBLE WHAMMY

Twice in Bengals history, two Cincinnati players have broken the 100-yard rushing mark in the same game.

On Oct. 29, 1972, in a 30-7 win vs. Houston, Doug Dressler gained 110 yards and Essex Johnson gained 103 yards.

On Dec. 7, 1986, in a 31-7 victory at New England, James Brooks rushed for 163 yards and Stanley Wilson for 120 yards.

- 234 -

BENGALS COACHING HISTORY

-	R	E	GU	LA	R	S	EA	S	0	Ν	-
---	---	---	----	----	---	---	----	---	---	---	---

SEASON	HEAD COACH WOM	RECORD LOST	TIED PCT.
1968	Paul Brown	3 11	0
1969	Paul Brown	4 9	1
1970-x			0
	Paul Brown		0
	Paul Brown		0
	Paul Brown 10	-	0
1 m 1 m 11 m 11 m	Paul Brown		0
1	Paul Brown 1		0
	Bill Johnson		0
	Bill Johnson		
1978		0 5	0 000
ren a uncomo	Homer Rice	4 7	0
1979	Homer Rice	4 12	0
1980	Forrest Gregg	6 10	0
1 (C)	Forrest Gregg 13	2 4	0
	Forrest Gregg		0
	Forrest Gregg		0
	Sam Wyche		0
	Sam Wyche		0
	Sam Wyche 1		0
		4 11	0
• • • • • • • • • • • • • • • • • • •	Sam Wyche	2 4	0 750
	Sam Wyche		0 500
	Sam Wyche		0
1991	Sam Wyche	3 13	0
	Dave Shula		0
1993	Dave Shula	3 13	0
1994	Dave Shula	3 13	0
	Dave Shula		0
1996	Dave Shula	1 6	0
	Bruce Coslet		0
	TOTALS 20		1 .460

TOTALS 200 x-AFC Central Division Champion y-Wild Card Playoff Qualifier z-AFC Champions *-AFC Super Bowl Tournament Qualifier

PLAYUFFS						
SEASON	COACH	WON	LOST	PCT.		
1970	Paul Brown	0	1	.000		
1973	Paul Brown	0	1	.000		
1975	Paul Brown	0	1	.000		
1981	Forrest Gregg	2	1	.667		
1982	Forrest Gregg	0	1	.000		
1988	Com Whichs	2	1	.667		
1990	Sam Wyche	1	1	.500		
	TOTALS	5	7	.417		

BENGALS HISTORY

235 -

BENGALS COACHING STAFFS

Head Coach - Paul Brown

Tom Bass	
Jack Donaldson	DL
Rick Forzano	OB
Bill Johnson	OL
Frank Smouse	
Bill Walsh	TE

Head Coach -	- Paul Brown
Tom Bass	Def. Coord./DB
Vince Costello	LB
Jack Donaldson	
Bill Johnson	
Chuck Studley	
Bill Walsh	

Head Coach — Paul Brown
Vince Costello LB
Jack Donaldson OB
Bill Johnson OL
Chuck Studley DL
Bill Walsh QB/Recv.
Chuck Weber Def. Coord.

Head Coach — Paul Brown
Vince Costello LB
Jack Donaldson OB
Bill Johnson OL
Chuck Studley DL
Bill Walsh QB/Recv.
Chuck Weber Def. Coord.

Head Coach —	Paul Brown
Vince Costello	LB
Jack Donaldson	ØB
Bill Johnson	
Chuck Studley	DL
Bill Walsh	
Chuck Weber	Def. Coord.

Head Coach — Paul Brown	
Vince Costello LB	
Jack Donaldson OB	
Bill Johnson OL	
Chuck Studley DL	
Bill Walsh QB/Recv.	
Chuck Weber Def. Coord.	

Head Coach - Paul Brown
Howard Brinker LB
Jack Donaldson OB
Bill Johnson OL
Chuck Studley DL
Bill Walsh
Chuck Weber Def. Coord.

Head Coach - Paul Brown
Howard Brinker LB
Jack Donaldson OB
Bill Johnson OL
Chuck Studley DL
Bill Walsh QB/Recv.
Chuck Weber DB
Kim Wood Strength

Head Coach - B	ill Johnson
Howard Brinker	Def. Coord.
Jack Donaldson	0B
Boyd Dowler	QB/Recv
Mike McCormack	
Chuck Studley	DL
Charley Winner	
Kim Wood	

Head Coach - Bill Johnson
Howard Brinker Def. Coord./LB
Jack Donaldson OB
Boyd Dowler QB/Recv.
Mike McCormack OL
Chuck Studley DL
Charley Winner DB
Kim Wood Strength

Head Coaches — Bill Johnson" and Homer Rice
Howard Brinker Def. Coord./LB
Boyd Dowler Recv.
Mike McCormack OL
Homer Rice** QB
George Selcik RB
Chuck Studley DL
Charley Winner DB
Kim Wood Strength
Participan at sitial 5 names 74Einst 5 names only

Head Coach - Homer Rice
Howard Brinker Def. Coord./LB
Boyd Dowler
Frank GanszST
Mike McCormack OL
Dick Modzelewski DL
George Sefcik
Charley Winner DB.
Kim Wood Strength

Head Coach - Forrest Grego
Hank Bullough Def. Coord./LB
Frank Gansz
Lindy Infante QB/Recv
Dick LeBeau DB
Jim McNally OL
Dick Modzelewski DL
George Sefcik OB
Kim Wood

236 -

Head Coach — Forrest Gregg
Hank Bullough Det. Coord./LB
Bruce Coslet ST/TE
Lindy Infante QB/WR
Dick LeBeau DB
Jim McNally OL
Dick Modzelewski DL
George Sefcik OB
Kim Wood Strength

Head Coach - Forrest Gregg
Hank Bullough Def. Coord./LB
Bruce Coslet ST/TE
Lindy Infante Off. Coord.
Dick LeBeau DB
Jim McNally OL
Dick Modzelewski DL
George Setcik OB
Kim Wood Strength

Head Coach - Forrest	Gregg
Hank Bullough Def. Co	BT/'puoc
Bruce Coslet	., ST/TE
Dick LeBeau	DB
Jim McNally	
Dick Modzelewski	DL
George Sefcik	OB
Kim Wood	Strength

Head Coach - Sam Wyche
Jim Anderson
Bruce Coslet WR
Joe Faragalli
Dick LeBeau Def. Coord./DB
Jim McNally OL
Dick Selcer LB
Bill Urbanik DL
Trent Walters DB
Kim Wood Strength

Head Coach — Sam Wyche
Jim Anderson RB
Bruce Coslet WR
Bill Johnson TE
Dick LeBeau Def. Coord./DB
Jim McNally OL
Dick Selcer LB
Bill Urbanik DL
Kim Wood Strength

Head Coach - Sam Wyche
Jim Anderson RB
Bruce Coslet Off. Coord./WR
Bill Johnson TE
Dick LeBeau Def. Coord./DB
Jim McNally OL
Dick Selcer LB
Bill Urbanik DL
Kim Wood Strength

Head Coach - Sam	Wyche
Jim Anderson	
Bruce Coslet Off. C	RW/, broo
Bill Johnson	TE TE
Dick LeBeau Del. C	oord./DB
Jim McNally	
Dick Selcer	LB
Mike Stock	ST
Bill Urbanik	DL
Kim Wood	Strength

Head Coach - Sam Wyche
Jim Anderson RB
Bruce Coslet Off. Coord./WR
Bill Johnson TE
Dick LeBeau Del. Coord./DB
Jim McNally OL
Dick Selcer LB
Mike Stock
Bill Urbanik DL
Kim Wood Strength

Head Coach — Sam	Wyche
Jim Anderson	RB
Bruce Coslet Off. C	Coord./WR
Bill Johnson	TE
Dick LeBeau Def. I	Coord./DB
Jim McNally	OL
Dick Selcer	LB
Mike Stock	ST.
Chuck Studley	
Kim Wood	Strength

Head Coach - Sam Wyche	
Jim Anderson RB	
Dana Bible QB	
Mary BradenST	
Bill Johnson TE	
Dick LeBeau Def. Coord./DB	
Jim McNally OL	
Dick Selcer LB	
Mike Stock WR	
Chuck Studley DL	l
Kim Wood Strength	

Head Coach - Sam \	Nyche
Jim Anderson	RB
Dana Bible	QB
Mary Braden	ST
Dick LeBeau Def. Co	bord./DB
Jim McNally	
Dick Selcer	LB
Dave Shula	
Mike Stock	
Chuck Studley	DL
Kim Wood	Strength

BENGALS HISTORY

(Coaching Staffs — cont'd) 1992

Head Coach — Dave Shula
Jim Anderson RB
Dana Bible QB
Marv BradenST
Mike Haluchak LB
Bob Karmelowicz DL
Ron Lynn Def. Coord.
Jim McNally OL
Ron Meeks DB
Mike PopeTE
Richard Williamson WR
Kim Wood Strength

1993

Head Coach — Dave Shula
Jim Anderson RB
Ken Anderson QB
Marv BradenST
Mike Haluchak LB
Bob Karmelowicz DL
Ron Lynn Det. Coord.
Jim McNally OL
Ron Meeks DB
Mike Pope Off. Coord /TE
Richard Williamson WR
Kim Wood Strength

1994

Head Coach - Dave Shula
Paul Alexander
Jim Anderson RB
Ken Anderson QB
Marv Braden ST
Bruce Coslet Off. Coord.
Bobby DePaul Def. Staff Assistant
Jim McNally OL
Ron Meeks DB
Joe Pascale LB
Larry Peccatiello Def. Coord.
Joe Wessel DL
Richard Williamson WR
Kim Wood Strength

1995

Head Coach - Dave Shula	
Paul Alexander OL	į.
Ken Anderson QE	ł
Jim Anderson RE	3
Bruce Coslet Off. Coord	
Bobby DePaul DL	4
John Garrett Off. Asst./WF	ł
Tim Krumrie Def. Asst	Ľ
Ron Meeks DE	3
Gary Moeller TE	
Joe Pascale	3
Larry Peccatiello Def. Coord	Į.
Joe Wessel	Đ
Kim Wood Strength	1

1996

Head Coaches - Dave Shula*

and Bruce Coslet
Paul Alexander OL
Ken Anderson*** Off. Coord./QB
Jim Anderson RB
Bruce Coslet** Off. Coord.
Bobby DePaul Staff Assistant
John Garrett WR
Tim Krumrie DL
Ron Meeks DB
Gary Moeller TE
Joe Pascale
Larry Peccatiello Def. Coord.
Joe WesselST
Kim Wood Strength
*First 7 games only, **Promoted to head coach after 7 games, *** Off. Coord. last 9 games only

1997

Head Coach	- Bruce Coslet
Paul Alexander.	OL
Jim Anderson	
Ken Anderson	Off. Coord.
Louie Cioffi	Def. Staff Assistant
Mark Duffner	
John Garrett	Off. Staff Assistant
Ray Horton	DB
Tim Knumrie	DL
Dick LeBeau	. Asst. Head Coach/
	Def. Coord.
Al Roberts	
Kim Wood	Strength
Bob Wylie	TE

HOLD THAT BALL

The Bengals ranked 4th in the NFL in average possession time last season at 31:33, a dramatic improvement over 1995, when they were last at 26:57.

Cincinnati was particularly effective in ball control in two victories over Baltimore. The Bengals posted a season-high 39:13 possession time on Nov. 3 at Baltimore, and had the season's fourth-best total (35:47) in the Dec. 8 game vs. the Ravens at Cinergy Field.

238 -

BENGALS HEAD COACHES BY ERA

Bruce Coslet became the seventh head coach of the Bengals on Oct. 21, 1997. Bengals coaches' records, including playoff games:

YEARS	COACH RECORD	PCT.
1968-75	Paul Brown	.482
1976-78	Bill Johnson	545
1978-79	Homer Rice	.296
1980-83	Forrest Gregg	.557
1984-91	Sam Wyche	.485
1992-96	Dave Shula	,268
1996	Bruce Coslet 7-2-0	.778

BENGALS ALL-TIME ASSISTANT COACHES

NAME	COLLEGE	SEASONS	YEARS
Alexander, Paul	Cortland St	1994-97	
Anderson Jim	Cal-Western	1984-97	
Anderson, Ken	Augustana (III.)		
Bass Tom	San Jose State	1968-69	
Bible Dana	Cincinnati	1990-91	
Braden, Mary	SW Missouri State	1990-94	
Brinker, Howard	Miami (Ohio)	1974-79	12001100000
Bullough Hank	Michigan State	1980-83	
Cioffi Louie	C.W. Post	1997	
Coslet Bruce*	Pacific	1981-89 94-96	1
Costello Vince	Ohio U	1969-73	minimest b
DoPaul Dobhy	Maryland	1004-06	
Donaldeon Jack	Ohio State	1060-77	
Doular Boud	Colorado	1076-70	
Dulliner, Duyu	William & Mary	1007	in manager
Duriner, Wark	Villanova	1001	
Faragaili, Joe	Kest Clair	1909	
Forzano, Rick	Kent State	1909	
Jansz, Frank	Navy	19/9-80	
Jarrell, John	Princeton	1995-97	**************************************
Haluchak, Mike	Southern California	1992-93	
Horton, Ray	Washington		
nfante, Lindy	Florida		mandimili
Johnson, Bill*	Texas A&M	1968-75, 85-90	1111111111111/1
Karmelowicz, Bob	Bridgeport	1992-93	
Krumrie, Tim	Wisconsin	1995-97	
LeBeau, Dick	Ohio State	1980-91, 97	
Lynn, Ron	Mt. Union		
McCormack, Mike	Kansas		
McNally Jim	Buffalo		
Meeks Ron	Arkansas State	1992-96	
Modzelewski Dick	Maryland	1979-83	
Moeller Gary	Ohio State	1995-96	
Pascale Ine	Connecticut	1994-95	
Percatiello Larry	William & Marv	1994-96	
Pone Mike	Lenoir Rhyne	1992-93	
Rice Homer*	Centre	1978	
Roberts Al	Washington	1997	
Setcik Genrae	Notre Dame	1978-83	
Salcar Dick	Notre Dame .	1984-91	
Shula Dava*	Dartmouth	1991	
Cmouse Frank	Youngstown State .	1068	
Stock Mike	Northwestern .	1087-01	
Studiou Chuck	Illinois .	1080-01	011110210101000
Studiey, Gliuck	Ohio State .	1001.00	
Urbanik, Bill		1070-75	
Walsh, Bill		1004	0+++10/+11/mile
waiters, irent	West Obester Plate	1070 75	
weber, Chuck	West Chester State .	19/0-/5	155411191411-0122
wessel, Joe	Florida State .	1994-96	
Williamson, Richard .	Alabama .		
Winner, Charley	Southeast Missouri .	1976-79	
Wood, Kim	Wisconsin		2
Wylie, Bob			

239 -

"Has also served as Bengals head coach

BENGALS LEADERS BY YEARS

YEAR	NAME	ATT	YDS	AVG	LG	TD
1968	Paul Robinson	238	1023	4.3	87	8
1969	Jess Phillips	118	578	4.9	83	3
1970	Jess Phillips	163	648	4.0	76	4
1971	Fred Willis	135	590	4.4	36	7
1972	Essex Johnson	212	825	3.9	19	4
1973	Essex Johnson	195	997	5.1	46	4
1974	Charlie Davis	72	375	5.2	29	0
1975	Boobie Clark	167	594	3.6	17	4
1976	Booble Clark	151	671	4.4	24	7
1977	Pete Johnson	153	585	3.8	65	4
1978	Pete Johnson	180	762	4.2	50	7
1979	Pete Johnson	243	865	3.6	35	14
1980	Pete Johnson	186	747	4.0	57	6
1981	Pete Johnson	274	1077	3.9	39	12
1982	Pete Johnson	156	622	4.0	21	7
1983	Pete Johnson	210	763	3.6	16	14
1984	Larry Kinnebrew	154	623	4.0	23	9
1985	James Brooks	192	929	4.8	39	7
1986	James Brooks	205	1087	5.3	56	5
1987	Larry Kinnebrew	145	570	3.9	52	8
1988	Ickey Woods	203	1066	5.3	56	15
1989	James Brooks	221	1239	5.6	65	7
1990	James Brooks	195	1004	5.1	56	5
1991	Harold Green	158	731	4.6	75	2
1992	Harold Green	265	1170	4.4	53	2
1993	Harold Green	215	589	2.7	25	õ
1994	Derrick Fenner	141	468	3.3	21	1
1995	Harold Green	171	661	3.9	23	2
1996	Garrison Hearst	225	847	3.8	24	õ
1930	Garrison riedisi	620	04/	3.8	24	1.1

RUSHING

PASSING

YEAR	NAME	ATT	CMP	YDS	PCT	TD	INT	RAT
1968	John Stofa	177	85	896	48.0	5	5	60.8
1969	Greg Cook	197	106	1854	53.8	15	11	88.3
1970	Virgil Carter	278	143	1647	51.4	9	9	66.9
1971	Virgil Carter	222	138	1624	62.2	10	7	86.2
1972	Ken Anderson	301	171	1918	56.8	7	7	74.0
1973	Ken Anderson	329	179	2428	54.4	18	12	81.2
1974	Ken Anderson	328	213	2667	64.9	18	10	95.7
1975	Ken Anderson	377	228	3169	60.5	21	11	93.9
1976	Ken Anderson	.338	179	2367	53.0	19	14	76.9
1977	Ken Anderson	323	166	2145	51.4	11	11	69.7
1978	Ken Anderson	319	173	2219	54.2	10	22	58.0
1979	Ken Anderson	339	189	2340	55.8	16	10	80.7
1980	Ken Anderson	275	166	1778	60.4	6	13	66.9
1981	Ken Anderson	479	300	3754	62.6	29	10	98.4
1982	Ken Anderson	309	218	2495	70.6	12	9	95.3
1983	Ken Anderson	297	198	2333	66.7	12	13	85.6
1984	Ken Anderson	275	175	2107	63.6	10	12	81.0
1985	Boomer Esiason	431	251	3443	58.2	27	12	93.2
1986	Boomer Esiason	469	273	3959	58.2	24	17	87.7
1987	Boomer Esiason	440	240	3321	54.5	16	19	73.1
1988	Boomer Esiason	388	223	3572	57.5	28	14	97.4
1989	Boomer Esiason	455	258	3525	56.7	28	11	92.1
1990	Boomer Esiason	402	224	3031	55.7	24	22	77.0
1991	Boomer Esiason	413	233	2883	56.4	13	16	72.5
1992	Boomer Esiason	278	144	1407	51.8	11	15	57.0
1993	David Klingler	343	190	1935	55.4	6	9	66.6
1994	Jeff Blake	306	156	2154	51.0	14	9	76.9
1995	Jeff Blake	567	326	3822	57.5	28	17	82.1
1996	Jeff Blake	549	308	3624	56.1	24	14	80.3

- 240 -

RECEPTIONS

YEAR	NAME	NO	YDS	AVG	LG	TD
1968	Bob Trumpy	37	639	17.3	80	3
1969	Eric Crabtree	40	855	21.4	73	7
1970	Chip Myers	32	542	16.9	56	1
1971	Bob Trumpy	40	531	13.3	44	33
1972	Chip Myers	57	792	13.9	42	
1973	Isaac Curtis	45	843	18.7	77	9
	Boobie Clark	45	347	7.7	:39	0
1974	Chip Myers	32	383	12.0	22	1
1975	Isaac Curtis	44	934	21.2	55	7
1976	Isaac Curtis	41	766	18.7	85	6
1977	Billy Brooks	39	772	19.8	94	4
1978	Isaac Curtis	47	737	15.7	57	3
1979	Don Bass	58	724	12.5	50	3
1980	Dan Ross	56	724	12.9	37	4
1981	Dan Ross	71	910	12.8	37	5
1982	Cris Collinsworth	49	700	14.3	50	1
1983	Cris Collinsworth	66	1130	17.1	63	5
1984	Cris Collinsworth	64	989	15.5	57	6
1985	Cris Collinsworth	65	1125	17.3	71	5
1986	Cris Collinsworth	62	1024	16.5	46	10
1987	Eddie Brown	44	608	13.8	47	3
1988	Eddie Brown	53	1273	24.0	86	9
1989	Tim McGee	65	1211	18.6	74	8
1990	Eddie Brown	44	706	16.0	50	9
1991	Eddie Brown	59	827	14.0	53	2
1992	Harold Green	41	214	5.2	19	0
1993	Jeff Query	56	654	11.7	51	4
1994	Carl Pickens	71	1127	15.9	70	11
1995	Carl Pickens	99	1234	12.5	68	17
1996	Carl Pickens	100	1180	11.8	61	12

RECEPTION YARDAGE

YEAR	NAME	YDS	REC	AVG	LG	TD	
1968	Bob Trumpy	639	37	17.3	80	3	
1969	Eric Crabtree	855	40	21.4	73	7	8
1970	Chip Myers	542	32	16.9	56	1	E
1971	Bob Trumpy	531	40	13.3	.44	3	GA
1972	Chip Myers	792	57	13.9	42	39	BENGALS
1973	Isaac Curtis	843	45	18.7	77	9	
1974	Isaac Curtis	633	30	21.1	77	10	HISTORY
1975	Isaac Curtis	934	44	21.2	55	7	0
1976	Isaac Curtis	766	41	18.7	85	6	R
1977	Billy Brooks	772	39	19.8	94	4	
1978	Isaac Curtis	737	47	15.7	57	33	
1979	Don Bass	724	58	12.5	50	3	
1980	Dan Ross	724	56	12.9	37	4 8 1	
1981	Cris Collinsworth	1009	67	15.1	74	8	
1982	Cris Collinsworth	700	49	14.3	50		
1983	Cris Collinsworth	1130	66	17.1	63	565	
1984	Cris Collinsworth	989	64	15.5	57	6	
1985	Cris Collinsworth	1125	65	17.3	71	5	
1986	Cris Collinsworth	1024	62	16.5	46	10	
1987	Eddie Brown	608	44	13.8	47	3	
1988	Eddie Brown	1273	53	24.0	86	9	
1989	Tim McGee	1211	65	18.6	74	8	
1990	Tim McGee	737	43	17.1	52	1	
1991	Eddie Brown	827	59	14.0	53	23	
1992	Tim McGee	408	35	11.7	36	3	
1993	Jeff Query	654	56	11.7	51	4	
1994	Carl Pickens	1127	71	15.9	70	11	
1995	Carl Pickens	1234	99	12.5	68	17	
1996	Carl Pickens	1180	100	11.8	61	12	

(Bengals Leaders by Years - cont'd)

YEAR	NAME	NO	YDS	AVG	LG	TD
1968	Essex Johnson	22	111	5.0	45	0
1969	Essex Johnson	17	85	5.0	17	0
1970	Lemar Parrish	23	194	8.4	79	1
1971	Lemar Parrish	12	93	7.8	47	0
1972	Tommy Casanova	:30	289	9.6	66	1
1973	Lemar Parrish	25	200	8.0	47	0
1974	Lemar Parrish	18	338	18.8	90	2
1975	Lyle Blackwood	23	123	5.3	31	0
1976	Willie Shelby	21	162	7.7	30	0
1977	Tony Davis	19	220	11.6	70	0
1978	Tony Davis	22	130	5.9	12	0
1979	Vaughn Lusby	32	260	8.1	40	0
1980	Cleotha Montgomery	31	223	7.2	42	0
1981	Mike Fuller	23	177	7.7	34	0
1982	Mike Fuller	17	95	5.6	13	0
1983	Mike Martin	23	227	9.9	19	0
1984	Mike Martin	24	376	15.7	55	0
1985	Mike Martin	32	268	8.4	26	0
1986	Ray Horton	11	111	10,1	25	0
1987	Mike Martin	28	277	9.9	21	0
1988	Ira Hillary	17	166	9.8	20	0
1989	Mike Martin	15	107	7.1	17	0
1990	Mitchell Price	29	251	8.7	66	1
1991	Mitchell Price	14	203	14.5	78	1
1992	Carl Pickens	18	229	12.7	95	1
1993	Patrick Robinson	43	305	7.1	36	0
1994	Corey Sawyer	26	307	11.8	82	0
1995	Corey Sawyer	9	58	6.4	21	0
1996	Corey Sawyer	15	117	7.8	62	0

PUNT RETURNS

KICKOFF RETURNS

YEAR	NAME	NO	YDS	AVG	LG	TD
1968	Warren McVea	14	310	22.1	30	0
1969	Essex Johnson	16	362	22.6	.51	0
1970	Lemar Parrish	16	482	30.1	95	1
1971	Paul Robinson	18	335	18.6	37	0
1972	Bernard Jackson	21	509	24.2	62	0
1973	Bernard Jackson	21	520	24.8	41	0
1974	Bernard Jackson	29	682	23.5	45	0
1975	Bernard Jackson	25	587	23.5	39	0
1976	Willie Shelby	30	761	25.4	97	t
1977	Willie Shelby	19	403	21.2	38	0
1978	Ray Griffin	37	787	21.3	39	0
1979	Deacon Turner	55	1149	20.9	36	õ
1980	Cleotha Montgomery	44	843	19.2	40	Ő
1981	David Verser	29	691	23.8	78	õ
1982	David Verser	16	320	20.0	33	Õ
1983	John Simmons	14	317	22.6	36	Õ
1984	Stanford Jennings	22	452	20.5	46	õ
1985	Mike Martin	48	1104	23.0	45	0
1986	Tim McGee	43	1007	23.4	94	õ
1987	Barney Bussey	21	406	19.3	34	Ő
1988	Stanford Jennings	32	684	21.4	98	1
1989	Stanford Jennings	26	525	20.2	33	Ó
1990	Stanford Jennings	29	584	20.1	33	0
1991	Eric Ball	13	262	20.2	24	õ
1992	Milt Stegall	25	430	17.2	39	Ő
1993	Patrick Robinson	30	567	18.9	42	Ő
1994	Eric Ball	42	915	21.8	43	ŏ
1995	David Dunn	50	1092	21.8	45	õ
1996	David Dunn	35	782	22.3	90	1

- 242 -

INTERCEPTIONS

YEAR	NAME	NO	YDS	AVG	LG	TD
1968	Jess Phillips	3	26	8.7	23	0
1969	B. Hunt, B. Peterson, K. Riley, F. Smith	4 ea	ich			
1970	Lemar Parrish	5	28	5.6	19	0
1971	Lemar Parrish	7	105	15.0	65	1
1972	Tommy Casanova Lemar Parrish	5 5	108 90	21.6 18.0	33 33	02
1973	Tommy Casanova	4	33	8,1	16	0
1974	Ken Riley	5	33	6.6	19	0
1975	Ken Riley	6	76	12.7	30	1
1976	Ken Riley	9	141	15.7	53	11
1977	Lemar Parrish	3	95	31.7	47	1
	Reggie Williams	3	67	22.3	54	1
1978	Dick Jauron	4	52	13.0	24	1
1979	Dick Jauron	6	41	6.8	12	0
1980	Louis Breeden	7	91	13.0	29	C
1981	Ken Riley	5	6	1.2	6	0
1982	Ken Riley	5	88	17.6	56	1
1983	Ken Riley	8	89	11.1	42	2
1984	L. Breeden, R. Jackson, B. Kemp	4 ea	ich			
1985	James Griffin	7	118	16.6	33	1
1986	Louis Breeden	7	72	10.3	36	1
1987	David Fulcher	3	30	10.0	28	0
	Robert Jackson	3	49	16.3	29	0
1988	Eric Thomas	7	61	8.7	37	C
1989	David Fulcher	8	87	10.9	22	C
1990	Barney Bussey	4	37	9.3	18	C
	David Fulcher	4	20	5.0	18	0
1991	David Fulcher	4	51	12.8	27	1
1992	Darryl Williams	4	65	16.3	30	C
1993	Mike Brim	4 4 3 3	74	24.7	30	1
1994	Louis Oliver		36	12.0	19	0
1995	Bracey Walker	4	56	14.0	23	0
1996	Ashley Ambrose	8	63	7.9	31	1

SCORING

YEAR	NAME	POS	PTS	HOW SCORED
1968	Dale Livingston	PK	59	13 FG; 20 PAT
1969	Horst Muhlmann	PK	80	16 FG; 32 PAT
1970	Horst Muhlmann	PK	108	25 FG; 33 PAT
1971	Horst Muhlmann	PK	91	20 FG; 31 PAT
1972	Horst Muhlmann	PK	111	27 FG; 30 PAT
1973	Horst Muhimann	PK	94	21 FG; 31 PAT
1974	Horst Muhlmann	PK	65	11 FG; 32 PAT
1975	Dave Green	PK	70	10 FG; 40 PAT
1976	Chris Bahr	PK	81	14 FG; 39 PAT
1977	Chris Bahr	PK	82	19 FG; 25 PAT
1978	Chris Bahr	PK	74	16 FG; 26 PAT
1979	Pete Johnson	RB	90	14 TD-R; 1 TD-P
1980	Ian Sunter	PK	48	11 FG; 15 PAT
1981	Jim Breech	PK	115	22 FG; 49 PAT
1982	Jim Breech	PK	67	14 FG; 25 PAT
1983	Jim Breech	PK	87	16 FG; 39 PAT
1984	Jim Breech	PK	103	22 FG; 37 PAT
1985	Jim Breech	PK	120	24 FG; 48 PAT
1986	Jim Breech	PK	101	17 FG; 50 PAT
1987	Jim Breech	PK	97	24 FG; 25 PAT
1988	Ickey Woods	RB	90	15 TD-R
1989	Jim Breech	PK	73	12 FG; 37 PAT
1990	Jim Breech	PK	92	17 FG; 41 PAT
1991	Jim Breech	PK	96	23 FG; 27 PAT
1992	Jim Breech	PK	88	19 FG; 31 PAT
1993	Doug Pelfrey	PK	85	24 FG; 13 PAT
1994	Doug Pelfrey	PK	108	28 FG; 24 PAT
1995	Doug Pelfrey	PK	121	29 FG; 34 PAT
1996	Doug Pelfrey	PK	110	23 FG; 41 PAT

BENGALS HISTORY

BENGALS LAST TIMES

BENGALS RETURNED KICKOFF FOR TOUCHDOWN: Nov. 10, 1996. David Dunn, 90 yards vs. Pittsburgh

OPPONENT RETURNED KICKOFF FOR TOUCHDOWN: Dec. 22, 1996, Aaron Balley of Indianapolis, 95 yards at Cincinnati

BENGALS RETURNED PUNT FOR TOUCHDOWN: Sept. 25, 1994, Corey Sawyer, 82 yards al Houston

OPPONENT RETURNED PUNT FOR TOUCHDOWN: Oct. 23, 1994, Eric Metcall, 73 yards at Cleveland

BENGALS RETURNED INTERCEPTION FOR TOUCHDOWN: Dec. 15, 1996, James Francis, 42 yards at Houston

OPPONENT RETURNED INTERCEPTION FOR TOUCHDOWN: Dec. 22, 1996, Jason Belser of Indianapolis, 21 yards at Cincinnati

BENGALS RECOVERED OPPONENT'S FUMBLE FOR TOUCHDOWN: Nov. 16, 1986, Eddie Edwards vs. Seattle

BENGALS RETURNED OPPONENT'S FUMBLE FOR TOUCHDOWN: Oct. 6, 1996, Jimmy Spencer, 59 yards vs. Houston

OPPONENT RECOVERED BENGALS FUMBLE FOR TOUCHDOWN: Sept. 26, 1993, Rod Stephens of Seattle at Cincinnati

OPPONENT RETURNED BENGALS FUMBLE FOR TOUCHDOWN: Nov. 17, 1996, David While_ 12 yards at Buffalo

BENGALS BLOCKED A PUNT:

Nov. 12, 1995, Darryl Williams blocked Rich Camarillo punt at Houston (safety)

BENGALS RETURNED/RECOVERED BLOCKED PUNT FOR TOUCHDOWN:

Nov. 19, 1989, Barney Bussey recovery in end zone vs. Detroit, after Eric Thomas blocked Jim Arnold punt

OPPONENT BLOCKED A PUNT:

Sepl. 1, 1996, Antonio Goss blocked Lee Johnson punt at St. Louis

DPPONENT RETURNED/RECOVERED BLOCKED PUNT FOR TOUCHDOWN:

Oct. 23, 1994. Travis Hill recovery in end zone at Cleveland, after Gerald Dixon blocked Lee Johnson punt

BENGALS BLOCKED FIELD GOAL ATTEMPT:

Nov. 26, 1995. John Copeland blocked Mike Hollis 47-yard FG attempt at Jacksonville

BENGALS RETURNED BLOCKED FIELD GOAL ATTEMPT FOR TOUCHDOWN:

Nov. 8, 1970, Lemar Parish, 83 yards at Buffalo

OPPONENT BLOCKED A FIELD GOAL ATTEMPT;

Dec. 1, 1996, Clyde Simmons blocked Doug Pelfrey 42-yard FG attempt at Jacksonville

OPPONENT RETURNED BLOCKED FIELD GOAL FOR TOUCHDOWN:

Dec. 1, 1996. Mickey Washington, 65 yards at Jacksonville

BENGALS SCORED ON SAFETY:

Nov 12, 1995, Darryl Williams blocked Rich Camanillo punt out of end zone for safety at Houston

OPPONENT SCORED ON SAFETY:

Oct. 25, 1992, Boomer Esiason ran out of end zone after bad snap at Houston

- 244 ----

BENGALS LONGEST PLAYS

(Touchdowns unless noted otherwise)

1	102 yds Louis Breeden at San Diego, Interception, 11-8-81
	98 yds Stanford Jennings at Kansas City, KO return, 11-13-88
	97 yds Darryl Williams vs. Pittsburgh, interception, 11-7-93
	97 yds Willie Shelby at Cleveland, KO return, 10-3-76
5.	96 yds Ray Griffin vs. San Diego, interception, 11-11-79
6.	
	95 yds Lemar Parrish at Buffalo, KO return, 11-8-70
8.	
	94 yds. – Ken Anderson to Billy Brooks pass, at Minnesota, 11-13-77
10.	93 yds. – Stanford Jennings vs. San Francisco, KÖ return, 1-22-89 (Super Bowl XXIII)
11	
	90 yds Virgil Carter to Speedy Thomas pass, vs.
	Philadelphia, 9-19-71
	90 yds David Dunn vs. Pittsburgh, KO return, 11-10-96
14.	
15.	87 yds Paul Robinson at Oakland, rush, 10-27-68
16.	86 yds. – Boomer Esiason to Eddie Brown pass, vs. Pittsburgh, 11-6-88
	86 yds Essex Johnson at Cleveland, rush, 12-5-71
18.	85 yds Ken Anderson to Isaac Curtis pass, at N.Y. Jets,
	12-12-76
19.	83 yds. – David Klingler to Jeff Query pass, al San Diego, 12-13-92
	83 yds *Jess Phillips vs. Oakland, rush, 11-2-69

OPPONENTS LONGEST PLAYS

(Touchdowns unless noted otherwise)

BENGALS HISTORY

1	105 yds Mercury Morris vs. Miami, KO return, 9-14-69
2.	103 yds Bob Gresham vs. Houston, KO relurn, 9-23-73
3.	100 yds Max Anderson vs. Buffalo, KO return, 9-22-68
	100 yds Jon Vaughn vs. New England, KO return, 12-20-92
5.	
6.	
7.	
14	96 yds Bobby Humphrey vs. N.Y. Jets, KO return, 12-21-86
9.	
10.	
11.	
12.	
	92 yds Bo Jackson at Los Angeles Raiders, rush, 11-5-89
	92 yds *Billy Lefear at Cleveland, KO return, 11-23-75
15.	
1	90 yds *Kendall Williams vs. Baltimore, KO return, 10-2-83
17.	
	88 yds *Mel Gray vs. Houston, KO return, 10-6-96
19.	the first of the second s
	12-13-70
20.	84 yds Jay Schroeder to Willie Gault pass, at Los Angeles
	Raiders, 11-5-89
	84 yds Jim Kelly to Chris Burkett pass, vs. Bullalo, 9-14-86
	84 yds "Herman Fontenot at Cleveland, KO return, 10-30-88
*	pot a touchdown

245

**- playoff game

BENGALS OFFENSE YEAR-BY-YEAR

YEAR	PLAYS	FIRST	RUSH YDS	NET PASS YDS	TOTAL YDS	PTS
1968	772	171	1807	1619	3426	215
1969	728	172	1523	2345	3868	280
1970	831	210	2057	1870	3927	312
1971	867	236	2142	2124	4266	284
1972	899	255	1996	2321	4317	299
1973	871	252	2236	2276	4512	286
1974	835	260	1978	2511	4489	283
1975	966	295	1819	3241	5060	340
1976	878	238	2109	2191	4300	335
1977	904	248	1861	2333	4194	238
1978	1034	271	2131	2741	4872	252
1979	1049	289	2329	2310	4639	337
1980	1060	283	2069	2815	4884	244
1981	1078	361	1973	3995	5968	421
1982	606	207	949	2339	3288	232
1983	1036	327	2104	3183	5287	346
1984	1081	:339	2179	3301	5480	339
1985	1062	344	2183	3717	5900	441
1986	1046	348	2533	3957	6490	409
1987	1045	319	2164	3213	5377	285
1988	985	351	2710	3347	6057	448
1989	1083	348	2483	3618	6101	404
1990	943	277	2120	2943	5063	360
1991	993	286	1811	3158	4969	263
1992	934	248	1976	1943	3919	274
1993	986	239	1511	2541	4052	187
1994	990	267	1556	3236	4792	276
1995	975	288	1439	3753	5192	349
1996	1088	332	1793	3432	5225	372

BENGALS DEFENSE YEAR-BY-YEAR

YEAR	PLAYS	FIRST	RUSH YDS	NET PASS YDS	TOT YDS	PTS
1968	916	275	2097	2620	4717	329
1969	935	278	2651	2686	5337	367
1970	874	236	1543	2635	4178	255
1971	811	213	1778	2128	3906	265
1972	794	207	1815	1737	3552	229
1973	840	219	1807	1898	3705	231
1974	892	256	2152	1790	3942	259
1975	889	241	2194	1729	3923	246
1976	930	234	1912	1758	3670	210
1977	901	253	1897	2227	4124	235
1978	1036	269	2396	2236	4632	284
1979	1052	334	2219	3692	5911	421
1980	995	286	1680	3124	4804	312
1981	1055	324	1881	3408	5289	304
1982	551	170	850	2043	2893	177
1983	973	276	1499	2828	4327	302
1984	1034	322	1868	3391	5259	339
1985	1019	337	1999	3664	5663	437
1986	1051	336	2122	3152	5274	394
1987	937	286	1641	3056	4697	370
1988	1059	322	2048	3134	5182	329
1989	997	280	2162	3135	5297	285
1990	1010	308	2085	3520	5605	352
1991	980	308	1662	3990	5652	435
1992	1024	319	2007	3326	5333	364
1993	1000	306	2220	2798	5018	319
1994	1053	310	1906	3248	5154	406
1995	1127	355	2104	4245	6349	374
1996	1047	317	1643	3826	5469	369

- 246 -

BENGALS "100-YARD CLUB"

Bengal players who have gained 100 or more yards rushing in a game:

DATE	PLAYER	YDS	OPPONENT
10-27-68	Paul Robinson	159	Oakland
1-3-68	Paul Robinson	156	Houston
1-10-68	Paul Robinson	115	Kansas City
1-17-68	Paul Robinson	134	Miami
0-4-69	Jess Phillips	103	San Diego
1-2-69	Jess Phillips	120	Oakland
1-30-69	Paul Robinson	117	Buffalo
-20-70	Jess Phillips	130	Oakland
1-15-70	Virgil Carter	110	Cleveland
1-22-70	Paul Robinson	119	Pittsburgh
9-19-71	Essex Johnson	113	Philadelphia
2-5-71	Essex Johnson	109	Cleveland
0-29-72	Doug Dressler	110	Houston
0-25-12	Essex Johnson	103	Houston
02.72	Essex Johnson	131	Houston
-23-73			
-30-73	Essex Johnson	121	San Diego
0-14-73	Boobie Clark	112	Pittsburgh
0-21-73	Boobie Clark	104	Kansas City
0-31-76	Boobie Clark	100	Cleveland
1-21-76	Archie Griffin	139	Kansas City
0-23-77	Pete Johnson	108	Denver
1-5-78	Deacon Turner	116	San Diego
2-17-78	Pete Johnson	160	Cleveland
0-28-79	Archie Griffin	103	Philadelphia
11-18-79	Pete Johnson	113	Houston
1-25-79	Archie Griffin	105	St. Louis
0-19-80	Pete Johnson	115	Minnesota
11-30-80	Pete Johnson	112	Kansas City
			Baltimore
12-7-80	Pete Johnson	118	
12-14-80	Pete Johnson	134	Chicago
1-1-81	Pete Johnson	114	Houston
11-29-81	Pete Johnson	105	Cleveland
1-28-82	Pete Johnson	129	Los Angeles Raider
10-30-83	Pete Johnson	112	Green Bay
11-20-83	Pete Johnson	137	Houston
12-4-83	Pete Johnson	126	Pittsburgh
12-11-83	Pete Johnson	118	Detroit
11-18-84	Larry Kinnebrew	119	Seattle
9-8-85	Larry Kinnebrew	101	Seattle
9-30-85	James Brooks	133	Pittsburgh
11-3-85	Larry Kinnebrew	128	Buffalo
12-8-85	James Brooks	109	Dallas
	James Brooks	118	Cleveland
9-18-86		133	Houston
10-19-86	James Brooks		
11-2-86	James Brooks	120	Detroit
12-7-86	James Brooks	163	New England
1000	Stanley Wilson	120	New England
10-11-87	Marc Logan	103	Seattle
11-15-87	Larry Kinnebrew	100	Atlanta
10-9-88	Ickey Woods	139	New York Jets
10-23-88	James Brooks	102	Houston
11-6-88	Ickey Woods	110	Pittsburgh
11-20-88	James Brooks	148	Dallas
11-27-88	Ickey Woods	129	Buffalo
12-4-88	Ickey Woods	141	San Diego
12-17-88	Ickey Woods	115	Washington
9-17-89	James Brooks	113	Pittsburgh
10-8-89	James Brooks	127	Pittsburgh
10-29-89	James Brooks	131	Tampa Bay
			Houston
11-13-89	James Brooks	141	
11-26-89	James Brooks	105	Buffalo
12-2-90	James Brooks	105	Pittsburgh
12-23-90	James Brooks	201	Houston
9-8-91	James Brooks	101	Houston
9-15-91	James Brooks	111	Cleveland
10-13-91	Harold Green	124	Dallas
10-21-91	Harold Green	141	Butfalo
11-3-91	Harold Green	135	Cleveland
9-6-92	Harold Green	123	Seattle
9-20-92	Harold Green	101	Green Bay
	Harold Green	117	Chicago
11-8-92		116	Pittsburgh
11-29-92	Harold Green		
12-20-92	Harold Green	190	New England

247 -

BENGALS ALL-TIME RUSHING STATISTICS

PLAYER YRS	YDS	ATT	AVG	LG	TD
James Brooks, RB 1984-91	6447	1344	4.8	65	37
Pete Johnson, RB 1977-837	5421	1402	3.9	65	64
Harold Green, RB 1990-956	3727	968	3.9	75	8
Essex Johnson, RB 1968-758	3070	675	4.5		18
Boobie Clark, RB 1973-78	2978		3.8	26	25
Archie Griffin, RB 1976-838	2808			77	7
Charles Alexander, RB 1979-857	2645			37	13
Larry Kinnebrew, RB 1983-875	2582				37
Paul Robinson, RB 1968-725	2441			87	19
Ken Anderson, QB 1971-86 16	2220		5.6	29	20
Jess Phillips, RB 1968-725	1860			83	8
Ickey Woods, RB 1988-91 4	1525		4.6	56	27
Derrick Fenner, RB 1992-94				35	9
Lenvil Elliott, RB 1973-78	1395	324		32	3
Boomer Esiason, QB 1984-92		332	4.1	21	5
Stanford Jennings, RB 1984-90	1225			20	g
			4.0		11
Stanley Wilson, RB 1983-84,86,88	1118 1101		4.4	58	
Doug Dressler, RB 1970-74			4.0	43	9
Garrison Hearst, RB 1996	847	225	3.8	24	0
Jeff Blake, QB 1994-96	830		5.1	30	5
Fred Willis, RB 1971-72 2	717		4.1	36	7
Eric Bieniemy, RB 1995-96 2	650			33	5
Eric Ball, RB 1989-94	576	156	3,7	27	8
Stan Fritts, RB 1975-76	575	141	4.1		11
Deacon Turner, RB 1978-80	549			65	- 1
Craig Taylot, RB 1989-913		114		34	7
	475		5.5	:34	1
David Klingler, QB 1992-95	420		6.1	29	0
Steve Broussard, RB 19941	403	94	4.3	37	2
Charlie Davis, RB 1974-752	375	72	5.2	29	0
Ed Williams, RB 1974-75	374	93	4.0	19	5
Virgil Carter, QB 1970-73	345			73	4
Tony Davis, RB 1976-78	316	84	3.8	16	5
Sam Wyche, QB 1968-70	299	43	7.0	23	3
Turk Schonert, QB 1980-85, 87-89 9	276	62	4.5	17	3
Ki-Jana Carter, RB 1995-96	264	91	2.9	31	8
Marc Logan, RB 1987-882	213	39	5.5	51	1
Jack Thompson, QB 1979-82 4	200	39	5.1	21	6
Jeff Cothran, RB 1994-96 3	191		21.5	15	1
Don Hollas, QB 1991-94 4				27	0
Eddie Brown, WR 1985-91		25		35	0
Greg Cook, QB 1969-74	148		5.9	30	1
Tom Smiley, RB 19681	146	63	2.3		1
Warren McVea, WR 1968	133		14.8		1
Estes Banks, RB 1968 1	131	34	3.9	20	0
Darnay Scott, WR 1994-96	121	18		23	Ő
Clern Turner, RB 1969 1	105	23	4.6	34	Ő
Ron Lamb, RB 1968-71	100			17	Ő
David McCluskey, RB 1987 1	94	29	3.2	12	1
Jeff Hayes, P 1986	92	3	30.7	61	1
Mike Dingle, RB 1991-92	91	21	4.3	21	Ó
Rodney Tate, RB 1982-83	79	27			Ő
Ostell Miles, RB 1992-93	78	30	2.9	13 15	1
Isaac Curtis, WR 1973-84	76	25	2.6	20	ó
Dana Wright, RB 1987			3.0		
	74	24	3.1	10	0
Dave Walter, QB 1987	70	16	4.4	16	0
Erik Wilhelm, QB 1989-91, 93-96	69	19	3.6	18	0
Jim Hargrove, RB 1981	66	16	4.1	27	1
John Reaves, OB 1975-78	63	17	3.7	20	2
Dan Rice, RB 1987	59	18	3.3	8	0
David Verser, WR 1981-844	48	7	6.9	29	0

- 248 -

PLAYER	YRS	YDS	ATT	AVG	LG	TD
Jay Schroeder, QB 1993		41	10	4.1	20	(
Don Bass, TE/WR 1978-81	4	40	6	6.7	14	(
James Joseph, RB 1995	1	40	16	2.5	8	(
loe Wilson, RB 1973	1	39	10	3.9	11	(
Champ Henson, RB 1975		38	11	3.5	8	(
om Dinkel, LB 1978-83, 85	7	34	3	11.3	20	(
Dale Livingston, P/K 1968-69		29	2	14.5	18	(
ric Crabtree, WR 1969-71		24	4	6.0	16	(
Mike Martin, WR 1983-89		24	3	8.0	15	i
Sleve Kreider, WR 1979-86	8	23	4	5.8	21	i
Charlie Joiner, WR 1972-75		22	5	4.4	8	1
Dave Lewis, QB/P 1970-73		22	12	1.8	15	i
Brian Milne, RB 1996		22	8	2.8	5	
Speedy Thomas, WR 1969-72	1000	22	8	2.8	16	
Saint Saffold, WR 1968		21		21.0	21	-
ommy Casanova, S 1972-77		20	1	20.0	20	1
ohn Holifield, RB 1989		20	11	1.8	11	(
reg Meehan, WR 1987		19	4	4.8	17	(
drian Breen, QB 1987	and I	18	6	3.0	9	1
im McGee, WR 1986-92, 94-95	9	18	8	2.3	25	1
Ben Bennett, QB 1987	1	17	2	8.5	9	(
Dewey Warren, QB 1968	1	17	4	4.3	12	(
eff Query, WR 1992-95		14	3	4.7	8	(
eece Morrison, RB 1972-73	2	13	4	3.3	-8	(
Cleotha Montgomery, RB 1980	1	12	1	12.0	12	1
ohn Farley, RB 1984		11	7	1.6	5	1
ynn James, WR 1990-91	2	11	1	11.0	11	
lex Keeling, P 1968	1	10	Ť	10.0	10	(
Villie Shelby, RB 1976-77	2	9	5	1.8	3	1
Vayne Clark, QB 1974		.8	1	8.0	8	
Steve Conley, RB 1972	4	8	3	2.7	5	(
Carl Pickens, WR 1992-96		8	3	2.7	6	i
		7	1			
Sandy Durko, S 1970-72				7.0	7	(
Aike Levenseller, WR 1979-80		6	1	6.0	6	(
Patrick Robinson, WR 1993		6	1	6.0	6	(
Iyan Benjamin, RB 1993		5	3	1.7	2	(
obby Hunt, S 1968-69		5	1	5.0	5	ľ
Aike Norseth, QB 1987-88		5	1	5.0	5	(
Slenn Bujnoch, G 1976-82		4	1	4.0	4	1
Doug Gaynor, QB 1986	in 1	4	1	4.0	4	(
ed Washington, RB 1968	1	4	1	4.0	4	1
ohn McDaniel, WR 1974-77	4	3	2	1.5	5	(
lathan Poole, RB 1979-80		3	6	0.5	7	1
od Sherman, WR 1968	1	3	1	3.0	3	(
ason Burns, RB 1995	1	1	1	1.0	1	(
ruce Coslet, TE 1969-76	8	1	1	1.0	1	(
ohn Stofa, QB 1968-69	2	1	10	0.1	13	(
Aarvin Cobb, S 1975-79	5	0	1	0.0	0	(
ob Hertel, QB 1978		0	Ť	0.0	õ	(
im Corbett, TE 1977-80		-1	1	-1.0	-1	(
ennis Law, WR 1978		-1	t	-1.0	-1	(
CHINS LAW, WE 1970	10					
ob Trumpy, TE/WR 1968-77		-1	1	-1.0	-1	(
eff Christensen, QB 1983		-2	1	-2.0	-2	(
a Hillary, WR 1987-89		-2	1	-2.0	-2	(
eff Hill, WR 1994-96		-3	1	-3.0	-3	(
A.L. Harris, TE 1980-85		-5	4	-1.3	0	(
at McInally, P/WR 1976-85		-7	5	-1.4	18	(
Aike Barber, WR 1990-91		-13	1	-13.0	-13	(
David Dunn, WR 1995-96	2	-13	1	-13.0	-13	(
Cris Collinsworth, WR 1981-88	8	-15	7	-2.1	7	(
		47	3	-5.7	4	(
Billy Brooks, WR 1976-79	4	-17	0	-0.1	4	1

BENGALS HISTORY

BENGALS ALL-TIME RECEPTION STATISTICS

PLAYER	YRS	NO	YDS	AVG	LG	TD
Cris Collinsworth, WR 1981-88	8	417	6698	16.1	74	36
Isaac Curtis, WR 1973-84		416	7101	17.1	85	53
Eddie Brown, WR 1985-91		363	6134	16.9	86	41
Carl Pickens, WR 1992-96		339	4432	13.1	70	47
Rodney Holman, TE 1982-92		318	4329	13.6	73	34
Bob Trumpy, TE/WR 1968-77		298	4600	15.4	80	35
James Brooks, RB 1984-91		297	3012	10.1	57	27
Tim McGee, WR 1986-92, 94-95		282	4703	16.7	78	25
Dan Ross, TE 1979-83, 85	R.	263	3204	12.2	41	16
Chip Myers, WR 1969-76		218	3079	14.1	63	12
Archie Grittin, RB 1976-83	8	192	1607	8.4	52	6
Tony McGee, TE 1993-96		177	2217	12.5	54	9
Pete Johnson, RB 1977-83	7	173	1327	7.7	34	6
Charles Alexander, RB 1979-85	7	165	1130	6.8	65	2
Darnay Scott, WR 1994-96		156	2520	16.2	88	15
Boobie Clark, RB 1973-78	6	151	1139	7.5	10.00	2
		150			39 56	ģ
Sleve Kreider, WR 1979-86			2119	14.1		
Harold Green, RB 1990-95		145	1004	6,9	34	3
Essex Johnson, RB 1968-75		121	1541	12.7	78	11
Don Bass, TE/WR 1978-81		117	1580	13.5	55	13
Stanford Jennings, RB 1984-90		107	1027	9.6	43	9
Lenvil Elliott, RB 1973-78	6	102	921	9.0	33	9
M.L. Harris, TE 1980-85	6	99	1369	13.8	80	10
Billy Brooks, WR 1976-79		93		18.1	94	7
Speedy Thomas, WR 1969-72		93	1236	13.3	90	8
Derrick Fenner, RB 1992-94		91	744	8.2	40	
Doug Dressler, RB 1970-74		87	689	7.9	33	1
Charlie Joiner, WR 1972-75		82	1463	17.8	65	
Jeff Query, WR 1992-95		77	963	12.5	83	
Jess Phillips, RB 1968-72		76	427	5.6	.31	2
Eric Bieniemy, RB 1995-96	2	75	696	9.3	42	0
Eric Crabtree, WR 1969-71		73	1188	16.3	73	11
Paul Robinson, RB 1968-72		69	454	6.6	68	2
Mike Martin, WR 1983-89		67	1017	15.2	54	6
Eric Kattus, TE 1986-91		66	698	10.6	57	5
Larry Kinnebrew, RB 1983-87		65	600	9.2	31	3
Bruce Coslet, TE 1969-76		61	878	14.4	71	9
Pat McInally, WR 1976-85		57	808	14.2	59	5
David Dunn, WR 1995-96	2	49	718	14.7	40	2
Ickey Woods, RB 1988-91	4	47	397	8.4	25	0
Mike Barber, WR 1990-91	2	37	451	12.2	42	2
Jim Riggs, TE 1987-92	6	37		7.4	17	0
Reggie Rembert, WR 1991-93	3	36	437			1
Craig Thompson, TE 1992-93	2	36		7.8	32	3
Steve Broussard, RB 1994	1	34	218		25	0
Fred Willis, RB 1971-72	2	33	269		29	Ő
Rod Sherman, WR 1968	1	31		12.1	27	1
Craig Taylor, RB 1989-91	3	28		6.7	20	3
Ira Hillary, WR 1987-89	2	27	303	11.2	31	
Stanley Wilson, RB 1983-84, 86, 8	8 1	27	277	10.3	34	2
		26	459	17.7	60	1
John McDaniel, WR 1974-77						
Jim Corbett, TE 1977-80		25	376	15.0	51	1
Deacon Turner, RB 1978-80		25	141	5.6	15	1
David Verser, WR 1981-84	4	23	454	19.7	73	3
Ed Williams, RB 1974-75	2	23	194	8.4	20	2
Eric Ball, RB 1989-94		22	216	9.8	48	3
Ki-Jana Carter, RB 1995-96	Zummen	22	169	7.7	20	1
Warren McVea, WR 1968		21	264	12.6	55	2
James Joseph, RB 1995	1	20	118	5.9	13	0
Charlie Davis, RB 1974-75		19	171	9.0	-32	0

- 250 -

	YRS	NO	YDS	AVG	LG	TI
Jeff Cothran, RB 1994-96		19	117	6.2	15	
Troy Sadowski, TE 1994-96	3	19	106	5.6	12	1
Tom Smiley, RB 1968	1	19	86	4.5	17	- (
Rodney Tate, RB 1982-83	2	18	142	7.9	25	(
Kendal Smith, WR 1989-90		17	185	10.9	41	- ii
Saint Saffold, WR 1968	1	16	172	10.8	25	
Brian Brennan, WR 1992	1	16	166	10.4	21	
Bill Johnson, RB 1985-87			122		17	Ľ,
Stan Fritts, RB 1975-76	2	15	138	7.6		
Tony Davis, RB 1976-78	···· 2			9.2	19	
		15	135	9.0	28	
Rick Walker, TE 1977-79			153	10.9	28	19
Garrison Hearst, RB 1996	1	12	131	10.9	40	
ynn James, WR 1990-91	2	10	139	13.9	22	B
Marco Battaglia, TE 1996	1	8	79	9.9	17	
Patrick Robinson, WR 1993	1	8	72	9.0	14	
Anthony Munoz, T 1980-92	13	7	18	2.6	12	1
Ostell Miles, RB 1992-93	2	6	89	14.8	27	1
Vesley Carroll, WR 1993		6	81	13.5	28	
David Frisch, TE 1993-94	2	6	43	7.2	12	1
Dennis Law, WR 1978		5	81	16.2	20	
Marc Logan, RB 1987-88	2	5	34	6.8	18	
Mike Dingle, RB 1991-92	2	5	23			
Clem Turner, RB 1969	1	5		4.6	12	1
			14		8	1
Ron Lamb, RB 1968-71			77	19.3	60	1
eff Hill, WR 1994-96	3	4	44	11.0	18	1
Ailt Stegall, WR 1992-94	3	4	43	10.8	13	
Dana Wright, RB 1987	1	4	28	7.0	11	- 1
eff Thomason, TE 1992-93	2	4	22	5.5	10	- 3
stes Banks, RB 1968	1	4	15	3.8	13	
Shane Garrett, WR 1991-92	2	3	32	10.7	13	(
Brian Milne, RB 1996	1	3	29	9.7	15	1
Greg Meehan, WR 1987	1	3	25	8.3	12	(
lathan Poole, RB 1979-80	2	3	-14	-4.7	3	(
Marquis Pleasant, WR 1987	1	2	45	22.5	35	i
Derek Ware, TE 1995		2	36	18.0	21	i
lack Novak, TE 1975		2	34	17.0	19	Č
Aike Levenseller, WR 1979-80		2				
ohn Garrett, WR 1989		2	30	15.0	22	(
		2	29	14.5	18	0
im George, WR 1973		2	28	14.0	19	(
Vade Russell, TE 1987		2	27	13.5	23	17
ohn Holifield, RB 1989		2	18	9.0	14	(
d Marshall, WR 1971		2	18	9.0	10	(
ndre White, TE 1968		2	18	9.0	11	(
on Kern, TE 1984-85	2	2	14	7.0	9	(
Aelvin Tuten, T 1995-96	.2	2	12	6.0	9	1
ohn Farley, RB 1984		2	11	5.5	10	(
arl Parker, WR 1988-89		1	45	45.0	45	č
ommie Smith, WR 1969	1	1	41	41.0	41	ò
ernard Jackson, DB 1972-76	5	1	22			
Von Peniemin DB 1002				22.0	22	0
yan Benjamin, RB 1993		1	16	16.0	16	0
ames Hundon, WR 1996	1	1	14	14.0	14	1
ill Peterson, LB 1968-72		1	10	10.0	10	0
I Chandler, TE, 1973-74		1	9	9.0	9	0
like Kelly, TE 1970-72	3	1	.9	9.0	9	0
avid McCluskey, RB 1987		1	8	8.0	8	0
rew Buie, WR 1972	1	1	5	5.0	5	0
am Wyche, QB 1968-70	3	1	5	5.0	5	C
rian Blados, G/T 1984-91	8	1	4	4.0	4	C
eece Morrison, RB 1972-73	2	1	4	4.0	4	č
Villie Shelby, RB 1976-77		1	3	3.0	3	č
im Hargrove, RB 1981		1	0	0.0	0	C
hamp Henson, RB 1975		1	-2			
David Klingler, QB 1992-95		1		-2.0	-2	0
	- 64		-6	-6.0	-6	0

- 251 -

BENGALS ALL-TIME PASSING STATISTICS

PLAYER	YRS	ATT	COM	PCT	YDS	TD	INT	RAT
Greg Cook				1.00	-		1	
QB 1969-74 Ken Anderson	6	200	107	53.5	1865	15	11	87.6
QB 1971-86	16	4475	2654	59.3	32,838	197	160	81.9
Boomer Esiason QB 1984-92	9	3378	1897	56.2	25,671	174	129	81.8
Sam Wyche QB 1968-70	3	220	115	52.3	1743	12	8	81.7
Jeff Blake QB 1994-96	3	1422	790	55.6	9600	66	40	80.3
Turk Schonert			216		2756	7	12	
QB 1980-85, 87-89 Virgil Carter								
QB 1970-73 Erik Wilhelm			328	56.4	3850	22	20	74.9
QB 1989-91, 93-96 Jay Schroeder	7	136	77	56.6	912	5	6	71.1
QB 1993	1	159	78	49.1	832	5	2	70.0
David Klingler QB 1992-95	4	687	375	54.6	3880	16	21	66.1
Don Hollas QB 1991-94				58.3	645	3	5	64.6
John Stofa							5	60.8
QB 1968-69 Dewey Warren						5		
QB 1968 Jack Thompson		80	47	58.8	.506	1	4	60.7
QB 1979-82	4	370	175	47.3	2072	13	19	55.)
John Reaves QB 1975-78	4	276	131	47.5	1546	7	17	47.8
			AN 25			_		
	FEWE	R TH				-	INT	RAT
PLAYER Archie Griffin	FEWE	R TH	AN 25 Com	ATTEM PCT	PTS — Yds	TD	INT	
PLAYER Archie Griffin RB 1976-83	FEWE YRS	ATT	AN 25 Com 3	PCT 75.0	PTS — YDS 39	TD	INT 0	144.8
PLAYER Archie Griffin RB 1976-83 Lee Johnson P/K 1988-96 Lenvil Elliott	FEWE YRS 	ATT 4 5	AN 25 / COM 3 4	PCT 75.0 80.0	PTS — YDS 39 19	TD 2 2	INT 0 0	144.8
PLAYER Archie Griffin RB 1976-83 Lee Johnson P/K 1988-96 Lenvil Elliott RB 1973-78	FEWE YRS 	ATT	AN 25 COM 3 4	PCT 75.0	PTS — YDS 39	TD	INT 0 0	144.8
PLAYER Archie Griffin RB 1976-83 Lee Johnson P/K 1988-96 Lenvil Elliott RB 1973-78 Jack Gehrke WR 1969	FEWE YRS 	ATT 4 5	AN 25 COM 3 4 1	ATTEM PCT 75.0 80.0 100.0	PTS — YDS 39 19 17	TD 2 2 0	INT 0 0 0	144.8 122,1 118.8
PLAYER Archie Griffin RB 1976-83 Lee Johnson P/K 1988-96 Lenvil Elliott RB 1973-78 Jack Gehrke WR 1969 Jarpay Scott	FEWE YRS 	ATT 4 5 1	AN 25 / COM 3 4 1 1	ATTEM PCT 75.0 80.0 100.0	PTS — YDS 39 19 17 13	TD 2 2 0 0	INT 0 0 0	144.8 122,1 118.8 118.8
PLAYER Archie Griffin RB 1976-83 Lee Johnson P/K 1988-96 Lenvil Elliott RB 1973-78 Jack Gehrke WR 1969 Darnay Scott WR 1994-96 Jim Breech	FEWE YRS 	R TH ATT 4 5 1 1	AN 25 / COM 3 4 1 1 1	ATTEM PCT 75.0 80.0 100.0 100.0 100.0	PTS — YDS 39 19 17 13	TD 2 2 0 0 0	INT 0 0 0 0	144.8 122,1 118.8 118.8 118.8
PLAYER Archie Griffin RB 1976-83 Lee Johnson P/K 1988-96 Lenvil Elliott RB 1973-78 Jack Gehrke WR 1969 Darnay Scott WR 1994-96 Jim Breech K 1980-92 Pat McInally	FEWE YRS 	R TH. ATT 4 5 1 1 1 1	AN 25 / COM 3 4 1 1 1 1 1	ATTEM PCT 75.0 80.0 100.0 100.0 100.0 100.0	PTS — YDS 39 19 17 13 53 12	TD 2 2 0 0 0 0 0	INT 0 0 0 0 0 0 0 0 0 0 0	144.8 122,1 118.8 118.8 118.8 118.8 116.7
PLAYER Archie Griffin RB 1976-83 Lee Johnson P/K 1988-96 Lenvil Elliott RB 1973-78 Jack Gehrke WR 1969 Darnay Scott WR 1994-96 Jim Breech K 1980-92 Pat McInally WR/P 1976-85 Doug Gaynor	FEWE YRS 	R TH. ATT 4 5 1 1 1 1 4	AN 25 / COM 3 4 1 1 1 1 1 3	ATTEM PCT 75.0 80.0 100.0 100.0 100.0 100.0 75.0	PTS — YDS 39 19 17 13 53 53 12 81	TD 2 2 0 0 0 0 0 0 0	INT 0 0 0 0 0 0 0 0 0 0 0 0 0 0 0 0 0 0 0	144.8 122,1 118.8 118.8 118.8 118.8 116.3
PLAYER Archie Griffin RB 1976-83 Lee Johnson P/K 1988-96 Lenvil Elliott RB 1973-78 Jack Gehrke WR 1969 Darnay Scott WR 1994-96 Jim Breech K 1980-92 Pat McInally WR/P 1976-85 Doug Gaynor QB 1986 James Brooks	FEWE YRS 	R TH. ATT 4 5 1 1 1 1 4	AN 25 / COM 3 4 1 1 1 1 1 3	ATTEM PCT 75.0 80.0 100.0 100.0 100.0 100.0 75.0 100.0	PTS — YDS 39 19 17 13 53 12 81 30	TD 2 2 0 0 0 0 0 0 0	INT 0 0 0 0 0 0 0 0 0 0 0	144.8 122.1 118.8 118.8 118.8 118.8 116.3 116.3 108.3
PLAYER Archie Griffin RB 1976-83 Lee Johnson P/K 1988-96 Lenvil Elliott RB 1973-78 Jack Gehrke WR 1969 Darnay Scott WR 1994-96 Jim Breech K 1980-92 Pat McInally WR/1976-85 Doug Gaynor DB 1986 James Brooks RB 1984-91	FEWE YRS 	R TH. ATT 4 5 1 1 1 1 4	AN 25 / COM 3 4 1 1 1 1 1 3 3	ATTEM PCT 75.0 80.0 100.0 100.0 100.0 100.0 75.0	PTS — YDS 39 19 17 13 53 12 81 30	TD 2 2 0 0 0 0 0 0 0 0 0	INT 0 0 0 0 0 0 0	144.8 122.1 118.8 118.8 118.8 118.8 116.3 116.3 108.3
PLAYER Archie Griffin RB 1976-83 Lee Johnson P/K 1988-96 Lenvil Elliott RB 1973-78 Jack Gehrke WR 1969 Darnay Scott WR 1994-96 Jim Breech K 1980-92 Pat McInally WR/P 1976-85 Doug Gaynor QB 1986 James Brooks RB 1984-91 Dale Livingston P/K 1968-69	FEWE YRS 8 9 6 6 1 1 3 3 13 10 1 8	ATT 4 5 1 1 1 1 1 4 3 2	AN 25 / COM 3 4 1 1 1 1 3 3 3 1	ATTEM PCT 75.0 80.0 100.0 100.0 100.0 75.0 100.0 50.0	PTS — YDS 39 19 17 13 53 12 81 30	TD 2 2 0 0 0 0 0 0 0 0 0 1	INT 0 0 0 0 0 0 0 0 0	144.8 122.1 118.8 118.8 118.8 118.7 116.7 108.3 100.0
PLAYER Archie Griffin RB 1976-83 Lee Johnson P/K 1988-96 Lenvil Elliott RB 1973-78 Jack Gehrke WR 1969 Darnay Scott WR 1994-96 Jim Breech K 1980-92 Pat McInally WR/P 1976-85 Doug Gaynor OB 1986 James Brooks RB 1984-91 Dale Livingston P/K 1968-69 Fred Willis RB 1971-72	FEWE YRS 8 9 6 6 1 3 3 13 10 10 10 1 8 2	ATT 4 5 1 1 1 1 1 4 3 2	AN 25 / COM 3 4 1 1 1 1 3 3 1 2	ATTEM PCT 75.0 80.0 100.0 100.0 100.0 75.0 100.0 50.0	PTS — YDS 39 19 17 13 53 12 81 30 8 15	TD 2 2 0 0 0 0 0 0 0 0 0 1 0	INT 0 0 0 0 0 0 0 0 0 0 0 0 0 0 0 0 0 0 0	144.8 122,1 118.8 118.8 118.8 116.1 108.3 100.0 97.9
PLAYER Archie Griffin RB 1976-83 Lee Johnson P/K 1988-96 Leenvil Elliott RB 1973-78 Jack Gehrke WR 1969 Darnay Scott WR 1969-96 Jim Breech K 1980-92 Pat McInally WR 1976-85 Doug Gaynor D8 1986 James Brooks RB 1984-91 Dale Livingston P/K 1968-69 Fred Willis RB 1971-72 Adrian Breen	FEWE YRS 8 9 6 1 3 3 10 1 1 8 13 2 2	ATT 4 4 5 1 1 1 1 1 1 4 3 2 2 2 2 3	AN 25 / COM 3 4 1 1 1 1 1 3 3 1 2 2 2	ATTEM PCT 75.0 80.0 100.0 100.0 100.0 75.0 100.0 50.0 100.0 66.7	PTS — YDS 39 19 17 13 53 12 81 30 8 15 24	TD 2 2 0 0 0 0 0 0 0 0 1 0 0 0 0 0 0 0 0 0	INT 0 0 0 0 0 0 0 0 0 0 0 0 0 0 0 0 0 0 0	144.8 122.1 118.8 118.8 118.8 116.7 108.3 100.0 97.9 91.1
PLAYER Archie Griffin RB 1976-83 Lee Johnson P/K 1988-96 Lenvil Elliott RB 1973-78 Jack Gehrke WR 1969 Darnay Scott WR 1994-96 Jim Breech K 1980-92 Pat McInally WR/P 1976-85 Doug Gaynor QB 1986 James Brooks RB 1984-91 Dale Livingston P/K 1968-69 Fred Willis RB 1971-72 Adrian Breen QB 1987	FEWE YRS 8 9 6 1 3 3 13 13 10 1 1 8 8 1 2 1	ATT 4 5 1 1 1 1 1 1 4 3 2 2 2 3 3 8	AN 25 / COM 3 4 1 1 1 1 1 3 3 1 2 2 3	ATTEM PCT 75.0 80.0 100.0 100.0 100.0 75.0 100.0 50.0 100.0 66.7 37.5	PTS	TD 2 2 0 0 0 0 0 0 0 0 0 1 1 0 0 1	INI 0 0 0 0 0 0 0 0 0 0 0 0 0 0 0 0 0 0 0	144.8 122.1 118.8 118.8 118.8 118.8 116.7 108.3 100.0 97.9 91.0 85.4
PLAYER Archie Griffin RB 1976-83 Lee Johnson P/K 1988-96 Lenvil Elliott RB 1973-78 Jack Gehrke WR 1969 Darnay Scott WR 1994-96 Jim Breech K 1980-92 Pat McInally WR/P 1976-85 Doug Gaynor OB 1986 Jarnes Brooks RB 1984-91 Dale Livingston P/K 1968-69 Fred Willis RB 1971-72 Adrian Breen QB 1987 Stan Fritts RB 1975-76 Carl Pickens	FEWE YRS 8 9 6 6 1 1 3 3 10 10 10 2 2 2 1 2	ATT 4 5 1 1 1 1 1 1 4 3 2 2 2 2 3 8 8 4 4	AN 25 / COM 3 4 1 1 1 1 1 3 3 1 2 2 3 2	ATTEM PCT 75.0 80.0 100.0 100.0 100.0 100.0 50.0 100.0 66.7 37.5 50.0	PTS — YDS 39 19 17 13 53 12 81 30 8 15 24 9 31	TD 2 2 0 0 0 0 0 0 0 0 0 0 1 1 0 0 0 1 1 0	INI 0 0 0 0 0 0 0 0 0 0 0 0 0 0 0 0 0 0 0	144.8 122,1 118.8 118.8 118.8 116.7 108.3 100.0 97.9 91.0 85.4 76.0
PLAYER Archie Griffin RB 1976-83 Lee Johnson P/K 1988-96 Lenvil Elliott RB 1973-78 Jack Gehrke WR 1969 Darnay Scott WR 1994-96 Jim Breech K 1980-92 Pat McInally WR/P 1976-85 Doug Gaynor QB 1986 James Brooks RB 1984-91 Dale Livingston P/K 1968-69 Fred Willis RB 1971-72 Adrian Breen QB 1987 Stan Fritts RB 1975-76	FEWE YRS 	ATT 4 5 1 1 1 1 1 4 3 2 2 2 3 8 4 4 2 2	AN 25 / COM 3 4 1 1 1 1 1 3 3 1 2 2 3	ATTEM PCT 75.0 80.0 100.0 100.0 100.0 100.0 50.0 100.0 66.7 37.5 50.0	PTS — YDS 39 19 17 13 53 12 81 30 8 15 24 9 31 12	TD 2 2 0 0 0 0 0 0 0 0 0 1 1 0 0 1	INI 0 0 0 0 0 0 0 0 0 0 0 0 0 0 0 0 0 0 0	100.0 97.9 91.0

- 252 -

-

PLAYER	YRS	ATT	COM	PCT	YDS	TD	INT	RAT
Dave Green								
P 1974-75	2	3	1	33.3	22	0	0	60.4
Dave Lewis		100		0010	-	č		00.1
QB/P 1970-73	4	14	6	42.9	57	Ô	0	54.8
Eric Bieniemy								
RB 1995-96	2	2	0	0.0	Ö.	0	0	39.6
Steve Broussard								
RB 1994	1	1	0	0.0	0	0	0	39.6
Marvin Cobb								
S 1975-79		1	0	0.0	.0.	0	0	39.6
David Dunn								
WR 1995-96	2	1	0	0.0	0	0	0	39.6
Rob Hertel								
QB 1978	1	4	1	25.0	9	0	0	39.6
Lynn James								
WR 1990-91	2	1	0	0.0	0	0	0	39.6
Rex Keeling								
P 1968	1	1	0	0.0	0	0	0	39.6
Steve Kreider								
WR 1979-86	8	7	2	28.6	14	0	0	39.6
Wayne Clark								
QB 1974	1	22	9	40.9	98	0	3	15.2
Ben Bennett								
QB 1987	1	6	2	33.3	25	0	1	7.6
Cris Collinsworth								
WR 1981-88	8	1	0	0.0	0	0	1	0.0
Todd Philcox								
QB 1990	1	2	0	0.0	0	0	1	0.0

BENGALS SUPERLATIVE SEASONS

1,000-YARD RUSHERS

YARDS	PLAYER	YEAR
1,239	James Brooks	1989
1,170	Harold Green	1992
1,087	James Brooks	
1,077	Pete Johnson	1981
1,066	Ickey Woods	
1,023	Paul Robinson	1968
1.004	James Brooks	1990

3,000-YARD PASSERS

YARDS	PLAYER	YEAR
3,959	Boomer Esiason	
3,822	Jeff Blake	
3,754	Ken Anderson	
3,624	Jeff Blake	1996
3,572	Boomer Esiason	
3,525	Boomer Esiason	
3.443	Boomer Esiason	
3,321	Boomer Esiason	
3,169	Ken Anderson	
3,031	Boomer Esiason	

1,000-YARD RECEIVERS

YARDS	PLAYER	YEAR
1,273	Eddie Brown	
1,234	Carl Pickens	
1,211	Tim McGee	1989
1,180	Carl Pickens	
1,130	Cris Collinsworth	
1,127	Carl Pickens	
1,125	Cris Collinsworth	
1.024	Cris Collinsworth	
1,009	Cris Collinsworth	

BENGALS HISTORY

253

BENGALS ALL-TIME SCORING

		TD	TD	RET	PAT	FG	SAF	PTS
Jim Breech, K 1980-92	13	0	0	0	476	225	0	1151
Horst Muhlmann, K 1969-74	6	0	0	0	189	120	0	549
Doug Pelfrey, K 1993-96 Pete Johnson, RB 1977-83	4	0 64	0	0	112	104	0	424 420
James Brooks, RB 1984-91	A	37	27	0	1.5		ő	384
Isaac Curtis, WR 1973-84	12	0	53	Ő				318
Chris Bahr, K 1976-79	4	0	0	0	130	62	0	316
Carl Pickens, WR 1992-96		0	47	1	1"	~		290
Eddle Brown, WR 1985-91		0	41	0	-	-	0	246
Larry Kinnebrew, RB 1983-87		37	3	0	-	~	0	240
Cris Collinsworth, WR 1981-88	ŏ	0	36	0	0	-	0	216 210
Bob Trumpy, TE/WR 1968-77 Rodney Holman, TE 1982-92	- 10		35 34	0		3	Ő	204
Essex Johnson, RB 1968-75	- 11 g	18	11	Ő	-			174
Boobie Clark, RB 1973-78			2	ő				162
Ickey Woods, RB 1988-91		27	Ō	Ō	-	-	0	162
Tim McGee, WR/KR 1986-92, 94-95	9	0	25	0	-	-	0	150
Paul Robinson, RB 1968-72		19	2		-	~	0	126
Ken Anderson, QB 1971-86	16		0	0	~	-	0	120
Stanford Jennings, RB/KR 1984-90	- /	9	9	1	-		0	114
Dan Ross, TE 1979-83, 85 Charles Alexander, RB 1979-85			16	ő	- 5		0	90
Darnay Scott, WR 1994-96		3 0	15	0	-		ŏ	90
Don Bass TE/WB 1978-81	4	0	13	1	-	-	0	84
Stan Fritts, RB 1975-76	2	11	2	0		-	0	78
Archie Griffin, RB 1976-83	8	3 7	6	0	-	~	0	78
Lemar Parrish, CB/KR 1970-77	8	3 0	0		-	~	0	78
Stanley Wilson, RB 1983-84,86,88	4	11	2	0	-		0	78
Lenvil Elliott, RB 1973-78		5 3			1		0	72
Chip Myers, WR 1969-76		3 0		0	40	10	0	72
Dave Green, P/K 1974-75 Eric Ball, RB/KR 1989-94	····· 6	5 8		0	40	10	ő	66
Eric Crabtree, WR 1969-71		i o		Ő	-		0	66
Derrick Fenner, RB 1992-94		i j		Ő	-	-	0	66
Harold Green, RB 1990-95		5 8		0	-	-	0	66
Doug Dressler, RB 1970-74		5 9			-	-	0	60
M.L. Harris, TE 1980-85	§	5 0		0	-	-	0	60
Jess Phillips, RB/DB 1968-72		5 8		0	-	-	0	60
Craig Taylor, RB/KR 1989-91	}	3 7		0	20	13	0	60 59
Dale Livingston, P/K 1968-69 Steve Kreider, WR 1979-86	5	3 0		Ő	20	10		56
Ki-Jana Carter, RB 1995-96		2 8		ŏ	-		Ő	54
Bruce Coslet, TE 1969-76		3 0		Ő	1.1.2	-		54
Tony McGee, TE 1993-96		4 0		Ó			0	54
Speedy Thomas, WR 1969-72		4 1		0				54
lan Sunter, K 1980		1 0		0	15	11		48
Billy Brooks, WR 1976-79	www.	4 0		0	-			42
Jelf Query, WR 1992-95 Ed Williams, RB 1974-75		4 0		0				42
Fred Willis, RB 1971-72	5	2 7		Ő			U	42
Charlie Joiner, WR 1972-75		4 0			-		ŏ	36
Mike Martin, WR/KR 1983-89		7 0			-		0	36
Jack Thompson, OB 1979-82		4 6			-		0	36
Jeff Blake, OB 1994-96	and i	3 5		0	2*		0	34
Eric Bieniemy, BB 1995-96		2 5		0	~		0	30
Tony Davis, RB/KR 1976-78		3 5		0	-	1	0	30
Boomer Esiason, QB 1984-92 Eric Kattus, TE 1986-91		9 0 6 0		0	-		0	30
Pat McInally, P/WR 1976-85				Ő	1		0	30
Ken Riley, CB 1969-83	12	5 0		5			Õ	
Virgil Carter, QB 1970-73				0	1	-	0	
Tommy Casanova, S/KR 1972-77		6 0		4	-	-	- 0	24
Anthony Munoz, T 1980-92		3 0			1	1.13	-	
Reggie Williams, LB 1976-89	- 1	4 0		3	3		2	22
James Francis, LB 1990-96		7 0			13	2		20
Jim Gallery, K 1989 Al Beauchamp, LB 1968-75					13			
David Dunn, WR/KR 1995-96				1	1			18
James Griffin, S 1983-85		3 0		3	-		0	18
Ray Griffin, CB 1978-84	and a large	7 () 0	3	12		0	18
Warren McVea, WR/KR 1968		1 1	2	0			- 0	18
Scott Perry, CB 1976-79		4 () 0	3	-	-	0	18
Turk Schonert, QB 1980-85, 87-89	an !	9 3	3 0		-	-	0	18
Graig Thompson, TE 1992-93			3		-		0	
David Verser, WR/KR 1981-84 Blok Walker, TE 1077, 70		9 () 3				0	16
Rick Walker, TE 1977-79	HHH I	3 () 3	0			- 0	18

254

PLAYER	YRS	TD RUSH	TD	TD RET	PAT	FG	SAF	РТ
Sam Wyche, QB 1968-70			0	0			0	1
Steve Broussard, RB 1994		2	0	0	1"	-	0	1
David Fulcher, S 1986-92		0	0	2	19	~	1	1
Mike Barber, WR 1990-91		0	2	0	-	1	0	1
Royce Berry, DE 1969-75	7	0	0	2		-	0	1
Louis Breeden, CB 1978-87			0	2	-		0	1
Barney Bussey, S 1986-92		0	0	2		-	0	1
Jeff Cothran, RB 1994-96		1	1	0		-	0	1
Ira Hillary, WR/KR 1987-89		0	2	0	-		0	1
Ray Horton, CB 1983-88		0	0	2	-	~	0	1
Robert Jackson, S 1981-87, 89 Mitchell Price, PR 1990-93	0 1100	0	0	2	~		0	1
			0	2	~		0	1
John Reaves, QB 1975-78 Willie Shelby, KR/RB 1976-77		2	0	0			0	1
Deacon Turner, RB 1978-80	2	1	0	2	1	-	0	1
Rod Sherman, WR/K 1968		ó	1	ő	4	0	0	1
Harry Gunner, DE 1968-69		0	0	1	4	0	1	1
Garrison Hearst, RB 1996		õ	1	ů.	1.	1	ó	
Leon While, LB 1986-91		Q	Ö	1	1	1	1	
Darryl Williams, S 1992-95		õ	0	+	2	13	Ť	
Ashley Ambrose, CB 1996		Ő	0	1			ò	
stes Banks, RB 1968		ő	1	ò	. 9.	- 0	ő	
eo Barker, LB 1984-91	8	Ő	0	Ť			õ	
Ray Bentley, LB 1992		0	0	1			ő	
ewis Billups, CB 1986-91		0	0	1	0		Ő	
Brian Brennan, WR 1992	1	0	1	0	~	-	0	
Vike Brim, CB 1993-95	3	0	0	1	4	-	Ő	
Glenn Bujnoch, G 1976-82		1	0	Ó	~	1.2	0	
Nayne Clark, QB 1974		1	0	Ŭ.	1.00		Ő	
Marvin Cobb, S 1975-79		0	0	1		-	0	
Sreg Cock, QB 1969-74	6	1	0	0	-	-	0	
lim Corbett, TE 1977-80		0	1	0	~	-	0	
Veal Craig, S 1971-73	3	0	0	1	~	-	0	
Vike Dingle, RB 1991-92	2	0	1	0	~	-	0	10
ddie Edwards, DE 1977-88	12	0	0	1	-		0	i.
lim Griffin, DE 1968	1	0	0	1	-	-	0	
lim Hargrove, RB 1981	man I.	1	0	0	~	-	0	
30 Harris, LB 1975-82	8	0	0	1	-	-	0	
leff Haves, P 1986		1	0	0	-	-	0	
lames Hundon, WR 1996	1	0	1	0		-	0	
Bobby Hunt, S 1968-69	2	1	0	0	-	~	0	
ynn James, WR 1990-91	2	0	1	0	-	~	0	1
Dick Jauron, S 1978-81	4	0	0	1	-		0	
3ill Johnson, RB 1985-87	3	1	0	0	~	~	0	
ee Johnson, P/K 1988-96		0	0	0	0	2		
Roger Jones, CB 1994-96	3	D	0	1	+	~	Q.	1
Charlie King, CB 1968-69	2	0	0	1	+	-	0	1
lowie Kurnick, LB 1979-80		0	0	1	+	-	0	
lim LeClair, LB 1972-83		0	0	1		~	0	1.1
Marc Logan, RB 1987-88		1	0	0	~	~	0	- 0
Bob Maddox, DE 1974		0	0	1	1.1	1	0	- 2
Aassimo Manca, K 1987		0	0	0	3	1	0	
David McCluskey, RB 1987		1	0	0	-	-	0	1
ohn McDaniel, WR 1974-77	4	0	1	0	*	-	0	9
Stell Miles, RB 1992-93		1	0	0			0	1
Andreas CB 1076 79		1	0	0	-		0	3
Aelvin Morgan, CB 1976-78			0	1			0	1
leggie Rembert, WR 1991-93 Vade Russell, TE 1987		0	1	0	-	0	0	
	3	0	1	0	-	-	0	1
Orey Sawyer, CB/KR 1994-96		0	0	1	-	-	0	1
ohn Simmons, CB/KR 1981-86	G	0	0	1	1		0	
om Smiley, RB 1968	0	ĩ	0	ò		-		1
endal Smith, WR/KR 1989-90		ó	1	0	-	-	0	1
immy Spencer, CB 1996		0	Ó	1			ő	
Ailt Stegall, WR/KR 1992-94		ő	1	ò	0	-	0	1
ric Thomas, CB 1987-92		ő	0	1			0	
Aelvin Tuten, T 1995-96		0	1	ò	100		0	1
ernandus Vinson, S 1991-94		Ő	Ó	1	12		0	1
Ifred Williams, DE 1991-94		0	0	ö	1		2	- 3
loss Browner, DE 1978-86		0	0	0	1	-	1	-
Coy Bacon, DE 1976-77		0	0	0	1	1	1	
		0	0			1	1	4
ary Burley, DE 1976-83		0	0	0	-		1	4
on Carpenter, DT/DE 1970-76 .	/	0	0	Ŭ	-	-		4
Inv Lordon 10 1001 00			11	U	-	-	1	1
lex Gordon, LB 1991-93								
cott Schutt, LB 1987	1	0	0	0	-	-	1	4
lex Gordon, LB 1991-93 cott Schutt, LB 1987 herman White, DE 1972-75 andro Vitiello, K 1980	····· 1				-		1	to to to to to to to to to

Two-point conversion(s)

BENGALS ALL-TIME INTERCEPTION STATISTICS

PLAYER	YRS	INT	TD
en Riley, CB 1969-83	15	65	5
ouis Breeden CB, 1978-87		33	2
David Fulcher, SS 1986-92	7	31	2
emar Parrish, CB 1970-77		25	
fommy Casanova, FS 1972-7	7	17	2
Reggie Williams, LB 1976-89		16	1
Al Beauchamp, LB 1968-75 .		15	2
Robert Jackson, FS 1981-87,	89 8	15	2
Eric Thomas, CB 1987-92		15	1
Ray Horton, CB 1983-88		14	2
Marvin Cobb, FS 1975-79		13	1
Ray Griffin, CB 1978-84		11	3
Dick Jauron, FS 1978-81	4	11	1
Barney Bussey, SS 1986-92.		10	Ó
James Francis, LB 1990-96.		10	3
Jim LeClair, LB 1972-83	10	10	0
Dill Dessey, LD 10/2-03		9	Ő
Bill Bergey, LB 1969-73		9	0
Lewis Billups, CB 1986-91			
James Griffin, FS 1983-85		9	3
Bernard Jackson, FS 1972-76)	9	0
Bobby Kemp, SS 1981-86		9	0
Fletcher Smith, CB/S 1968-7		9	0
Darryl Williams, FS 1992-95		9	1
Ashley Ambrose, CB 1996	1	8	1
Bo Harris, LB 1975-82		7	1
Steve Tovar, LB 1993-96		7	0
Rickey Dixon, FS 1988-92		6	C
Rod Jones, CB 1990-96	7	6	0
Corey Sawyer, CB 1994-96	3	6	0
Bracey Walker, SS 1994-96	2	6	0
Mike Brim, CB 1993-95	2	5	1
Glenn Cameron, LB 1975-85		5	ć
Maal Crain EC 1071 79	2	5	Ť
Neal Craig, FS 1971-73	0	5	ć
Bobby Hunt, FS 1968-69	E	5	č
Bill Peterson, LB 1968-72		5	Č
Jimmy Spencer, CB 1996	1		
Sandy Durko, FS 1970-72		4	0
Scott Perry, CB 1976-79		4	2
Doug Adams, LB 1971-74		3	9
Leo Barker, LB 1984-91		3	(
Ken Dyer, FS 1969-71		3	(
Kenny Graham, SS 1970		3	(
Louis Oliver, SS 1994	1	3	(
Jess Phillips, FS 1968-72		3	(
Carl Zander, LB 1985-91		3 2 2 2 2 2	(
Ken Avery, LB 1969-74		2	(
Mike Fuller, FS 1981-82		2	(
Harry Gunner, DE 1968-69	2	2	1
Roger Jones, CB 1994-96	3	2	18
Joe Kelly, LB 1986-89	4	2	(
Alonzo Mitz, DE 1991-92	2	-	i
Melvin Morgan, CB 1976-78	2	2	i
Crea Music EC 1006	4	2	Ì
Greg Myers, FS 1996	-	2	1
Bo Orlando, FS 1996	*****************	2	
Mitchell Price, CB 1990-93	4	2	(
John Simmons, CB 1981-86	б	2 2 2	
Daryl Smith, CB 1987-88		2	(
Jimmy Turner, CB 1983-86 .		2	1
Leon White, LB 1986-91		2	(
Sheldon White, CB 1993	1 manual 1		1
Solomon Wilcots, FS 1987-	90 4	2	(
Greg Bright, FS 1980-81		1)
Jim Browner, FS 1979-80		1	(

PLAYER	YRS	INT	TD
Ross Browner, DE 1978-86		1	0
Richard Carey, CB 1989	1	1	0
Al Coleman, FS 1969-71		1	0
Ricky Davis, FS 1975	1	4	0
Chris Devlin, LB 1975-78	4	1	0
Tom Dinkel, LB 1978-83, 85		1	0
Gerald Dixon, LB 1996		1	0
Eddie Edwards, DE 1977-88		t	0
Richard Fain, CB 1991		1	0
David Grant, DE 1988-91		1	0
John Guillory, DB 1969-70		1	0
Sherrill Headrick, LB 1968		1	0
Bryan Hicks, FS 1980-84	5	1	0
Charlie King, CB 1968-69		1	1
Jevon Langford, DE 1996		1	0
Ricardo McDonald, LB 1992-96		- 1	0
Rob Niehoff, FS 1987	1	1	0
Ron Pritchard, LB 1972-77			0
Rick Razzano, LB 1980-84		1	0
Jeff Schuh, LB 1981-85	5	1	0
Leonard Wheeler, CB 1992-96		+	0
Wilson Whitley, DT 1977-82	6	1	0
Dan Wilkinson, DT 1994-96		1	0

BENGALS PRO BOWL HISTORY

Former Bengals tackle Anthony Munoz was selected to play in 11 AFC-NFC Pro Bowl games, tied with Jerry Rice and Reggie White for the most Pro Bowl selections in NFL history.

The complete Bengals list:

PLAYER	SELECTIONS	YEARS*
Anthony Munoz, T		1981-91
Lemar Parrish, CB		1970-71, 1974-77
Ken Anderson, QB		1975-76, 1981-82
James Drasks DD	4	1000 1000 00
Isaac Curtis, WR Tommy Casanova, S		1973-76
Tommy Casanova, S		
Cris Collinsworth, WR		1981-83
Boomer Esiason, QB		
David Fulcher, S		
Rodney Holman, TE		
Max Montova, G		1986, 1988-89
Max Montoya, G Coy Bacon, DE Tim Krumrie, NT		1976-77
Tim Krumrie, NT		1987-88
Carl Pickens, WR		1995-96
Mike Reid, DT		
Bob Trumpy, TE		1970, 1973
Bob Trumpy, TE Ashley Ambrose, CB		1996
Jeff Blake, QB		1995
Eddie Brown, WR		1988
Harold Green, RB		1992
Pete Johnson, RB		1981
Jim LeClair, LB		
Pat McInally, P		1981
Pat McInally, P Chip Myers, WR		1972
Dan Ross, TE		1982
Eric Thomas, CB		1988

BENGALS HISTORY

*Year listed is season during which player earned Pro Bowl selection (not calendar year in which Pro Bowl game was played)

257 -

BENGALS CHRONOLOGY

Paul Brown, who left the Cleveland Browns following the 1962 season with an NFL record of 115-49-6, seven conference titles, and three NFL championships, had the urge to get back into football. His son Mike did a study on pro football expansion and recommended Cincinnati as a potential site. In **1965**, Brown met with Ohio Governor James Rhodes and the two agreed the state could accommodate a second pro football team

1966 Fearful the Reds baseball team would leave town and feeling pressure from local businessmen pushing for a pro football franchise, Cincinnati's city council approved the construction of Riverfront Stadium.

1967 Brown's group was awarded an AFL expansion franchise. Brown called the team the Bengals, the name of Cincinnati's pro teams in the old AFL of the late 1930s. The Bengals acquired their first player late in the year when they traded two draft picks to Miami for quarterback John Stofa.

1968 The Bengals were awarded 40 veteran players in the allocation draft. In the college draft, they selected Tennessee center Bob Johnson as their first pick. Other draftees included running backs Jess Phillips and Essex Johnson, tight end Bob Trumpy, linebacker Al Beauchamp, and tackle Howard Fest. The Bengals lost their first preseason game 38-14 to Kansas City before 21,682 fans at Nippert Stadium. The Bengals upset Denver 24-10 and Buffalo 34-23 in their first two regular season home games. Paul Robinson led the AFL in rushing with 1,023 yards and was named Rookie of the Year.

1969 Brown drafted quarterback Greg Cook of the Univ. of Cincinnati in the first round. The same draft also produced linebacker Bill Bergey. The Bengals jumped out to a 3-0 record, but the club finished 4-9-1. Brown was named AFL Coach of the Year. Bergey was honored as the AFL Defensive Rookie of the Year, and Cook won the AFL passing title.

1970 The NFL-AFL merger look place before the season, and the Bengals made their first NFL campaign a memorable one. After losing 6 of their first 7 games, they rallied for an 8-6 finish and won the new AFC Central Division. In their first playoff game, they lost 17-0 to Baltimore, which would go on to beat Dallas in the Super Bowl. QB Greg Cook was forced to the injured reserve list in training camp with a shoulder injury that would end his career, and Virgil Carter took over as the starter.

1971 The Bengals picked up QB Ken Anderson and tackle Vernon Holland in the draft, then went 5-0-1 in preseason play. After starting the regular season with a 37-14 win over Philadelphia, the Bengals lost seven in a row on the way to a 4-10 record.

1972 Looking for defensive help, Brown drafted end Sherman White. safety Tommy Casanova, linebacker Jim LeClair, and cornerback Bernard Jackson. Anderson unseated Carter as starting quarterback and the Bengals won three of their last four to post an 8-6 record. Chip Myers set a club record with 57 pass receptions.

1973 Brown drafted wide receiver Isaac Curtis and runners Boobie Clark and Lenvil Elliott. The Bengals split their first eight games, then swept their last six and won their second AFC Central Division title. Cincinnati lost to Miami 34-16 in the AFC playoffs. Clark, who finished the year with 988 yards rushing and 45 pass receptions, was named AFC Rookie of the Year. Essex Johnson led Cincinnati with a careerhigh 997 yards rushing and Curtis caught 45 passes.

1974 Cincinnati traded Bill Bergey to Philadelphia for two firstround draft choices and a third-round pick in 1977. LeClair replaced Bergey at middle linebacker. The Bengals won four of their first five games but couldn't keep pace with Super Bowl-bound Pittsburgh. Anderson won the NFL passing championship and completed a clubrecord 64.9 percent of his attempts. Cornerback Lemar Parrish led the NFL in punt returns.

- 258 -

1975 The Bengals opened with six straight wins. LeClair preserved a 21-19 victory over Houston, making all four tackles in a goal-line stand. The Bengals won their eighth game in nine starts against Buffalo as Anderson completed 30 of 46 passes for 447 yards, the tenth-highest one-game total in NFL history. Cincinnati scored 27 points in the first quarter to crush San Diego 47-17 and tinish 11-3, its best regularseason record. The Bengals qualified as the AFC wild card team for the playoffs, but their losing postseason record continued with a 31-28 setback to Oakland. Anderson won his second NFL passing championship. A serious blow was the loss of defensive tackle Mike Reid, who refired at age 26 to pursue a career in music.

1976 Brown announced his retirement after 41 seasons of coaching and named Bill Johnson, his long-time assistant, as the successor. Brown continued to serve as the club's general manager and vice president. The Bengals acquired defensive end Coy Bacon in a trade with San Diego and drafted hallback Archie Griffin, the two-time Heisman Trophy winner from Ohio State. The Bengals set a fast pace in the AFC Central Division, winning nine of their first 11 games. The season came down to games against Pittsburgh and Oakland and the Bengals lost both. Those defeats not only cost Cincinnati the division title, but the AFC wild card spot as well. Cornerback Ken Riley led the AFC with nine interceptions.

1977 A loss to Houston in the final game cost the Bengals a spot in the playoffs. The team finished with an 8-6 record. Curtis missed the final six games with a knee injury. Bob Trumpy retired.

1978 QB Ken Anderson missed the first four games with a broken bone in his right hand, and Homer Rice replaced Bill Johnson as head. coach after the team started 0-5. The team dipped to marks of 0-8 and 1-12 before rebounding under Rice to win the last three games. In the season finale, the Bengals blasted Cleveland 48-16, setting series records for points and victory margin.

1979 Alter six straight losses to open the season, the Bengals stunned Pittsburgh 34-10, recovering seven Steeler fumbles. CB Ray Griffin ran back an intercepted pass a club-record 96 yards in a 26-24 loss to San Diego. Pete Johnson powered his way to 15 TDs, but the Bengals struggled to their second straight 4-12 record. Former Cleveland coach Forrest Gregg was named to replace Rice as head coach.

1980 Scoring touchdowns was the major problem as the Bengals went 6-10 in 1980. They managed only 244 points, lowest in the AFC. Anderson had a sub-par year with only six touchdown passes. The Bengals won only one of their first five games, but upset detending Super Bowl champion Pittsburgh twice. First-round draft choice Anthony Munoz impressed at offensive tackle.

1981 The Bengals unveiled new uniforms with tiger-striped helmets. jerseys and pants. They had at least a share of the AFC Central lead the entire season and, on December 13, Anderson threw two touchdowns as the Bengals clinched the division with a 17-10 victory over the Steelers. Cornerback Louis Breeden tied an NFL record when he returned an interception 102 yards for a touchdown in Cincinnati's 40-17 victory over the Chargers in San Diego. Anderson led the NFL in passing with a 98.5 rating. On January 3, the Bengals beat the Buffalo Bills 28-21 in an AFC divisional playoff game. A week later, playing in their first AFC Championship Game, the Bengals defeated San Diego 27-7 at Riverfront Stadium in a temperature of nine degrees below zero with a wind-chill factor of minus 59. In Super Bowl XVI on January 24 in Pontiac, MI, the Bengals trailed 20-0 at halltime and couldn't make up the deficit. losing to San Francisco 26-21.

1982 The Bengals followed up their Super Bowl season with another strong showing. They finished the strike-shortened season behind only the Raiders with a 7-2 mark. The Jets caught them sleeping in the first round of the playoffs, though, beating the Bengals 44-17. Anderson led the AFC in passing for the fourth time as the Bengals boasted the second-best offense in the NFL.

- 259

(Bengals Chronology - cont'd)

1983 The Bengals' season looked promising at the start of 1983, but a horrendous opening brought about a premature ending. Cincinnali started the season by losing six of its first seven games. The Bengals never recovered and finished 7-9. Despite the losing record, the Bengals claimed the top overall defense in the NFL. In the off-season, Gregg resigned as head coach and Sam Wyche was named as his replacement.

1984 Pete Johnson was traded to San Diego for running back James Brooks. The Bengals lost their first five games, then bounced back to win eight of the last 11 and force the AFC Central Division championship race into the final week of the season, only to fall a game short of Pittsburgh. Cincinnati finished 8-8.

1985 Wide receiver Eddie Brown from Miami (Fla.) was the Bengals' top draft choice. Wide receiver Isaac Curtis, a premier Bengal for 12 years, retired shortly before training camp opened. Cincinnati finished 7-9 and was in the thick of the AFC Central race, which Cleveland won with an 8-8 record. Second-year guarterback Boomer Esiason replaced Ken Anderson. Offensive tackle Anthony Munoz was named to the AFC Pro Bowl team for the fifth consecutive time. The Bengals set a club scoring record with 441 points.

1986 Cincinnati's No. 1 choice in the college draft was Washington linebacker Joe Kelly. Wide receiver Tim McGee of Tennessee was drafted later in the first round. Punter Pat McInally retired. The Bengals unleashed a high-powered offense in their battle for the AFC Central Division title and finished 10-6, narrowly missing a playoff berth. Tackle Anthony Munoz was selected to the AFC Pro Bowl team for the sixth year in a row. He was joined by guard Max Montoya, running back James Brooks and quarterback Boomer Esiason. Linebacker Reggie Williams was selected "One of the Top 10 Young Men in America" by the United States Jaycees. Later, Williams was selected NFL Man of the Year Jor his efforts to charity and the community. Munoz was named Seagrams' top offensive lineman of 1986.

1987 The Bengals won their season opener in Indianapolis, but then the season turned sour. They lost the next week to San Francisco, suffered the turmoil of the NFL players' strike for the next three weeks, and were unable to regroup when the strike was over. Their 4-11 record was their worst since 1979. Individual bright spots included Jim Breech leading the AFC in scoring with 97 points, Anthony Munoz being voted to his seventh straight Pro Bowl, and nose tackle Tim Krumrie making his first Pro Bowl.

1988 The Bengals brought about the biggest turnaround in NFL history by rising from their 4-11 linish of 1987 to a 12-4 regular-season record. They won the AFC Central Division litle, and defeated Buffalo 21-10 for the AFC Championship on January 8 (1989). On January 22 (1989), they appeared in their second Super Bowl and lost 20-16 to San Francisco when the 49ers scored a touchdown with 34 seconds remaining in the game. Coach Sam Wyche's team posted a 14-5 mark in regular and postseason play, best in the NFL. Wyche received numerous honors for his brilliant coaching and nine Bengals were selected for the Pro Bowl - quarterback Boomer Esiason, nose tackle Tim Krumrie, tackle Anthony Munoz, guard Max Montoya, light end. Rodney Holman, wide receiver Eddie Brown, running back James Brooks, salety David Fulcher and cornerback Eric Thomas. Esiason was voted the NFL's Most Valuable Player and Munoz the top offensive lineman. In January of '88, linebacker Reggie Williams received the "Sportsman of the Year" award from Sports Illustrated. Defensive back Rickey Dixon, an All-American from Oklahoma, was the Bengals' first selection in the 1988 draft. "Ickey" Woods, the top rusher in college football in 1987 while at Nevada-Las Vegas, was Cincinnati's second choice. Woods led the Bengals in rushing in 1988 with 1,066 yards.

1989 The Bengals traded their first round draft choice to Atlanta for three later selections. Eric Ball, a running back from UCLA, was Cincinnati's first selection, coming in the second round. The Bengals, hit hard by injuries throughout the season, went 8-8 and narrowly missed gaining a spot in the playoffs. Six Bengals were selected for the Pro Bowl — tackle Anthony Munoz, quarterback Boomer Esiason, strong safety David Fulcher, running back James Brooks, tight end Rodney Holman and guard Max Montoya.

1990 The Bengals drafted Baylor linebacker James Francis in the first round of the draft. Running back Harold Green of South Carolina was the second round choice. Cincinnati posted a 9-7 regular season record to win the AFC Central Division Championship and move into the playoffs, where the Bengals belted the Houston Oilers 41-14 before losing to the Los Angeles Raiders 20-10 in the second round. Three Bengals were selected for the Pro Bowl game — tackle Anthony Munoz, tight end Rodney Holman and safety David Fulcher.

1991 Cincinnati drafted outside linebacker Alfred Williams, an All-American from Colorado, in the first round of the 1991 draft. Paul Brown, founder of the Bengals and a member of the Pro Football Hall of Fame, died August 5. The Bengals had a 3-13 season record. Dave Shula replaced Sam Wyche as head coach following the season.

1992 The Bengals made quarterback David Klingler, who played in college for the University of Houston, their No. 1 draft choice. Klingler started four of the final five games of the season in which the Bengals finished 5-11. Harold Green rushed for 1,170 yards and was selected to play in the Pro Bowl. All-Pro Anthony Munoz played his final game for the Bengals. Michael Pope was named offensive coordinator after the season and Ken Anderson was signed as coach of the quarterbacks.

1993 Defensive lineman John Copeland, an All-American from Alabama, was the Bengals' first-round draft choice. The Bengals acquired cornerbacks Sheldon White and Mike Brim and quarterback Jay Schroeder, who were unrestricted free agents, and lost cornerback Eric Thomas, wide receiver Tim McGee, safety Barney Bussey and tight end Jim Riggs. Quarterback Boomer Esiason was traded to the New York Jets for a third-round draft choice. The young Bengals lost their first 10 games before defeating the Los Angeles Raiders 16-10. Cincinnati then had wins over the Los Angeles Rams 15-3 and the Atlanta Falcons 21-17 in the final weeks of the season to finish 3-13.

1994 The Cincinnati coaching staff underwent a change when Bruce Coslet, former head coach of the New York Jets, returned as the offensive coordinator and Larry Peccatiello became defensive coordinator after Ron Lynn resigned. The Bengals signed eight veteran free agents while losing only one and they used the top pick in the draft on Ohio State defensive tackle Dan Wilkinson. The team lost its lirst eight games of the season. With quarterbacks David Klingler and Erik Wilhelm sidelined with injuries in the eighth contest, third-string quarterback Jeff Blake started against two-time defending Super Bowl champion Dallas and nearly pulled off the upset victory before losing, 23-20. Blake went on to amaze the league with his performances and never relinquished his starting role. The Bengals finished 3-13.

1995 The Bengals traded up in the first round of the draft for the first time, and selected Penn State RB Ki-Jana Carter with the No. 1 overall pick, obtained from Carolina. Carter suffered a knee injury in the third preseason game and missed his entire rookle season. Nonetheless, the Bengals made a dramatic improvement over the previous four years, going 7-9 with five losses by just three points each. QB Jeff Blake, WR Carl Pickens and PK Doug Pelfrey posted record Bengal seasons, and Blake and Pickens went on to start in the Pro Bowl.

1996 On March 19, Hamilton County voters approved a half-cent sales tax increase to fund two new stadiums, taking a major step to ensure the Bengals' future in Cincinnati. The team lost six of its first seven games, but Cincinnati's fortunes took a U-turn after offensive coordinator Bruce Coslet was promoted to head coach Oct. 21, replacing Dave Shula. Coslet directed the team to a 7-2 finish, including a 5-0 mark at Cinergy Field, and the final 8-8 record was Cincinnati's first .500-or-better season since 1990. On Dec. 15, it was announced Coslet

- 261 -

(Bengals Chronology - cont'd)

had agreed to a four-year contract extension through the 2000 season. The defense set a team record with 34 interceptions, and CB Ashley Ambrose was named a Pro Bowl starter along with WR Carl Pickens, who caught 100 passes to break his own leam reception record.

EARLY 1997 Progress continued on new stadium plans to secure the Bengals' future in Cincinnati. The team reached agreement with Hamilton County officials on a western riverfront site, and on May 29. team president Mike Brown signed a lease committing the team through 2026. The team and the county declined to sell naming rights, opting instead to christen the facility Paul Brown Stadium. The new stadium was scheduled for completion in time for the 2000 NFL season. QB Boomer Esiason returned to the Bengals, signing as a free agent after leaving the Arizona Cardinals. The Bengals selected LB Reinard Wilson of Florida State with their first pick in the draft, and after 29 years of holding training camp at Wilmington (Ohio) College, the team prepared to open camp at a new site, Georgetown College in Georgetown, Ky.

CINCINNATI PRO FOOTBALL HISTORY

Cincinnati was home to two other football teams in the National Football League prior to the present-day Bengals.

One of the teams, known as the Cincinnati Celts, was a member of the NFL — then known as the American Professional Football Association — in the league's second season in 1921. That team finished with a 1-3-0 record, tying for 13th place in the 21-team league.

In 1933, the NFL granted the city another franchise, this time called the Cincinnati Reds. They competed in the league for two seasons before folding. The Reds finished with a 3-6 record and fourth place in the league's Western Division in 1933. In 1934, they lost their first eight games before suspending operations. The St. Louis Gunners, an independent team, joined the NFL by buying the Cincinnati franchise and went 1-2 the last three weeks of the season.

It was a third team, however — one which was not a member of the NFL — that eventually proved to be the closest link to today's modern-era team.

In 1937, a team known as the Cincinnati Bengals was formed as a member of the rival American Football League. It was that team's nickname which was later adopted by today's NFL franchise.

The 1937 Bengals finished with a 2-3-2 record in their first year, but the AFL folded after the season. The Bengals continued as an independent team in 1938, playing three NFL teams that year. They beat the Chicago Bears, 17-13, and the Pittsburgh Pirates, 38-0, and tied the Chicago Cardinals, 7-7.

In 1939, the Bengals joined a new AFL, finishing in second place with a 6-2 record. But again, the league tolded after the season.

Once again in 1940, another new AFL emerged, and again the Bengals joined. They recorded 1-7-0 and 1-5-2 marks in 1940 and 1941, respectively. That AFL suffered the fate of the two AFLs before it, folding after the 1941 season. Only this time, the Bengals folded along with it.

Pro football returned to Cincinnali 26 years later in 1967 when Paul Brown headed an ownership group which landed an expansion franchise in the modern-era American Football League. Brown, a Pro Football Hall of Famer who founded and coached the Cleveland Browns from 1946-62, picked the name Bengals for the new team "to give it a link with past professional football in Cincinnati,"

Hundreds of names were suggested by fans in an effort to name the new Cincinnati team, the most popular being Buckeyes. It was rejected to avoid confusion with the Ohio State Buckeyes.

The Bengals began play in the AFL in 1968. The AFL merged with the NFL in 1970, and the Bengals have been members ever since.

BENGALS TOUGH IN OT

The Bengals have been among the NFL's best teams in regular-season overtime, with a 12-7-0 record and .632 winning percentage.

Only Minnesota has more overtime victories, and the Vikings (13-12-2) have played eight more overtime games than Cincinnati.

The Bengals rank 4th In the NFL in overtime winning percentage, behind only Pittsburgh at .700 (10-4-1 record). Buffalo at .687 (11-5-0 record) and Dallas at .643 (9-5-0 record).

Former Bengal Jim Breech kicked an NFL-record nine winning field goals in overfime, never missing one in an extra period.

Overtime for regular-season games was instituted in the NFL in 1974.

The Bengals' overtime history (times listed are elapsed time in OT; hometeam in CAPS);

10/30/77 — CINCINNATI 13, Houston 10. Bengals win toss. Chris Bahr kicks 22-yard field goal at 5:51

9/10/78 — CLEVELAND 13, Cincinnati 10. Browns win toss. Collins. returns kickoff 41 yards to Browns' 47. Cockroft kicks 27-yard FG at 4:30.

9/23/79 — Houston 30, CINCINNATI 27. Bengals' longest overtime game. Oilers win toss. Houston punts. Bahr's 32-yard field goal attempt is wide right at 8:05. Parsley's punt downed on Bengals 5. McInally punts and Ellender returns to Bengals 42. Fritsch's third-down, 29-yard field goal attempt hits left upright and bounces through at 14:28.

12/14/80 — Cincinnati 17, CHICAGO 14. Bengals win loss. Breech kicks 28-yard field goal at 4:23.

9/27/81 — CINCINNATI 27, Buffato 24. Bills win toss: Cater punts into end zone for touchback. Bengals drive to Bills 10. Breech kicks 28-yard field goal at 9.33.

9/19/82 — PITTSBURGH 26, Cincinnati 20, Bengals win toss Woodruff intercepts Anderson pass and returns if 30 yards to Cincinnati 2 Bradshaw completes 2-yard TD pass to Stallworth on first down at 1:08, 12/2/84 — Cincinnati 20, CLEVELAND 17, Browns win toss,

12/2/84 — Cincinnati 20, CLEVELAND 17. Browns win toss. Simmons returns Cox's punt 30 yards to Cleveland 35. Breech kicks 35-yard lield goal seven plays later at 4:34.

9/14/86 — CINCINNATI 36, Buffalo 33. Bengals' quickest overtime victory. Bills win toss. Zander intercepts Kelly's first down pass and returns it to Bills' 17. Breech kicks 23-yard FG two plays later at 0.56.

12/6/87 — CINCINNATI 30, Kansas City 27. Bengals win toss. Teams trade punts. Breech kicks 32-yard FG 16 plays later at 9,44.

12/17/88 — CINCINNÁTI 20, Washington 17. Bengals win loss. Grant recovers Williams' tumble at Redskins' 17. Breech kicks 20-yard field goal three plays later at 7:01.

10/7/90 — Cincinnati 34, LOS ANGELES RAMS 31. Rams win loss. Possession exchanged four times, Bengals start scoring drive from their 11 and win on 44-yard FG by Breech at 11:56.

12/9/90 — San Francisco 20, CINCINNATI 17, 49ers win toss and drive from their 19 to Bengals six. Cofer kicks 23-yard FG at 6:12.

11/10/91 — Pittsburgh 33, CINCINNATI 27. Steelers win toss and are stopped by Bengals on their 29, forcing a punt. Steelers recover Bengals fumble on Pittsburgh 37, then score on 26-yard pass from O'Donnell to Green at 6:32.

9/13/92 — CINCINNATI 24, Los Angeles Raiders 21. Raiders win toss, tumble kickoff and Cincinnati's Antoine Bennett recovers at LA 21. Breech kicks 34-yard field goal at 1:01.

11/8/92 — Cincinnati 31, CHICAGO 28. Bears win toss. Bengals force punt & drive to Bears' 18-yard line. Breech kicks 36-yard FG at 8:39.

11/6/94 — Cincinnati 20, SEATTLE 17, Bengals defense stops Seahawks twice, and Blake passes 76 yards to Scott on first down to Seahawks 7, Peltrey kicks 26-yard field goal on first down at 8:14.

9/3/95 — Cincinnati 24, INDIANAPOLIS 21. Bengals win toss, and drive 54 yards in 6 plays to set up 47-yard Pellrey field goal at 2:36. Fourth overtime victory in a row for Cincinnati.

10/29/95 — Cleveland 29, CINCINNATI 26. Browns punt, Bengats punt and Browns punt again, all with no first downs. On Bengals' second possession, Hall intercepts Blake's pass and returns to Bengals' 45. Browns drive 34 yards in 6 plays, setting up Stover's 28-yard FG at 6:30 10/6/96 — Houston 30, CINCINNATI 27. Bengals were unable to make

10/6/96 — Houston 30, CINCINNATI 27. Bengals were unable to make a first down after getting the overtime kickoff, and Houston responded by driving 51 yards in 8 plays to win on AI Del Greco's 49-yard field goal at 4:22.

YEAR-BY-YEAR FINAL STATISTICS

1968 F	INAL	ST/	ATS (3	-11-	0)	U
Date W/l Sept. 6 L Sept. 15 W Sept. 22 W Sept. 22 U Oct. 6 L Oct. 70 L Oct. 70 L Oct. 70 L Nov. 10 L Nov. 17 W Nov. 17 W Nov. 24 L Dec. 8 L		Dell Bu Bu Sat at to Kat to Kat to to to to to to to to to to to to to	pponent San Dieg inver iffato in Diego Deriver Kansas C iami Dakland Dakland insas City Mlami ikland Boston N.Y Jets	0 33 25 24 28 41 28 41 25 37 24 25 37 24 31	Att. 687 049 045 6642 257 096 942 083 012 537 747 116 796 111	OFFENSE SE Warre Sant LT Ernie LG Dave C Bob RG Pat M RT Howa TE Bob TEL Rod OB John RB Paul RB Tom I RB Tom Trumpy
TEAM STAT TOTAL FIRST Rustring Parsing Penalty TOTAL NET 1 Avg. Per G Total Plays Avg. Per P NET YARDS Avg. Per G Sacked/Yar Gross Yard Completion Had Interco PUNTS/AVEE FUMBLES/B TOUCHDOW Rustring Passing Passing	rARDS ame ay RUSHIN ame ds Lost s efions t Pct pted RAGS ALL LDS	5 G 1 3	engals 171 171 173 13426 2447 772 4.4 1807 1291 1619 1156 13/167 13/167 13/96 13/167 53.4 11 14/40 27/10 27/10 214 4 4 4 14 4 5 14 4 5 14 4 5 14 4 5 14 4 5 14 5 14 5 14 5 14 5 14 5 14 5 14 15 15 15 15 15 15 15 15 15 15	3 1 32 411 53/ 52	ents 275 116 140 4717 3916 51 516 516 2097 4998 2097 2098 2097 2097 2098 2097 2012 51.6 10 2037 2012 51.6 10 2037 2012 51.6 10 2037 2037 2037 2037 2037 2037 2037 203	Sherman Roomson McVea Smiley Banks Banks Banks Ulamo Banks White Bengals Opponents INTERCEPTI Phillips Beauchamp King Gunner Smith Headnck Bengals Opponents Smith Hunt Headnck Bengals Opponents Philips Smith Hunt Headnck Bengals Opponents Smith Hunt Hunt Headnck Bengals Opponents Smith Hunt Hunt Headnck Bengals Opponents Smith Hunt Hunt Headnck
Robinson E. Johnson McVea Trumpy Sherman Banks Beauchamp Griffin Hum King Smiley Gumer	TD-Ru- 0 0 8 3 1 0 0 0 8 3 3 1 0 0 0 0 8 3 3 1 0 0 0 0 0 0 0 0 0 0 0 0 0 0 0 0 0	01000000000000000000000000000000000000	20/20 1 	108 FG S 3/26 00 - 00	Tot 215 329 TP 59 64 18 10 6666662 215 329 0/0	Livingston. Smith Keeling Bengals Opponents Public Public Spitter Williams Spitter Williams Spitter Williams Stoloson Bengals Copponents Ljonnspn Banks Williams Spitter
RUSHING Robinson E Johnson Smiley McVea Banks Wyche Lamb Sattold Warten Livingstim Keeling Philips Hunt Wastungton Sherman Stofa Trumpy Bengals Opponents	No 238 26 63 9 34 12 17 1 1 1 1 1 1 1 1 1 1 1 1 1 1 1 1 1	Yds 1023 178 146 1331 131 177 117 177 117 10 7 7 5 4 4 4 4 4 4 4 4 4 4 4 10 7 7 7 117 10 7 7 7 10 1023 178 1023 178 105 1023 178 105 1023 178 105 1023 178 105 105 105 105 105 105 105 105 105 105	Avg 4.6.2.4.8.9.2.6.0.3.4.0.0.0.0.0.0.0.0.0.0.0.0.0.0.0.0.0	Lg 871 411 11 801 20 21 17 21 12 11	TD 831100000000000000000000000000000000000	Petersom Robingson Philips McClure Saftuid Bengals Opponents FIELD GOAL Livingston FIELD GOA Livingston FIELD GOA Livingston FIELD GOA Livingston (115, 396) (1 115, 396) (2 15, 288, 2) Sherman (1 15, 288, 2) Sherman (1 1, 1) (1, 1) (1) (224)
PASSING Stofa Warren Wyche Keeling Bengals Opponents	177 80 55 1 313	mp 85 47 35 0 167 212	Yds 896 506 494 0 1896 2903	Cmp 48.0 58.8 63.6 0.0 53.4 51.6	Yds/ All 5 06 6 33 8 98 0.00 6.06 7.06	TD % 5 2.8 1 1.3 2 3.6 0 00 8 2.6 25 6.1

USUAL STARTERS OFFENSE DEFENSE
SE Warren McVea, LE Jim Grittin Saint Sallold LDT Andy Rice LT Emin Wrigh RDT Bill Staley LG Dave Middendorf HE Harry Gunner
E Bob Johnson LLB Al Beauchamp RG Pat Matson MLB Sherrill Beadrick BT Howard Feet BLB Frank Buncom
TE Bob Trumpy LHB Fletcher Smith FL Rod Sherman RHB Charite King OB John Stota LS Jess Phillips R6 Paul Robinson RS Bobby Hunt P Tom Smithu
no ion anney
RECEIVING No Yds Avg Lg TD Trumpy 37 639 17.3 801 3- Sherman 31 374 12.1 271 1
Robinson 24 128 5.3 681 1 McVea 21 264 12.6 551 2 Smiloy 19 85 4.5 17 0 Satiold 16 172 10.8 25 0
Himilick 6, 75 12.5 22 0 Lamb 4 77 19.3 60 0 Banks 4 15 3,8 13 1
White 2 18 9.0 11 0 E. Johnson 1 33 33.0 33 0 Peterson 1 10 10.0 10 0
Wycho 1 5 5.0 5 0 Bengals 167 1896 11.4 80t 8 Opponents 212 2903 13.7 - 25
INTERCEPTIONS No Yds Avg Lg TD Phillips 3 26 8.7 23 0 Beauchamp 2 35 17.5 18 1
Beauchamp 2 35 17.5 18 1 King 1 32 32.0 321 32
Hunt 1 15 15.0 15 0 Headmox 1 0 0.0 0 0
Bengals 10 144 14.4 321 2 Opponents 11 79 7.2 - 0
PUNTING No Yds Avg TB Lg B Livingston 70 3036 43 4 2 66 0
Keeling 6 170 28.3 0 35 0 Bengals 84 3436 40.9 2 66 0
Opponents 63 2782 44.2 PUNT RETURNS Ret FC Yds Avg Lg TD
E.Johnson 22 2 111 5.0 45 0 Phillips 2 1 16 8.0 11 0
Spitter 2 4 51 25.5 40 0 Williams .2 0 14 7.0 13 0 King .1 0 3 3.0 3 0
Robinson 1 0 1 10 1 0 Bengals 30 7 196 6.5 45 0 Opponents 41 - 252 6.1 - 0
KICKOFFRETURNS No Yds Avn In TD
MaVea 14 310 22.1 30 0 E Johnson 14 266 19.0 31 0 Banks 6 106 17.7 24 0 Williams 5 112 22.4 33 0
Spiller 5 91 18.2 28 0 Peterson 3 80 26.7 30 0 Robinson 3 58 19.3 22 0
Phillips 1 23 23.0 23 0 McClure 1 11 11.0 11 0
Randall 1 11 11.0 11 0 Saffuld 1 0 0.0 0 0
Bengals 54 1068 19.8 33 0 Opponents 40 977 24.4 100t 1
FIELD GOALS 1-19 20-29 30-39 40-49 50+ Livingsten 4/6 5/7 3/6 1/6 0/1
Sherman 0/0 D/0 D/1 D/0 D/0 Bengals 4/6 5/7 3/7 1/6 D/1
FIELD GOAL ATTEMPTS BY GAME: Livingston: (356, 226) (496, 43N) (308, 32N, 115, 396) (41N, 216, 37N) (44N, 52N) (156) (19N) (49N, 37G) (28G, 42N, 16N) (29G, 23G, 15G, 28B, 27N) (126) (-) (-) (-) Nherman: (-) (-) (-) (-) (-) (-) (-) (-) (-) (-)
TD Int Sack/ TD % INT % Lg Lost Rat 5 2.8 5 2.8 60 17/140 50.8 1 1.3 4 5.0 451 10/69 60.7
2 3.6 2 3.6 801 11/68 895 0 00 0 0 0 0 0 0/0 395 8 2.6 11 3.5 801 38/277 65.7 25 6.1 10 2.4 - 32/283 84.6

- 264 -

1969 FINAL Stats (4-9-1) Date W/L Score Opponent Att, Sept. 14 W 27-21 Miami 25.335 Sept. 21 W 34-20 San Drego 26.243 Sept. 21 W 34-20 San Drego 26.243 Sept. 28 W 24-19 Kansas City 27.812 Oct. 4 L 14-21 at San Drego 26.243 Oct. 12 L 7-21 N.Y. Jets 27.927 Oct. 19 L 23-30 Denver 27.920 Oct. 26 L 22-42 at Kansas City 50.934 Nov. 4 31-31 at Houston 45.298 Nov.45.2997 Nov. 9 31-31 at Houston 45.2987 Nov.45.2927 Nov. 40 L 7-40 at N.Y. Jets 62.128 Nov. 30 L 13-16 at Buffato 51.122	USUAL STARTERS DFFENSE DEFENSE UT Emic Wright LT Andy Rice LG Emic Park RD Bill Starey G Bob Johnson RE Stave Chomyszak- Guy Denits MLB Bill Bergey RT Howard Fest RE Bob Inney UB Bill Paterson TE Bob Trumpy UB Bill Paterson TE Bob Trumpy UB Bill Paterson RCB Ran Riley DB Greg Cook LS Al Coleman RB Paul Robinson RB Paul Robinson RB Paul Robinson RB Paul Robinson RB Stave Chomyszak- RCB Ran Riley LS Al Coleman RB Stave Phillips
Dec. 7 L 17-37 at Dakland 54.427 Dec. 14 L 162.7 at Denver 42.199 TEAM STATISTICS Bengals Opponents DTAL FIRST DOWNS 172 278 Rushing 66 135 Penativ 11 13 OTAL FIRST DOWNS 3868 5337 Avg. Per Game 276.3 381.2 Total Plays 728 935 Avg. Per Game 106.6 199.4 Total Rushes 963 623 Avg. Per Game 106.6 199.4 Total Rushes 963 623 NET YARDS PASSING 1523 2651 Avg. Per Game 106.6 189.4 Total Rushes 963 623 NET YARDS PASSING 2345 2655 Avg. Per Game 106.75 191.9 Sacked/Yards Lost 57/375 16/180 Gross Yards 2720 2860 Completion Pot 52.9	RECEIVING No Yds Avg Lg TD Crabitee 40 655 21.4 7.31 7 Trumpy 37 635 22.6 601* 9 Thomas 33.4 481 14.6 622 3 Robinson 20 104 52 25 0 Phillips 13 128 98 31 0 Myers 10 205 20.5 50 2 1 Smith 1 41 0 41 0 0 20 20 50 20 20 20 20 20 20 20 20 20 20 20 20 20 20 20 20 20 20 30.0 30 0 20 20 20 20 20 20 20 20 20 20 20 20 20 20 20 20 20 20 <t< th=""></t<>
Score by Periods 1 2 3 4 Tot Bengals 48 92 72 68 280 Opponents 78 130 68 91 367	Swanson 12 459 38.3 1 55 0 Mutilmann 2 38 19.0 0 38.1 1 24.1 16.1
SCORING TD-Ru-Pa-RI PAT FG S S Mublimann 0 0 0 32/33 16/24 0 80 Turmpy 9 9 0 - - 0 54 Crabitee 7 0 7 0 - 0 42 Robinson 4 1 3 0 - 0 24 Phillips 3 3 0 - - 0 14 Ners: 2 0 2 - 0 12 12 Robinson 1 1 0 - 0 18 Nyers: 2 0 - 0 16 Cook 1 1 0 - 0 16 56 50 Gunnet: 1 0 1 - 0 6 56	Opponents 55 2275 41.4 - 57 - PUNT RETURNS Ret FC Yds Avg Lg TD E Johnson 17 6 55 50 17 0 Thomas 4 3 15 3.8 12 0 Coleman 0 0 0 0 Guillory 1 0 0.00 0 Coleman 1 0 0 0 0 King 0 0 0 0 King 0 0 0 0 Coleman 1 0 0 0 0 King 0 0 0 0 King 0 1 0 0 0 D Bernyals 23 10 135 5.9 35 D Opponents 39 - 297 7.6 - 0 'Lateral No
Wyche 1 1 0 0 0 0 0 Bengals 33 10 22 1 32/33 16/24 1 280 Opponents 24 13 24 5 41/42 24/46 1 367 Two-point conversions: Bengals 0/0; Oppo- nents 0/0	KIČKOFF RETURNS No. Yds. Avg. Lg. TD E. Johnson 16 362 22.6 51 0 Riley 14 334 23.9 40 0 Guillory 8 170 21.3 28 0
RUSHING No Yds Avg Lg TO Phillips 118 578 49 83 3 Robinson 160 489 9 31 24 4 Cook 25 148 59 30 1 Wyche 12 107 69 22 1 Tumer 23 105 46 34 0 E Johnson 15 54 36 13 0 Livingston 1 180 16 0 Thomas 4 16 40 168 1 Lamb 5 15 7 0 8 16 7 0 Bengals 363 1523 4.2 83 10 0 0 Opponents 523 2651 5.1 80 13 3	Rotinson 5 168 33.6 74 0 Lamb 5 64 12.8 19 0 Phillips 3 52 17.3 29 0 Turner 3 15 5.0 13 0 Gunner 1 0 0.0 0 0 Bengals 55 1165 21.2 74 0 Opponents 39 1065 27.3 1051 1 FIELD GOALS 1-19 20-29 30-39 40-49 50+ Mublimann 6/6 5/5 3/4 1/3 1/6 Bengals 6/6 5/5 3/4 1/3 1/6 FIELD GOAL ATTEMPTS BY GAME: Mublimann: (216, 216) (176, 598, 50N, 236) (386, 1508) 27N() (168, (55N) (-1) (166, 45N, 266) (506) (306, 146, 35N, -140, 146, 36) (306, 146, 30, 146, 36) 27N() (168, (55N) (-1) (166, 45N, 266) (506) (506) (306, 146, 36)
Conp. Case Conp. Yds/ % Att Cook 197 106 1854 53.8 641 Wycne 108 54 638 500 7.66 Livingston 2 2 15 100.0 7.50 Getrike 1 1 3 100.0 7.50 Bengals 308 163 2720 52.9 8.63 Opponents 396 205 2866 51.8 7.24	TD % INT % Lg Lost Rat 15 7.6 11 3.6 781 29/195 88.3 7 6.5 4 1.7 201 28/180 82.3 0 0.0 0 0.0 17 0/0 97.9 0 0.0 0 0.1 13 30/0 118.8 22 7.1 15 4.9 801 57/375 85.5

1970 FINAL STATS (8-6-0) Date W/L Score Opponent Ait. Sept. 20 W 31-21 Gakland 56,616 Sept. 20 W 31-21 Gakland 56,816 Sept. 27 J J J Sept. 27 Oct. 11 L 27-30 all Cleveland SJ SJ Oct. 12 L 19-27 Kansas City SZ Z65 GL SZ Z65 Oct. 25 L D-20 at Washington SO 415 SZ Z65 Nov. 21 L D-20 at Washington SO 415 SZ Z65 Nov. 45 W 43-14 Butlalo 43.587 Nov. 245 Philsburgh S9 276 Nov. 29 W 26-8 New Orizona S9 342 Dec. 13 W 4435 Dec. 13 W 26-8 New Orizona S9 342 Dec. 13 W 4435	USUAL STARTERS OFFENSE Chip Mers Chip Mer
Dec. 20 W 45-7 Boston 50 157 TEAM STATISTICS Bengals Opponents 236 Rushing 100 87 236 Rushing 00 87 131 Passing 97 131 18 TOTAL FIRST DOWNS 3927 4178 Avg Per Game 280.5 298.4 TOTAL VET VARDS 3927 4178 Avg Per Game 260.5 298.4 Total Plays 4.7 4.8 NET VARDS RUSHING 2057 1643 NET VARDS RUSHING 1670 2635 Avg Per Game 146.19 110.2 Total Rushing 1670 2635 Avg Per Game 133.9 1727 Total Rushing 1047 20250 Games Varits Low 319/72 428/209 Dompletion Pet 50.7 428 Had Interceptiad 11 23 PUNTS/AVERAGE 71/48.1 817/784 POMUSTA/RER	RECEIVING No Yis Avg Lg TD Myers 32 542 16.9 561 TF Phillips 31 124 4.0 17 T Trumpy 29 480 16.6 531 2 Trumpy 29 480 16.6 531 2 Robinson 17 175 10.3 27 1 Lohnson 15 190 12.7 511 2 Desidet 8 98 12.3 24 18 Papersis 172 209 12.2 561 12 Opponents 209 2885 13.8 871 18 INTERCEPTIONS No Yds Avg Lg 10 Parrish 5 28 5.6 19 0 Parrish 5 28 5.6 19 0 Bergey 3 45 15.0 22 0 <tr< td=""></tr<>
Refurns 0 2 Score by Periods 1 2 3 4 Tot Bengals 56 11 85 60 312 255 Score by Periods 40 82 62 72 255 Score hy Periods 40 82 62 72 255 Score hy Periods 40 82 62 72 255 Score hy Periods 41 0 - 0 42 Robinson 6 1 0 - 0 3033 25/37 0.08 Robinson 6 1 0 - 0 30 - 0 42 Phillips 5 4 1 0 - 0 30 - 0 12 Catter 2 0 0 - - 0 12 Eatrie 1 0 - 0 12 Catter 2 0	PUNT RETURNS Ref FC Yds Avg Lg TD Parrish 23 15 194 84 791 1 E Johnson 7 1 72 103 36 0 Inhomas 4 10 20 5.0 11 0 Graham 1 2 41 41.0 41 0 Bengals 37 28 327 8.8 791 1 Opponents 48 11 392 8.2 631 2 KICKOFF RETURNS No Yds Avg Lg TD Parrish 16 462 30.1 951 1 Bohnson 14 363 25 9 36 0 E. Johnson 3 68 22 7 31 0 Denseter 4 48 12.0 22 0 Lamb 2 41 20.5 21 0 Bengals 39 1002 25.7 951 1 Opponents 33 774 23.5 51 0 FIELD GOALS 1-19 20-29 30-39 40-49 50+ Muhimam (43N 396, 51N) (356) (51G, 365, 52N) (43G 47N) (366, 43G, 22G, 300, 136()+1 136, 17G) (116, 356, 34G, 22G, 300, 136()+1 136, 17G) (116, 356, 34G, 22G, 300, 136()+1 136, 17G) (016, 356, 34G, 22G, 300, 34G) (016, 356) (016) 34G, 34G, 34G, 34G, 34G) (016) 356) (016) 34G, 34G) (016) 356) (016) 34G, 34G) (016) 34G, 34G) (016) 356) (016) 34G, 34G) (016) 34G, 34G) (016) 34G) (0
Dressler 18 77 43 17 0 Lamb 6 35 58 16 0 Choltnee 3 27 7.6 16 0 Lowis 2 8 4.0 7 0 Bengals 461 2057 4.5 761 16 Opponents 418 1543 3.7 36 11 PASSING Att Cmp Yds/ % Att Veche 7 6 3.9 75.0 97.6 Bengals 339 172 2097 50.7 6.7 Bengals 339 172 2097 50.7 6.7 Dopponents 428 209 2885 48.8 6.74	TD int Sack/ TD % INT % Lg Lost Rat 9 32 9 32 506 2/154 660 3 53 2 35 511 10/73 73 0 00 0 0 0 78 0/0 1057 12 3.5 11 3.2 561 31/227 68.4

÷

1971 FINAL STATS (4-10-0)	USUAL STARTERS
Date W/L Score Opponent Att. Sept. 19 W 37-14 Philadelphia 55,880 Sept. 26 1 10-21 af Pittsburgh 88,448 Oct. 3 1 17-20 af Green Bay 56,263 Oct. 40 1 13-23 Miami 60,299 Oct. 17 1 24-27 Creveland 60,284 Oct. 24 1 27-31 at Dakland 54,659 Oct. 31 L 6-10 at Houston 37,947 Nav 7 L 6-9 Athanta 59,604 Nov. 24 W 24-10 at Derver 51,200 Nov. 24 W 24-10 at Derver 59,380 Nov. 24 W 31-0 San Diego 59,380 Nov. 28 W 31-0 San Diego 59,580 Dec 5 L 27-31 at Cleveland 60,022 Drec 19 L 21-35 at N.Y. Jets 63,151	OFFENSE DEFENSE WR Eric Crabtree, LE Royce Berry Dis Myes LDT Mike Reid LT Ernie Wright, ROT Sleve Chomyscal Rulus Mayes RE Ron Carpenton LG Howard Fest LLB Al Beauchamp C Bob Johnson MLB Bill Bergey RG Pat Matton RLB Ken Avery RT Vernort Holland LCB: Lemar Partish Te Bob Tompy, RCB Ken Riley Bruce Coslid LS Fletcher Smith, WR Speedy Thomas, Neal Craig Bob Tompy RS Sandy Durko OB Virgil Carter RB Paul Rohmson RB Jess Philipp
Particip 12 230 243 Rushing 109 93 93 93 Passing 115 102 93 Passing 115 102 109 93 Passing 115 102 109 93 Avg. Per Game 304.7 279.0 101 114 Avg. Per Game 304.7 279.0 111 102 Total Plays 4.9 4.6 114 177.8 177.6 NET VARDS PASSING 2142 2128 177.6 172.0 104 124 2128 406 142 2128 407.0 30/254 30	RECEIVING No Yds Avg Lg TD Tummy 40 531 13.3 44 9 Myers 27 2265 10.6 20 1 Willa 2.4 223 9.3 29 D Thomas 2.2 3.7 1.4 9 DI Thomas 2.2 3.7 1.4 9 DI Dimesilw 2.1 3.5 7.7 TI 1 Casilit 2.1 3.5 7.7 TI 1 Casilit 2.1 3.5 7.7 TI 1 Casilit 2.1 3.5 7.6 2.6 0 Labrinson 14 2.58 18.4 671 2 2 Crabinson 8 47 5.9 16 0 Marshall 2 15.3 901 15 0 15 Opponents 157 2.882 15.2
appearant, and the state of the	PUNTING No Yds Avg TB Lg B Lewis 72 3229 448 8 56 0 Diressler 1 34 40 0 34 0 Bengals 73 2988 440.9 - - - PUNT RETURNS Ret FC Yds Avg Lg TD Parrish 12 9.83 7.8 47 0 Durko 6 11 14 2.3 7 0 Bengals 25 29 145 5.8 47 0 Dourko 3 5 28 9.3 14 0 24 7 0 Bengals 25 29 145 5.8 47 0 0 0 0 18 35 18.5 37 0 0 0 0 0 0 0 0 0 0 0 0 0
RUSHING Willis No Yds Avg Lg TD Willis 135 590 44 36. 7 E. Johnson 85 522 51 86f 4 Phillips 94 420 4.5 31 D Robinson 49 213 4.3 17 1 Dressler 54 204 38 13 1 Anderson 22 125 5.7 16 1 Cartur 9 423 2.6 7 0 Durko 7 7.0 7 0 0 Lewis 8 6 7 0 0 Crabitee 1 1 0.5 0 0 Tromass 2 244 4.6 861 14 Opponents 446 1778 4.0 - 11	E. Johnson 2 40 20.0 21 0 Dressler 1 20 20.0 20 0 Kelly 1 0 00 0 0 Opponents 39 1024 26.3 - 0 FIELD GOALS 1-19 20-29 30-39 40-49 50- Munimarm 6/6 5/8 4/9 4/10 1/3 FIELD GOAL ATTEMPTS BY GAME: Munimarm (266, 344, 366, 356) (45N, 336, 51M) (266, 1166, 27N, 96) (126) (116, 378, 336), 51M) (266), (166, 27N, 96) (126) (116, 378, 336), 51M) (528), (166, 27N, 96) (126) (116, 378, 336), (165, 369, 7N, 32N) (300, 516, 246) (146, 48N) (-1 (406, 35N, 43N) (52N, 466, 246) (27N, 180, 226) (43N, 49N, 44N)
PASSING Att Cmp Yds/ Carter 222 138 1624 622 7.32 Anderson 131 72 777 55.0 9.93 Lewis 10 3 18 30.0 180 Wilhs 2 1 6 50.0 400 Bengais 365 214 2427 53.6 6.65 Opponents 335 157 2382 46.9 7.11	TD Int Sack/ 10 45 7 3.2 901 13/122 862. 5 3.8 4 3.1 44 23/59 72.6 0 0.0 0.0 1.44 23/59 72.6 0 0.0 0.0 1.44 23/59 72.6 0 0.0 0.0 8 0/02 60.0 15 4.1 11 3.0 901 40/303 79.8 19 5.7 27 8.1 - 30/254 56.1

Sept. 17 W 3.1-7 ar.K Sept. 24 W 15-10 Pith Oct. 1 L 6-27 ar.C Oct. 8 W 21-10 Der Oct. 15 W 23-15 ar.K Oct. 22 L 12-15 ar.K Oct. 22 L 12-15 ar.K Nov 5 L 17-40 ar.F Nov 12 L 14-20 Daw Nov 19 L 19-20 Bath Nov 26 W 13-3 ar.C	ponent Att. lew England 60.999 sburgh sburgh 54.292 leveland 81.564 iver 55.812 ansas City 70.068 assas City 70.068 assas City 50.350 vistor 59.499 Vitsburgh 50.350 lind 59.495 lind 59.491 lind 59.491	USUAL STARTERS OFFENSE DEFENSE WR Speedy Thomas LE Royce Berry LT Stan Wallers LDI Mike Reid LG Howarf Fact ROT Seve Chomyszak C Bob Johnson RE Sherman White RG PAI Mitson LE Al Beauchamp RT Verrion Holland MLB Bill Bergey TE Bob Tumpy RLB Ken Avery WR Chip Mywis LCB Lemar Partish QB Kan Anderson ROB Ken Riley RB Essex Johnson IS Neal Craig RB Doug Dressier RS Temmy Casanova
Dec 9 L 24-27 Cle Dec 17 W 61-17 al H TEAM STATISTICS Ber TOTAL FIRST DOWNS Rushing, Passing Penalty TOTAL FIRST DOWNS Avg. Per Game Total Plays NC, Per Play NET YARDS RUSHING Avg. Per Game Total Rushes Net YARDS RUSHING Avg. Per Game Total Rushes NET YARDS RUSHING Avg. Per Game Total Rushes Sacked/Yards Lost Completion Pct Had Intercepted PUNTS/AVERAGE Completion Pct Had Intercepted PUNTS/AVERAGE Completion Pct Had Intercepted PUNTS/AVERAGE Completion S Score by Periods Rushing Passing Returns SCOR ING TD-Ru-Pa-Rt Multimann D 0 0 0 Dresster 7 6 1 0 Dresster 7 7 0 Dresster 7 7 0 Dresster 7 7 0	Diants 59,523 veland 59,524 tourion 32,482 rgais Opponents 255 207 112 98 122 92 211 17 4317 3552 208,4 253,7 899 794 4.8 4.5 1996 1815 142,6 129,5 22321 1737 155,8 2033 2031 2033 2017 11 2017 31 2018 31 211 1737 11 20 2017 31 2013 2033 31 24 31 24 31 24 31 24 31 24 31 24 16 11 1 2 2 3	RECEIVING No Yis Avg Lg TD Myars 57 792 13.9 42 3 Tumpy 44 500 11.4 38 2 Drassler 39 344 6.9 33 1 Lohnson 29 420 14.5 551 2 Thomas 17 171 10.1 18 1 Pmillos 9 46 51 10 0 Joinen 8 133 16.6 25 0 Buie 1 5 50 5 10 Opponents 167 2033 12.2 661 11 INFRECEPTIONS No Yds Avg Lg TO Gaanoya 3 44 14.7 19 Gaanoya 2 76 38.0 63: 1 Caaanoya 3 44 14.7 19 6.0 0 0 0 0 0<
Craig 1 0 0 1 Phillips 1 1 0 0 Thomas 1 0 1 0 White 0 0 0 0 Bengals 31 16 10 5 3	- 0 6 - 0 7 - 0 7 - 0 - 0 - 0 - 0	Bengals 46 1016 22.1 62 0 Opponentis 44 984 22.4 34 0 FIELD GOALS 1-19 20-29 30-39 40-49 50+ Muhmann 6/7 6/10 9/12 5/8 1/3 FIELD GOAL ATTEMPTS BY GAME: Muhmann: (518 386) 326 206 346 Muhmann: (518 386) 1326 206 346 416) (146 262 340) (216 261 2011 105 426 365 126 206 346 (216 262 204 3001 4901 146 166 126 (226 204) 276 400 276 340 160 126 206 1307 206 1307 205 126 206 206 206 206 206 206 207 208 130 120 216 208 208 276
Carter 82 47 Willis 1 Bengals 384 219 2	Cmp Yds/ Yds % All 1918 56.8 6.37 579 57.3 706 16 100.0 16.00 513 57.0 6.54 933 47.7 5.61	TD Int Sack/ TD % INT % Lg Lost Rat 7 2.3 7 2.3 65f 18/155 74.0 3 3.7 4 4.9 36 6/57 71.1 0 0.0 0.0 16 0/0 118.8 10 2.6 11 2.9 551 24/192 73.6 11 3.1 20 5.7 68 38/286 52.7

- 268 -

1973 FINAL STATS (10-4-0)	USUAL STARTERS
Date W/L Score Opponent Att. Sept 16 L 10-28 at Derver 49.059 Sept 23 W 24-10. Houston 51.823 Sept 30 W 20-13 at San Diego 46,733 Oct 7 L 10-17 at Cleveland 70.805 Oct 14 W 19-7 Pittsburgh 55.819 Oct 21 W 14-6 Kansas Cuty 56.397 Oct 28 L 13-20 at Pittsburgh 45.761 Nuv 4 L 10-38 at Butlato 76.927 Nov 18 W 20-13 at Butfato 76.927 Nov 18 W 20-4 NY. Jets 55.745 Nov 25 W 42-24 St Louis 50.918 Oec. 9 W 2-4 St Louis 50.918 Oec. 9 W 34-17 Cleveland 58.265	OFFENSE DEFENSE WB Tim George, Chatlle Joner, Chatlle Joner, LDT Hove Meny Mike Rend Chip Myets RDT Rond Carpennin LG T Rufus Mayes RE Sherman Winio Beb Johnson MLB Bill Bergey RG Pat Matson RLB Rold Rear Vision RLB Rold Rear Vision RT Vernon Holland LCB Lemar Partisht Bob Gohnson RLB Rold Rear Vision RT Vernon Holland LCB LCB Lemar Partisht RT Vernon Holland LCB Ken Riley WR Isaac Curtis S Neal Chaid QB Ken Anderson RS Tommy Casaniwa HB Essex Johnson FB Boobie Claik
TEAM STATISTICS Bengals Opponents TOTAL FIRST DOWNS 252 219 Rushing 124 109 Passing 108 07 Penality 20 13 TOTAL NET YARDS 4512 3705 Avg. Per Same 322.3 264.6 Total Pityas 871 440	RECEIVING No Yds. Avg Lg TU Curitis 45 843 18.7 77.7 59 0 Clarik 45 347 7.7 29 0 0 0 Trumpy 29 435 15.0 5.2 5 15.0 5.2 5 15.0 5.2 5 16.7 761 3 Joinen 12 214 16.5 265 0 Coslet 9 123 13.7 18 0 Coslet 9 123 13.7 18 0 Georga 2 28 14.0 19 0 Eliotit 12 2.2 1 14.0 19 0 12 1 1 12 1 1 12 1 1 12 1 1 12 1 1 15 1 12 1 1 1 1 1 1 1 1 1 1 1 1
Avg. Par Play 5.2 4.4 NET VARDS RUSHING 2236 1807 Avg. Par Game 159.7 129.1 Total Rushins 515 459 NET VARDS PASSING 2276 1839 Avg. Par Game 176.6 135.6 Sacked/Yards Lost 2476.3 43/342 Gross Yards 2439 2240	Morrison 1 4 40 4 0 Bengals 180 2439 13.6 781 18 Opponents 182 2240 12.3 - 9 INTERCEPTIONS No Yds Avg Lg TO Casanova 4 33 83 16 0 Bergery 3 50 16.7 22 0 Bergery 3 4 13 0
Att./Completions 332/180 338/182 Completion Pct 54.2 53.8 Had Intercepted 54.2 53.8 PUNIS/AVERAGE 68/41.0 77/41.7 PENALTES/VARDS 68/79.9 78/710 FUMBLES/BALL LOST 25/14 31/16 TOUCHDOWNS 52 27 Russhing 13 15 Pactor 18 9	Data 2 52 26.0 30 0 Parinsh 2 10 5.0 10 0 Billay 2 2 10 5 0 Avery 1 15 15.0 15 0 JackSom 1 0 0.0 0 0 Deponents 12 198 16.5 - 1 PUNTING No Yds Avg TB Lg B
Score by Periods 1 2 3 4 Tot Bengals 39 100 79 68 286 00ponents 50 61 58 62 231	Lewis 68 2790 41.0 4 60 0 Bengals 68 2790 41.0 4 60 0 Opponents 77 3214 41.7 PUNT RETURNS Ret FC Yds Avg Lg TD Parrish 25 1 200 8.0 47 0
SCORING TD-Ru-Pa-RI PAT FG S TP Munimann 0 0 0 31/82 21/31 0 94 Cutritis 9 0 7 - 0 54 Clatis 8 0 0 - 0 48 E Jonnson 7 4 3 0 - 0 42 Trompy 5 0 5 0 - 0 30	Casanova 15 6 119 7.9 27 0 Blackwood 4 5 12 2.0 4 0 Lewis 1 2 2.0 2 0 2 0 Bengals 45 14 333 7.4 47 0 Opponents 27 - 123 4.6 - 0
Elliott 2 1 1 0 - 0 12 Parrish 1 0 0 1 - 0 6 Bengals 32 13 18 1 31/32 21/31 0 286 Opponents 27 15 9 3 27/27 14/23 0 231 RUSHING No Yds Avg Lg TD	KICKOFF RETURNS No Yds Avg Lg TD Jackson 21 520 24.8 41 0 Wilson B 173 21.6 47 0 Parrish 7 143 20.4 29.0 0 Lowis 2 40 20.0 27 0 Coslet 1 0 0.0 0 0
L Jolimon 195 997 51 46 4 Clark 254 988 39 26 8 Elliott 22 122 55 15 1 Anterson 20 97 37 17 D Wilson 10 39 33 11 0	Bengals 39 876 22.5 41 0 Opponents 42 1170 27.9 1031 1 FIELD GOALS 1-19 20-29 30-39 40-49 50+ Mubiman 5/5 5/7 5/9 4/6 1/4
Morrison 9 11 37 8 0 Lewis 9 -7 -29 5 0 Curtia 2 -11 -55 1 0 Bengals 515 2236 4.3 46 13 Opponents 459 1807 3.9 52 15	Bengals 5/5 6/7 5/9 4/6 1/4 FIELD GOAL ATTEMPTS BY GAME: Multimann: (216) (39N, 276, 51N) (42N, 34N, 26N) (38G) (41G, 20G, 52N, 20G, 19G) (32N, 57N) (41G, 17G) (29G) (35G, 33N, 36G, 47N, 33G) (18G, 51G) (-) (22G, 38G) (45G, 10G) (40G, 11G)
Cmp Yds. PASSING Att Cmp Yds % Att Andarxon 329 179 2428 54.4 7.38 Cook 3 1 11 33.3 3.67 Bengals 332 160 2439 54.2 7.38 Opponents 338 182 2240 53.8 6.63	TD % INT % Lg Lost Rat 18 55 12 36 781 24/163 81.2 0 0.0 0 0.0 11 0/0 45.1 18 5.4 12 3.6 781 24/163 80.9

1974 FINAL STATS (7-7-0) Date W/L Score Opponent Att. Sept. 21 17-20 San Diego 51,178 Sept. 22 17-20 San Diego 51,178 Sept. 24 17-20 San Diego 51,178 Sont 29 W 21-3 af San Francisco 49,885 Oct, 6 W 28-17 Washington 56,175 Oct, 13 W 34-24 at Claveland 70,897 Oct, 20 27-30 al Okland 51,821 Oct, 21 21-34 Houston 54,732 Nov 3 W 24-14 ar Baltimore 36,110 Nov 40 W 47-18 Pittaburgh 57,532 Nov 71 1 3-20 af Houston 44,054 Nov 724 W 33-6 Karcsas City 9777 Dec 8 19-234 Mitorit 45,159	USUAL STARTERS OFFENSE UR Isaac Curtis IT Rufus Mayes LG Howard Fent RG John Shinners. RT Start Walters TE Bob Trumpy WR Charlie Joinar TE Bob Trumpy RG Ken Anderson RE Shartle Joinar RE Shar
Dec. 14 L 3-27 al Pinsburgh 42.678 TEAM STATISTICS Rusting Bengals Opponents TOTAL FIRST DOWNS 260 256 Rusting 115 127 Passing 131 109 Penalty 320.6 281.6 ToTAL NET YAROS 4489 3942 Avg. Per Game 320.6 281.6 Total Plays 835 892 Avg. Per Game 141.3 153.7 Total Nubes 445 497 NET YARDS RUSHING 1976 2152 Avg. Per Game 141.3 153.7 Total Rushes 445 497 NET YARDS RASSING 2511 1790 Avg. Per Game 141.3 153.7 Total Rushes 445 497 Avg. Per Game 141.4 1790 Avg. Per Game 179.4 1279 Gross Yards 2604 2110 Att./Completions 353/224 359/186	RECEIVING No Yds Avg Lg T Myers 32 383 12.0 22 2 Ourtis 30 633 21.1 771 10 Dressier 29 195 6.8 23 30 15.7 41 Davis 19 171 9.0 32 21 10 22 Davis 19 171 9.0 32 21 10 11
Completion Pet, Had Intercepted 3.5 51.8 Had Intercepted 3.3 9 PUNTS/AVERAGE 68/40.0 81/37.8 PENALTIES/VARDS 78/65.3 77/640 FUMBLES/BALL LOST 27/16 23/11 TOUCHDOWNS 36 30 Rushning 1-4 16 Passing 16 13 Returns 4 1	INTERCEPTIONS No Yds Avg Lg T Biley 5 33 6.6 19 Casanova 2 26 13.0 26 Beauchamp 1 34 34.0 34 Jackson T 17 17.0 17 Bengals 9 110 12.2 34 Opponents 13 140 10.8 - PUNTING Ng Yds Avg TB Lg
Score by Periods 1 2 3 4 Tot Bengals 50 95 60 78 283 Opponents 37 63 70 89 259 SCORING TD-Ru-Pa-Rt PAT FG ST PM Muhlmann 0 0 0 8/235 11/16 0 SCICE 10 0 10 - - 6 63 B, Clark 6 5 10 - - 0 60	Green 66 2701 40.9 10 53 Bengals 66 2701 40.9 10 53 Opponents 81 3061 37.8 - - PUNT RETURNS Ret FC Yas Avg Lg T Catanova 24 2 265 11.0 74 Parrish 16 1 338 18.8 901 Blackword 10 3 29 2.9 11
Williams 4 3 1 0 - 0 24 Paritish 3 0 0 3 - 0 18 Anderson 2 2 0 - - 0 12 Orassier 2 2 0 - - 0 12 Elliott 2 1 0 - - 0 12 Trumpy 2 0 2 0 - - 0 12 Killott 1 1 0 - - 0 12 Killott 1 1 0 - - 0 6 Lohnson 1 0 1 - - 0 6 Matdox 1 0 1 - - 0 6 Cappenter 0 0 0 0 - 1 23 Bengais 36	Bengals 52 6 632 12.2 901 Opponents 41 -457 11.1 - KICKOFF RETURNS No Yds Avg Lg T Jackson 29 682 23.5 45 Davis 12 243 20.3 28 McDaniet 3 64 21.3 24 Casanova 1 48 48.0 48 Partish 2 36 18.0 21 Williams 2 33 16.5 22 Dressler 3 32 10.7 18 Blackwood 1 17 17.0 17 Elioit 1 2 20.2 2 Bengals 54 1159 21.4 48
Opponents 30 16 13 1 28/30 17/22 0 259 RUSHING Davis No Yds Avg Lg TD Davis 72 375 5.2 20 0 Ellinit 68 345 5.1 26 1 Anderson 43 314 7.3 20 2 B. Clark 99 31.2 9.2 22.5 5 Dressler 72 255 3.5 17 2 Williams 58 338 4.1 18 3 Gutts 8 62 7.8 2.0 0 Joiner 4 20 5.0 6 0 W Clark 1 5.0 5 0 8 6 18 1 McDaniel 1 5 5.0 5 0 8 8 18 1 McDaniel 445 178 4.4	Opponents 55 1198 21.8 - FIELD GOALS 1-19 20-29 30-39 40-49 50 Muhimann 1/1 2/2 3/9 3/6 0/ Bengais 1/1 2/2 5/9 3/6 0/ FIELD GOAL ATTEMPTS BY GAME: Muhimann: (326) (34N, 34G) (-) (-) (451N) (-) (406, 146, 339) (30) (286, 45N) (39N) (29G) (42G, 34G, 40G, 47G) (38B, 32G) (34B, 32G) (-) (-) (-)
Cmp Yds/ Cmp Yds/ Anderson 328 213 2667 64.9 613 W Ctark 22 98 40.9 445 Green 2 1 22 50.0 11.00 Elliott 1 1 71.00.0 17.00 17.00 Bengais 353 224 2804 63.5 7.94 Opponents 359 186 2110 51.8 5.88	$\begin{array}{c ccccccccccccccccccccccccccccccccccc$

Lemar Parrish Ken Riley Bernard Jackson Tommy Clasandva

Lg 19 TØ

26 Ď

> Lg B ()

53 0

TD 1 100

10000

Ū

-

TD ONO20 Lg 74 90t 11 901 -

TD

12.5 771 18

12.2 34 Ď

Rai Lost

95.7 15.2 89.6 118.8 **89.7** 71.4

- 270 -

SIGODDD SHITTS I	1975 Date Sept 21 Sept 28 Dat 28 Dat 5 Dat 19 Dat 19 Dat 26 Nov 2 Nov 2 Nov 2 Nov 2 Nov 2 Nov 2 Nov 2 Nov 2 Nov 2 Dec 7 Dec 13		VAL Score 24-17 21-0 21-19 27-10 14-10 21-14 24-30 17-16 33-24 23-35 23-19 31-0 14-35	Opp Clevie at Hit New Daki at At Pitts at Di Buffi at Cl Hou: at Pitts	lanta burgh anver alo leveland	A 5285 5253 5253 512 4584 4584 4584 99 5664 459 5664 1	H. 31 221 22 22 111 118 119 166 227 228 184	LT R H B C B B D V B C RG D V B C RG N	SE laac Cru ofus M loward ob Joh ave La ernon ob Trus harfle en And tan Fri envil E looble	urtis Test inson pham Hollan mpy Joiner lerson tts. iliot	LE LD RD RE LLE	FENS Ke I Bo I Ro St B Al B Al B Le B Ke To	E n Johnson b Brown in Carpent ierman Win Beaucham n LeClair in Pritchar mar Parris in Riley mmy Casan enard Jack	er- iffti i i i
1 1	Dec 21 TEAM S TOTAL F Rushine Penalth Potal N Passin Penalth Total R Avg. P Total R Avg. P Total R Avg. P Total R Avg. P Total R Sacket Gross AH./C Compile Sacket Penalth Total R Sacket Penalth Total R Sacket Penalth Total R Potal Sacket Penalth Potal S Penalth Total R Potal S Penalth Total R Potal S Potal S	W IRST I IRST I IRST I I IRST I I I IRST I I I I I I I I I I I I I I I I I I I	47-17 STICS DOWNS RDS ne USHINI PC ASSINC PCL LOS AGE VADS LL LOS S	San Ben 3 43: 68 8	Diego	45.4 21 1 36 28 28 28 28 28 28 28 28 28 28	174 (1) 115 (1) 115 (1) 115 (1) 115 (1) 115 (1) 123 123 123 123 123 124 125 127 125 127 125 127 125 127 125 127 125 127 125 127 125 125 125 125 125 125 125 125	Luchis Clark Ibinet Wyers E Johns Irumpy Lihott Coslet Williams Frits Novak Henson Bengal Oppon IntERC Cobb LeClair Iackson Cobb Bengal Oppon Bengal Oppon PUNTII Green Bengal Oppon	s s ents EPTIO ccd s ents NG s s	44 42 37 25 25 20 10 10 6 2 17 5 17 5 NS No 6 8 2 2 1 1 1 1 1 1 1 1 1 1 1 1 1 1 1 1 1	934 334 726 527 196 276 196 276 196 34 22 2001 3497 2001 5 5 4 4 10 5 5 7 4 4 10 5 5 7 4 4 10 5 5 7 4 4 10 5 5 7 4 10 5 5 7 5 7 5 7 5 7 5 7 5 5 7 5 7 5 7 5 7 5 7 5 7 5 7 5 7 5 7 5 7 5 7 5 7 5 7 5 7 5 7 5 7 5 7 5 7 7 5 7 5 5 7 5 7 5 5 7 7 5 7 5 7 5 7 5 7 5 7 5 7 5 7 5 7 5 7 7 7 5 7 7 5 7 5 7 5 7 5 7 7 5 7 5 7 7 7 7 5 7 5 7 7 5 5 1 5 7 5 7	21 39472911901723 11 901723 11 567654680	2 55 55 55 55 51 55 34 35 35 35 35 35 35 35 35 35 35	7 0.577 1 9 0 1 2 0 0 3 11 7 D 1 0 1 0 0 0 0 2 1 1 B
	Score I Bengals Oppone SCORII Green Fretts Curtis Joiner Clark Myers William Andersi E John Reaves Cobh Riley Trumpy Bengal	nts NG T I Sn Son	D-Ru- 0 0 80 0 80 0 80 0 80 0 80 0 80 0 80 0	84 12 35	20 54 77 68 PAT	82 G S 0 0 0 0 0 0 0 0 0 0 0 0 0 0 0 0 0 0	340	PUNT F Blackwir Parrish Casano Cobto Benga Oppon KICKOF Jacksor Elikoti Parrish McDan Benga Oppon FIELD Green Benga	va Is ents FRETU iel c ls ients GOAL	JRNS	42 No 25 13 4 46 11 66 11 9 20-2 1 5/	7 123 8 8 2 6 3 7 5 26 5 26 5 26 5 26 5 26 5 8 7 272 114 69 0 42 558 9 30 8	3 5.3 3 3 5.4 3 5 5.5 1 7 5.6 3 7 5.6 3 23.5 34 23.5 34 28.5 23 23.0 23	1 0 0 0 0 0 0 0 0 0 0 0 0 0 0 0 0 0 0 0
	RUSHI Clark Fnits Elliott Anders E Jahn Williarr Hensor Reavis Costet McDan Curtis Benga Oppor	000 1500 15 1 10 10	No 167 94 71 49 58 35 35 11 6 49 499 473		Avg 40 40 331 39 35 20 -20 -15 3.6 4.6	L972220000017449	TD 4 88 1 1 1 10 0 20 0 0 0 20 15 Yds/	Green	(44G (23G)	. 29N) (45G.	(33N) 28N, 3	1-) (2 ISN) (6N. 47N) Sack/	(H (H)
	PASSI Anders Reaves Fritts Green Benga Oppor	als	Att 377 51 4 433 389	Cmp 228 25 25 255 175	Yds 3169 297 31 0 3497 2001	605 49.0 50.0 58.9 45.0	Att 5.82 7.75 0.00	TD 21 2 0 23 11	590005.3 2.8	INT 1900 14 22	219000 3.2 5.7	Lg 551 160 55	Lost 32/247 2/9 0/0 0/0 34/256 27/272	Rat 93.9 55.8 76.0 39.6 89.0 46.9

1976 FINAL Stats (10-4-0) Date W/L Score Opponent Att. Sept. 12 W 17-7 Derver 53.454 Sept. 19 L 27-28 att Battimore 50.374 Sept. 26 W 28-7 Green Bay 49.700 Oct. 3 W 45-24 at Cleveland 75.817 Oct. 10 W 21-0 Tampa Bay 49.700 Oct. 17 E 6-23 at Pittsburght 48.311 Oct. 31 W 21-6 Cleveland 52.489 Oct. 31 W 21-6 Cleveland 52.489 Nov. 21 L at Annesotin 52.489 Nov. 14 W 21-27 at Kansas City 46.259 Nov. 28 L 3.7 Pittsburght 51.42	USUAL STARTERS OFFENSE DEFENSE WR Billy Brooks LE Gary Burley IT Aufus Mayes LDT Bob Brown IG Jons Shinnerm BDT Bob Carpentar C Bob Johnson RE Coy Bacon RG Dave Lapfarr ILB Bo Harris RT Vernon Holtand MLB Jim LeClair TE Bob Trumpy RLB Reggie Williams WR Issae Curtis LCB Lemar Parish QB Ken Anderson RCB Ken Riley HB Archie Griffin LS Tarriny Casanova FB Boobie Clark RS Marvin Cobb. Bernard Jackson
Doc. 6 L 20.35 at Oakkand 52.430 Dec. 12 W 42-3t at N.Y. Jets 31.057 TEAM STATISTICS Bengals Opponents 234 TOTAL FIRST DOWNS 238 234 Rushing 114 116 Passing 10 103 Pinatty 14 15 TOTAL NET VARDS 407.1 252.1 Avg Per Game 407.1 252.1 Total NET VARDS 4300 470.9 Avg Per Game 407.1 252.1 Total NET VARDS RUSHING 2109 192.2 Avg Per Game 150.6 135.6 Total Rushes 481 520	RECEIVING No Yds Avg Lg TD Curris 41 7n6 18.7 85.1 6 Clark 23 15.8 6.9 19 1 Elliott 22 18.8 8.5 291 3 Tompy 21 23.3 15.4 48.1 7 Myets 17 207 15.7 63.1 1 Bronks 16 19.8 8.6 23.0 0 McDamet 12 232.1 19.3 46.1 1 Fritts 9 7.3 14.6 32.2 0 McDamet 12 232.1 19.3 46.1 1 Casim 5 73 14.6 32.2 0 David 29 7.3 11.0 0 3.0 3 David 17 24.43 13.1 851 21
NET VARDS PASSING 2191 1758 Avg. Per Gamm 156.5 125.6 Sacked/Yards Lost 37/252 46/444 Gross Yards 2443 2202 Att./Completions 360/187 364/177 Completion Pot 51.9 48.6 Had Intercepted 15 25.2 PUNTS/AVERAGE 76/39.5 86/38.2 PUNTS/AVERAGE 76/39.5 86/38.2 PENALTIES/YARDS 79/700 90/768 FUMBLES/RALL LOST 36/20 34/15 TOUCHDOWNS 42 25 Rusting 15 11 Passing 21 13 Returns 6 7	INTERCEPTIONS NO Yds Avg Lg TD INTERCEPTIONS NO Yds Avg Lg TD Riley 9 141 15.7 531 1 Casantxin 5 109 21.8 331 2 Cobb 3 55 16.3 28 0 Parital 2 0 0.0 0 Harris 2 -3 -1.5 0 Williamg 1 17 17 17 LeClair 1 9 9.0 9 0 Devin 7 2.20 2 0 0 0 Partial 0 0.0 0 0 0 0 Devin 7 2.20 2 0 0 0 0 Bengals 26 30 12.7 531 3 0 0 0
Score by Periods 1 2 3 4 Tot Bengals 91 85 91 60 335 Oppoments 64 63 49 54 210 SCORING TO-Ru-Pa-Ri PAT FG S T P Bahr 0 0 0 9442 4/27 0 81	PUNTING No Yds Avg TB Lg B Mcrauly M 2999 39.5 6 61 0 Bengals 76 2999 39.5 6 61 0 Opponents 86 32.87 38.2 - - - PUNT RETURNS Ret FC Yds Ava Lo TD
Clark 8 7 1 0 - 0 48 Tumpy 7 0 7 0 - - 0 48 Curtis 0 0 6 0 - 0 36 Castis 0 0 6 0 - 0 36 Castis 0 0 3 0 3 0 - 0 18 Elliott 3 0 0 0 - 0 16	Shelly 21 4 162 7.7 30 0 Paritish 20 2 122 6.1 32 0 0 Casanova 10 2 122 6.1 32 0 0 Cobb 3 2 14 4.7 7 0 0 Davis 0 3 0 - 0 0 Bengals 54 13 343 6.4 32 0
$ \begin{array}{cccccccccccccccccccccccccccccccccccc$	Opponents 41 - 323 7.9 - 1 KICKOFF RETURNS No Yds Avg Lg TO Sheby 30 761 254 971 1 Efficit 5 98 196 22 0 Parmsh 3 62 207 28 0 Dantin 3 65 16.7 23 0 Hunt 2 24 12.0 17 0 Davis 4 21 53 12 0 Metriques 1 14 14.0 14 0 Prilts 1 10 100 10 0 Bengais 49 1046 21.3 971 1
$\begin{array}{c ccccccccccccccccccccccccccccccccccc$	Opponents 66 1616 24.5 - 0 FIELD GOALS 1-19 20-29 30-38 40-49 50+ Bahr 1/1 6/8 2/4 3/8 2/6 Bengais 1/1 6/8 2/4 3/8 2/6 FIELD GOAL ATTEMPTS BY GAME: Bahr: (216, 44N, 46N) (516, 256) (388, 50N) 455 40N (206) (238, 100) (230, 100) (303, 44N) (280, 340) (280, 100) 346, 46NI (28N) (50N) (50G) (51N) (40G) (50N) (336, 47G, 20G, 25G)
Cmp Yds/ % Cmp Yds/ % Anderson 336 179 2367 53.0 7.00 Reaves 22 8 76 354.3 345 Bengals 360 187 2443 51.9 6.79 Opponents 364 177 2202 48.6 6.05	TD Int Sack/ TD % INT % Lg Lost Rat 19 5.6 14 4.1 855 34(-235 76.9 2 9.1 4.5 19 317 58.1 2 21 1.4 5.8 37/552 75.7 13 3.6 26 7.1 - 46/444 50.0

-272 -

1977 FINAL STATS (8-6-0) Date W/L Score Opponent Att. Sopt 18 3-13 Clevelard 52.847 Sopt 25 W 42-20 Seattle 45.579 Oct. 9 W 7-7 at Green Bay 53.653 00.352 Oct. 17 L 14-20 at Plittsburgh 47.950 Oct. 23 L 13-24 Deriver 53.653 Oct. 17 L 13-24 Deriver 53.653 Oct. 23 L 13-24 Deriver 53.653 Oct. 23 L 13-24 Deriver 53.453 Oct. 23 L 13-24 Munisscia 47.950 Oct. 30 W 13-10* Houston 53.194 Nov 6 W 10-7 at Clevelarid 45.371 Nov 27 W 23-17 Marm 45.733 Nov 27 W 23-17 Marmas City 38.488 22.705 Doc. 4 W 17-10 Pittsburgth <th>USUAL STARTERS OFFENSE UT Rulus Mayes LJ Rulus Mayes LJ Bohanners, Mayes Billy Brooks RG Dave Lapham RT Vernon Holland RT Vernon Holland</th>	USUAL STARTERS OFFENSE UT Rulus Mayes LJ Rulus Mayes LJ Bohanners, Mayes Billy Brooks RG Dave Lapham RT Vernon Holland RT Vernon Holland
*Overtime TEAM STATISTICS Bengals Opponents TOTAL FIRST DOWNS 248 Rushing 110 113 Passing 110 113 Passing 110 113 Passing 248 TOTAL FIRST DOWNS 248 Penalty 26 227 TOTAL NET VARDS 4194 4124 Avg Per Game 299.6 294.6 Total Plays 904 901 Avg, Per Game 132.9 135.5 Total Plays 468 Avg Per Game 132.9 135.5 NET VARDS RUSHING 1861 1897 Avg, Per Game 132.9 135.5 NET VARDS PASSING 2333 22227 Avg Per Game 166.6 159.1 Sacked/rards Lost 317/217 25/226 Gross Yards 2550 2453 Aut (Completions 385/192 351/196 Completion Pdt 49.9 55.8 PLATISTIC 257.76 PLMSLS/AVERAGE 70/41.3 72/37.6 PLMSLS/AVERAGE 70/41.3 72/37.6 PLMSLS/AVERAGE 70/41.3 72/37.6 PLMSLS/AVERAGE 70/41.3 72/37.6	Elitott 25 238 8.2 33 T Griffin 28 240 86 24 0 Guiltin 28 240 86 24 0 Guiltin 20 338 16.9 54 2 Trumpy 16 251 13.9 32 1 McDanuni 12 148 12.3 31 0 Davig 9 83 9.2 28 0 Cofbett 7 137 4.7 11 0 Davig 9 9.8 21 0 0 Bengals 192 2550 13.3 941 12 Opponents 196 2453 12.5 - 14 INTERCEPTIONS No Yds Avg Lg TD Parinsh 3 55 17 471 14 Millarms 6 7.223 541 14 Macobs
$\begin{array}{c c c c c c c c c c c c c c c c c c c $	Opponents 16 192 12.0 - 0 PUNTING No Yds Avg TB Lg B McInally 57 2602 41.8 3 67 1 Barn 2 88.0 44.0 0 45.0 B Bengais 70 2890 41.3 3 67 1 Dyponents 75 2822 37.6 - - P PUNT RETURNS Ret FC Yds Avg Lg TD Davis 19 6 2011.6 70 0.0 Shelby 11 3 54 49 13 0 Anderson 1 0 0 0 0 0 0 Assanova 1 1 56 6 5 0 0 0 0 0 0 0 0 0 0 0 0 0 0 0
$\begin{array}{cccccccccccccccccccccccccccccccccccc$	Shethy 19 403 212 36 0 Griftin 9 192 213 31 0 J. Anderson 8 129 16 121 0 Davis 3 42 140 18 0 Davis 3 42 140 18 0 Holden 2 42 210 24 0 Partish 1 23 230 23 0 Ma. Cobb 1 15 15 15 0 P. Johnson 1 11 10 11 0 12 P. Johnson 1 11 10 14 6 0 0 Poponents 49 1029 21.4 - 0 0 FIELD GOALS 1-19 20-29 30-39 40-49 50+ Bahr 1/1 10/11 4/8 4/6 0/1 Bengals 1/1 10/11
PASSING Att Cmp Yds. % Att K Anderson 323 166 2145 514 564 Max 59 24 383 40 7 648 Max 5640 1 0 0.0 0.00 Griffin T 18 100.0 18.00 18.00 Metrially T 4 100.0 4.00 96.02 Bengals 385 192 2550 49.9 6.62 0.99 6.62 0.69 0.99 6.12 100.0 18.00 19.00 <	TD % INT % Lg Lost Rat 11 3.4 11 3.4 94 20/197 69.7 D 0.0 5 85 40 2/17 2/6 0 0.0 0 0/0 0 0/0 39.6 1 100.0 0 0 0 781 1/3 155.3 0 0.0 0 0.0 4 0/0 83.3 12 3.1 16 4.2 941 31/217 64.3

1978 FINAL STATS (4-12-0) Date W/L Score Opponent Att. Sept. 3 L 23-24 Kancas City 41.810 Sept. 40 L 10-13* at Cleveland 72.691 Sept. 10 L 10-3* at Cleveland 72.691 Sept. 17 L 3-28 Pittsburgh 50.260 Sept. 14 L 12-28 ScarFacrisco 41.107 Oct. 1 L 12-28 ScarFacrisco 41.107 Oct. 5 L 0-21 at Miami 54.729 Oct. 15 B-3-10 New England 48.699 Oct. 22 L 0-5 at Butfalo 47.754 Oct. 29 W 28-13 Houston 50.532 Nov 13 L 21-34 Oakland 51.744 Nov. 26 L 10-17 at Houston 42.45 Dec. 3 W 37-7 Atlanta 23.26	USUAL STARTERS OFFENSE WR haac curits I Mirae Wilson, Rutus Mayes G Gienen Bujnoch RG Dave Lapham TV vernon Holland RE John Mittey MR Billy Brooks OB Ken Anderson, Biobie Clark RE Ken Ringy Biobie Clark RE Celly Williams, Call Biology Call Construction Call Construction Construction Construction Construction Construction Constructi
Dec. 17 W 48-16 Cleveland 46.985 "Overline" TEAM STATISTICS Bengals Opponents TOTAL FIRST DOWNS 271 209 Rustling 105 121 Passing 141 118 Passing 141 128 Avg. Per Game 304,5 289,5 Total Plays 1034 1035 Avg. Per Game 133,2 149,8 Avg. Per Game 133,2 149,8 Avg. Per Game 133,2 149,8 Avg. Per Game 132,2 149,8 Sacket/Yardis Lost 38/298,4 33/284 Sacket/Yardis Lost 38/298,4 33/284 Gross Yardis 303 20 Completion Pct 53,2	RECEIVING No Yds Avg Lg TD Dartis 47 737 15.7 5.7 3. A Griffin 35 284 81 27 3 P Johnson 81 236 7.6 34 0 Broaks 30 506 16.9 45 2 Bass 27 447 16.6 511 4 McInally 15 189 12.6 49 0 Corbett 12 187 15.6 51 0 Walker 12 126 10.5 28 20 Clark 11 73 6.6 26 0 Linw 5 81 16.2 20 0 Daving 2 315.5 14 0 Daving 2 23 11.5 14 0 14 0 14 0 14 0 24 14 0 24 <td< td=""></td<>
PENALTIES/MARDS 110/956 123/1074 FUMBLES/BALL LOST 36/19 36/17 TOUCHDOWNS 29 34 Rushing 10 16 Passing 14 14 Returns 5 4 Score by Periods 1 2 3 4 Score by Periods 1 2 3 4 0T Bengalb 30 70 45 97 0 252 Opponents 56 106 53 56 3 284 SCORING TD-Ru-Pa-Rt PAT FG S TP Bahr 0 0 0 0 74 P. Johnson 7 7 0 - 0 20 Bass 5 4 - - 0 30 Curtis 3 0 - 0 16 A Griffin 3 0 3 - - 18 Beroks 2 0	Cofbn 1 13 130 13 0 LeClar 1 11 110 11 0 LeClar 1 11 110 11 0 Edwards 1 2 2.0 2 0 Dinkel 1 1 1.0 1 0 Bengals 20 319 16.0 64 3 Opponents 30 211 7.0 - 2 PUNTING No Yds Avg TB Lg B Bengals 95 4027 1 41 0 Deponents 108 427.0 1 41 65 0 Bahr 4 108 27.0 1 41 0 Deponents 108 496 41.6 - - - PUNT RETURNS Ret FC Yds Avg Lg TD 10 0 0 Davis 22 8 105 5.9 12
$\begin{array}{c ccccccccccccccccccccccccccccccccccc$	Jauron 3 2 32 10.7 15 0 Bengals 59 15 264 4.5 17 0 Opponents 58 -564 9.7 - 0 KICKOFF RETURNS No Yds Avg Lg TO Bass 7 138 19.7 39 0 A. Grifflin 37 787 21.3 39 0 Davis 3 51 17.0 21 1 Law 2 30 15.0 17 D Davis 3 51 17.0 21 1 Law 2 30 15.0 15 17 D Dumer 1 24 24.0 24 D D D Brenden 1 11 10 11 11 D D Cark 1 11 11 10 11 D O <td< td=""></td<>
Law 1 -1 -1 -1 0 -1 0 Bass 1 -4 -4 0 Bengals 526 2131 4.1 65 10 Opponents 607 2396 3.9 - 16 PASSING Att Cmp Yds % Att Anderson 319 173 2219 542 8.96 Reaves 144 74 790 51.4 5.49 Hentel 4 1 9 25.0 225 A. Griffin 3 2 21 66 7 700 Bengals 470 250 3039 53.2 6.47 Opponents 396 193 2520 48.7 6.36	Bengals 0/0 5/7 4/8 6/12 1/3 FIELD GOAL ATTEMPTS BY GAME: Bahr: (4/2G) (30B. 57N. 37G) (50N. 33G) (47H. 47G. 22G. 22G. 03(4/6G) (29B) (25N. 52G. 44N, 51N) (1/145N) (49B) (2/145N, 2/2G) (2/2G, 4/3G) (2/3G, 4/3G) (4/2B, 3/2G) (2/4G, 37B, 4/2G) (2/3G, 4/3G) (4/2B, 3/2G) (2/4G, 37B, 4/2G) (2/3G, 4/3G) (4/2B, 3/2G) (2/4G, 37B, 4/2G) (2/3G, 4/3G) (3/2G) (2/3G, 4/3G) (3/2G) (2/3G, 4/3G) (3/2G) (2/3G, 4/3G) (3/2G) (2/3G, 4/3G) (2/3G) (2/3G, 4/3G) (2/3G) (2/3

274 -

1979 FINAL S Date W/L Score Sept. 2 L 0-10 Sept. 9 L 24-51 Sept. 16 4 14-20 Sept. 30 L 7-38* Sept. 30 L 7-38* Oct. 7 L 7-10 Oct. 14 W 34-10 Oct. 28 W 37-13 Nov. 4 L 28-38 Nov. 4 L 28-38 Nov. 4 L 24-34 Nov. 48 L 21-42 Nov. 25 W 34-28 Dec. 25 W 34-28	New England Houston at Dallas Kansas City Pittsburgh at Cleveland Philadelphia at Baltimore	Att. 74,788 43,504 41,805 45,615 63,179 40,041 52,381 75,119 42,036 37,740 40,782 49,829 25,103 46,521	LT LG C RG RT TE WR OB HB FB Bass	VSE Don Bi Mike V Glenn Blair B Dave L Dave L Vernor Dan Ru Isaac (Ken An Archie Pete J VING	Vilson Bujnoo ush apham Holla SS Curtis derson Grittin ohnsor No 58	D LL LL R R L L N R L L N R L S F Y d 72	EFEN E GOT E DT E E B LB B LB B LB B LB B LB B LB B LB	SE Sary Burley iddie Edwa Vilson Whi toss Brown So Harns Im LeClair Regie Will ouis Breec on Ritey Aarvin Cot Dick Jauron vg Lg 2.5 50	rdta tiley kar ten to t TD 3
Dec. 9. L. 14-28 Dec. 16. W. 16-12	at Washington Cleveland		A Griffi Ross	n	43	41 51	7 3	9.7 52t 2.6 41	Ē
Overtime TEAM STATISTICS TOTAL FIRST DOWNS Rushing Passing Penalty TOTAL NET YARDS Avg. Per Game Total Plays Avg. Per Game Total Rushes NET YARDS PASSING Avg. Per Game Sacked/Yards Lost Gross Yards Aut./Completions Completion PCL Had Intercepted PUNTS/AVERAGE PUNELES/BALL LOST TOUCHDOWNS Flushing Passing Passing Passing	Bengais Opp 289 136 131 20 4639 289 9 1049 4.4 2229 145.6 2310 144.4 1550 2315 2821 426(228 426(228 426(228 426(228 535) 15 9]/40.4	onents 334 133	Curtis P. John Brooks Corbett Kreider Meinall Walker Poole Benga Oppon INTER(Jauron NER Gill William J. Brow Perry Vintley LeClair Blega Oppon PUNTI McInall	ler y ls ents CEPTIO In scents scents NG y	2 1 No 89	0 Y 4 1 3 1 1 1 2 5 3 Yds 3678	4 1 22 4 2 2 1 1 2 2 0 0 0 1 1 2 2 0 0 0 0 5 1 1 2 0 0 0 0 5 1 1 2 0 0 0 0 5 1 1 1 2 0 0 0 0 5 1 0 0 0 0	67 8 90 10 40 24 40 14 40 14 40 10 24 73 12 418 96 53 11 20 10 110 10 10 10 10 10 10 10 10 10 10 10 10 10 1	
Score by Periods 1 Bengals B3 1	2 3 4 0 15 75 64	T Tot 0 337	Benga Oppon PUNT I	ents	71	3678 2812 Ret F	40. 39. C Yd	6 -	g TD
SCORING TD-Ru-Pa P. Johnson 15 14 Bahr 0 0 Curtis 8 0 Thompson 5 0 Bass 3 0 Anderson 2 0 A. Griffin 2 0 A. Griffin 1 0 Brooks 1 0	0 40/42 13/23 0 40/42 13/23 0	0 90 0 79 0 48 0 30 18 0 12 0 0 0 0 0 0 0 0 0 0 0 0 0 0 0 0 0 0 0	Lusby Levens Burk Jauron Benga Opport KICKOF Turner Poole Lusby J. Brow Kurnich	eller Is ients FRET		32 8 1 42 48 No	4 26 2 4 1	0 81 4 6 58 2 0 100 100 10 6 7.5 4 5 6.8 Avg L 209 183 2 209 183 2 153 2 145 2	0 0 0 0 0 0 0 0 0 0 0 0 0 0 0 0 0 0 0
Kurnick 1 0 0 LeClau 1 0 0 Ross 1 0 1) b = -	0 6	R. Brow R. Griff	ner n		2	29 15	14.5 1 15.0 1	5 0
Turner 1 1 0 Watker 1 0 1	0 – – – – – – – – – – – – – – – – – – –	0 6	Benga Oppor	ents		63 1	560 258	20.0	- 0
Opponents 52 22 27	3 49/52 20/27	0 421	FIELD Bahi Benga		5 1-1 0/ 9/		29 30 1/6	3/7 4/8 3/7 4/8 3/7 4/8	2/2
P. Johnson 243 A Grittin 140 Anderson 20 Thompson 21 Turner 28 Bass 4 McInally 1 Dinkel 2 Knider 2 Poolb 1 Curlis 2	865 3.6 3 588 4.9 6 235 8.4 2 116 5.5 2 35 8.8 1 35 8.8 1 14 7.0 -3 -3 -3.0 -11	99 194 195 194 197 1 2 5 1 191 2 5 1 191 2 5 1 191 2 5 1	Bahr: (-1 (24) 43N) [G) (37N 49N) (4) (48M 25N) (24G.	GAME: .32N, 52G 24G, 43G) 4.46G) (-)	(38N)
PASSING Att Cm Anderson 339 18	np Yds 89 2340 5	mp Yds/ % Au 5.8 6.90 4.8 5.53	TD 16	TD %/7	INT 10 5	Int 2.9 57	Lg 731 50	Sack/ Lost 46/324 16/178	Rat 80.7

1980 FINAL STATS (6-10-0) Date W/L Score Opponent Att. Sept. 7 L 12-17 Tampa Bay 43,211	US OFFENSE WR Don Ba
Sept. 14 L 16-17. at Marm 38.322 Sept. 28 Vitsburgh 52.490 Sept. 28 L 10-13 Houston 50.413 Odd Odd Source	LG Glenn E G Blair Bu RG Max Mc RT Mike W TE Dan Ros WR Isaac C OB Ken And HB Charles / FB Peter Jo Charles / RECEIVING
Dec 21 4 24-27 Cleveland 50.058 "Overtime	Ross Cortis Alexandin
TEAM STATISTICS Bengals Opponents TOTAL FIRST DOWNS 283 286 Rushing 111 111 Passing 147 154 Penalty 25 21 TOTAL NET VARDS 488 480 Avg. Per Game 305.3 300.3 Total NET VARDS 466 48 Avg. Per Game 129.3 1060 945 Avg. Per Game 129.3 1050 945 Avg. Per Game 175.9 195.3 3242 Avg. Per Game 175.9 195.3 Sacked/vards Lost FT YANDS PASSING 2510/281 491/284 Completion Pat. 510/281 491/284 Completion Pat. 551.0 27.30 700/7305 910/750 910/7509 PUNTS/AVERAGE 87/397 72/305 442 28 442 DUCHOOWNS 28 428 428 428 428 PUNTS/AVERAGE 97/230 17 22 442 3 <td>Bass A Grittin Johnson McInally Kreitun Turner M. Harris Cotbett Levetseller Poole Munca Bengals Opponents INTERCEPTIO Breeden Cameron Rildy R. Grittin Williams Jauron Hicks Bright Bengals Opponents PUNTING</td>	Bass A Grittin Johnson McInally Kreitun Turner M. Harris Cotbett Levetseller Poole Munca Bengals Opponents INTERCEPTIO Breeden Cameron Rildy R. Grittin Williams Jauron Hicks Bright Bengals Opponents PUNTING
Score by Periods 1 2 3 4 0T Tot Bengals 80 65 30 56 3 244 Opponents 17 109 85 101 0 312	McInally Breech Bengals Opponents
SCORING TD-Ru-Pa-Ri PAT FG S TP Sunter 0 0 0 15/15 11/20 0 48 Johnson 7 6 1 0 - - 0 42 Bass 6 0 6 0 - 0 32 Ross A 0 4 0 - - 0 32 Breech 0 0 11/12 4/7 0 23 0 - - 0 16 Atexander 2 0 0 - - 0 12 Mr FGI (1) 12 Mr FGI (1) 12 Mr FGI (1) 12 Mr FGI (1) 12 12 Mr FGI (1) 12 Mr FGI (1) 12 12 Mr 12 12 Mr 12 12 Mr 12 12 12 Mr 12 12 12	PUNT RETURN Montgomery Heath Bright Williams Bengals Opponents XICKOFF RETU Montgomery Turner Hicks Heath Kreddy J. Browner
RUSHING No Yds Avg Lg TD Johnson 186 747 4.0 571 6 Alexandet 169 702 4.2 37 2 A Griffin 85 260 3.1 14 0 Turner 30 13.0 4.3 24 0 Anderson 16 122 7.6 20 0 Anderson 16 122 7.6 20 0 Montgomery 1 120 12 0 140 0 Montgomery 1 120 12 0 140 0 0 0 0 Paole 5 5 1.2 7 0	Poole Simpkins Bengals Opponents FIELD GOALS Sunter Bengals FIELD GOAL Sunter: (35G) (25G) (20G, 31 (23G, 43N) (35 Vitiello: (-) (-) (30B, 33N) (-) Breech: (-) (-) (47N) (21G, 32
PASSING Att Cmp Yds/ % Matter Anderson 275 166 1778 60.4 647 Thempson 234 115 1324 49.1 5.66 Kindler 1 0 0.00 0.00 Bennals 510 281 3102 55 16 8.04	TD % I 6 22 11 47 0 00 17 33

NR Don B			ENSE	5	
IG Max N IG Max N IT Mike V IE Dan Ro VR Isaac I IB Ken Ar IB Charles Archie B Pete J	ny Muno Bujnoch Bush Montoya Wilson Diss	LE MT HE LOLI LILB RILB ROLI LCB ROLI LCB SS FS	Eddie Wilso Ross 3 Tom I Bo Hi Jim L Glenr 3 Rega Ray G Ken F Greg	eClair Cameri e Willia	ny C
ECEIVING DSS offis texandum texa		Yds 724 510 192 409 196 172 269 272 73 137 28 30 -6 102 426	Avg 1292 1423 128 128 128 128 128 128 128 128 128 129 160 137 300 1520 11.0 11.0	Lg 37 671 23 551 19 281 591 300 151 26 12 22 3 6 71 6 71	TD 4 3 0 0 0 0 0 0 0 0 0 0 0 0 0
ITERCEPTIO reeden anteron lley Griffin Albianos jurch lcks right engals pponents	200225	Yds 91 43 9 80 80 81 80 81 80 81 85 255 351	Avg 13.0 14.3 3.0 40.0 11.0 8.0 5.0 12.8 14.0	27 9 521 8 11 8	TD OBONONO 200000
UNTING clinally reech engals pponents	83 33 2 85 34	67 57 4	10.8 33.5	B Lg 2 61 1 37 3 61	2
UNT RETUR lontgomery eath right utiliams engals pponents	1.1	FC 1 7 0 0 8	(ds A)	8 11 0 0 5 42	TD 000000000000000000000000000000000000
CKOFF RETI ondgomety imer cks sath eider Browner bole mipkins engals pponents	4	4 0 0 0 0 1 0 1 0 1 0 1 0 1 0 1 0 1 0 1	19.2 19.2 19.2 17.4 19.1 17.4 19.0 19.0 19.0 19.0 19.0 19.0 19.0 19.2 19.2 19.2 19.2 19.2 19.2 19.2 19.2	40 31 21 19 10 8 40	TD O O O O O O O O O O O O O O O O O O O
ELD GOALS			30-39 3/7 1/2 0/2	1/5	50+ 0/1 0/0

 PASSING
 Att
 Cmp
 Yds/
 TD
 Int
 Sack/

 PASSING
 Att
 Cmp
 Yds
 %
 Att
 TD
 %
 Lg
 Lost
 Rat

 Anderson
 225
 166
 1778
 60.4
 6.47
 6
 22
 13
 47
 6/1
 24/174
 66.9

 Thempson
 224
 115
 1324
 49.1
 5.66
 11
 47
 2.5
 5.9
 13/13
 16.9

 Kinidiar
 0
 0.0
 0.00
 0
 0.00
 0
 0.00
 0
 0.00
 0
 0.00
 0
 0.00
 0
 0.00
 0
 0.00
 0
 0.00
 0
 0.00
 0
 0.00
 0
 0.00
 0
 0.00
 0
 0.00
 0
 0.00
 0
 0.00
 0
 0.00
 0
 0.00
 0
 0.00
 0
 0.00
 0
 0.00
 0
 0.00
 0
 0.00
 0.00
 0.00

- 276 -

1981 FINAL STATS (12-4-0) Date W/L score Opponent Att. Sept.6 W 27-21 Seattle 43,454 Sept.13 W 31-30 att. 49,454 Sept.20 17-20 Cleveland 52,170 Sept.21 W 27-24 Buttalo 46,418 Oct.4 10-17 at Houstan 43,500 Oct.11 W 41-19 at Baltmore 33,060 Oct.25 L 7-17 at Nov.0fieans 46,338 Nov.1 W 34-27 Phisburgin 57,090 00 Oct.25 L 7-17 at Nov.0fieans 46,336 Nov.4 W 40-17 at San Dilegio 57,297 Nov.45 W 40-17 at San Dilegio 57,207 Nov.22 W 38-21 Derival 57,207 Nov.22 W 38-21 Derival 75,186 Dec.6 1.324 San Francisco 56,796 51,886	USUAL STARTERS OFFENSE DEFENSE WR Cris Golinsworth LE Eddie Edwarts. LT Anthony Minaz NI Wilson Whilloy LG Dave Lapham Re Ross Brownau C Blair Bush C
Dec. 13 W 17-10 at Pittsburgh 50.623 Dec. 20 W 30-28 at Atlanta 35.972	Johnson 46 320 7.0 33 4
Overtime TEAM STATISTICS Bengals Opponents TOTAL FIRST DOWNS 351 324 Rustling 124 125 Passing 210 167 Penalty 27 31 3rd Down Efficiency 45.2 42.5 POSSESSION AVG 30:52 29.08 TOTAL NET YARDS 5968 5289 Avg. Per Game 373.0 330.6 Total Plays 1078 1081 NET YARDS RUSHING 1973 1881 Avg. Per Game 123.3 117.5 Total Rushes 493 465 NET YARDS RUSHING 1973 1881 Avg. Per Game 123.3 117.5 Total Rushes 493 425 NET YARDS PASSING 3995 3408 Avg. Per Game 123.3 17.5 Total Rushes 497 213.0 Sacked/Yards Lost 550/322 548/018 Completions 550/322 548/016	Kreider 37 520 14.1 46 5 Alexander 28 262 9.4 651 1 A. Griffin 20 160 8.0 17 1 M. Harris 13 181 13.9 42 2 Verser 6 161 268 731 2 McInally 6 68 11.3 200 0 0 Bengals 332 4200 12.7 74 30 0 0 0 0 Bregets 332 4200 12.7 74 30 0
Score by Periods 1 2 3 4 OT Tot	Hicks 1 0 4 40 4 0 Bengals 29 19 205 7,1 34 0 Opponents 42 - 416 9,9 - 0
Bengals 74 150 58 136 3 421 Opponents 38 111 17 138 0 304 SCORING TO-Ru-Pa-Rt PAT FG S TP Breech 0 0 0 49/51 22/32 0 115 Jornson 16 12 4 0 - - 0 95 Collinsworth 0 8 0 - - 0 95 Collinsworth 0 8 0 - - 0 30 Ross 5 0 5 0 - - 0 30 Alexander 3 1 0 - - 0 24 Alexander 2 0 2 0 - 0 12 Verser 2 0 2 0 - 0 12 Verser 0 0	KICKOFF RETURNS No Yds Avg Lg TD Versar 29 691 23.8 78 0 Chapman 8 171 21.4 29 0 A Griffin 6 119 19.8 28 0 Fuller 1 34 34.0 34 0 R. Griffin 2 31 155.17 0 0 0 0 Simmons. 1 0 0.0 0 0 0 0 Kamp 1 0 0.0 1
RUSHING No Yds Avg Lg TD Johnson 274 1077 3.9 391 12 Anderson 46 320 7.0 25 1 Alexander 98 292 3.0 16 2 A Griffin 47 153 3.5 23.3 1 Hargrove 16 66 4.1 27 1 Schonert 7 41 5.9 19 1 Kreider 1 21 21.0 21 0 Verser 2 11 5.5 9 0 Bass 1 9.0 9 0 0 McInally 1 -27 27.0 -27 0 Bengais 493 1973 4.0 391 19	21G) (23G, 28G) (45G, 36H, 48N) (38G, 24G) (27G, 23G) (-) (30G, 51G) (43G, 33G) (37G) (38G 46N, 48N) (-) (30G) (38G, 41N) (39N, 29G, 20G, 45G)
Cmp Yds/ % PASSING Att Cmp Yds % Att Andetson 479 300 3754 E2.6 7.64 Inompson 49 21 207 42.9 5.65 Schonett 19 10 166 52.6 8.74 Kreider 3 1 13 33.3 4.33 Bengals 550 332 4200 60.4 7.64 Opponents 548 316 3757 57.7 6.86	TD Int Sack/ TD % INT % Lg Lost Rat 29 6.1 10 Z.1 741 25/140 944 1 2.0 2.4 1 21 7/61 50.3 0 0.0 0.0 36 3/4 82.3 0 0.0 0.0 13 0/0 47.9 30 5.5 12 2.2 741 35/205 93.3 24 4.4 19 3.5 - 42/349 78.9

- 277 -

1982 FINAL STATS (7-2-0) Date W/L Score Opponent Att. Sept. 12 W 27-6 Houston 52,266 Sept. 19 L 20-25' at Pittsburgh 53,973 Players Strike Physers Strike 53,330 Nov. 28 W 18-14 At Raiders Nov. 28 W 21-17 At Raiders Dec. 5 W 20-10 at San Diego Dec. 12 W 23-10 Cleveland 54,335 Dec. 20 L 34-50 at San Diego 51,296 Dec. 26 W 24-10 Seattle 57,330 Jan. 2 W 35-27 at Houston 26,522 "Overlime X 35-27 Atouston 26,522	USUAL STARTERS OFFENSE WR Ors Collinovorth LS Eddie Edwards LT Anthony Munda C Blair Bush RG Max Montoya RT Mike Wilson RT Mike Wilson RT Mike Wilson RT Mike Wilson RT Anterson RT Anterson RT Mike Wilson RT Mike Wilson RD Bargote Williams RD Bargote Williams RD Breaden Charles Alexandes RS Bobby Kemp FB Pete Johnson FS Bryan Hicks
TEAM STATISTICS Bengals Opponents TOTAL FIRST DOWNS 207 170 Hushing 207 170 Passing 213 102 Panality 21 7 3rd Down Ethicancy 54.1 33.7 POSSESSION AVG 33.26 263.3 TOTAL NET YARDS 32288 2893 Avg. Per Game 365.3 321.4 Total Plays 606 551 Avg. Per Game 05.4 4.3 NET YARDS RUSHING 94.9 850 NET YARDS PASSING 2339 2043 Avg. Per Game 259.9 227.0 Sacked/Yards Loat 27/162 22/207 Grinss Yards 2501 2250 Att./Completions 310/219 306/187 Completion Pct. 70.6 51.1	RECEIVING No Yds Avg Lg TD Colinsworth 40 700 14.3 50 1 Ross 47 508 10.8 28 3 Johnson 31 207 46 25 3 Johnson 23 320 13.9 46 25 1 A Griftin 22 172 7.8 22 0 1.4 3 Kreider 16 200 1.4.4 28 1 Alexander 1.4 85 0.1 1.4 1.4 Heinsin 10 103 1.7.1 3 Verset 4 98 24.5 561 1 Holmain 187 2250 12.0 - 12 12 12 12 12 12 12 12 12 12 14 14 13 13 16 15 12 14 16 16 12 12 16
PUBTES/XAFERAGE 31/38.7 37/40.1 PENALTIES/XARDS 56/475 64/551 PUBSLES/RALL LOST 12/7 19/6 TOUCHDOWNS 27 21 Rushing 13 8 Passing 12 12 Returns 2 1 Score by Periods 1 2 3 4 OT Deposition 48 76 52 46 0 232 Opponents 24 42 51 34 6 177 SCORING D-Ru-Ra-RI PAT F6 S TP Breech 0 0 05/25 10/18 0 67	LeClar 1 11 11 0 11 0 Fuller 1 0 0.0 0 Remp 17 0 0.0 0 Bengals 14 240 17.1 521 2 Opponents 9 93 10.3 - 1 PUNTING No Yds Avg TB Lg B McInally 31 1201 38.7 4 53 0 Bengals 31 1201 38.7 4 53 0 Opponents 37 1484 40.1 PUNT RETURNS Ret FC Yds Avg Lg TD Fuller 17 8 95 5.6 13 0 Bengals 17 8 95 5.6 13 0 Bengals 17 68 4.0 - 0
Johnson 7 7 0 0 - - 0 42 Anderson 4 4 0 0 - - 0 24 Anderson 4 4 0 0 - - 0 24 M. Harris 3 0 3 0 - - 0 18 Ross 3 0 3 0 - - 0 18 Ageander 1 0 1 0 - - 0 12 Kreider 1 0 1 0 - - 0 6 Ciritis 1 1 0 0 - - 0 6 B. Harris 1 0 0 1 - 0 6 Rilmy 1 0 0 1 - - 0 6 Willams 0 0 0	KICKOFF RETURNS No Yds Avg Lg TD Verser 16 320 20.0 33 0 Fuller 1 9 9.0 9 0 Bengals 31 643 20.7 55 0 Opponents 45 851 18.9 - 0 FIELD GOALS 1-19 20.29 30.39 40.49 50+ Brengals 2/2 3/3 5/6 3/5 1/2 Bengals 2/2 3/3 5/6 3/5 1/2 Brengals 2/2 3/3 5/6 3/5 1/2
Bengals 27 13 12 2 26/27 14/18 1 232 Opponents 21 8/2 1 19/21 19/21 177 RUSHING No Yds Avg Lg TD Johnson TD Johnson 756 6/22 4.0 21 T Alexander Aderson 25 85 3.4 121 4 A. Griffin 12 39 3.3 162 1 Gurfis 3 15 5 0 8 0 Verset 1 1 0 0 M Harris 2 3 15 5 0 Schonert 1 0 0 M Harris 2 -8 -27 -3 0 Collinsworth 1 11 10 10 Bengals 269 949 3,5 21 13 0 13 -8 -27 -3 0 B	(496, 196, 386) (365) (-) (366, 216, 446) (276, 196) (346) (51N) SACKS: Edwards 5.0, Williams 4.5, Browner 3.0, LeClair 2.5, B. Harris 2.0, Breeden 1.0, Collins 1.0, Kemp 1.0, Whitley 1.0, Bengals Total: 22.0, Opponents Total: 27.0,
Cmp Yds; PASSING All Cmp Yds % All Anderxon 309 218 2495 70.6 8.07 Schonert 1 5 100.0 6.00 Bengals 310 219 2501 70.6 8.07 Opponents 306 187 2250 61.1 7.35	TD % INT % Lg Losi Rat 12 39 9 29 56: 26/154 95.3 0 0.0 0 0.0 6 1/8 91.7 12 3.9 9 2.9 56t 27/162 95.4

1983 FINAL STATS (7-9-0) Date W/L Score Opponent Att. Sept. 4 L 10-20 LA Raiders 50.956 Sept. 11 L 10-20 LA Raiders 50.956 Sept. 12 L 7-17 at Cieveland 79.700 Sept. 22 W 23-17 at Tarma Bay 56.023 Oct. 2 L 31-34 Baltimore 48.104 Oct. 10 L 1.7-24 At Darver 74.305 Oct. 30 W 28-21 Cieveland 50.047 Nov. 6 W 55.14 at Houston 33.706 Nov. 28 L 14-38 at Miarmi 74.506 Dec. 14 W 23-10	USUAL STARTERS OFFENSE WR Cris Calilinawarn LT Anthony Munaz Dave Lapham C Dave Lapham RG Max Munitya LG Dave Lapham RG Max Munitya RG Max Munitya TE Dan Ross RG Max Munitya LLB Jim LeClair TE Dan Ross RG Max Anderson WR Isaac Curitis DB Kan Anderson HB Rodny Tate. RCB Kerr Riley Chafes Alxander SS Bobby Kemp FB Chafes Alxander FS Robert Jackson Pete Johnson RECEIVING No Yds Avg Lg TD Collinsworth 06 1130 17.1 63 5
Dec. 17 L 14-20 at Minnesota 51.565 TEAM STATISTICS Rushing Bengals 127 Opponents 276 TUTAL FIRST DOWNS Rushing 127 96 Passing 179 156 Prinally 21 247 3rd Down Medwrkt 97/212 94/216 3rd Down Medwrkt 97/212 94/216 3rd Down Pct. 45.8 43.5 POSSESSION AVG 31.29 28.31 TOTAL NET YARDS 5287 4327 Avp, Per Game 330.4 270.4 Total Plays 1036 973 Avg Per Game 131.5 9.5 NET YARDS PASSING 3183 2828 Avg Per Game 138.9 176.8 Sacked/Yarda Lost 40/309 176.8 Sacked/Yarda Lost 40/309 20/268 Completion Pct, 63.9 57.4 Had Intercepted 18 2.3 PUNTS/AVERAGE 59/40 67/42.3 PUNTS/AVERAGE 59/40	Curitis 42 571 13.6 801 2 Kreiden 42 554 13.2 54 1 53 30 3 Ross 42 554 13.2 54 1 30 3 Alexander 32 187 5.8 14 0 3 1 Johnson 15 129 86 18 0 3 1 4 0 5 0 3 1 1 1 0 1 1 0 1 1 1 1 1 1 0 1 1 0 1 1 0 1 1 0 1 1 0 1 1 0 1 1 0 1
Returns 5 3 Score by Periods 1 2 3 4 OT Tot Bengals 102 40 54 50 - 346 Opponents 55 86 55 96 - 302 SCORING TD Ru Pa Rt PAT FG S TP Breach 0 0 0 39/41 16/23 0 Johnson 14 40 0 - - 0 87 Johnson th 10 0 - - 0 30 Alexander 3 0 - - 0 18 Kinnebrew 3 0 0 - 0 12 Harris 2 0 - - 0 12 Schneet 2 0 0 - 0 12 Schneit 2 0 0 - 0 12 Schneit 1 0 <td>PUNT RETURNS Rei FC Yds. Avg. Lg TD Summons 25 2 173 6.8 43 D Martin 23 3 227 9 9 0 Hotton 1 1 10 10 10 10 0 Bengals 49 6 410 8.4 30 0 0 pponents 41 5 310 7.6 50 0 KICKOFF RETURNS No Yds. Avg Lg TD Summons 14 317 226 36 0 Verson 13 253 19.5 29 0 Tate 13 218 16.8 23 0 2 0 Date 13 218 16.8 23 0 2 0 Date 1 1.0 1 0 0 Date 3 2 1 1 1<0</td> 0 0 Date 3 3<	PUNT RETURNS Rei FC Yds. Avg. Lg TD Summons 25 2 173 6.8 43 D Martin 23 3 227 9 9 0 Hotton 1 1 10 10 10 10 0 Bengals 49 6 410 8.4 30 0 0 pponents 41 5 310 7.6 50 0 KICKOFF RETURNS No Yds. Avg Lg TD Summons 14 317 226 36 0 Verson 13 253 19.5 29 0 Tate 13 218 16.8 23 0 2 0 Date 13 218 16.8 23 0 2 0 Date 1 1.0 1 0 0 Date 3 2 1 1 1<0
NOSHING NO Tas Avg Lg ID Juhnson 210 763 3.6 151 14 Alexander 153 523 3.4 12 3 S.Wilson 56 267 4.8 18 1 Kinnebrew 39 156 4.0 17 3 Anderson 22 147 6.7 29 1 Schonert 29 117 4.0 15 2 Tate 25 77 3.1 13 0 Verser 2 31 15.5 29 0 Callinsworth 2 2.10 8 0 Components 1 2 2.0 2 0 0 Components 430 1499 3.5 40 16 Pangais 542 2104 3.9 29 24 0 0 0.00 0.00 16 Panderson 297	TO Int Sack/ TD Int Sack/ gals Total: 41.0. Opponents Total: 40.0 TD Int Sack/ Total: 41.0. Opponents Total: 40.0 TD % NT % Lg Loss Rat 1.0. 1.4. 1.4.0. TD % NT % Lg Loss Rat 1.0. 1.4. 1.4.0. 1.4.

Date W/L Score Opponent Att. Sept. 9 L 17-20 at Denver 74.178 Sept. 9 L 22-27 Kansas City 47.111 Sept. 23 L 14-24 LA. Rams 64.193 Sept. 23 L 14-24 LA. Rams 45.405 Oct. 1 L 17-38 at Pittsburgh 57.098 Dct. 7 W 13-3 Houston 43.637 Oct. 24 W 12-9 Cleveland 50.667 Oct. 28 W 11-13 Houston 34.010 Nov. 4 L 17-23 at San Francisco 58.324 Nov. 14 W 2-20 Pittsburgh 52.497 Nov. 18 L 6-265 Seattle 50.280<	WR LG RG RT E WB BB FB
Nov. 18 L 6-26 Seattle 50.280 Nov. 25 W 35-14 Atlanta 46.78 Dec. 2 W 20-17* at Cleveland 51.774 Dec. 9 W 24-21 at New Dreans 40.855 Dec. 76 W 52-21 Buttalo 55.771 "Overtime" V 52-21 Buttalo 55.771	RECE Collins Harris Jennin Brooks
Avg. Per Play 5.1 5.1 NET VARDS RUSHING 2179 1568 Avg. Per Game 362. 116.8 Total Rushes 540 477 NET VARDS RUSHING 205.3 211.9 Avg. Per Game 206.3 211.9 Sacked/Yards 5351 3659 Att /Completions 496/306 517/302 Completion Pct. 61.7 84.4 Had Interpreted 22 25	Alexan Holma Kreinte Curtis Martin Verser S. Wil: Kern Fariny Munoi Bengi Oppo INTER Breede Jackas Kemp Hortor Simma R. Griff J. Griff
PUNTING VERAGE 67/42.3 67/41.4 NET PUNTING AVG. 35.3 31.6 PENALTIES/YARDS 85/693 90/743 FUMBLES/RADS 85/693 90/743 FUMBLES/RADS 32/17 27/15 TOUCHDOWNS 39 39 Rushing 18 21 Passing 17 15 Returns 4 3 Score by Periods 1 2 3 4 Bengals 53 105 77 101	Camer Turner Schun Bengs Oppo PUNT Moina Bengs Oppo
Opponents 40 98 78 123 0 339 SCORING TD-Ru-Pa-Rt PAT PG S TP Breach 0 0 0 37/37 22/31 0 103 Kinnebrew 10 9 T 0 - - 0 60 Collinsworth 6 0 6 0 - - 0 36 Jennings 5 2 3 - - 0 30 Brocks 4 2 0 - - 0 30 Brocks 4 2 0 - - 0 32 Brocks 2 0 0 - - 0 30 Brocks 2 0 0 - - 0 12 Esiason 2 0 0 - - 0 12 J Griffin 1 0 0	PUNT Martin Simm Horton Beng Oppo KICKO Jennin Martin Brook Farley Verunin Beng Oppo FIELO Broac
RUSHING No Yds Avg Lg TD Kinnobritw 154 623 4.0 23 9 Alexander 132 479 36 22 2 Brooks 103 376 3.6 22 2 Jennings 79 379 4.8 207 2 Schonert 13 77 5.9 17 1 Schonert 13 77 5.9 17 1 Schonert 13 6.3 3.3 9 2 Farley 7 11 16 5 0 Collensworth 7 7 10 2 2 3.3 9 2 Farley 7 11 16 5 0 Collensworth 7 7 0 Verser 2 5 25 3 0 3 1 2 20 2 3 1 Hartis <td>Breach Beng: FIELE Breecc (-) (32 33G) (-) SACK Krumu Camer Oppol</td>	Breach Beng: FIELE Breecc (-) (32 33G) (-) SACK Krumu Camer Oppol
PASSING Att Cmp Yds/ % Att Anderson 275 175 2107 53.6 766 Schnert 117 78 94.5 66.7 80.8 Esiason 102 51 530 50.0 320 McInality 2 2 77 103.0 3850 Team 496 306 3559 61.7 7.38	TD 10 4 3 0 17

OFFENSE WR Cris Co LT Anthou LG Brian 1 C Dave R RG Max N RT Mike V TE M L M WR Isaac 1 OB Ken Ar HB James	ny Munoz Blados Imington fontoya Vilson arris Curtis	DEF LE NT RE LOLI LILB RILB ROLI LCB RCB SS	ENSE Eddle Tim K Rods 3 Jeff S Glenn 3 Reggi Louis Ray H Jimm Bobby	Edward romne Browne chuh Impkin Camed Breede	n Son Ims In T ₁
RECEIVING Collinsworth Harris Annings Brooks Alexander Holmaw Kreider Klinnebtow Curtis Kinnebtow Curtis Kinnebtow Curtis Martin Verser S. Wilsom Kern Earley Munoz Bengals Opponents	48 34 29 20 19 12 11 8 20 21 20 19 12 11 8 20 21 21 30 6 3	Yds 989 759 346 268 268 2239 243 159 135 164 113 15 164 115 1659 6689	Avg 155899904243985050 112813985050 12.0 12.2	Lg 571 80t 43 27 22 27 22 22 22 22 22 22 22 22 22 22	TD 52 1 1 0 1 1 1 0 0 0 0 1 1 7 15
INTERCEPTIO Breeden Jackson Komp Horton Simmons R. Williams R. Williams R. Griffin Cameron Turnee Schun Bengals Opponents PUNTING McInally Bengals	44 5 5 7 2 2 1 1 1 1 2 5 2 2 1	48 43 93 13 57 15 4 368 364	21.5 16.5 57.0 15.0 15.0 15.0 14.7 16.5	70 28t 44t 433 33 571 15 4 0 70 52t	100100042 B0
Opponents PUNT RETUF Martin Simmons Horton Bengals Opponents	INS Rel 24 12 38 38	FC 5 6 0 11 3	Yds A 376 15 98 8 -1 -0 473 12 310 8	vg Lg 7 55 12 30 5 1 5 1 5 1 5 1 5 1 5 1 5 1 5 1 9	TD 0 0 0 0 0 0
KICKOFF RET Jennings Martin Brooks Farley Verwin Simmonis Harris Kinnebrew G. Williams Bengals Opponents	21	9 98 99 14 99 14 99 14 99 14 99 14 99 14 15 15 15 15 15 15 15 15 15 15 15 15 15	2 20 2 20	44 37 32 23 15 23 15 7 0 46	00000000
FIELD GOAL Breach Bengals	S 1-19 0/0 0/0	20-29 9/10 9/10	30-39 10/12 10/12	40-49 3/4 3/4	50+ 0/5 0/5
FIELD GOAL Breech: (466 (1) (32G) (220 33G) (51 N) (33G) (51 N) (SACKS: Edw Kruntrie 5.0, Cameron 1.0, Opponents	6, 50N, 22 3, 33G, 51 3G) (390 22G, 43N	N) (55) N) (37 J) (42G (35G)	N, 29G, N. 35N 21G, 150N, 3	48G) () (24G, 28G1 () (3G) (3	210) 236, 306, 66) 8.0, 2.0, 0.0.

 PASSING
 Att
 Cmp
 Yds/
 T0
 Int
 Sack/

 Anderson
 275
 175
 2107
 536
 76
 10
 36
 12
 44
 801
 24/91
 B10

 Schonert
 117
 78
 945
 66
 7
 808
 34
 7
 60
 51/115
 77

 Schonert
 117
 78
 945
 66
 7
 808
 4
 34
 7
 60
 57/115
 72

 Estason
 102
 51
 530
 500
 520
 3
 29
 36
 5/52
 52

 McInally
 2
 2
 77
 100.0
 3850
 0
 0
 0
 0.0
 43
 0/118
 77

 Team
 496
 306
 3559
 61.7
 7.38
 17
 3.4
 22
 4.4
 801
 45/38
 77.0

 Opponents
 517
 302
 3689
 58.4
 7.14
 15
 2.9</td

PASSING Esiason Schonnrt Anderson Brooks Kelder Collinsworth	All 431 51 32 1	Cmp 251 33 16 1	Yds 3443 460 170 8 1 0	Cmp % 58.2 64.7 50.0 100.0 100.0 100.0	Yds/ Att 7 99 9 02 5 31 8 00 7 00 0 00
RUSHING Brocks Kinnebrew Alexander Brown Jennings Estason Johnsom Senomert Callinsworth And@son Mcthally Bengals Opponents	No 192 170 44 31 33 8 8 1 503 461	Yds 929 714 156 129 92 79 44 39 3 3 0 2 2183 1999	Ava	Lg 39 20 18 35 19 20 15 7 30 20 561	TD 7 9200 1.0000000000000000000000000000000000
Breech Brocks Kinnebrew Brown Holman Collinsworth Jennings Atexander Kreider Esiason Griffin Harris Jackson Browner	TD-Ru 0 7 9 0 0 0 12 10 8 7 5 4 2 0 1 1 1 0 0 0 53 20	Pa-Ri 0.00000000000000000000000000000000000	48/50 2	FG S 4/33 0 - 00 - 00 - 00 - 00 - 00 - 00 - 00	120 72 60 48 20 42 24 12 6 6 6
TEAM STA TOTAL FIRS Rushing Penalty Brd Down Brd Down Brd Down Brd Down Brd Down Brd Down Brd Down Brd Down TOTAL NET Avg. Per G Total Pins Possession Total Ang. Per G Total Ang. Per Ant Total Ang. Per Ant Total Ang. Per Ant Total Ang. Per Ant Per Ant P	T DOWI Made/, Efficien Made/, Efficien Made/, Efficien May RUSHII sonno es PASSIN epited anne es PASSIN epited AGE G AVG G AVG VARDS	NS Att. Cy Mt. -y NG I I ST I ST	engals 344 344 125 125 128 882/208 882/208 882/208 89/19 47,4 31,18 5900 368.8 136.4 556 556 556 3717 282,3 714 136.4 553,3 136.4 553,3 137,2 29,7 10,7 29,7 10,7 29,7 3 3 3 3 3 3 3 3 3 3 3 3 3 3 3 3 3 3 3	85 3 40 60/ 548 3	ents 337 118 194 25 25 26 26 26 24 9 24 9 24 9 24 9 24 9 25 55 55 29 20 19 99 99 99 99 99 99 99 99 99 99 99 99
1985 Date W Sept. 8. L Sept. 22 T Sept. 22 T Sept. 20 W Oct. 6 C Oct. 13 W Oct. 6 C Oct. 13 W Oct. 20 L Oct. 27 W Nov. 3 W Nov. 17 L Nov. 24 L Dec. 1 W Dec. 8 W Dec. 8 W Dec. 15 L	AL Sca 24- 27- 41- 20- 27- 23- 23- 23- 23- 23- 6- 50- 45- 20-	CS a S a N N a P a C a a H D a 221 444 229 344 1 7 10 3 a H D a 227 227 227	ATS pponen sattle St. Loui an Diego Pritsbury Y. Jets Y. Gianti Houston litsburgh Butfalo leveland LA Rai Clevelar ouston allas New Eng New Eng	t 55 s 44 55 gh 55 55 33 55 22 25 4 ders 57 40 40 50 57 40 57 40 57 40 57 40 57 40 57 57 57 57 57 57 57 57 57 57 57 57 57	Att. 1,625 5,321 2,270 9,541 1,785 5,590 5,421 5,590 5,421 5,590 5,421 5,590 5,421 5,590 5,421 5,590 5,421 5,590 5,421 5,590 5,421 5,590 5,421 5,590 5,590 5,421 5,590 5,5

USUAL STARTERS
OFFENSE DEFENSE WR Crin Galvizswatth LE Eddie Edwants L3 Anthony Munoz NT Tim Krumrie LG Bran Blados RE Ross Browner C Dave Rimington LUB Jeff Schuh RG Max Montoya LLB Bon Simpkins, RT Mike Wilson Carl Zander Carl Zander TE Bodney Holman RLB Glenn Cameton B James Brooks RCB Ray Honton FB Lanry Kinnebraw S Bobby Kemp FB Larry Kinnebraw S Bobby Kemp
RECEIVING Collinsworth No Yds Avg Lg TD Collinsworth 65 1125 17.3 71 55 Brooks 55 576 10.5 571 55 Brown 53 942 17.8 681 8 Halman 38 479 12.6 641 7 Kimebrew 22 18.7 8.5 291 1 Maxim 14 18.7 13.4 28 0 Jennings 12 101 8.4 24 3 N/eider 10 18.4 18.4 56 14 Harris 10 12.3 12.3 221 1 Ross 6 63 10.5 20 0 Blados 1 4 4.0 4 0 Munoz 1 1 0 1 0 Bengals 302 4082 13.5 71 1
INTERCEPTIONS No Yds Avg Lg TO Griffin 7 116 16.6 33 1 Jackson 6 100 16.7 57.1 1 Breeden 2 24 12.0 30 0 Hotton 2 3 1.5 3 0 Larmer 1 40 40.0 40.0 0 Kemp 1 0 0.0 0 0 Bengals 19 283 14.9 57.1 2 Opponents 13 199 15.3 58 0
PUNTING No Yds Avg TB In20 Lg B McInally 57 2410 42.3 7 8 64 1 Breach 5 153 30.6 0 2 43 0 Bengals 63 2563 40.7 7 10 64 1 Opponents 60 247 41.3 7 11 63 0
PUNT RETURNS Ret FC. Yds. Avg. Lg. TD Martin 32 8. 268 8.4 26 0 Bengals 32 8. 268 8.4 26 0 Opponents 42 0. 554 1.3.2 621 1
KICKOFF RETURNS No Yds Avg Lg TD Martin 48 1104 23.0 45 0 Jannings 13 218 16.8 26 0 Brooks 3 38 12.7 15 0 Brooks 3 38 12.7 15 0 Brown 1 6 5.0 6 0 Griftin 1 0 0.0 0 0 Bengals 67 1385 20.7 45 0
FIELD GOALS 1-19 20-29 30-39 40-49 50+ Breach 0/0 7/8 12/13 4/6 1/6 Bengals 0/0 7/8 12/13 4/6 1/6
FIELD GOAL ATTEMPTS BY GAME: Breech; (22G) (46G, 33G) (-) (50N, 32G) (29G, 53G, 53N) (-) (47G, 22G) (32G, 39G, 40G, 37G) (31G) (28G, 33G, 51N, 50N) (37N, 39G, 37G) (30G, 29G) (48N, 28N, 29G) (49N) (51N, 38G) (22G, 42G, 30G)

SACKS: Browner 9.0. Edwards 8.5. Schuh 4.0. Krummin 3.5. Simpkins 3.5. Williams 3.5. King 2.0. Zandler 2.0. Boyarsky 1.0. Breeden 1.0. Griffin 1.0. Kremp 1.0. Bengals Total: 40.0. Opponents Total: 41.0

PASSING Esiason	Att 431 51	Cmp 251	Yds 3443	Cmp %	Yds/ Att 7 99	10 27	TD %	INT 12	Int % 2.8	Lg 681	Sack/ Lost 32/289	Rat. 93.2
Schonerl		33	460	64.7	9.02	1	-2.0	0	0.0	- 71	6/54	100.1
Anderson	32	16	170	50.0	5 31	2	6.8	0	0.0	:441	2/16	86.7
Brooks	1	1	8	100.0	E DU	1	100.0	0	0.0	81	0/0	139.6
Kreider	1.1	- P	1	100.0	1.00	0	0.0	0	0.0	1	0/0	79.2
Collinsworth	1	0	0	0.0	0.00	0	D.0	1.1	100.0	0	D/0.	0.0
McInally	1	0	0	0.0	0.00	10	D.0	0	0.0	0	0/0	39.6
Brown	. 0	0	O		0.00	0	10.00	Ű	1.1	Ŭ	1/6	0.0
Bengals	518	302	4082	58.3	7.88	31	6.0	13	2.5	71	41/365	93.0
Opponents	518	297	3998	57.3	7.72	26	5.0	19	3.7		40/334	83.5

Sept 28 L 7-44	TATS (10) Opponent at Kansas City Buffato at Cleveland Chicago at Green Bay Filtsburgh Houston at Pittsburgh Houston at Detroit at Houston Seattle Minnesofa at New Englan Cleveland N Y. Jats	Att. 43,430 52,714 78,779 55,146 51,230 54,283 53,344 50,815 52,423 32,130 53,003 54,410 53,003 54,410 53,005 54,005 60,633 58,065 60,633 58,065	U OFFENSE WR Cits C LT Anthu LG Bruck C Dave RG Maxi Joe V TE Rodn WR Eddie OB Boom HB Jame FB Lary RECEIVING Collinsworth Brown
TOTAL FIRST DOWNS Rushing Passing Penaity 3rd Down: Made/Att 4th Down: Made/Att 4th Down: Made/Att POSSESSION AVG TOTAL NET YARDS Avg, Per Game Total Plays Avg, Per Game Total Rushes NET YARDS RUSHING Avg, Per Game Total Rushes NET YARDS RUSHING Avg, Per Game Sacked/Yards Lost Gross Yards Att, Zoompletions Completion Pct Had Intercepted PUNTS/AVERAGE PENALTIES/YARDS FUMBLES/YARDS FUMBLES/YARDS FUMBLES/YARDS FUMBLES/YARDS FUMBLES/YARDS FUMBLES/YARDS FUMBLES/YARDS FUMBLES/YARDS FUMBLES/YARDS FUMBLES/YARDS FUMBLES/YARDS FUMBLES/YARDS FUMBLES/YARDS FUMBLES/YARDS FUMBLES/YARDS FUMBLES/YARDS FUMBLES/YARDS	348 134 133 31 9/109 9/16 28.48 6490 405.6 1046 6.2 2533 158.3 521 3957 247.3 28/203 4180 407/287 57.7 20 59/33.8 29.7 111/847 31/16 51 24 25	ponents 336 134 171 31 84/218 12/16 31/22 5274 329.6 1051 5.0 2122	Brooks Holman McGee Kinnebrew Johnson Keitus Jammos Kreider Wilkan Munoz Bengals Opponents Dissey Zander Keily Horton Bengals Opponents PUNTING Hayes Esiason Bengals Opponents PUNTING Hayes Martin M
Refutors Score by Periods 1 Bengais 69 Opportunits 113 SCORING TD-Ru-Pa Breach 0 Collinsworth 10 Collinsworth 0 Collinsworth 0 Collinsworth 0 Mitton 8 Branch 9 Whitton 8 Hotman 2 Breeden 1 Edwards 1 Cistasun 1 Hayes 1 Writto 0 Weite 0 Bengais 1 Citta 1 Citta 1 Citta 0 Winton 0	-Rt PAT F 0 50/51 17/ 0 - 0 - 0 - 0 - 0 - 0 - 0 - 0 -	- 0 0 0 0 0 0 0 0 0 0 0 0 0 0 0 0 0 0 0	Horton McGee Simmons Bengals Opponents KICKOFF RE McGee Jennings Martin Simpkius Holman Simmens Bengals Opponent: FIELD GOA Breech: (-) (40N, 40G) 31G) (50N, 40G)
RUSHING No Brooks 206 1 Kinnehrew 131 Johnson 39 Esiason 44 Hayes 3 Junnings 18 Brown 4 McGee 4 Gaynor 1 Collinsworth 2	Yds Avg 1087 53 519 40 225 58 146 33 92 30.7 54 34 32 40 10 25 4 0 10 25 4 40 10 25 4 40 10 25 4 40 15 34 4 9	Lg TD 560 5 39 8 581 8 34 D 23 1 611 1	(19N, 49N, Opponents (41G) (-) (5 (50N, 18G) (24G, 35G) SACKS: Kil frams 4.5 Billiops 1.0, 1.0 Knlty 1 gals Total
PASSING Att Cn Esiason 469 2 Anderson 23 Gaynor B Brooks 1 Kreider 1 Bengals 497 21	np Yds 73 3959 11 171 3 30 0 0 0 0 87 4160	Cmp Yds/ % Att 582 8.44 47.8 7.43 000.0 10.00 0.0 0.00 57.7 8.37 56.2 7.11	TD % 24 51 1 43 0 0.00 0 0.00 25 5.0 17 3.4

	0.0	UA	LO	IAF	11C	nə		
DFFE	NSE			DEF	ENS	E		
NR	Cris Co	Unsv	rdthow	LE	Ed	die E	idward	S
	AIUIIO	12.378	IIRDZ.			(CIM)	unite.	_
1.9	HILCE.	NOZE	15K	RE.	. no	ss B	rawne	
6	Bruce Dave R Max N Bruan	Intitle	non	LOL	B En	inar	uel Ki	80
RG	Max N	onto	ya	LILB	Ga	t) Za	nder	
	Dave R Max N Brian I Joe W		IS,		Jo	e Kel	ly.	
TE	Rodney	(Hoh	man	ROL	B Re	agle	Willia	8m
WR	Eddle	Brow	10	LCB	LO	uis E	Breede Billups	n
08	Boome	Esk	2505	RCB	Le	WIS	Billups	6.1
HB	James	Broo	sk	SS	Da	AND 1	UICARD	
FB	James Lerry M	inne	bulk	18	Bo	DDY.	Kemp	_
ECE	VING	N	0	Yds	AV	a	Lg	TU
ollins	worth	.6	21	024	15	5	461	19
FOWH		5	8	964	16	6	57	4
10 A A A	÷		i4	686	12	7	54	4
icima AcGee	Л	4	0	964 686 570 276 136	14	3	341	3
AcGet	1.5	1.1	6	276	17	3	51	1
annich	1.6734	- 3	3	136	30	5	31	1
onnse	5.0		3	103		9	17	0
allus.		1		99	- 9		28 34	1
ennin Greide	05		65	86			34	D
reide	1		5	96	19	2	23	- 2
Vilsor	V		4	45	11	375	34 51	- 0.1
Aartini			3	68	22	1	51	0
Aunoz	1		2	7	- 10	a.f	51	.2
Benga	als	28		160			57	25
hbou	nents	21	8 3	520			84t	17
NTER	CEPTI	ONS	No	Yds	1	Avg 0.3	Lg	TD
Freede		0110	7	72	0.1	63	361	- 10
UICTE			1	20		5.0	15	- 6
larker	2		14	20	10	35	1	õ
いわためい	J		11	19	0.0	ğõ.		- ŏ
ande			÷ 2.		1	8.0	18	ά.
felly			- 11			6.0.	6	- ň
tortor			- Ý.				.4	0
Benga	als		17	146	1.5	8.6	361	1
Dona	nents			189		9.5	49	0
PUNT	ING	No	Yds	s Av	g T	B In:	20 L	g B
tayes		50	1965	35	0	3	1 3	2.2
\$1920	als	1	.31	31.			1 3	1 0
Seng	als	59	1996	33.	8	3 1	2 5	2 2
Jbbo	nents	11	3068	3 39.	8	9 1	4 6	6 0
UNT	RETU	RNS	Rel	FC	Yds	AV	a La	TD
Martin	0.474		13	6	96	7.	4 14	0
Anthor	1		11	3	111	10.	1 25	0
McGe	e.		- 3	4	21		n	0
S ITTITL	005		2	4	7	- 41	5 0	0
Renn	ale		29	17	235	8.	1 25	0
0000	nents		19	14	182	9.	6 54	0
KICK0	FF RET	UKN		1 10	15	WAD	Lg	
McGe			- 4	5 10	07	23.4	94	0
Jennir				2 2	57	21.4	41	0
Martin					5.0	20.8	21	0
Simpk Holma	1115				24		15	
HOIME					18			0
Simm	IIIII			1	0	0.0	0	0
Beng	als		6.	3 138	59 2	2.0	94	0
				0 161			961	
FIELD	GOAL	S 1	-19	20-29	30-	39 4	0-49	50+
Breec	1	1	1/2	4/5	1	5/7	5/14	2/4
Rann	ale		1/2	4/5		17	5/14 5/14	2/4
Oppo	nents		4/4		Ē	5/6	8/13	0/2
		12				· · ·		
FIELD	GOA	L AT	TEM	PTS	BY	JAM	E:	Yes.
Breed	:h: (-)	51G.	20G1	(49G	.330	25	G) [+) (48N)

USUAL STARTERS

LD GOAL ATTEMPTS BY GAME: repet: (-) 15(2,00(-1496,356,256)(-)(-)(48N)) N, 40G(49N,51G,41N)(27N,19G,30N,40G, B) 150N, 38G, 44N)(49N,47N)(37G,51N,34G) N, 49N, 40G)(39N)(24G,44N)(23G)(43G) ponents: (45N, 74G)(20G,44G)(19G,34G) G) (-) (27N,24G,44G)(-)(31G,43G,44G) G) (-) (27N,24G,44G)(-)(31G,43G,44G) G) (-) (27N,24G,44G)(-)(31G,43G,44G) N, 18G)(42G,25G,30G,46G)(49N,42N,55N) G,35G)(49G,33G)(44N)(46N,39G,19G)(-)

CKS: King B B. Browner 65, Edwards 65, Wil-ms 45, Zander 35, Skow 30, Fulcher 20, ups 10, Bussey 10, DeAyala 10, Hammerstein Keliv 10, Krume 10, Simmons 10, Ben-is Total; 42.0, Opponents Total; 28.0

199	Cmp 273	Yds 3559	Cmp 58.2	Yds/ Att 8.44 7.43	TD 24	10 % 51	INT	Int % 3.6	Lg 57	Sack/ Lost 26/194	Rat 877
1	3	30 D	100.0	00.01	0	0.0	i a	0.0 0.0	16	1/5 0/0	108.3 39.6
7	287 278	4160 3520	57.7 56.2	0.00 8,37 7.11	25 17	5.0 3.4	20 17	4.0	57 841	28/203 42/368	85.1 75.7

I SUBJAC STATE S (4-11-0) Date w/L Score Opponent Att. Sept 27 al. 1.5 23-71 all intangolis 53.486 DEFENSE	-
Dec: 3 L 24-41 Hew Ottages 42/44 Dec: 27 L 17-21 at Houston 49,175 "Dwettime: "Replacement Dame Market Market Bergats 22 428 17.7 44 Texas Status 23 428 17.7 44 Rushing 130 99 286 Market 20 37.7 44 Passing 159 169 Kimebrew 9 11.4 12.7 52 Penalty 30 132 99 86 Marketw 9 11.4 12.7 52 Passing 150 167 79.99 86 Jontason 3 19 6.3 92 Passing 150 10.1 179.8 1045 197 1050 Munoz 2 15 7.5 12 22 15 25 25 25 25 25 25 25 25 25 25 25	ams er
Dec. 27 L TF-21 at Houston 49,775 Holman 28 438 15.6 6.7 49 TeAm STATISTICS Benguis Opponents Bronks 22 272 12.4 48 ToTAL FRIST 00WNS 319 286 Marin 20 394 19 56 Passing 130 39 286 Marin 20 394 12.7 22.7 Penalty Madn/Att 81/21 67 Wight 4 28 70 12.1 72 Penalty Made/Att 81/21 70 74 49 47 18 Wight 4 28 70 12.1 73 30 21.2 73 30 21.4 70 22.5 33 11 43 10 97 15.0 Marce 22 27 75.7 72 27.5 75.7 75.7 75.7 75.7 75.7 75.7 75.7 75.7 75.7 75.7	
TEAM STATISTICS Bengals Opponents Brocks 22 22 22 32 4 46 TOTAL FIRST 00WNS 319 286 Martin 20 34 46 Passing 130 90 Kimebrew 9114 127 22 Perally 30 18 Wight 4 25 513.0 223 Passing 100 48 Might 4 28 7.0 11 4th Dewn. Made/Att 0110 4/8 Meshan 3 25 8.3 12 Aug. Per Game 254/5 373 1497 163 90 163 9 Total Pays 1045 937 Russell 2 27 135 23 Aug. Per Game 2143 1043 1094 Bengals 255 3468 13.6 513 NET YANDS RUSHING 2164 1641 Micclussing 3 49 16.3 29 25 54 </td <td>12</td>	12
TOTAL FIRST DOWNS Total Total <thtotal< th=""> Total Total</thtotal<>	
Passing Returns 17 24 Pullage Hore 52 2168 41.7 510 42 55 Returns 0 4 Hore 15 759 39 42 55 Score by Periods 1 2 3 4.0 T Tot Bengals 32 255 3017 40.8 14 55 3295 41.0 913 55 Opponents 44 106 96 124 0 370 Pull Returns 76 3295 41.0 913 55 Score by Periods 1 2 0 370 Pull Returns 76 77 92 71 56 77 92 77 92 77 92 77 92 77 92 77 92 77 93 71 76 76 77 94 93 8.6 21 10 10 0 0 0 0 0 0 0 0 0 <td>17 24 10 00 11 17 24 10 00 00 00 00 00 00 00 00 00 00 00 00</td>	17 24 10 00 11 17 24 10 00 00 00 00 00 00 00 00 00 00 00 00
Store by Periods 1 2 3 4 0T Tot Bengals 73 2995 41.0 9 13 51 Dipponents 44 106 96 124 0 370 PUNT RETURNS Ret FC Yds Avg Lg 70 PUNT RETURNS Ret FC Yds Avg Lg 70 PUNT RETURNS Ret FC Yds Avg Lg 70	8 0
Opponents 44 106 96 124 0 370 PUNT RETURNS Ref FC Yd Avg Lg SCORING TD-Ru-Pa-RI PAT FG ST P Martin 26 5 277 99 21 Brench 0 0 25/27 24/30 0 97 K. Brown 5 3 6 3.2 0 <t< td=""><td>8 0</td></t<>	8 0
SCORING TO-Ru-Pa-Rt PAT FG STP Martin 28 5 277 9.3 27 Kinnebrew B 0 0 25/27 24/30 0 97 K Brown 5 3 16 3.2 10 Broeks 3 1 2 0 - 0 48 Horton 1 0	5 0 TD
Logan I I 0 - - 0 6 Wright Marilu 13 265 205 30 Manca 0 0 0 172 0 6 Marilu 3 51 170 20 0 Marilu 3 45 150 20 10	
Opponents 43 15 24 44 43/43 23/26 0 370 Meehan 1 9 0 0 16 0 16 170 8 70 116 173 34 57 16 17 73 34 0 0 16 370 71 34 73 34 0 0 16 15 17 16 17 33 4 0 13 57 15 1 FIELD GOALS 14 12 20.20 31 11 11 11 11 12 20.20 33 34 43 12 12 12 12 12 12 12 12 12 14 13 13 14 14 14 14 14	000000000000000000000000000000000000000
Nushing No Yas Avg Lg ID Bengals 67 1161 17.3 34 Kinnböliw Yas Arg 3.9 52 6 Opponents 62 1145 18.5 62 145 18.5 62 145 18.5 62 145 18.5 62 145 18.5 62 145 18.5 62 145 18.5 62 145 18.5 62 145 18.5 62 145 18.5 62 145 18.5 62 145 18.5 62 145 18.5 62 145 18.5 62 145 18.5 62 14.5 18.0 14.5 10.0 14.0 0.0 67 12/12 6/12 14.5 18.0 14.6 19.0 0.1 14.0 0.1 10.0 11.0 0.0 11.0 0.0 11.0 0.0 11.0 0.0 11.0 0.0 11.0 0.0 11.0	0
Jemmos 76 314 4.5 18 1 Brooks 94 290 31 18 1 Esiason 52 241 4.6 19 0 Breach 0/0 5/7 12/12 6/11 B. Johnson 39 205 551 0 Bengals 0/0 7/8 12/12 6/11 Manca 0/0 1/1 0/0 0/1 Malcia 0/0 7/8 12/12 6/12 McCluskey 29 94 32 12 0 Opponents 0/8 9/9 7/8 5/8	0
Esiason 52 241 4.6 19 0 Breach 0/0 5/7 12/12 6/1 B. Johnson 39 205 5.3 20 1 Mancs 0/0 1/1 0/0 0/1 Logan 37 203 5.5 5.1 1 Bengals 0/0 7/8 12/12 6/12 McCluskey 29 9.4 3.2 12 1 Opponents 0/0 9/9 7/8 5/8	50+
D Walter 16 70 4.4 16 0 (42N, 20G) (23G, 42G, 41G, 46G) (-) (-) (-) (-)	0/0 0/0 0/0 1/1
Rice 18 59 3.3 8 0 33G 26G 43N 39G 32G1+1(31G 45B 22G	32G
Meetran 4 19 4.8 17 0 (356, 386, 416) (316, 356, 458) (376, 270, Breen 6 18 3.0 9 0 (326, 386, 416) (316, 356, 458) (376, 270, Sreen 6 18 3.0 9 0 (326) (436, 458) (436) (436, 458) (437,	28B
Bernnalt 2 17 8.5 9 0 (28G) Opponents: (-) (24G, 31G) (30N, 3 £ Brown 1 0 0.0 0 (24G) (24G, 31G) (35G, 31G) (30N, 3	46)
Waiter 16 70 5.4 16 0 FFLD GOAL AFTEMTST BY GAME: Bree B Waiter 16 70 5.4 16 0 (420, 206) (236, 246, 416, 466) (516) (-11-(-)(-)(-) Rice 18 59 3.3 8 0 336, 266, 430, 396, 326, 141, 315, 458, 226, 336, 446, 316, 356, 446, 316, 356, 446, 316, 356, 446, 316, 356, 446, 316, 356, 456, 316, 356, 356, 456, 316, 356, 456, 316, 356, 456, 316, 356, 456, 316, 356, 456, 316, 356, 456, 316, 356, 456, 316, 356, 456, 316, 356, 456, 316, 356, 456, 316, 356, 456, 316, 356, 456, 316, 356, 456, 316, 356, 456, 316, 356, 456, 316, 356, 356, 316, 316, 316, 316, 316, 316, 316, 31	40N (3G)
SACKS: Williams 6, Skow 4.5, Edwards 4, Kir	iù 4.
RECEIVING No Yos Avo Lo ID Krumrie 3.5. Fullcher 3. Berthusen 2.5. Catch	inds
Jennings 35 277 7.9 24 2 Schutt 1, Thomas 1, Ward 1, Zander 1 Beng Collinsworth 31 494 15.9 53 0 40. Opponents: 32	als:
Contributed on root column) Cmp Yds/ TD Int Sack/	
Esiasoni 440 240 3021 545 7.55 16 3.6 19 4.3 611 26/200	Rat 73.1
Breen 8 3 9 375 113 1 125 0 00 5 3/18	64.2 85.4
Willary 0 0 0 - 0.0 Ω - 0 - 0 1/13	76
	1.6

Oct 9 W 30-19 N, 1, 48 57, 462 WR Oct 16 L 21-27 New England 59,969 WR Oct 30 L 16-23 al Cleveland 79,147 Nov 6 W 42-7 Pittsburgh 56,003 HB Nov 6 W 42-7 Pittsburgh 56,003 HB Nov 70 W 30-24 at Ransas City 34,614 HE Nov 20 W 30-24 at Ballas 53,665 Hord Dec. 17 W 20-17 Washington 52,157 Brow Hord Dec. 17 W 20-17 Washington 52,157 Hord Hord Passing 159 122 Higg Higg Passing 159 122 Higg Higg Passing 159 122 Higg Higg Pittal Net/ VAROS 8057 5182 Opp Possession AvG 2932 3028 Kath Auth Down Made/Att 80/11 12/27 Hord <td< th=""><th>Sept. 4 W Sept. 11 W Sept. 18 W Sept. 25 W Oct. 2 W</th><th>L Score 21-14 28-24 17-12 24-17 45-21</th><th>Opponen Phoenix at Philadel at Pittsbur Cleveland at L.A. Rai</th><th>1 Att. 50,404 phia 66,459 gh 56,647 54,943 ders 42,594</th><th>OFFEN WR T LT A LE B C B RG N RT J</th></td<>	Sept. 4 W Sept. 11 W Sept. 18 W Sept. 25 W Oct. 2 W	L Score 21-14 28-24 17-12 24-17 45-21	Opponen Phoenix at Philadel at Pittsbur Cleveland at L.A. Rai	1 Att. 50,404 phia 66,459 gh 56,647 54,943 ders 42,594	OFFEN WR T LT A LE B C B RG N RT J
Nov 20 W 39-24 at Dallas 37.865 REC. Nov. 27 W 35-21 Buillato 56.672 Brow Dec. 11 L 6-41 at Houstan 50.269 McG. Dec. 11 V 20-41 at Houstan 50.269 McG. Opert 11 L 6-41 at Houstan 50.269 McG. TOTAL FIRST DOWNS 351 322 Right More Passing 159 126 Hilla More Passing 165 177 Hilla Mart Ath Down Made/Att 80/181 96/221 Logn Passing 27 19 Jenn Mart Made/Att 80/11 12/27 Logn Ath Down Made/Att 80/13 96/29 NET Age Avg. Per Game 378.6 128.9 More Avg. Per Bare 619.4 128.9 Billa Total Rushes 562 493 Hur Avg. Per Game 29/25 524/283	0ct 16 L 0ct 23 W 0ct 30 L Nov 6 W	21-27 44-21 16-23 42-7	at New En Houston at Clevelar Pittsburgh	pland 59,969 54,659 nd 79,147 56,403	WR E DB B HB J
Term B // TRND DOWNS Stat Stat<	Nov 20 W Nov 27 W Dec 4 W Dec 11 L Dec 17 W	38-24 35-21 27-10 6-41	at Dallas Buffalo San Diego al Houstor	37,865 58,672 56,806 50,269	RECEIV Brown Holman McGee Brookii Woods
Passing 28 19 PUN Score by Periods 1 2 3 4 07 Hill Score by Periods 1 2 3 4 07 Hill Score by Periods 5 99 147 107 92 3 448 Mart Deponents 67 79 95 88 0 229 Ben Score by Periods 16 15 0 - - 0 90 Score by Core 16 0 0 0 55/79 11/16 0 90 Breach 0 0 0 0 56/79 11/16 0 9 90 Brown 9 0 - - 0 56 90 90 - - 0 56 90 90 - 0 90 90 - 0 90 90 - 0 90 90 90 90 90 90 90	TOTAL FIRS Rushing Passing Passing Ard Dawn Porsession TUTAL NET Arg, Per G Total Plays Arg, Per G Total Aush NET YAROS Sacked/Ya Gross Yarr Att./Comp Completion Had Intero PUINTSIAVE NET PUINTE NET	Made/Att. Made/Att. Made/Att. N AVG YARDS ame lay RUSHING ame dis_Lost is lettons n Pct epted RAGE RAGE IG AVG YARDS	351 159 165 267 80/181 8/11 29:32 6057 378.6 985 6.1 2710 169.4 563 3347 2092 30/245 3347 2092 30/245 33592 30/245 3592 32/22 26/47 28/67 29/67 29/67 29/67 29/67 29/67 29/67 29/67 29/67 29/67 29/67 29/67 20/7 29/67 20/7 20/7 20/7 20/7 20/7 20/7 20/7 20/	322 127 177 19 96/221 12/27 30/28 5182 423 9 1059 4,9 2048 128 0 493 3134 493 3134 135 9 42/374 3508 524/283 54.0 22 85/39 9 35 5 64.0 22 85/39 9 35 5 49 56/73 22/14 28/14 22 35/87 39 35 39 39 39 39 39 39 39 39 30 39 30 39 30 39 30 30 30 30 30 30 30 30 30 30 30 30 30	Wilson Riops Hillary Jennings Martin Logan Kattos Bengal Oppone INTERC Thomas Fulcher Billups Horton Dixon Wilcotis Zander Bengal Oppone PUNTII Fulhage Jahnson Brech Esiason Bengal
SCORING TO-Ru-Pa-Rt PAT FG 8 TP Opp Woods 15 15 0 - - 0 00 Breech 0 0 5679 1716 0 89 Hilla Brooks 14 8 60 - - 0 80 Hilla Brooks 14 8 60 - - 0 84 Huan Brown 9 0 3 0 - - 0 84 Huan McGee 6 0 50 - - 0 18 Dixk Milana 3 2 1 0 - 0 18 Bixo Milana 3 2 1 0 - 0 18 Bixo Milana 3 2 1 0 - 0 6 Dip Banker 1 0 1 - 0 <td>Rushing Passing Returns Score by P Bengals</td> <td>eriods 1 99</td> <td>27 28 4 2 147 107</td> <td>4 OT To! 92 3 448</td> <td>Oppone PUNT R Hillary Brown Martin</td>	Rushing Passing Returns Score by P Bengals	eriods 1 99	27 28 4 2 147 107	4 OT To! 92 3 448	Oppone PUNT R Hillary Brown Martin
Opponents 493 2048 4.2 48 18 25	SCORING Woods Breach Brooks Browk Browk Browk Browk Barker Billups Collinsworl Ebiason Fulcher Hillary Collinsworl Ebiason Fulcher Hillary Opponents Browk Brooks Wison Jennings Logan Schonert Norseth Brown	TD-Ru-P2 15 15 1 14 8 9 00 14 8 9 00 14 8 9 00 14 8 14 8 15 15 1 14 8 15 15 1 10 0 10 0 15 15 1 10 0 10	B-RI PAT 0 0 0 0 0 0 0 0 55/59 0 0 - 0 0 - 0 1 - 0 1 - 0 1 - 0 1 - 0 1 - 0 1 - 0 1 - 0 1 - 0 1 - 0 1 - 0 1 - 0 1 - 0 1 - 0 1 - 0 1 - 0 1 - 0 1 - 1 0 - 0 1 - 1 0 - 3 3 3	FG S TP - 0 900 17/16 0 894 - 0 544 - 0 366 - 0 182 - 0 182 - 0 182 - 0 182 - 0 182 - 0 66 - 0 66 - 0 66 - 0 36 - 0 36 - 0 12 - 0 5 - 0 5 - 0 5 - 0 5 - 0 5 - 0 5 - 0 12 - 0 5 - 15 - 5 - 15 - 5 - 0 5 - 5 - 0 6 - 5 - 0 0 - 5 - 0 0 5 - 0 0 - 5 - 0 0 5 - 0 0 5 - 0 0 5 - 0 0 	FIELD Breech (-) [-) (-) (-) (-) (-) (-) (-) (-) (-) (-) (
Eow Tot: PASSING Att Cmp Yds % Att Ti	PASSING	All Cr	np Yds	Cmp Y	Edward Total: ds/ Att TD

USUAL STARTERS
OFFENSE DEFENSE WR Tim McGee LE Skip McClendon 1 Anttony Munoz, NT Tim Krumrie LE Bruce Reimers RE Jim Skow G Bruce Kozetski LOLB Laon While Skow RG Max Montoya LLE Can Zander RT TF Rodrey Holman RGLB Regipe Williams WR Eddie Brown LCB Lewis Billups DB Boomer Esiason RGB Eric Thomas HB James Brooks SS Cavid Fulchet FB Ickey Woöds FS Solomon Wilcots
RECEIVING No Yds Avg Lg TD drawn 53 1273 24.0 861 9 drawn 53 1273 24.0 861 9 drawn 35 527 13.5 33 3 McGae 36 686 19.1 761 6 Modae 36 686 19.1 761 6 Modae 21 19.9 9.5 25 0 Collinsworth 3 22.7 17.5 36 1 Witsan 9 110 12.2 2.81 1 Hipps 9.75 15.2 31 1 Hannings 7.75 15.0 31 0 Martin 2 22 1.0 15.1 1 Logan 2 10.0 17.0 0 1 Logan 2.83 3508 12.4 651 18 Depaneats
NTERCEPTIONS No Yds Avg Lg TD Thomas 7 61 8.7 37 0 Thomas 7 61 8.7 37 0 Bullups 4 47 11.8 29 0 Notan 1 3 1.3 4.3 11 0 Dokon 1 1 1.30 1.3 0 3 0 Wilcots 1 6 6.0 5 0 0 Bengais 22 181 8.2 37 1 Opponents 14 185 13.2 46 0 PUNTING No Yds Avg T6 In/20 Lg 8 Fulhage 44 1672 36.0 5 7 2 Johnson 14 594 42.4 1 4 52 2
Breech 3 64 21 1 1 30 0 Estason 1 21 21.0 0 0 21 21 Bengals 64 2351 36.7 7 18 53 2 Opponents 65 2596 39.9 2 12 53 0 PUNT RETURNS Ret FC Yds Avg Lg TD Hillary 17 5 166 9.8 20 0 Brown 10 7 48 4.8 13 0 Matin 5 5 30 6.0 10 9
Bengals 32 17 244 7.6 20 0 Opponents 32 7 280 8.8 26 0 MICKOFF RETURNS No Yds Avg Lg TD Jennings 32 684 214 961 1 Hilary 12 195 16.3 24 0 Jogan 4 60 20.0 24 0 Dixan 1 18 18.0 18 10 Brogks 1 -6 5.0 6 0 Riggs T 141 12.5 981 1
FIELD GOALS 1-19 20-29 30-39 40-49 50+ Breech 1/1 5/5 3/4 2/5 0/1 Johnson 0/0 0/0 0/0 0/0 1/2 Bengals 1/1 5/5 3/4 2/5 1/3 Opponents 1/1 4/5 7/7 5/10 0/1 FIELD GOAL ATTEMPTS BY GAME: Breech: 0/2701/6/13/2801/2801/300.2501
PreLD GOAL ATTEMPTS BY GAME: Breech; (42N) (-(1326) (346) (266) (30N, 250) (-) (-) (196, 326, 226) (-) (-) (41G) (51N) (46N) (456, 276) (40N, 206)

27(a) (40), 20(a) 001; (-) [-] (-] [-] (-] (-] [-] (-] (-) (-) (0)) (-) (50G) rents: (55N) (42N, 34G) (48N, 19G) (27G) (3) (43N) (45N) (34G, 39G, 29G) (-) (37G, 3G, 47G, 39G) (44G) (-) (26G, 41N) (43G, 43G, 29N)

S: Skow 9.5, Buck 6.0, Grant 5.0, Bussey riker 3.0, Krumrie 3.0, White 3.0, Williams IcClendon 2.0, Fulcher 1.5, Horton 1.0, 19.05 Bengals Total: 42.0, Opponents 30.0

PASSING Esiason Schonen Bengals	All 388 4 392	Cmp 223 2 225	Yds 3572 20 3592	Cmp 575 500 57.4	Yds/ Att 9.21 5.00 9.16	TD 28	TD 72 00 7.1	INT 14 0 14	Int % 36 00 3.6	Lg 861 17 861	Sack/ Lost 30/245 0/0 30/245	Rat 64.5 97.0	
Opponents			3508	54.0	6.59	19	3.6	22	4.2	651	42/374	69.6	

1989 Date W Sept. 10	FINA	re O		nt	-0) Att. 4,730	OF
Sept. 17 Sept. 25 Oct. 1 Oct. 8 Oct. 15 Oct. 22 Oct. 22 Oct. 22 Oct. 22 Oct. 22 Oct. 22 Nav. 5 Nav. 13 Nov. 13 Nov. 13 Dec. 3 Dec. 10 Dec. 17 Dec. 7 Nov. 26	N 41- N 21- N 26- 13- 12- 12- 12- 12- 12- 12- 12- 12	10 P 14 C 15 at 15 at 15 at 15 at 16 at 16 at 16 at 17 at 16 at 16 at 17 at 18 at 10 a	Itsburgt leveland Kansas Pillsbu liami dianapo impa Ba LA Ra Housto etroit Buffalo Clevela	City 6555 gh 5555 day ders 5687 n 5875 4	3,880 5,996 1,165 2,785 8,184 7,642 7,225 1,080 0,0594 5,720 0,074 6,236 4,744 7,510	LT LG RG RT TE WF 08 HB FB REC Brow
TEAM STA	TISTIC	S B	engals		ients	Hoir
10TAL FIRS Rushing Penating Penating 3rd Down 4th Down 4th Down 4th Down 4th Down POSES20 ToTAL NET Avg, Per f ToTAL NET Avg, Per f ToTAL NET Avg, Per f ToTAL Rush Net YARDS Avg, Per f Sacked/Ya, Per Gross Yar Att /Comp Completion Had Intere PUNTS/AVG	Made/A Pet Made/A Pet Made/A Pet NN AVG. YARDS iame RUSHIM RUSHIM RUSHIM RUSHIM RUSHIM RUSHIM RUSHIM RUSHIM RUSHIM RUSHIM PASSIN iame tes seted RAGE VG AVG. YARDS AUG.	NS NI 1 1 NG G S S	348 136 183 299 00/220 00/220 45.5 12/24 45.5 12/24 45.5 20 1083 155.2 2483 155.2 2483 155.2 2483 155.2 2483 3618 2561 13 3618 29.9 9 85/637 29.9 9 52 29.5 2 29.9 20.5 1 3618 3 3619 3 3618 3 3619 3 3618 3 3619 3 3618 3 3 3619 3 3 3619 3 3 3618 3 3 3 3 3 3 3 3 3 3 3 3 3 3 3 3 3 3 3	8. 3: 361 75 121/	280 114 151 152 2/209 392 6/19 316 39/09 5297 331.1 997 5.3 2162 135.1 482 3135 135.9 3/248 3332 2/256 53.1	Huh Man Smill Jenr Ball Ball Rog Gau Holi In Pack Ben Opp UNTE Ben Opp Pun Johen Ben Opp Opp Opp
Score by P Bengals Opponents	61	147	3 98	4 OT	Tot 404 285	PUN Mart Smit
SCORING Breek Brooks Holman MoGee Brown Taylor Gallery Ball Jennings Matlin Woods Bussey Hillary Smith Thomas Mhile Johnson Bengals Opponents	TD-Ru- 0700030320220000000 52217 32	Pa-Rt 0 0 0 0 0 0 0 0 0 0 0 0 0 0 0 0 0 0 0	PAT 37/38 13/13	FG S 12/14 0 2/6 0 2/6 0 0 0 0/0 0 14/20 0 20/27 1	TP 554 554 330 154 135 154 135 154 135 154 135 154 135 154 135 154 135 154 135 154 135 154 154 155 154 155 155 155 155 155 15	Hilla Care Ben Opp KiCk Jeon Hilla Care Hilla Care Ben Care Hilla Care Ben Opp FiEL Broe Gale Ben Opp
RUSHING Brooks Ball Jennings Esiason Taylor Woods McGee Wilhelm Hollikeld Hillary Johnson Bengals Opponents	No 221 98 63 47 30 29 2 6 11 11 529 482	Yds 1239 391 293 278 111 94 36 30 20 -2 -7 2483 2162	3.5 5.9 3.7	24 16 12 25 14 1 27 651	TD 73203200000 00000 179	FIEL Bree (30G (-) (2 47G)) (-) ((46N (32G 48G) SAC Krum 2 0, V Zand gals
PASSING Esiason Wilhelm Schonert Bengals Opponents	455 56 513	258 30 288 256	Yds 3525 425 0 3950 3383	Cmp 567 535 00 56.1 53.1	Yds/ All 7.75 0.00 7.70 7.02	TD 28 4 0 32 22

OFFENSE WR Tim N LT Antho LG Bruce C Bruce RG Max N RT Brian Joe W TE Rodne WR Eddie OB Boome HB James FB Eric B Stanlo	IcGee LE ny Munoz NT Reimers RE Kozerski LO Aontoya LIL Blados RIL alter RO Brown RC Er Esiason SS Brown RC FS all, nt Jennings	FENSE Jim Skow Tim Krumrli Jason Buck B. Leen While B. Carl Zander B. Joe Kolfy E. Reggie Williams 3. Lewis Billupx B. Eric Thomas David Fulcher Rickey Dixon
RECEIVING McGee Brown Hoimai Brows Hiltary Martor Antro Smith Jannings Bail Props Bail Bail Bail Bail Bail Bail Bail Bail	65 1211 52 814 50 736 37 306 17 162 15 160 12 93 10 140 10 149 6 44 5 29 2 16 2 29 2 18 288 3950	15.7 46. 6 14.7 731 9 2 955 17 731 9 2 955 17 7 11 9 2 10.7 21 7 2 10.7 21 7 2 10.7 21 7 2 11.0 430 0 11.0 181 0 14.5 18 0 90 14 0 14.5 18 0 90 14 0 14.5 18 0 90 14 0 9
INTERCEPTI Fulcher Inomas Dixon Billups Kolly White Carry Bussey Bengals Opponents	8 87 4 18 3 47 1 25 1 22 1 20 21 204	10.9 22 0 4.5 181 1 15.7 28 0 10.0 0 0 25.0 25 0 22.0 22 0 5.0 5 0 9 9.7 28 9 7 28
PUNTING Johnson Breach Bengals	No Yds Avg 61 2446 40.1 2 58 29.0 65 2504 38 5	Net TB in20 Lg B 30.2 11 14 62 2 19.0 1 1 13 0
PUNT RETUR Martin Smith Hillary Carey Bengals Opponents	RNS Ret FC 15 4 12 2 5 4 3 2 36 12 33 5	Yds Avg Lg TD 107 7.1 17 0 54 4.5 15 0 19 32 10 0 29 9.7 13 0 209 5.8 17 0 323 9.8 45 0
CICKOFF REI leonings fillary Carry Smith Isti aytor folitield	TURNS No Yd 26 52 14 22 6 10 5 <u>6</u> 1 1 1	s Avg Lg TD 5 20.2 33 0 3 15.9 29 0 4 17.3 23 0 5 13.0 19 0 9 19.0 19 0 5 5.0 5 0 0 0.0 0 0
ackson Bengals Opponents	54 94 55 120	fair catch 1 17.4 33 D 3 21.9 66 D
	S 1-19 20-29 0/0 9/9 0/0 1/1	30-39 40-49 50+
	A ADDRESS AND A	

SAUKS: Buck 5. 0. SX6W 4.5, Williams 3.5, Krumme 3.0, Bossey 2.5, Tuatagaloa 2.5, Thomas 2.0, White 2.0, Mammenstein 1.5, McClendon 1.5, Zander 1.5, Kelly 1.0, Wilcots 1.0, Grant 0.5, Bengals Total; 33,0, Opponents Total; 41.0

gais rotal: 33.0. Opponents Total: 41.0 Yds/ TD Int Sack/ Att TD %Lg Los Rat 7.75 28 6.2 11 2.4 741 36/288 92.1 7.59 4 7.1 2 36 461 31.1 87.3 0.00 0 0.00 0 0.2 27.7 87.3 7.00 22 4.6 21 4.4 841 33/248 72.6 7.6 7.02 22 4.6 21 4.4 841 33/248 72.6

Sept 9 W Sept 16 W Sept 23 W Oct 1 L Oct 7 W Oct 14 L Oct 7 W Oct 22 W Oct 28 L Nov 4 L Nov 4 L Nov 18 W Nov 25 L Doc 9 L Doc 9 L Doc 16 U	NAL Score 25-20 21-16 41-7 16-31 34-13 17-48 34-13 17-38 7-21 27-32 16-12 17-20 16-12 17-20 16-12 17-20 21-14 17-20 21-14 17-20 21-14 17-20 21-14 17-20 16-12 16-12 17-20 16-12 16-12 17-20 16-12 16-12 17-20 16-12 16-12 17-20 16-12 16-12 17-20 16-12 16-12 17-20 16-12 16-12 17-20 16-12 16-12 17-20 16-12 16-12 17-20 16-12 16-12 17-20 16-12 16-12 17-20 16-12 16-12 16-12 17-20 16-12 16-12 16-12 16-12 17-20 16-12 16-12 17-20 16-12	e Opp of at S Nev at S at C at L at L at L at L at C at A Nev at L at C at C at S at C at S at C at S at C at S at S at S at S at S at S at S at S	ATS (Sonent Jets an Diego england eartle A. Rams fousion Claveland Vorleans sburgh istoprofil Francisc A. Raude istop	A 56,4 48,0 56,4 62,5 53,5 53,2 60,0 60,0 60,0 58,2 50,0 58,2 50,0	tt. 167 198 170 135 101 167 167 167 167 1667 1667 1667 1667 1667 1667 1667 1664 151 1667 1664 151 1667 1664 151 1667 1664 151 1667 1664 151 1667 1664 1670 1667 1664 1670 1667 1664 1670 1644 164	LI LG C RG RT TE WR QB HB FB FB Brown McGee	Tim McC Anthony Bruce R Bruce K Ken Mor Joe Wal Rodney F Eddle B Boomer J James E Harold C Ickey Wi VING
*Overtime TEAM STATI TOTAL FIRST Rushing Passing Penalty 3rd Down P 4th Down P POSSESSION TOTAL NET Y Avg. Per Ga total Playa Avg. Per Ga total Playa Avg. Per Ga total Playa Avg. Per Ga total Rushe NET YARDS F Avg. Per Ga Sacked/Yam Gross Yards Att./Completion Had Interces PUNTINS/AVEF PUNTINS PENALTIES/Y PUMALTIES/PE EBengals Opponents SCORING T Breech Brooks Brown	STICS DOWN Adde/Al Adde/Al Adde/Al Adde/Al AAGE AAGE S AVG. AGE S AVG. S COSHIN Fet AGE S AVG. S COSHIN Fet Cost Cost Cost Cost Cost Cost Cost Cos	Bei K. 7 G G G 42 6 6 51 8 51 8 51 8 9 0 0 0 0 0 0 0 0 0 0 0 0 0	rgais C 277 107 1107 199 97196 403 12/19 63.2 2921 5083 316.4 943 574 2120 1325 2120 1325 2120 213 2120 213 2120 213 2120 213 2120 213 2120 213 2120 213 2120 213 2120 213 2120 213 2120 213 2120 213 2120 213 2120 2120	93// 4 2 2 300 510 510 510 510 510 510 510 510 510 5	nts 3088 1180 1213,7 1273,7 1275,7 100,0 10,	Bussey Fulched Billups White Francist Zander Price Benga Oppor PUNT Price Benga Oppor PUNT Price Smith Benga Oppor KICKOI Jenuit Price Smith Ball Price Smith Senst	ls ceptiol states is 6 ents 6 is 6 ents 6 RETURI is referents FFRETU
Holman Taylor Ball Green Kattus Francis Barber Bussey Jennings McGee Price Fulcher Johnson	5 0 2 1 1 0 0 0 1 1 0 0 0 0 444 16 5 1 1 1 0 0 0 0 444 16 5 1 1 1 0 0 0 0 444 16 5 1 1 1 1 0 0 0 0 444 16 5 1 1 1 1 1 0 0 0 0 444 16 5 1 1 1 1 1 0 0 0 0 444 16 5 1 1 1 1 1 0 0 0 0 0 444 16 5 1 1 1 1 1 1 0 0 0 0 0 0 0 0 0 0 0 0 0	5 0 0 0 0 1 0 1 0 1 0 0 0 0 0 1 0 0 0 0	41/44 1 40/41 2 5.1 433 42 42 32 33 8 8 110 1.30 1.30 1.30 1.30 1.30 1.30 1.30	1 1 1 1 1 1 1 1 1 1	30822228666662000 3832 TD 51620110000 5 Y 4115160000	Barber Katurs Higgs Bengi Oppoi FIELD Breect Joins: Bengi Oppoi FIELO Breect Joins: (-1 (-1) Joins: (-1 (-1)) Joins: (-1 (-1)) Join	ents GOALS is is GOAL COAL COAL COAL COAL COAL COAL COAL C

	US	UAL	STA	RTI	ERS		
OFFE WR	INSE Tim Mic Anthon Bruce I Bruce I Bruce I Ken Mic Joe Wa Rodney Eddle I Boome James Harold Ickey V	Gee y Mun	DE LE 02 NT 8 RF	SID	SE kip Me Im Kn Iavid I	inelOc umrie Grant	pon
C	Bruce	Cozers	d ic	di	ason	Bock	
RT	Joe Wa	over	L	BC	eon w art Za	inder	
TE	Rodney	Holma	n Ri	LBK	evin)	Valke	ie l
80	Boome	Eslast	n LC	BL	iwis l	Billup	S
HB	James Harold Tckey V	Brooks Green Voods	FS FS		arl Ca lavid I olomo	artër Fulch an Wil	er cots
RECE	IVING	Mo	Vile	- A	V/II	Lg	TD
AcGe	θ.	43	706 737 596 269 162 196	1	71	52	1
łojma Brock	n	40	596	1	13	53 35	5
Nood	£	20	162		81	22	0
arbe arcen	r	14	196	1	10	28	1
Caltur		11	145	1	3.2	22 31 21 11 13	2
liggs Smith		7	-45		5.4	11	- 8
lenna	ada e	43	- 23		5.8	13 16	0
amis lavior		3	22		13	20	1
laylor Ball Beng	als nents	237	22 46 3152	13	3.0	481	25
NTER	CEPTIC	JUU NS N	0 Y	ds 12	Avn	75 Lg	24 TD
Bussa Fuich	sy er		4	37	3.1	1.0	0
Billup	S		3	39	50 13.0 21.0 17.0 12.0 0.0	29	0
White	10		1	17	17.0	171	Ť.
Zande	H.		ł	12	12.0	12	0
Beng	als	1	5 1	46 33	9.7 10.1	29 301	ł
PUN	ting th als	No Y	ds Av	g N	let TB	1n20	Lg B
Johns Breec	5011 ft	64 27	05 42	3 34	.3 B	12	70 0 34 0
Beng	als	65 27	39 42	1 34	.0 9	12	70 0
PUNT	nents RETUR	63 26 NS F	34 41. let F	8 36 C Yd	5 Av	a L	o TD
Smith	als		29 1 30 1 36 1	4 25	5 8.	5 66	11
KICK Jenni Ball	onents DFF RET ngs s jais pais onents	URNS	No 29 16	Yds 584 366	Avg 201 229	Lasta	
Pricit			10	191	19.1	33	3 0
Smith	5		2	35	17.5	20	7 0
Taylo	1		1	16	16.0	18	5 0
Kattu	5		÷Υ.	10	10.0	ti	i D
Beng Beng Oppo	als onents		62 1 43	266 945	20.4 22.0	43	B 0
FIEL	D GOAL	S 1-1	9 20-2	29 30	0-39 4 5/6	10-49 6/9	50+ 0/0
John	son gals onents	0/	0 0	10	0/0	0/0	0/1
Opp	son jals onents	1/	1 11/	11	7/7	2/7	1/3
CIEF	D GOAI ch: [43 255. 4 [43N]	ATT	CMOT	V0 2	CAN	E -	
1-11-	9						
0pp (40G (48N	son: (-) (-) (-) onents:) (22G,) (31G)	(-) (33G, 23G) ((51N,	26G) 21G, 22G,	(19G 11N 26G1	. 44N 30G) (32G,) (1-) (27G) 36G	(51G) 52N) 29G
48G)	(23G, 2	3G) (3	9G) (2	96, 3	6G, 4	2N) (4	48N)
SAC	KS: Fran	icis 8), Tuata	agalor	4.5. Mor	Busse	ey 2.0.
Fulct 0.5	KS: Fram merstein ter 1.0. C Bengals	Grant 1.	0. Wal	ker 1 (0. Op	D. Whi ppone	te i O	Buck
34.0							
-	TD		Int			ick/	P-1
24		INT 22	5.5	10 53		. ost 198	Rat 27 0
0	0.0	10	00	19		1/2 2/9	80.4
0	0.0	0	50.0	0		0/0	39.6
25	100.0		0.0 5.4	53	34/	0/0	122.9 76.5
	4.4		2.8	75	25/3		79.9
20							

Hollas Ball Withelm Brown Johnson Bengals Opponents		1811 1662	-2.0 4.8 3.7	751 43	11 20
RUSHING Green Brooks Taylot Woods Dingle Esiason	No 158 152 33 21 24 12 10	Yds 731 571 153 91 56 21 98	Avg.68.67385100	Lg 751 25 341 21 26 27 9 8 2	TD 22240001000
Woods Brown Green Holman Taylor Ball Barber Dingle Fulcher James Price Rembert	04440N001000000000		7/27 23	1/2 000000000000000000000000000000000000	964442222666666666
TEAM STA TOTAL FIRS Rushing Penalty 3rd Down 4th Down Possession TOTAL NET Avg. Per G Total Play Avg. Per G Total Play Ber States Avg. Per G Total Play Avg. Per G Total Play Av	Made/Al Pct. Made/Al Pct. Made/Al Pct. Pac. Pac. Pac. Pac. Pac. Pac. Pac. Pac	t. 78 t 2 3 3 5 1 1 3 3 5 5 107 107 30	286 962 282 282 282 282 282 282 282 282 282 2	86 3 3 1 2 2 1 505 57/ 94 2	308 100 1191 17 /194 44.3 560.0 56552 553.3 980 558 1662 558.3 1662 588 1662 58980 454 454 454 454 454 454 454 454 454 45
Sept. 22 Oct. 6 Oct. 13 Oct. 21 Oct. 27 Nov. 3 Nov. 10 Nov. 10 Nov. 17 Nov. 24 Dec. 1 Dec. 1 Dec. 15 Dec. 22 Vertime	L 16-3 L 16-3 V 23-2 L 27-3 L 10-1 L 14-3 V 27-2 L 13-3 L 10-1 W 29-	5 at Da 5 at Bi 5 at Bi 5 at Hi 1 Clev 3 Pitts 7 at Pi 8 L.A 7 at M 7 at Pi 7 New	tte Italas Italo burgh Italdelp Raiders Grants Rami Itsburg Englan	1 571 576 66 80 555 555 555 555 555 555 555 555 555	1,010 3,275 3,131 3,634 5,077 5,503 3,189 2,044 5,063 5,189 2,044 5,063 5,189 5,063 5,189 5,063 5,189 5,063 5,189 5,064 5,063 5,064

	USUAL	STAR	TERS	;	
LT Ant LG Bru C Bru RG Pau Ken RT Joe RT Roc WR Edd QB Boo RB Jan RB Har	McGee hony Munoz ce Reimers ce Kozerski i Jelton, Moyer Water ney Holman ie Brown mar Esiason ies Brooks old Green	LE	Tim K David B James Leo B Carl Z B Alfred Wayne Lewis David Rickey	s Franci	71S X
RECEIVINI Brown	G No 59	Yds 827	Avg	Lg	TD
McGee Brooks Hoiman Barber Taylor Green Kattus Rembert James Woods Dingle Riggs Garrett Ball Bengals Opponents	51 40 31 221 12 97 65 4 3 3 290 3	802 348 445 255 122 136 136 103 36 23 14 32 17 413 19	140 1577 141 1585 11347 141 1853 11347 1585 11347 1557 1136 1578 1136	5521 40 39 421 16 18 24 231 22 16 12 7 13 9 53 741	14201000110100014
INTERCEPT		Yds 61	Avg	Lg	TD
Thomas Dixom Bussey Barker Mitz Fain Francis Grant Pribe Bengals	3 2 2 1 T T T T T T T T T T T T T T T T T	0 62 18 29 8 1 0 0 0 0 0 0 0 0 0 0 0 0 0 0 0 0 0 0	0.0 310 90 290 80 10 00 00 9.9	0 47 18 29 8 1 0 0 47	000000000
Opponents		331	15.0	521	3
PUNTING Johnson Breach Bengals Opponents	No Yds 54 2795 1 33 65 2828 57 2394	33.0 43.5	Net TB 34.7 6 13.0 1 34.3 7 36.4 2	In20 Lg 15 62 0 3 15 62 14 59	0
PUNT RETU Price Barber Garrett James Bengals	RNS Ret 14 13 1 1 29	FC Y	ds Av	g Lg 5 781 4 15 0 7 0 0	TD 00012
Opponents KICKOFF RE	TURNS No	Yds		Lg	TO
Ball Garrett Brooks Dingle James Price Green King Riggs Holman Barber	13 13 11 7 8 5 4 3 2	176 143 91 66	20.2 16.5 17.3 25.1 17.9 18.2	24 35 36 22 20 7 15 57	000000000000000000000000000000000000000
Thomas Bengals	69	1225	-10	-1 63	0
Opponents	38	741	19.5	34	Ō
FIELD GOAI Breech Johnson Bengals	0/0 0/0 0/0	9/10 0/0 9/10	8/10 0/0 8/10	5/6 0/0 5/6	1/3 1/3 2/6
Opponents	2/2	4/4	9/13 1	6/11	1/1
(-) (33N) (21 (32G, 42G) ((38G) (-) (3 48N, 26N) (-	G. 36G) (460 50N, 20G) (2 5G. 35G) (39	36,38 N. 270	G 38G)(50G)(24G, 20 29G, 47	5G) 7G) 9G

-mp	Att	TD	%	INT	%	Lg	Lost	Ral	
56.4	6.98	13	3.1	16	3.9	53	25/190	72.5	
58.2	5.64	1	18	4	73	231	7/57	49.8	
57.1	5.17	.0	0.0	2	4.8	29	1/8	51.4	
100.0	3.00	0	0.0	0	0.0	3	0/0	79.2	
56.8 60.0	6.68	14 26	2.7	22	4.3	53	33/255 21/129	68.4 89.2	
00.0	0.10	20	0.1		0.4	1.41	E 11 123	02.6	

BENGALS HISTORY

1992 FINAL STATS (5-11-0)	USUAL STARTERS
Date W/L Score Opponent Att. Sept. 13 W 21-3 at Seattle 57,350 Sept. 13 W 24-21* LA Raiders Sept. 20 L 23-24 IA Raiders Sept. 20 L 23-24 IA Raiders Sept. 20 L 23-24 IA Ren Bay 57,272 Sept. 20 L 23-24 IA Green Bay 57,272 Sept. 21 L 7-42 Minnesola 63,847 Oct. 19 L 24-38 Houston 54,254 Oct. 19 L 0-20 at Pittsburgh 55,411 Oct. 25 L 0-26 at Pittsburgh 54,765 Nov. 1 L 0-26 at Chicago 56,1706 Nov. 22 L 13-19 Detroit 48,574 Nov. 29 L 9-24 Pittsburgh 54,263 Dec. 6 L 21-37 Clevavalnd <td>OFFENSE DEFENSE WR Tim MaGee LE Lama Roger's LT Anthony Munoz, NT Tim Krumite Kevin Sargent RE Altonza Mitz- LG Bruce Kozerski LOLB James Franciss C Mike Athur LILB Ricardo McDonald RG Jon Melander RLB Gary Reasons T Joe Waiter ROLB Daniel Stubbs TE Rodhay Holman LCB. Rod Jones WR Carl Pickens RCB Eric Thomas OB Boome Esiason SS David Fulcher HB Harold Green FS Darryl Williams FB Eric Ball</td>	OFFENSE DEFENSE WR Tim MaGee LE Lama Roger's LT Anthony Munoz, NT Tim Krumite Kevin Sargent RE Altonza Mitz- LG Bruce Kozerski LOLB James Franciss C Mike Athur LILB Ricardo McDonald RG Jon Melander RLB Gary Reasons T Joe Waiter ROLB Daniel Stubbs TE Rodhay Holman LCB. Rod Jones WR Carl Pickens RCB Eric Thomas OB Boome Esiason SS David Fulcher HB Harold Green FS Darryl Williams FB Eric Ball
Der. 13 L 10-27 al San Diugo 50,579 Der. 20 W 20-10 New England 45,355 Der. 27 L 17-21 Indianapolis 47,837	RECEIVING No Yds Avg Lg TD Green 41 214 5.2 19 0 McGee 35 408 11.7 36 3 Pickens 265 326 12.5 38 1
TEAM STATISTICS Bengals Opponents TOTAL FIRST DOWNS 248 319 Rushing 112 126 Passing 114 168 Panathy 22 25 3rd Down-Made/Att 56/205 99/216	Horman 26 266 10.2 261 2 Rembert 19 219 11.5 27 0 Thompson 19 14 10.2 32 2 Query 16 205 16.6 831 3 Brennan 16 16.6 10.4 21 1 Riggs 11 70 6.4 17 0 Fanter 7 41 50 15 1 Ball 6 65 11.0 35t 2 Stegall 3 35 11.7 13 1 Dpponents 288 3620 12.6 47 24 INTERCEPTIONS No Yds Avg Lg TD 0 0 0 Francis 3 108 36.0 661 1 1 0 0 0 Mitt 1 3.0.0 3 0 0 0 0
Score by Periods 1 2 3 4 0.01 Tot Bengals 48 84 55 81 6 274 Opponents 61 96 91 94 0 364 SCORING TD-Ru-Pa-R1 PAT FG S TP Breach 0 0 0 31/31 19/27 0 86 Ball 4 2 0 - - D 48 Ball 4 2 0 - - D 86 McGee 0 3 3 0 - D 18 Bate 1 2 0 - - D 12 Holman 0 2 0 - - D 12 Florence 2 0 - - D 12 Holman 0 0 1 - 0 12 Flobans 2 0	KICKOFF RETURNS No Yds Avg Lg TD Stegall 25 430 17.2 39 0 Ball 20 411 20.6 48 0 Milas 8 128 16.0 27.0 0 Fennat 2 38 19.0 19 0 Price 2 0.0 1.3 0 0 Dussey 1 18 18.0 18 0 0 Outery 1 13 13.0 13 0 0 0 Brengals 59 1058 17.9 48 0 0 0 Brengals 0/0 8/8 7/7 4/11 0/1 2 0/0 50+ Brengals 0/0 8/8 7/7 4/11 0/2 0/0 0/0 0/0 1/1 1/2 0/0 0/0 0/0 0/0 0/0 0/0 0/0 0/0 0/0 </td
Hollas 20 109 5.5 24 0 Esisson 21 65 3.1 15 0 Bail 16 55 3.4 17 2 Kingler 11 53 4.8 12 0 Miles 6 2.2 2.8 9 0 Query 1 1.0 1 0 Bengals 454 1976 4.4 53 11 Opponents 490 2007 4.1 36t 15	Opponents: (40C) (52%, 27E, 59%) (32%, 37G, 47%) (-) (39G) (27G, 45%, 27G) (27G, 47%) (39G) (47%, 52%) (27K, 42G, 36%) (35G, 27G, 20G, 29G) (49%) (34G, 30G, 27G) (27G, 48G) (27G) (-) SACKS: A Williams 10.0, Studus 9.0, Francis 6.0, Krumite 4.0, Rogars 4.0, Mitt 3.0, Ridgle 3.0, D Williams 2.0, Fulcher 1.0, Gordon 1.0, Nix 1.0, Vinson 1.0, Bengals Total: 45.0, Opponents Total: 45.0
PASSING Att Cmp Yds/ Exisson 278 144 1407 51.8 5.06 Klinglein 98 47 53.0 48.0 54.1 Hollas 58 35.5 60.3 5.78 Breech 1 1 10.00 12.00 Bengals 435 227 2284 52.2 5.25 Opponents 489 288 3620 58.9 7.40	TD Int Sack/ TD<%

TD 0 00 Ŭ 0 õ 010

1993 FINAL S Date W/L Score		
Sept. 5 L 14-27 Sept. 12 L 6-9 Sept. 128 L 6-9 Sept. 126 L 10-19 Oct. 10 L 15-17 Oct. 17 L 17-28 Oct. 24 L 12-27 Nov. 7 L 16-24 Nov. 7 L 12-17 Nov. 25 W 16-10 Dec. 12 L 2-7	at New Eng	nd 75,508 lis 50,299 gh 53,682 46,880 City 75,394 55,647 55,039 51,202 51,202 51,202 42,347 a 64,264 rs 43,272 niseco 60,039
TEAM STATISTICS TOTAL FIRST DOWNS Rusthing Passing Penalty 3rd Down: Madu/Att 3rd Down: Pct. 4th Down Pct. POSSESSION AVG. TOTAL NET YAROS TOTAL NET YAROS TOTAL NET YAROS TOTAL NET YAROS NET YAROS RUSHING Avg. Per Game Total Rushes NET YAROS RUSHING Avg. Per Game Sacket/Yards Lost Gross Yards Att./Completions. Completions.	Bengals 239 89 133 17 90/232 34.5 20/25 253.3 986 411 1511 04.4 423 2541 158.8 53/289 2830	0pponents 306 134 159 13 85/212 401 7/11 636 1000 5.01 1000 5.01 2220 138.8 174.9 174.9 174.9 174.9 221.154 2952 457.7251 54.9 12 74/35.2 74/35.2 74/35.57
	9 63 9	4 OT Tot 54 187 55 319
Thompson 1 0 1 D. Williams 1 0 D A. Williams 0 0 0 Bengals 16 3 11 Opponents 37 15 20	D 13/16 1 0 - 0 - 0 1 - 0 - 0 1 - 0 2 13/16 2 37/37	24/31 0. 85 0. 36 0. 24 0. 6 0. 6 0. 6 0. 6 0. 6 0. 6 0. 6 0. 6
Green 215 50 Ferman 121 40 Ktingrei 41 22 Miles 22 2 Schroeder 10 8	12 40 12 59 13 59 14 40 13 55 13 55 13 55 14 3.6	Lg TD 25 0 26 1 29 D 15 1 20 L 18 1 8 0 29 3 381 15
PASSING Att Cmp Klingler 343 190 Schrovdet 159 78 Vulnetci 6 4	Yds 1935 832 63	Cmp Yds/ % All 55.4 5.64 49.1 5.23 86.7 10.50

Ver Hald WR Jeff Query LE John Copeland LD Tom Scott. NT Tim Krumile C Bruch Kozerski. LOLB James Francis RG Tom Ravam LLLB Eric Shaw, RT Joe Walter Steve Toxial WR Carl Pickens ROLB After Williams B David Kinglei HB Harold Green RCB Mike Brim HB Durrick Fenner SS Labob Gunn FS Darryl Williams	
Dampy 56 654 11 7 51 Fenner 48 427 8.9 40 McGee 44 525 11.9 37 Pickent 43 505 13.1 36 Green 22 115 5.2 16 Phompson 17 87 51 10 Renthert 8 101 12.6 21 Kotamik 8 72 9.0 14 Milen 6 89 14.8 27 Kotamikon 8 7.2 12 8 Carroll 6 81 13.5 28 Frissch n 4.3 7.2 12 Ball 4 39 9.8 24 Triomason 2 8 4.0 5 Bengalini 1 6 0 16 Bengalis 2 251 251 11.8 51	0-0000000000000000000000000000000000000
INTERCEPTIONS Vois Avg Lg T. Brun 3 74 24.7 30. D Williams 2 126 63.0 97. Winto 2 129 9.5 14 Frainca. 2 12 b.0 12. Grant 1 7 17.0 17 Runos 1 0 0.0 0 Tavar 1 0 0.0 0 Tavar 1 0 0.0 0 Bengais 12 272 22.7 71	00000020
PUNTING No Yds Avg Net TB in20 Lg Johnson 90 3954 43.9 36.6 12 24 60 Bengals 90 3954 43.9 36.6 12 24 60 Opponents 74 3123 42.2 36.2 6 20 72	
PUNT RETURNS Ret FC Yds Avg Lg Tl Robinson 43 6 305 7.1 35 Orckens 4 2 16 4.0 9 Simmony 1 0 0.0 0 3 Bengals 48 8 321 6.7 36 Opponents 47 13 416 8.9 39	0
KICKOFF RETURNS No Yds Avg Lg TI Nobinson 30 667 16.30 42 Sall 23 6017 16.30 42 Sall 23 6017 16.30 42 Sequencies 4 76 19.65 24 Wiles 4 56 16.3 24 Shave 1 1ar catch 45	000000000000000000000000000000000000000
Deponents 36 831 21.9 66 FIELD GOALS 1-19 20-29 30-39 40-49 50 "Iltrep 1/0 8/8 6/10 8/10 2/ Bengals 0/0 8/8 6/10 8/10 2/	

(466) (280) (456, 33N, 346, 446) (486, 39G) (-(43G, 44N, 26G, 52N, 25G) (- (22G, 31G) **Opponents:** (28G, 34G) (53G, 31G, 39N, 42B) (39G) (42G) (41N, 44N, 31N, 48N, 34G) (-) (22N) (29G) (42G) (41N, 44N, 34N, 48N, 34G) (-) (22N) (20N, 32G) (49G) (53N, 43G, 49G)

SACKS: Studies 5.0, A Williams 4.0, Copeland 3.0, Krunnes 3.0, Francis 2.0, D. Williams 2.0, Fran-1.0, Hinkle 1.0, McDonald 1.0, Bengals Total: 22.0, Opponents Total: 53.0

PASSING Klingler Schreedet Wilheldi	Att 343 159	Cmp 190 78	Yds 1935 832 63	Cmp 55.4 49.1 86.7	Yds/ All 5.64 5.23	TD 6 600	70 % 1.7 31	INT	Int % 2.6 1.3	Lg 51 37	Sack/ Lost -40/202 13/87	Rai 66.6 70.0
L Johnson Pickens	1	0	0	0.0	0.00	0	0.0	0 U	0.0	0	6/0 0/0	39.6 39.6
Bengals Opponents	510 457	272 251	2830 2952	53.3 54.9	5.55 6.46	11 20	2.2	11 12	2.2 2.6	51 71t	53/289 22/154	67.9 78.4

BENGALS HISTORY

1994 FINAL	STATS (3	-13-0)	
Date W/L Score Sept. 4 L 20-26 Sept. 11 L 10-27 Sept. 18 L 28-31 Sept. 25 L 13-20 Out. 2 F 272	Chryeland Cleveland at San Diege New Englan at Potsfor Marm at Pittsburgt at Cleveland baltas Cleveland baltas at Scattle Houston at Derver ettapurgh at Artona	Att. 52 778 53,217 d 46,640 44,253 56,056 55,353 57,096 46,630 54,908 55,566 69,714 53,401 (5,6530 56,530 56,530 56,530 56,530	OFFEN WR L L C R G R G R G R G R G R G R G H T E C R G N R G R G N R G R G N R S N R S N R S N R S N R S N R S N R S N R S N R S N R S N R S N R S N S N
Team statistics Total FIRST DOWN Rushing Passing Penalty 3rd Down: Made/Al 3rd Down Pel. POSSESSION AVG. TOTAL NET YARDS AVG. Per Game Total Plays AVG. Per Game Total Plays AVG. Per Game Total Rushes NET VARDS PASSIN AVG. Per Game Sacked/Yards Lost Gross Yards Att/Completion Pel. Had Intercepted PUNTS/AVERAGE PENALTIES/YARDS FUMBLES/BALL LOS RUSHING AVG. PENALTIES/YARDS FUMBLES/BALL LOS Rushing Passing Returns	S 267 84 158 25 166/213 31.0 1 12/22 299.5 27.11 4792 299.5 990 4.8 97.3 4792 202.3 4702 3541 542/24 3541 542/24 3541 542/24 3542 19 80/43.3 80/35.3 90/618	322 1 1053 4.9 1906 119 1 517 3248 203.0	D. Willi Sawyer Tovar Bengal Oppon PUNTI L. John Bengal Oppone PUNT F Sawyer Pickens Roger J D. Willi Benga Oppon KilCKOF Ball
Score by Periods 1 Bengals S80 Opponents 850 SCORING TD-Ru- Pelitrey 0 0 Prickens 1 0 0 0 0 Prickens 1 0	66 53 99 Pa-Rt K-PAT 0 0 24/25 2 1 0 0 1 0 - 1 0 - 1 0 - 1 0 - 21 1 24/25 2 22 7 41/41 22 7 41/41 22 7 41/41 22 7 41/41 22 7 41/41 23 25 - 24 - 25 - 21 1 24/25 - 22 7 41/41 24 - 25 - 21 1 24/25 - 22 7 41/41 24 - 25 - 21 1 24/25 - 22 7 41/41 24 - 25 - 21 1 24/25 - 25 - 21 1 0 - 21	0 406 FG S TP 8/33 0 108 0 0 66 0 30 10 0 10 0 0 10 12 0 12 0 12 0 6 0 6 0 6 0 6 0 6 1 2 28333 1 276 11/35 0 406	Scott Hardy Broussi Green Hill Stegall Sawar To McI Shaw Benga Oppon FIELD Pellicy (476) (366,47) (436,47)
RUSHING No Fenner 141 Broussardi 94 Green 76 Blake 37 Scott 10 Contran 26 Kingler 17 Ball 2 Ti, McGee 1 Bengals 404 Opponents 517	Yds Avg 468 3.3 403 4.3 223 2.0 204 5.5 100 10.6 65 3.3 85 5.0 0 0.0 -18 -18.0 1556 3.9 1905 3.7	Lg TD 21 1 37t 2 22 1 16 t 15 0 15 0 15 0 37t 5 40 16	(436, 2 366, 22 Oppon 286, 32 276, 3 (356) 1 336) 15 SACKS 4,5, 10 Cepela 1,0, D Oppon
PASSING Att Blake 306 Klingler 231 Hollas 2 Broussard 1 L.Johnson 1 Scott 1	Cmp Yds 155 2154 131 1327 0 0 0 0 1 7 1 53	Cmp Yda/ % Att 51 0 7.04 56 7 5.74 0.0 0.00 0.0 0.00 100 0 7.00 100 0 53.00	10 14 0 0 1 0

USUAL STARTERS	
DEEENIGE DEEENIGE	
VPENGE VRF Carl Pickans LE John Copelanti LDT Keith Rucker G. Dave Cadigan RDT Dan Wilkinson Darrick Britz RE Alfred Williams B. G. Ken Moyer E. Banco Kerlaz B. Stoper LLB. James Francis	
G Dave Cadigan RDT Dan Wilkinson	
Construction for a second seco	
RG Ken Moyer LLB James Francis HT Bruce Kozerski MLB Steve Tovan FC Tony MoGee RLB Ricardo McDonald WR Dannay Scott LCB Mile Birm DB Jeff Blake RCB Rid Jones H Harold Green SS Louis Diver	
H Bruce Kozetski MLB Steve lovar To ov McCess BLB Bicardo McConsid	
WR Darnay Scott LCB Mike Brim	
28 Jeff Blake RCB Rud Jones	
KG Ken Moyer LLB James Francis TE Bruize Kozerski MLB Steve Tovar TE Tony McGee RLB Reardo McDoward WR Darnay Scott LCB Mile Brim DB Jeff Blake RCB Rid Jones Harold Green SS Louis Diver TB Derrick Fenner FS Darryl Williams	
IECEIVING No Yds Avg Lg TD Ickens 71 1127 15.9 701 11	
noti de 866 188 76 5	
o McGee 40 492 12.3 54 1	
o. McGe= 40 492 12.3 54 1 enner 36 276 7.7 29 1 roussard 34 218 6.4 25 0	
reen 27 267 9.9 34 1	
McGee 13 175 13,5 25 1 adowski 11 54 4,9 11 0	
adowski 11 54 4.9 11 0 Ibery 5 44 8.8 14 D	
othran 4 24 6.0 8 1	
lengals 289 3541 12.3 76 21	
Ipponents 294 3458 11.8 81 22	
NTERCEPTIONS No Yds Avg Lg TD	
10 VOI 3 36 12 11 14 11	
ine 2 72 36.0 49 0 Williams 2 45 225 39 0 awyer 2 0 0.0 0 0	
awyer 2 0 0.0 0 0	
ovar 1 14 14.0 14 0 lengals 10 167 16.7 49 0	
lengals 10 167 16.7 49 0 Ipponents 19 176 9.3 41 2	
UNTING No Yds Avo Net TB In20 Lo B	
Johnson 79 3461 43.8 35.1 9 19 64 1 lengals 80 3461 43.3 35.3 9 19 64 1	
Dengals 80 3461 43.3 35.3 9 19 64 1 Deponents 87 3528 40.6 34.4 8 30 60 1	
ALCONTRACT TRADE OF A DATE	
awver 26 16 307 11.8 821 1	
Hokens 9 2 62 69 16 0	
loger Jones 1 0 0 0 0 0 Williams 1 0 4 40 4 0	
Senuals 37 10 373 10,1 021 1	
Opponents 43 12 459 10.7 921 2	
ICKOFF RETURNS Yds Avg Lg TD tall 42 915 21.8 43 0 tath 15 34.2 22.8 34 0 tardy 8 185 23.1 42 0 tardy 8 185 23.1 42 0 troussard 7 115 16.4 24 0 treen 5 113 22.6 31 0 edgall 1 16 16.0 16 0 stegall 1 1 140 14 0	
NCKOFF RETURNS No Yds Avg Lg TD Mil 42 915 21.8 43 0 Rott 15 342 22.8 34 0	
lardy 8, 185 231 42 0	
tardy 8 185 231 42 0 Proussard 7 115 164 24 0	
iren 5 113 22.6 31 0 nii 4 97 24.3 40 0 Jaegali 1 16 160 16 0 jawyar 1 14 140 14 0 ovar 8 8.0 8 0 o McGee 1 4 4.0 4 0	
Stegali 1 16 16.0 16 0	6
Sawyel 1 14 14:0 14 0 ovar 1 8 8:0 8 0	
o McGee 1 4 4 0 4 0 Shaw 1 1 10 1 0	Į.
hma: 1 1 10 1 0	Ľ
Bengals 86 1810 21.0 43 0 Opponents 61 1408 23.1 941 2	
TELD GOALS 1-19 20-29 30-39 40-49 50+	
Pelliev 1/1 8/8 8/10 9/10 2/4	ĥ.
Veltey 1/1 8/8 8/10 9/10 2/4 dengals 1/1 8/8 8/10 9/10 2/4 Opponents 1/1 10/10 14/15 5/7 1/2	1
Opponents 1/1 10/10 14/15 5/7 1/2	
Petrop: (386, 496) (196) (-) (216, 496) (47N) 47G) (366, 496, 50N) (226, 336) (386, 446, 186, 476, 286, 266) (506, 406) (296, 466, 34N) 47G (326, 51N) (-) (380, 336) (-) (276, 43G (326, 51N) (-) (381, 336) (-) (276, 466, 34N)	2
47G) (36G, 49G, 50N) (22G, 33G) (36G, 44G,	1
36G. 47G. 28G. 26G) (50G. 40G) (29G. 46G. 34N)	
ACC THE FACT	
Dpponents: (19G, 22G) (37G, 20G) (43G, 24G,	į.
28G, 35G) (45G, 24G) (28G, 27G, 32G) (+) (45G)	5
000, 220, 340) pponents: (195, 22G) (37G, 20G) (43G, 24G, 28G, 35G) (45G, 24G) (28G, 27G, 32G) (~) (45G; 27G, 35G) (38K), 37G, 43G, 33G) (23G) (34G) 35G) (34G, 33G, 45N, 37G, 44N) (41G) (52G, 33G) (51N) (36G, 23G, 35G)	l
33G) (51N) (36G, 23G, 35G)	
SACKS: A. Wilkiams 95, Wilkinson 55, Francis 55, Tovar 3:0, Rocker 2:0, Roger Jones 1:5, Eppland 1:0, Kromite 1:0, McDanald 1:0, Oliver 1:0, D. Williams 1:0, Bengals Total: 31.0,	ĉ
15 Toyar 3.0 Rocker 2.0, Roger Jones 15, Toyard 10, Koumus 19, McDanala 19, University 10, Koumus 19, McDanala 19, University 19, 19, 19, 19, 19, 19, 19, 19, 19, 19,	l
1.0, D. Williams 1.0, Bengals Total: 31.0.	1
Opponents Total: 44.0	

PASSING	Att 305	Cmp	Yds 2154	Cmp %	Yda/ Att	TD	TD %	INT	Int %	Lg	Sack/ Lost 19/120	Rat 76.9
Kingler	231	131	1327	56.7	5.74	6	2.5	ĝ	3.9	55	24/165	65.7
Hollas	2	0	0	0.0	0.00	0	0.0	1.1	50.0	0	1/20	0.0
Broussard	1	Ú.	0	0.0	0.00	0	0.0	0	0.0	0	0/0	39.6
L_Johnson	1	1	.7	100.0	7 00	. 1	100.0	-0	0.0	71	0/0	135.4
Scott		- 1	53	100.0	53.00	0	0.0	0.	0.0	53	0/0	118.8
Bengals Opponents	542 505	289	3541 3458	53.3 58.2	6.53	21	3.9	19	3.5	76	44/305 31/210	72.0

1995	FINAL	STATS	(7-9-0))	I
Date W/ Sept. 3 W Sept. 10 W Sept. 110 W Sept. 124 L Sept. 24 L Oct. 1 L Oct. 19 W Oct. 29 L Nov. 12 W Nov. 12 W Nov. 12 L Nov. 12 L Nov. 12 L Nov. 12 L Dec. 3 L Dec. 3 L Dec. 10 W Dec. 24 L	L Score 24-21* 24-17 21-24 28-38 23-26 16-19 27-9 26-29 17-20 32-25 31-49 17-13 10-24 16-10 10-26	Opponen al Indianap Jacksonvil at Seattle Houston Miami at Pittsburn Cleveland Oakland at Houston	t polis 42 le 48 39 46 52 say 41 gh 56 58 51 58 54 ville 68 ay 60 38 ad 55	Att.	
*Overtime TEAM STA TOTAL FIRS: Rushing Parasing Par	Made/Att Pot Made/Att Pot Made/Att Pot N AVG. YARDS etme arme By RUSHING arme By PASSING arme dis Lost is efions is Pot ARGE G AVG YARDS	Bengals 288 786 184 72/205 5192 3245 3255 5192 3245 5192 3245 5192 3245 5192 3245 5192 3245 5192 3245 5192 3245 5192 3245 5192 3245 3255 3245 3255 3245 3255 3245 3255 3245 3255 3245 324	0ppons 107/ 3.6 333 1 2 4 2 4 2 4 2 4 2 4 2 4 2 4 2 4 2 4 2	mts 3555 11210 2244.0 5330 340.8 7 509 509 509 509 509 509 509 509 509 509	ALL CLOCKARD LASSANTARD SLARD ROMARDO
	52 70 1 70 17 70 10 70 100	99 93 10 31 56 11 -RI K-PAT 0 34/34 1 0 - 0 - 0 - 0 - 0 - 1 34/34 2 0 - 1 34/34 2 2 24/34 3 2 204/34 3	4 3 FG S 29/30 0 - 0 - 0 - 0 - 0 - 0 - 0 - 0	TP 349 374 TP 121 102 30 24 18 18 18 18 18 6 6 2 349 374 349 374 30 24 30 30 24 33 34 34 34 34 34 34 34 34 3	HO MULLEY YES FEED FFU
RUSHING Green Bieniemy Blake Cothran Joseph Scott Pickens Bums Hill Dunn Johnson Bengals Opponents	171 98 53 16 16 5 1 1 1 1 364 14	Avg Avg 561 3.9 381 3.9 309 5.8 62 3.9 40 2.5 11 2.2 6 6.0 1 1.0 -13 -13.0 -16 -16.0 139 4.0 104 4.4	Lg 231 27 315 89 61 936 19 38	TD 232 0000000000000000000000000000000000	CARL CONSIGN SETTING
PASSING Blake Klingler Bieniemy Johnson Dunn Bengals Opponents	1 586 33	6 3822 7 88 0 0 1 5 0 0 4 3915	Cmp 375 46.7 0.0 100,0 57.0 60.5	Yds/ Att 5.74 5.87 0.00 0.00 6.68 7.50	

				-	_
US	UAL S	STAR	TERS	5	
OFFENSE			ENSE		
WR Carl Pl	okens.	LE	John J	Copela	bni
LT Kevin S	Bargent		Dag H	1 Deller	100
LG Scott B	rumfield	RDT	Kelth	Hucker	
C Darrick	rumfield Britz Kozerski, alls	RE	Artie S	Smith	
RG Bruce H	COZETSKI,	LLB	James	Franc	1.80
RT Joe Wa	alls Iter	PLD	Stave	10Var	
TE Tony M		1CR	Ricardo	- Innia	19820
IWR Damay	Scott	RCB	Ricardo Roger Corey	Sawvi	in l
		. COMP.	Rod J	ones	
HB Harold	Green	SS	Bracey Darry	/ Walk	27
FB Jeff Co	ke Green thran	FS	Dany	Willia	rits
RECEIVING	No	Vale	Aun	1.	TD
Pickens	99 1	Yds 234 754	Avg	Lg ତଥା	17
To McSer	55	754	12.5 13.7	41	- A .
Scott	-52	<i>NC</i> 1	15.8	BRI	5
Biemerny	-43	424	9.9	33	0
Green	27	182	6.7	24	1
Joseph	20	118	5.9	13	- 0
Ounn	17	209	12.3	37	1
Cothran Sadowski	5	37	5.5	15	0
Hill	4	44	55 74 11.0 18.0	-18	ő
Ware	1	36	18.0	21	ŏ
Tuten	2	12	6.0	21	01
Bengals		915	11.7	881	29
and the second second of			12.4	71t	25
INTERCEPTIO	NS Na	Yds	Avg	Lg	TD
Walker Sawyer	4	58	14.0	2.5	0
A. Collins	5	61	30.5	91	ő
Rod Jones	1.	.24	15 24.0	24	õ
Roger Jones Tovar	÷.	.t7	17.0	171	1
lovar	1.0	13	13.0	13	D
Williams	(P	1.1	1.0	1.1	ŋ
Bengals	12	175	14.6	61	1
Opponents	18		17_1	74	Z
PUNTING N	o Yds 8 2861	Avg	Net TB	In20 L	08
Johnson 6 Pellrey	8 2861	42 1 26.0	38.6 4 26.0 0	26 6	0 16
Pellfey	2 52	26.0	26.0 0	0 2	7 0
Bengals 7 Opponents 6	0 2913	41.6	26.0 0 38.3 4 33.3 11	26 0	1 0
and the second sec					
PUNT RETURN	VS Ret	FC Y	ds Av		TD
Sawyer	7	8	58 B. 47 B	7 10	0
Bioniemy Pickens Baitey	5		-2 -0.	4 4	ő
Bailey	Ő	Ť	0 -	-	ő
Bailey Query	Ó		0 -		Ď
Bendals	21	13 1	03 4.	9 21	0
Opponents	27		03 4.1 54 5.		0
KICKOFF RETU		Yds	Avg 21.8	Lg 45	TD
Dunn Hill	-50	1092	21.8	45	0
HIN .	17	454	267	45 55 34	0
Bieniemy Sawyer	8	168	21.0	34	0
loseph	2	17	1 25.0	28	0
on Oethoffen	1	17			0
von Öethoffen A. Cotlins	1	- 9	-3.0	-3	õ
alsonals	80	1788	22.4	62	0
Opponents	05	14/5	22.4		0
FIELD GOALS	1-19 2	0-29	30-39 4	0-49	50+
Pelfrey	0/0	8/9	10/11 1	0/14	1/2
FIELD GOALS Peltrey Bengals	0/0	8/9 1	10/11 1	0/14	1/2
opponents	1/1 1	3/14	14/1/	8/13	2/4
FIELD GOAL Pelfrey: (25G, 38N, 49N) (-)) 23G) (37G, 63N 27G) (27G) (3 30G, 22B) (44 Opponents: (2 41G) (21G, 46)	ATTEM	PTS B	Y GAM	E:	10411
relirey: (25G,	446.32	G, 38G	4/G) (42G, -	(MBF
36N, 49N) (-) /	41011	NJ (34(a, 400, 4	(22)	100
2761 (276) 13	IG1 1280	1 1280	0, 960) 37G	39G	12N)
30G, 228) (44	G. 51G)	V leoo	n 107.00	and.	
Opponents: (2	7G, 400	(42N)	(29G) (53N, 1	38G)
41G) (21G, 460	3-36G 3	5G) (25	G. 47N.	27G.	45N.

pponents: (276, 406, 420) (296) (530, 386) (6) (216, 466, 356, 356) (256, 470, 276, 450, 6, 536) (390, 360, 256) (266, 470, 276, 450, 6, 386, 286) (376, 500, 466) (406, 346, 346, 6) (506, 266) (410, 478, 366, 396) (416) (5) (506, 426) (410, 478, 366, 396) (416) (5) (376, 426, 196, 356) (206, 380, 250)

CKS: Copeland 9.0, Wilkinson 8.0, McDonald), A. Collins 4.0, Francis 3.0, Roger Jones 2.0, cker 2.0, Sawyel 2.0, Smith 2.0, Kelly 1.0, leaby 1.0, Stallings 1.0, Tovar 1.0, Williams 1.0, ngals Total; 42.0, Opponents Total; 25.0

PASSING Blake Klingler	Att 567	Cmp 326	Yds 3822 88	Cmp 375 467	Yds/ Att 5.74 5.87	TD 28	TD %	INT 17	Int %	Lg 881	Sack/ Lost 24/152	Rat 82 1 59 9
Bieniemy	2	0	0	0.0	0.00	Ū.	00	0	0.0	- 0	-0/0	39.6
Johnson	1	11	5	100,0	0.00	0	0.0	Ű.	0.0	5	0/0	B7.5
Dunn	1	0	0	0.0	0.00	0	0.0	0	0.0	0	0/0	39.6
Bengals Opponents	586 602	334 364	3915 4512	57.0 60.5	6.68 7.50	29 25	4.9	18 12	3.1	881 711	25/162 42/267	81.1 89.2

BENGALS HISTORY

OFFENSE WR Carl PI LT Wille A Melvin LG Rich B C Darrich RG Kim BL Scott E RT Joe Wi TE Tony N WR Darnay OB Jett Bio	ckens nderson abam Britz ackman, rumlield iter scott ike scott ike		Dan W Tim Jo Antie S James Steve Ricardo Ashley Jimm	Copetal /ikinsco bhnson Smith Franco Tovar McDor / Ambr / Spend / Walke	s sald ose cer
RECEIVING Pickens. Scoll McGee Dunn Birmminy Carte Wearst Battagrin Cothean Mirm Sadowski Hundtm Bengals Opponents	58 312 322 322 322 322 322 322 322 322 322	Yds 180 833 446 509 272 169 131 79 49 29 15 14 726 028	Avg 11.8 14.4 11.7 15.9 5.7 10.9 9 7 0 9 7 0 14.0 14.0 14.0 14.0 14.0 14.0 14.0 14	Lg 61t 50t 22 40 42 20 40 17 14 15 8 14t 61t 57	TD 125410110000012522
INTERCEPTIC Ambrose Spender Tovar Francis Walkot Myers Rod Janes Orlando Sawyer Roger Jones Dixon Langford Bengals Opponents	INS No 8554 32 22 22 20 24 1	Yds 63 48 42 61 355 10 20 00 300 10 10 10 308 172	Avg 7.9 9.6 10.5 20.3 17.5 5.0 1.0 0.0 30.0 30.0 10.0 30.0 10.0 30.0 9.1 10.8	10 2 0 30 10 7 0 42t	TD 1001000000021
PUNTING L. Johnson Peltrey Bengals	No Yds 80 3630 1 4 82 3634 61 2705	Avg 45.4 4.0 44.3	Net T 34.4 1 40 34.0 1	B In20 7 16 0 0	Lg B 67 1 4 0 67 1
PUNT RETUF Sawyer Myers Dumi Hundon Pickens Bengals Opponents	INS Re	521008	Yds Av 117 7 51 5 54 7 -7 7 2 217 6	a La	000000
KICKOFF RET Dufin Sawyer Hundon Hitt Sadowski Battaglia Cothran Bengals Opponents	URNS N	o Yd 5 78 2 24 0 23 9 17 1 1 1 1 0 145	s Avi 2 22 1 20 7 23 3 19. 7 31 6 8 1 11. 9 20.	Lg 3 901 1 33 7 31 2 29 5 7 8 901 8 901	TD 1000000000000000000000000000000000000
FIELD GOAL Pelitay Bengals Opponents FIELD GOAL	S 1-19 1/1 1/1 0/0	20-29 7/7 7/7 9/9	30-39 10/11 10/11 6/7	40-49 5/9 5/9 9/12	50+ 0/0 0/0 1/2

FIELD GOAL ATTEMPTS BY GAME: Pelfrey: (27G.35G.47G) (-) (33G.21G.35G.37N) (44G) (42G (31G.40N) (19G) (-) (41G,49G.34G) (32G.34G) (30G) (30G 20G) (42B (22G.34G) (49H) 23G.26G) (47N)(25G) Opponents: (44M 42G,2DG,29G 20G) (47G.23G) (51G 37G 25G) (-) (40G.32G,49G) (33G.22G) (-) (-) (40G,42N) (22G) (33G.54N) (25G.46G,46G, 33G.20G) (45N) (46G.34N,42G) (32G)

SACKS: Wikimson 6.5, McDonald 5.0, Copeland 3.0, Francis 3.0, Tuver 3.0, T. Johnson 2.5, Langtord 2.0, Stallings 2.0, Sawyer 1.5, Orlando 1.0, Smith 1.0, Von Celindine 1.0, Morabito 0.5, Bengals Total: 32.0, Opponents Total 47.0

						· · · · · ·						
PASSING Blake	Att	Cmp 308	Yds 3624	Cmp %	Yds/ Att 6.60	TD 24	TD %	INT 14	int % 2.6	Lg 611	Sack/ Lost 44/278	Rat 80.3
Wilhelm	13	7	.90	53.B	6.92	1	7.7	2	15.4	38	3/16	61.9
Pickens	1		12	100.0	12.00	0	0.0	.0	0.0	12	0/0	116.7
Bengals Opponents	563 571	316 319	3726 4028	56.1 55.9	6.62 7.05	25 22	4.4	16 34	2.8 6.0	611 57	47/294 32/202	79.4 66.1

BENGALS **SECTION 5**

AGA

THE RECORD BOOK

S.CINCINNATI BENGALS.

GALS.CINCINNATI BENGA

BENGALS•CINCINNATI BEN

NNATI BENGALS•CINCINN

NCINNATI BENGALS.CINCI

SINCINNATI BENGALS

BENGALS INDIVIDUAL RECORDS

(REGULAR SEASON)

SCORING

_		- TOTAL POINTS -			
CAREER	1.151	Jim Breech	1980-92		
CANEEN	549	Horst Muhimann	1969-74		
	424	Doug Pelfrey			
	420	Pete Johnson			
	384	James Brooks			
SEASON	121	Doug Pelfrey	1995		
(Total)	120	Jim Breech			
	115	Jim Breech	1981		
	111	Horst Muhlmann			
	110	Doug Pelfrey			
SEASON	7.93	Horst Muhlmann (114p/14g)			
(Avg. per game)	7.71	Horst Muhlmann (108p/14g)			
	7.56	Doug Pelfrey (121p/16g)			
	7.50	Jim Breech (120p/16g) Jim Breech (67p/9g)	1985		
GAME	24 19	Larry Kinnebrew, Oct. 28, 1984 a Horst Muhimann, Nov. 8, 1970 a			
	19				
	.9				
ADEED	70	TOUCHDOWNS -	1077 00		
CAREER	70	Pete Johnson			
	64 53	James Brooks			
	48	Isaac Curtis Carl Pickens			
	48	Eddie Brown			
SEASON	17	Carl Pickens			
(Total)	16	Pete Johnson			
	15	Pete Johnson			
	15	Ickey Woods			
	14	James Brooks			
GAME	43	Larry Kinnebrew, Oct. 28, 1984 a 18 times; most recent: Carl Picke at Jacksonville	t Houston ens, Dec. 1, 1996		
	RI	SHING TOUCHDOWN	- 2		
CAREER	64	Pete Johnson	the second se		
UANEEN	37	Larry Kinnebrew			
	37	James Brooks			
	27	Ickey Woods	1988-91		
	25	Boobie Clark	1973-78		
SEASON	15	Ickey Woods			
(Total)	14	Pete Johnson			
Cone of	14	Pete Johnson			
	12	Pete Johnson			
	9	Larry Kinnebrew			
	9	Larry Kinnebrew			
SEASON	0.94	Ickey Woods (15td/16g)			
(Avg. per game)	0.87	Pete Johnson (14td/16g)			
	0.87	Pete Johnson (14td/16g)	1983		
	0.77	Pete Johnson (7td/9g)			
	0.75	Pete Johnson (12td/16g)	1981		
GAME	3	Paul Robinson, Nov. 17, 1968 at	Miami		
	3	Pete Johnson, Nov. 6, 1983 at H	ouston		
	3	Larry Kinnebrew, Oct. 28, 1984 a			
	3	Larry Kinnebrew, Dec. 1, 1985 v.			
	33333	Larry Kinnebrew, Sept. 18, 1986			
	3	James Brooks, Nov. 6, 1988 vs.	Pittsburgh		
	3	James Brooks, Oct. 23, 1988 vs.	HOUSION		
	3	Ickey Woods, Nov. 27, 1988 vs.	BUII3I0		

294 -

	ncu	EIVING TOUCHDOWN	5 C
CAREER	53	Isaac Curtis	1973-84
	47	Carl Pickens	1992-96
	36	Cris Collinsworth	1981-88
_	35	Bob Trumpy	
SEASON	17	Carl Pickens	
(Total)	12	Carl Pickens	
	11	Carl Pickens	
	10 10	Isaac Curtis	
	9	Cris Collinsworth Bob Trumpy	1980
	9	Isaac Curtis	1973
	9	Eddie Brown	
TACON	9	Eddie Brown	
SEASON Avg. per game)	1.06	Carl Pickens (17td/16g) Carl Pickens (12td/16g)	1995
Avg. per game)	0.71	Isaac Curtis (10td/14g)	
	0.69	Carl Pickens (11td/16g)	1994
_	0.63	Gris Collinsworth (10td/16g)	
AME	3	Bob Trumpy, Nov. 9, 1969 at Hou	uston
	3 2	Isaac Curtis, Dec. 9, 1973 vs. Cl Isaac Curtis, Nov. 4, 1979 at Balt	
	3	Cris Collinsworth, Dec. 21, 1986	
	3	Carl Pickens, 4 times; most recen	
	~	Jacksonville	
- TOUC	HDON	WNS BY RETURN & RE	COVERY -
AREER	13		
		(4 int.; 1 kickoff return; 4 punt ret	
		1 blocked field goal; 3 fumble re	
	5	Ken Riley (5 int.)	1969-83
	4	Tommy Casanova	1972-77
		(2 int.; 1 punt return; 1 fumble re	turn)
EASON	3	Lemar Parrish	1970
(Total)	3	Lemar Parrish	
	33	Lemar Parrish	1974
	3	Tommy Casanova	
		Lemar Parrish, Nov. 8, 1970 at B	uffalo
SAME	2		
GAME	2	Lemar Parrish, Dec. 17, 1972 at I	
GAME		Lemar Parrish, Dec. 17, 1972 at I Lemar Parrish, Oct. 6, 1974 vs. V	
	22	Lemar Parrish, Dec. 17, 1972 at I	Vashington
I	2 2 POIN 476	Lemar Parrish, Dec. 17, 1972 at I Lemar Parrish, Oct. 6, 1974 vs. V IS AFTER TOUCHDON Jim Breech	Vashington WN
I	2 2 POIN 476 189	Lemar Parrish, Dec. 17, 1972 at I Lemar Parrish, Oct. 6, 1974 vs. V IS AFTER TOUCHDON Jim Breech Horst Muhlmann	Vashington WN
I	2 2 POIN 476 189 130	Lemar Parrish, Dec. 17, 1972 at I Lemar Parrish, Oct. 6, 1974 vs. V IS AFTER TOUCHDON Jim Breech Horst Muhlmann Chris Bahr	Vashington WN 1980-92 1969-74 1976-79
CAREER	2 2 POIN 476 189 130 112	Lemar Parrish, Dec. 17, 1972 at I Lemar Parrish, Oct. 6, 1974 vs. V IS AFTER TOUCHDON Jim Breech Horst Muhlmann Chris Bahr Doug Pelfrey	Vashington 1980-92 1969-74 1976-79 1993-96
CAREER SEASON	2 2 POIN 476 189 130 112 56	Lemar Parrish, Dec. 17, 1972 al I Lemar Parrish, Oct. 6, 1974 vs. V IS AFTER TOUCHDON Jim Breech Horst Muhlmann Chris Bahr Doug Pelfrey	Vashington 1980-92 1969-74 1969-74 1976-79 1933-96 1988
CAREER SEASON	2 2 POIN 476 189 130 112	Lemar Parrish, Dec. 17, 1972 at I Lemar Parrish, Oct. 6, 1974 vs. V IS AFTER TOUCHDON Jim Breech Horst Muhlmann Chris Bahr Doug Pelfrey	Vashington 1980-92 1969-74 1976-79 1933-96 1988 1986
CAREER SEASON Total)	2 2 POIN 476 189 130 112 56 50 49	Lemar Parrish, Dec. 17, 1972 at I Lemar Parrish, Oct. 6, 1974 vs. V IS AFTER TOUCHDON Jim Breech Horst Muhlmann Chris Bahr Doug Pelfrey. Jim Breech Jim Breech dim Breech	Vashington 1980-92 1969-74 1976-79 1933-96 1988 1986 1981
CAREER SEASON Total)	2 2 POIN 476 189 130 112 56 50	Lemar Parrish, Dec. 17, 1972 at I Lemar Parrish, Oct. 6, 1974 vs. V IS AFTER TOUCHDON Jim Breech Horst Muhlmann Chris Bahr Doug Pelfrey. Jim Breech Jim Breech	Vashington 1980-92 1969-74 1976-79 1933-96 1988 1986 1986 1981 1981
CAREER SEASON Total)	2 2 POIN 476 189 130 112 56 50 49 8	Lemar Parrish, Dec. 17, 1972 at I Lemar Parrish, Oct. 6, 1974 vs. V IS AFTER TOUCHDON Jim Breech Horst Muhlmann Chris Bahr Doug Pelfrey Jim Breech Jim Breech Jim Breech Jim Breech	Vashington 1980-92 1969-74 1976-79 1933-96 1988 1986 1986 1981 1981
CAREER SEASON Total)	2 2 POIN 476 189 130 112 56 50 49 8	Lemar Parrish, Dec. 17, 1972 at I Lemar Parrish, Oct. 6, 1974 vs. V IS AFTER TOUCHDON Jim Breech Horst Muhlmann Chris Bahr Doug Petfrey Jim Breech Jim Breech Jim Breech Jim Breech Jim Breech Jim Breech Jim Breech Jim Breech Jim Breech	Vashington 1980-92 1969-74 1976-79 1933-96 1988 1986 1986 1981 1981
CAREER SEASON Total) GAME	2 2 POIN 476 189 130 112 56 50 49 8	Lemar Parrish, Dec. 17, 1972 at I Lemar Parrish, Oct. 6, 1974 vs. V IS AFTER TOUCHDON Jim Breech Horst Muhlmann Chris Bahr Doug Pelfrey Jim Breech Jim Breech Jim Breech, Oct. 29, 1989 vs. Tar 5 times; most recent: Jim Breech Houston - FIELD GOALS Jim Breech	Vashington 1980-92 1969-74 1976-79 1993-96 1988 1986 1986 1981 1981 1981 Dec. 17, 1989 vs. 1980-92
CAREER SEASON Total) GAME	2 2 POIN 476 189 130 112 56 50 49 8 7 225 120	Lemar Parrish, Dec. 17, 1972 at I Lemar Parrish, Oct. 6, 1974 vs. V TS AFTER TOUCHDON Jim Breech Horst Muhlmann Chris Bahr Doug Pelfrey Jim Breech Jim Breech Jim Breech, Oct. 29, 1989 vs. Tar 5 times; most recent: Jim Breech, Houston FIELD GOALS	Vashington 1980-92 1969-74 1976-79 1993-96 1988 1986 1981 1981 1981 1981 1981 1980 1981 1980 1987 Dec. 17, 1989 vs.
CAREER SEASON Total) GAME	2 2 POIN 476 189 130 112 56 50 49 8 7 225 120 104	Lemar Parrish, Dec. 17, 1972 at I Lemar Parrish, Oct. 6, 1974 vs. V TS AFTER TOUCHDON Jim Breech Horst Muhlmann Chris Bahr Doug Pelfrey Jim Breech Jim Breech Jim Breech, Oct. 29, 1989 vs. Tar 5 times; most recent: Jim Breech, Houston - FIELD GOALS Jim Breech Horst Muhlmann Doug Pelfrey	Vashington 1980-92 1969-74 1976-79 1933-96 1988 1986 1986 1981 Trpa Bay Dec. 17, 1989 vs. 1980-92 1969-74 1993-96
CAREER SEASON Total) GAME CAREER	2 2 476 189 130 112 56 50 49 8 7 225 120 104 62	Lemar Parrish, Dec. 17, 1972 at I Lemar Parrish, Oct. 6, 1974 vs. V FS AFTER TOUCHDON Jim Breech Horst Muhimann Chris Bahr Doug Pelfrey Jim Breech Jim Breech Jim Breech, Oct. 29, 1989 vs. Tar 5 times; most recent: Jim Breech, Houston FIELD GOALS Jim Breech Horst Muhimann Doug Pelfrey Chris Bahr	Vashington 1980-92 1969-74 1976-79 1993-96 1988 1986 1981 1981 1981 1981 1981 1980-92 1969-74 1993-96 1976-79
CAREER SEASON Total) GAME CAREER SEASON	2 2 POIN 476 189 130 112 56 50 49 8 7 225 120 104 62 29	Lemar Parrish, Dec. 17, 1972 at I Lemar Parrish, Oct. 6, 1974 vs. V TS AFTER TOUCHDON Jim Breech Horst Muhlmann Chris Bahr Doug Pelfrey Jim Breech Jim Breech Jim Breech, Oct. 29, 1989 vs. Tar 5 times; most recent: Jim Breech, Houston - FIELD GOALS Jim Breech Horst Muhlmann Doug Pelfrey Chris Bahr	Vashington 1980-92 1969-74 1976-79 1933-96 1988 1986 1986 1981 mpa Bay Dec. 17, 1989 vs. 1980-92 1969-74 1933-96 1976-79 1976-79 1976-79
CAREER SEASON Total) GAME CAREER GEASON	2 2 POIN 476 189 130 112 56 50 49 8 7 7 225 120 104 62 29 28	Lemar Parrish, Dec. 17, 1972 at I Lemar Parrish, Oct. 6, 1974 vs. V IS AFTER TOUCHDON Jim Breech Horst Muhlmann Chris Bahr Doug Petfrey Jim Breech Jim Breech Jim Breech Jim Breech Chris Bahr FIELD GOALS Jim Breech Horst Muhlmann Doug Petfrey Doug Petfrey Doug Petfrey Doug Petfrey Doug Petfrey	Vashington 1980-92 1969-74 1976-79 1933-96 1988 1986 1981 1981 1981 1981 1980-92 1969-74 1993-96 1976-79 1976-79 1995 1994
CAREER SEASON (Total) GAME CAREER SEASON	2 2 POIN 476 189 130 112 56 50 49 8 7 225 120 104 62 29	Lemar Parrish, Dec. 17, 1972 at I Lemar Parrish, Oct. 6, 1974 vs. V TS AFTER TOUCHDON Jim Breech Horst Muhlmann Chris Bahr Doug Pelfrey Jim Breech Jim Breech Jim Breech, Oct. 29, 1989 vs. Tar 5 times; most recent: Jim Breech, Houston - FIELD GOALS Jim Breech Horst Muhlmann Doug Pelfrey Chris Bahr	Vashington 1980-92 1969-74 1976-79 1993-96 1988 1986 1986 1981 1986 1981 1986 1981 1980-92 1969-74 1993-96 1976-79 1995 1994 1972
GAME CAREER SEASON Total) GAME CAREER SEASON Total)	2 2 POIN 476 189 130 112 56 50 49 8 7 225 120 104 62 29 28 27 25 24	Lemar Parrish, Dec. 17, 1972 at I Lemar Parrish, Oct. 6, 1974 vs. V TS AFTER TOUCHDON Jim Breech Horst Muhlmann Chris Bahr Doug Pelfrey Jim Breech Jim Breech Jim Breech Jim Breech, Oct. 29, 1989 vs. Tar 5 times; most recent: Jim Breech, Houston FIELD GOALS Jim Breech Horst Muhlmann Doug Pelfrey Chris Bahr Doug Pelfrey Doug Pelfrey Horst Muhlmann Jim Breech Horst Muhlmann Jim Breech Horst Muhlmann Jim Breech	Vashington 1980-92 1969-74 1976-79 1933-96 1988 1986 1986 1986 1981 1980-92 1969-74 1969-74 1993-96 1976-79 1995 1994 1972 1972 1970 1985
CAREER SEASON Total) GAME CAREER GEASON	2 2 POIN 476 189 130 112 56 50 49 8 7 225 120 104 62 29 28 27 25	Lemar Parrish, Dec. 17, 1972 at I Lemar Parrish, Oct. 6, 1974 vs. V FS AFTER TOUCHDON Jim Breech Horst Muhimann Chris Bahr Doug Pelfrey. Jim Breech Jim Breech Jim Breech, Oct. 29, 1989 vs. Tar 5 times; most recent: Jim Breech, Houston - FIELD GOALS Jim Breech Horst Muhimann Doug Pelfrey Doug Pelfrey Doug Pelfrey Doug Pelfrey Doug Pelfrey Doug Pelfrey Horst Muhimann Horst Muhimann Horst Muhimann	Vashington 1980-92 1969-74 1976-79 1988 1986 1986 1986 1986 1986 1981 mpa Bay Dec. 17, 1989 vs. 1969-74 1969-74 1993-96 1976-79 1995 1994 1972 1970 1985 1987

295

0.00

(Bengals Individual Records - cont'd)

	- FI	ELD GOALS (cont'd) ———	
SEASON (Avg. per game)	1.93 1.81 1.78 1.75	Horst Muhlmann (27ig/14g) Doug Pelfrey (29ig/16g) Horst Muhlmann (25ig/14g) Doug Pelfrey (28ig/16g)		
GAME	600000	Doug Pelfrey, Nov. 6, 1994 at S Horst Muhlmann, Nov. 8, 1970 Horst Muhlmann, Sept. 24, 197 Jim Breech, Nov. 1, 1987 vs. H Doug Pelfrey, Oct. 10, 1993 at Doug Pelfrey, Sept. 3, 1995 at	at Bulfaio 72 vs. Pittsburgh louston Kansas City	
	FIEL	D GOAL PERCENTA	GE	
CAREER*	81.3 71.9 65.6 59.0	Doug Pellrey (104/128) Jim Breech (225/313) Horst Muhimann (120/183) Chris Bahr (62/105) "Minimum 75 attempts	1980-92	
SEASON* (Total)	84.8 82.1 80.9 80.6 80.0	Doug Pelfrey (28/33) Doug Pelfrey (23/28) Jim Breech (17/21) Doug Pelfrey (29/36) Jim Breech (24/30) *Minimum one attempt per games	1996 1990 1995 1987	
-	CONS	SECUTIVE FIELD GO	ALS	
	13 13 13	Jim Breech Doug Pelfrey Doug Pelfrey	1993	
	- LO	NGEST FIELD GOAL	s —	
	55 54 53 53 53 53 52 52	Chris Bahr, Sept. 23, 1979 vs. Doug Peifrey, Dec. 24, 1994 vs Horst Muhlmann, Dec. 6, 1970 Jim Breech, Oct. 6, 1985 vs. N Lee Johnson, Oct. 21, 1991 at Doug Pelfrey. Oct. 24, 1993 at Chris Bahr, Oct 15, 1978 vs. N Chris Bahr, Sept. 23, 1979 vs.	s. Philadelphia I at San Diego Y. Jets Bulfalo Houston Iew England	
- CAREER	FIEL	O GOAL PERCENTAGE	(AT RANGE)	
1-19*	96.5	Horst Muhlmann (28/29)	a course	
20-29*	96.9 92.9 78.1 74.4	Doug Pelfrey (31/32) Jim Breech (78/84) Chris Bahr (25/32) Horst Muhlmann (29/39)		
30-39*	82.6 81.0 67.3	Jim Breech (71/86) Doug Pelfrey (34/42) Horst Muhimann (35/52)		
40-49*	74.4 Doug Peltrey (32/43) 50.0 Jim Breech (40/80) 50.0 Chris Bahr (17/34) 44.4 Horst Mublimann (20/45)			
50+	55.6 45.5 42.1	Doug Pelfrey (5/9) Chris Bahr (5/11) Horst Muhlmann (8/19) "Minimum 25 attempts		
-	_	- SAFETIES -		

SAFETIES -

- CAREER

RUSHING

YARDAGE -

CAREER	6,447 5,421 3,727 3,070 2,978	James Brooks
SEASON (Total)	1,239 1,170 1,087 1,077 1,066	James Brooks 1989 Harold Green 1992 James Brooks 1986 Pete Johnson 1981 Ickey Woods 1988
SEASON (Avg. per game)	77.4 73.1 73.0 71.2 69.1	James Brooks (1239yds/16g)
GAME	201 190 163 160 159	James Brooks, Dec. 23, 1990 vs. Houston Harold Green, Dec. 20, 1992 vs. New England James Brooks, Dec. 7, 1986 at New England Pete Johnson, Dec. 17, 1978 vs. Cleveland Paul Robinson, Oct. 27, 1968 at Oakland

LONGEST RUSHING PLAYS

- 87
- 86
- 83
- Paul Robinson, Oct. 27, 1968 at Oakland (TD) Essex Johnson, Dec. 5, 1971 at Cleveland (TD) Jess Phillips, Nov. 2, 1969 vs. Oakland Warren McVea, Sept. 22, 1968 vs. Buffalo (TD) 80
- Archie Griffin, Nov. 21, 1976 at Kansas City (TD) Jess Phillips, Sept. 20, 1970 vs. Oakland (TD) Harold Green, Oct. 13, 1991 at Dallas (TD) Virgil Carter, Nov. 15, 1970 vs. Cleveland 77 76
- 75
- 73

RUSHING AVERAGE

CAREER*

5.6 Ken Anderson ... 1971-86 5.1 Jeff Blake . 1994-96 4.8 James Brooks 1984-91 4.6 Ickey Woods 1988-91 4.5 Essex Johnson . 1968-75 *Minimum 100 rushes

RUSHING ATTEMPTS

CAREER	1.402 1,344 968 779 748	Pele Johnson 1977-83 James Brooks 1984-91 Harold Green 1990-95 Boobie Clark 1973-78 Charles Alexander 1979-85
SEASON (Total)	274 265 254 243 238	Pete Johnson 1981 Harold Green 1992 Boobie Clark 1973 Pete Johnson 1979 Paul Robinson 1968
SEASON (Avg. per game)	18.1 17.3 17.1 17.0 16.6	Pete Johnson (156att/9g)
GAME	38 32 31 30 30 30	Pete Johnson, Dec. 4, 1983 at Pittsburgh Pete Johnson, Dec. 7, 1980 vs. Baltimore Harold Green, Dec. 20, 1992 vs. New England Pete Johnson, Nov. 20, 1983 vs. Houston Larry Kinnebrew, Nov. 3, 1985 at Bulfalo Ickey Woods, Oct. 9, 1988 vs. N.Y. Jets

297 -

THE RECORD BOOM

(Bengals Individual Records - cont'd)

		PASSING				
YARDAGE						
CAREER	32,838 25,671 9,600 3,880 3,850	Ken Anderson 1971-86 Boomer Esiason 1984-92 Jeff Blake 1994-96 David Klingler 1992-95 Virgil Carter 1970-73				
SEASON (Total)	3.959 3,822 3,754 3,624 3,572	Boomer Esiason 1986 Jeff Blake 1995 Ken Anderson 1981 Jeff Blake 1996 Boomer Esiason 1988				
SEASON (Avg. per game)	277.2 247.4 238.9 234.6 226.5	Ken Anderson (2,495yds/9g)				
GAME	490 447 425 416 409	Boomer Esiason, Oct. 7, 1990 at L.A. Rams Ken Anderson, Nov. 17, 1975 vs. Buffalo Boomer Esiason, Dec. 21, 1986 vs. N.Y. Jets Ken Anderson, Dec. 20, 1982 at San Diego Boomer Esiason, Oct. 25, 1987 at Pittsburgh				
	LOI	NGEST COMPLETIONS				
		Ken Anderson to Billy Brooks, Nov 13, 1977 at Minnesota (TD) Virgil Carter to Speedy Thomas, Sept. 19, 1971 vs. Philadelphia (TD) Jett Blake to Darnay Scott, Sept. 17, 1995 at Seattle (TD) Boomer Esiason to Eddle Brown, Nov. 6, 1988 vs. Pittsburgh (TD) Ken Anderson to Isaac Curtis, Dec. 12, 1976 at N.Y. Jets (TD) David Klingler to Jetf Ouery, Dec. 13, 1992 at San Diego (TD) Sam Wyche to Bob Trumpy, Nov. 17, 1968 at Miami (TD) Sam Wyche to Bob Trumpy, Sept. 28, 1969 vs. Kansas City (TD) Ken Anderson to Isaac Curtis, Nov. 28, 1963 at Miami (TD) Ken Anderson to Isaac Curtis, Nov. 28, 1983 at Miami (TD) Ken Anderson to M.L. Harris, Sept. 16, 1984 at N.Y. Jets (TD)				
CAREER	197 174 66 22 16	Ken Anderson				
SEASON (Total)	29 28 28 28 28 27	Ken Anderson				
GAME	55	Boomer Esiason, Dec. 21, 1986 vs. N.Y. Jets Boomer Esiason, Oct. 29, 1989 vs. Tampa Ray				

Boomer Esiason, Dec. 21, 1986 vs. N.Y. Jets
Boomer Esiason, Oct. 29, 1989 vs. Tampa Bay
Greg Cook, Nov. 24, 1969 at Houston
Ken Anderson, Nov. 24, 1974 vs. Kansas City
Ken Anderson, Nov. 29, 1981 at Cleveland
Ken Anderson, Nov. 29, 1981 at Cleveland
Boomer Esiason, Sept. 11, 1988 at Philadelphia
Boomer Esiason, Dec. 17, 1989 vs. Houston
Jeff Btake, Nov. 13, 1994 vs. Houston
Jeff Btake, Nov. 24, 1996 vs. Atlanta

- 298 -

		COMPLETIONS -	
CAREER	2,654 1,897 790 375 328	Ken Anderson Boomer Esiason Jeff Blake David Klingler Virgil Carter	1984-92 1994-96 1992-95
SEASON (Total)	326 308 300 273 258	Jeff Blake Jeff Blake Ken Anderson Boomer Eslason Boomer Eslason	
SEASON (Avg. per game)	24.2 20.4 19.3 18.8 17.1	Ken Anderson (218cmp/9g) Jeff Blake (326cmp/16g) Jeff Blake (308cmp/16g) Ken Anderson (300cmp/16g) Boomer Esiason (273cmp/16g)	1995 1996
GAME	40 32 31 31 31	Ken Anderson, Dec. 20, 1982 at S. Boomer Esiason, Nov. 10, 1991 vs Boomer Esiason, Dec, 25, 1989 at Boomer Esiason, Oct. 7, 1990 at L Jeff Blake, Nov. 6, 1994 at Seattle	s. Pittsburgh Minnesota
	- (COMPUTER RATING -	
CAREER*	81,9 81,8 80,3 74,9 66,1	Ken Anderson Boomer Esiason Jeff Blake Virgil Carter David Klingler *Minimum 500 attempts	1984-92 1994-96 1970-73
SEASON* (Total)	98.4 97.4 95.7 95.3 93.9	Ken Anderson Boomer Esiason Ken Anderson Ken Anderson *Minimum 150 attempts	1974
		PASS ATTEMPTS -	-
CAREER	4,475 3,378 1,422 687 582	Ken Anderson Boomer Esiason Jeff Blake David Klingler Virgil Carter	
SEASON (Total)	567 549 479 469 455	Jeff Blake Jeff Blake Ken Anderson Boomer Esiason Boomer Esiason	1996 1981 1986
SEASON (Avg. per game)	35.4 34.3 34.3 29.9 29.3	Jeff Blake (567att/16g) Ken Anderson (309att/9g) Jeff Blake (549att/16g) Ken Anderson (479att/16g) Boomer Esiason (469att/16g)	
GAME	56 54 53 52 52	Ken Anderson, Dec. 20, 1982 at S. Boomer Esiason, Dec. 25, 1989 at Boomer Esiason, Oct. 25, 1987 at Ken Anderson, Oct. 4, 1981 at Hot Boomer Esiason, Oct. 20, 1985 at	Minnesota Pittsburgh ustorr

THE RECORD BOOK

- 299 -

(Bengals Individual Records - cont'd)

PASSES HAD INTERCEPTED

CAREER	160 129 40 21 20	Ken Anderson 1971-86 Boomer Eslason 1984-92 Jeff Blake 1994-96 David Klingler 1992-95 Virgil Carter 1970-73
SEASON (Total)	22 22 19 17	Ken Anderson 1978 Boomer Esiason 1990 Boomer Esiason 1987 Boomer Esiason 1986 Jeff Blake 1995
GAME	0774444	Boomer Esiason, Oct. 16, 1988 at New England Ken Anderson, Oct. 19, 1975 vs. Oakland Ken Anderson, Oct. 1, 1978 at San Francisco Ken Anderson, Nov. 13, 1978 vs. Oakland Ken Anderson, Sept. 16, 1984 at N.Y. Jets Turk Schonert, Oct. 1, 1984 at Pittsburgh Boomer Esiason, Sept. 28, 1986 vs. Chicago Boomer Esiason, Sept. 27, 1992 vs. Minnesota

RECEIVING

		TOTAL RECEPTIONS
CAREER	417 416 363 339 318	Cris Collinsworth 1981-88 Isaac Curtis 1973-84 Eddie Brown 1985-91 Carl Pickens 1992-96 Rodney Holman 1982-92
SEASON (Total)	100 99 71 71 67	Carl Pickens 1996 Carl Pickens 1995 Dan Ross 1981 Carl Pickens 1994 Cris Collinsworth 1981
SEASON (Avg. per game)	6.3 6.2 5.4 4.4 4.4	Carl Pickens (100rec/16g) 1996 Carl Pickens (99rec/16g) 1995 Cris Collinsworth (49rec/9g) 1982 Dan Ross (71rec/16g) 1981 Carl Pickens (71rec/16g) 1994
GAME	12 12 11 11 11 10 10 10 10 10 10 10 10	James Brooks, Dec. 25, 1989 at Minnesota Carl Pickens, Nov. 10, 1996 vs. Pittsburgh Tim McGee, Nov. 19, 1989 vs. Detroit Carl Pickens, Nov. 13, 1994 vs. Houston Carl Pickens, Dec. 10, 1995 vs. Chicago Carl Pickens, Nov. 24, 1996 vs. Atlanta Boobie Clark, Oct. 29, 1973 at Pittsburgh Boobie Clark, Oct. 29, 1973 at Pittsburgh Boobie Clark, Oct. 27, 1974 vs. Houston Archie Griffin, Sept. 13, 1981 at N.Y. Jets Cris Collinsworth, Sept. 27, 1981 vs. Buffalo Cris Collinsworth, Sept. 27, 1984 at Deriver Eddie Brown, Sept. 16, 1990 at San Diego Rodney Holman, Oct. 7, 1990 at L.A. Rams Eddie Brown, Nov. 10, 1991 vs. Pittsburgh
		- YARDAGE
CAREER	7.101	Isaac Curtis

CAREER	7,101 6,698 6,134 4,703 4,600 4,432	Isaac Curtis Cris Collinsworth Eddie Brown Tim McGee Bob Trumpy Carl Pickens	. 1981-88 . 1985-91 . 1986-92, 94 . 1968-77
SEASON (Total)	1,273 1,234 1,211 1,180 1,130	Eddie Brown Carl Pickens Tim McGee Carl Pickens Cris Cellinsworth	1995 1989 1996

- 300 ---

SEASON (Avg. per game)	77.8	Eddle Brown (1,273yds/16g) Cris Collinsworth (700yds/9g) Carl Pickens (1,234yds/16g) Tim McGee (1,211yds/16g) Carl Pickens (1,180yds/16g)	1982 1995 1989
GAME	206 201	Eddie Brown, Nov. 16, 1988 vs Dris Collinsworth, Oct. 2, 1983 John McDaniel, Dec. 6, 1976 al Charlie Joiner, Nov. 23, 1975 al Billy Brooks, Nov. 13, 1977 at 1	vs. Baltimore Oakland Cleveland
— AV	ERAG	E YARDS PER RECE	PTION
CAREER	16.9	Billy Brooks (93-1,683) Charlie Joiner (82-1,463) Isaac Curtis (416-7,101) Eddie Brown (363-6,134) Tim McGee (282-4,703)	
SEASON (Total)	24.0 22.6 21.4 21.2 21.1	Eddie Brown (53-1,273) Bob Trumpy (37-835) Eric Crabtree (40-855) Isaac Curtis (44-934) Isaac Curtis (30-633)	1969

PUNTING

YARDS PER PUNT

CAREER	43.8 43.0 42.0	Dave Lewis 1970-73 Lee Johnson 1988-96 Pat McInally 1976-85
SEASON (Total)	46.2 45.4 45.4 44.9 43.9	Dave Lewis (79-3,651) 1970 Pat McInally (72-3,272) 1981 Lee Johnson (80-3,630) 1996 Dave Lewis (72-3,239) 1971 Lee Johnson (90-3,954) 1993
GAME	55.6 55.0 54.8	Pat McInally vs. Buflato (3-167), Sept. 27, 1981 Lee Johnson at Houston (4-220), Oct. 24, 1993 Pat McInally at Cleveland (5-274), Oct. 21, 1979

LONGEST PUNTS

70	Lee Johnson, Sept. 23, 1990 vs. New England
70	Lee Johnson, Oct. 22, 1990 at Cleveland
67	Pat McInally, Sept. 18, 1977 vs. Cleveland
67	Lee Johnson, Sept. 29, 1996 vs. Denver

- Lee Johnson, Sept. 29, 1996 vs. Denver
- Dale Livingston, Oct. 13, 1968 at Kansas City Pat McInally, Oct. 22, 1978 at Buffalo 66 65

PUNT YARDAGE

CAREER	29,307 25,642 12,446 5,805 5,356	Pat McInally 19 Leë Johnson 19 Dave Lewis 19 Dale Livingston 19 Dave Green 19	88-96 70-73 68-69
SEASON (Total)	3,954 3,919 3,678 3,651 3,630	Lee Johnson	78 79 70
SEASON (Avg. per game)	260.8 247.1 244.9 229.9 226.9	Dave Lewis (3,651yds/14g) 19 Lee Johnson (3,954yds/16g) 19 Pat Mcinally (3,919yds/16g) 19 Pat Mcinally (3,678yds/16g) 19 Lee Johnson (3,630yds/16g) 19	93 78 79
GAME	483 465 435	Dave Lewis, Sept. 26, 1971 at Pittsburgh Scott Fulhage, Oct. 4, 1987 vs. San Dieg Dave Lewis, Oct. 31, 1971 at Houston	

- 301 -

THE RECORD BOOK

	-	 TOTAL PUNTS — 	
CAREER	698 596 284	Pat Mcinally Lee Johnson Dave Lewis	
SEASON (Total)	91 90 89	Pat McInally Lee Johnson Pat McInally	1993
GAME	10 10 10 10	Dave Lewis, Sept. 26, 1971 at F Pat McInally, Sept. 17, 1978 at	Pittsburgh Pittsburgh San Diego
	1	PUNT RETURNS	
	- Y	ARDS PER RETURN	-
CAREER*	10.4 9.9 9.6 9.2 8.6	Mitchell Price (49-510) Mike Martin (140-1,381) Corey Sawyer (50-482) Lemar Parrish (130-1,201) Tommy Casanova (91-784) Minimum 40 returns	1990-93 1983-89 1994-96 1970-77
SEASON* (Total)	18.8 15.7 11.8 11.6 11.0		1984 1994 1977 1974
	-	TOTAL RETURNS .	
CAREER	140 130 90	Mike Martin Lemar Parrish Tommy Casanova	1970-77
SEASON (Total)	43 32 32 31	Patrick Robinson Vaughn Lusby Mike Martin Cleotha Montgomery	1979
SEASON (Avg. per game)	2.69 2.14 2.00 2.00	Patrick Robinson (43ret/16g) Tommy Casanova (30ret/14g) Vaughn Lusby (32ret/16g) Mike Martin (32ret/16g)	1972
GAME	7666	Tony Davis, Nov. 27, 1977 vs. N Tommy Casanova, Nov. 24, 1974 Vaughn Lusby, Sept. 23, 1979 John Simmons, Nov. 20, 1983	vs. Kansas City vs. Houston
		TOTAL YARDS -	
CAREER	1,201 1,104 778 495 482	Lemar Parrish Mike Martin Tommy Casanova Mitchell Price Corey Sawyer	1983-89 1972-77 1990-93
SEASON (Total)	376 338 307 305 289	Mike Martin Lemar Parrish Corey Sawyer Patrick Robinson Tommy Casanova	
GAME	106 100 95 94	Tommy Casanova, Oct. 8, 1972 Carl Pickens, Sept. 20, 1992 at Lemar Parrish, Oct. 6, 1974 vs, Lemar Parrish, Sept. 15, 1974 vs	Green Bay Washington

- 302 —

LONGEST PUNT RETURNS

95	Carl Pickens, Sept. 20, 1992 at Green Bay (TD)
90	Lemar Parrish, Oct. 6, 1974 vs. Washington (TD)
82	Corey Sawyer, Sept. 25, 1994 at Houston (TD)
79	Lemar Parrish, Dec. 6, 1970 at San Diego (TD)
78	Mitchell Price, Dec. 1, 1991 vs. N.Y. Giants (TD)
74	Tommy Casanova, Dec. 10, 1974 vs. Pittsburgh
70	Tony Davis, Dec. 4, 1977 at Kansas City
66	Tommy Casanova, Oct. 8, 1972 vs. Denver (TD)
66	Mitchell Price, Oct. 1, 1990 al Seattle (TD)

KICKOFF RETURNS

YARDS PER BETURN

	- T	ANDS FER RETURN	
CAREER*	24.7 23.8 22.5 22.0 21.5	Lemar Parrish (60-1.481) Willie Shelby (49-1.164) Paul Robinson (41-922) David Dunn (85-1.874) Tim McGee (58-1.249) "Minimum 40 returns	1976-77 1968-71 1995-96
SEASON* (Total)	25.4 24.8 24.2 23.8	Willie Shelby (30-761) Bernard Jackson (21-520) Bernard Jackson (21-509) David Verser (29-691) *Minimum 1,25 returns per gan	
		TOTAL RETURNS	
CAREER	136 115 97 85 75	Stanford Jennings Eric Ball Bernard Jackson David Dunn Mike Martin	1989-94 1972-76 1995-96
SEASON (Total)	55 50 48 44	Deacon Turner David Dunn Mike Martin Cleotha Montgomery	
GAME	7 7 7 7 7	Deacon Turner, Sept. 30, 1979 Deacon Turner, Nov. 18, 1979 a Deacon Turner, Dec. 2, 1979 at Darnay Scott, Sept. 18, 1994 v: David Dunn, Sept. 24, 1995 vs	it Houston Pittsburgh s. New England
	-	- TOTAL YARDS -	
CAREER	2,752 2,474 2,355 1,874 1,543	Stanford Jennings Eric Ball Bernard Jackson David Dunn Mike Martin	1989-94 1972-76 1995-96
SEASON (Total)	1,149 1,104 1,092 1,007	Deacon Turner Mike Martin David Dunn Tim McGee	
GAME	192 179 176 176	Stanford Jennings, Nov. 13, 19 Bernard Jackson, Dec. 9, 1972 Deacon Turner, Nov. 18, 1979 a Darnay Scott, Sept. 18, 1994 v	vs. Cleveland at Houston

LONGEST KICKOFF RETURNS

Stanford Jennings, Nov. 13, 1988 al K.C. (TD) Willie Shelby, Dct. 3, 1976 al Cleveland (TD) Lemar Parrish, Nov. 8, 1970 at Butfalo (TD) Tim McGee, Oct. 23, 1986 vs. Minnesota David Dunn, Nov. 10, 1996 vs. Pittsburgh (TD) 98

THE RECORD BOOK

- 97
- 95
- 94 90

- 303 ---

_

(Bengals Individual Records - cont'd)

		NTERCEPTION	5
		- NUMBER -	
CAREER	65 33 31 25 17	Ken Riley Louis Breeden David Fulcher Lemar Parrish Tommy Casanova	1978-87 1986-92 1970-77
SEASON (Total)	9888	Ken Riley Ken Riley David Fulcher Ashley Ambrose	
SEASON (Avg. per game)	0.64 0.55 0.50 0.50 0.50	Ken Riley (9int/14g) Ken Riley (5int/9g) Ken Riley (8int/16g) David Fulcher (8int/16g) Ashley Ambrose (8int/16g)	1982 1983 1989
GAME	10 m m m m m	Lemar Parrish, Dec. 17, 197 Ken Riley, Dec. 12, 1976 at Louis Breeden: Dec. 14, 196 Ken Riley, Nov. 28, 1982 vs. David Fulcher, Oct. 1, 1989 David Fulcher, Dec. 17, 1989	N.Y. Jets 30 at Chicago . L.A. Raiders at Kansas City
	_	RETURN YARDAG	E
CAREER	596 558 354 305 276	Ken Riley Louis Breeden Lemar Parrish Ray Griffin Tommy Casanova	1978-87 1970-77 1978-84
SEASON (Total)	167 145 141 126 121	Ray Griffin Louis Breeden Ken Ritey Darryl Williams Ray Horton	1981 1976 1993
SEASON (Avg. per game)	10.4 10.1 9.8 9.1	Ray Griffin (167yds/16g) Ken Riley (141yds/14g) Ken Riley (88yds/9g) Louis Breeden (145yds/16g)	1979 1976 1982
	- 1	ONGEST RETURN	s —
	102 97 96 70 70	Louis Breeden, Nov. 8, 1981 Darryl Williams, Nov. 7, 199 Ray Griffin, Nov. 11, 1979 v Harry Gunner, Oct. 26, 1969 Louis Breeden, Nov. 11, 198	3 vs. Pittsburgh (TD) s. San Diego (TD) at Kansas City (TD)
INTE	RCEP	TIONS RETURNED	FOR TDs -
CAREER	5 4	Ken Riley Lemar Parrish	
		SACKS	
CAREER	84.5 63.5 61.5 49.0 45.5	Eddie Edwards Reggie Williams Ross Browner Mike Reid Ron Carpenter	1976-89 1976-86 1970-74
SEASON (Total)	21.5 13.0 13.0 13.0	Coy Bacon Mike Reid Ron Carpenter Eddie Edwards	1976 1973 1974
GAME	5.0 5.0 4.0 4.0	Mike Reid, Oct. 15, 1972 at Eddie Edwards, Dec. 21, 198 Andy Rice, Oct. 20, 1968 vs, Andy Rice, Nov. 17, 1969 at	Kansas City 30 vs. Cleveland

4.0 Altred Williams, Oct. 16, 1994 at Pittsburgh

- 304 -

BENGALS TEAM RECORDS

(REGULAR SEASON)

SCORING

- POINTS -

S	EASON	
(1	otal)	

448	1988
441	1985
421	1981
404	1989

GAME

SEASON (Total)

GAME

- 61 Dec. 17, 1972 al Houston 61 Dec. 17, 1989 vs. Houston 56 Oct. 29, 1989 vs. Tampa Bay 55 Nov. 6, 1983 at Houston

FEWEST POINTS ALLOWED

SEASON (Total)	177 1982 (9 games) 210 1976 229 1972 231 1973 235 1977
SEASON (Avg. per game)	15.0 16.4 16.5 16.8 1972 16.8 1973 16.8 1977 17.6
GAME	0 - 7 times; most recent: Dec. 3, 1989

at Cleveland

TOUCHDOWNS

59	 1988
53	 1985
52	 1989
51	 1981
51	1986

8 — Oct. 29, 1989 vs. Tampa Bay 8 — Dec. 17, 1989 vs. Houston 7 — 6 times; most recent; Dec. 21, 1986 vs. N.Y. Jets

RUSHING TOUCHDOWNS -

SEASON (Total)	27	
GAME	5 Nov. 6, 1983 at Houston	

5 - Oct. 23, 1988 vs. Houston

4 - 5 times; most recent Nov. 27, 1988 vs. Bultalo

PASSING TOUCHDOWNS

SEASON	32
(Totai)	31
(remaining)	30
	29
	28

6 — Oct. 29, 1989 vs. Tampa Bay 5 — Dec. 17, 1989 vs. Houston 5 — Dec. 21, 1986 vs. N.Y. Jets GAME

(Bengals Team Records — cont'd)

SEASON	6	
(Total)	6	
fine of the second se	5	
	5 1978 5 1983	
GAME	3 Nov. 8, 1970 at Buffalo	
within a	3 — Dec. 17, 1972 at Houston	
	3 — Sept. 3, 1978 vs. Kansas City 2 — 7 times	
	- FIELD GOALS	
SEASON	29	
(Total)	28	
	27	
	25	
		-
SEASON	1 93	
(Avg. per game)	1.81	
	1.75	
	1.56	
GAME	6 — Nov. 6, 1994 at Seattle 5 — 5 times; most recent: Sept. 3, 1995 at Indianap	olis
P0	INTS AFTER TOUCHDOWN	_
SEASON	56	
(Total)	50	
	50	
	49	
GAME	8 — Oct. 29, 1989 vs. Tampa Bay 7 — 5 tímes	
·	SAFETIES	
SEASON	3	
(Total)	2 4 times; most recent: 1995	_
GAME	1	
N	IET TOTAL OFFENSE	
	- YARDS GAINED	-
SEASON	6.490	
(Total)	6,101	
	6,057	
	5,900	
GAME	621 - Dec 21 1986 vs N.Y. Jels	
	584 - Dec. 7, 1986 at New England	
	584 — Dec. 17, 1989 vs. Houston 571 — Nov. 22, 1981 vs. Denver	
	570 — Dec. 8, 1985 vs. Dallas	
	- FIRST DOWNS	_
SEASON		
(Total)	351	
	348 1986	
	.348	

GAME

35 — Dec. 17, 1989 vs. Houston 34 — Nov. 17, 1975 vs. Buffalo 34 — Dec. 7, 1975 at Philadelphia 34 — Nov. 27, 1988 vs. Buffalo

- 306 -

NET TOTAL DEFENSE

FEWEST YARDS ALLOWED

SEASON (Total)	2,893
SEASON (Avg. per game)	253.3 1972 262.5 1976 264.6 1973 270.4 1983 288.9 1978

RUSHING

YARDS GAINED SEASON 2,710 .. 1988 2.533 (Total) 1986 2.483 1989 1979 2,329 300 — Dec. 7, 1986 at New England 274 — Dec. 8, 1985 vs. Dallas 270 — Oct. 11, 1987 at Seattle 270 — Nov. 15, 1987 at Atlanta GAME ATTEMPTS .

	initialitie initia
SEASON (Total)	563
(rotal)	542

61 - Oct. 11, 1987 at Seattle	
55 - Oct. 14, 1973 vs. Pittsburgh	
55 - Dec 4 1983 at Pittshurah	

PASSING

	- NET YARDS GAINED
SEASON (Total)	3,995
SEASON (Avg. per game)	259.9 1982 249.7 1981 247.3 1986 234.6 1995 232.3 1985
GAME	483 — Oct. 7, 1990 at L.A. Rams 447 — Nov. 19, 1989 vs. Detroit 441 — Nov. 17, 1975 vs. Buffalo 416 — Dec. 21, 1986 vs. N.Y. Jets
	- COMPLETIONS
SEASON (Total)	334 1995 332 1981 316 1996 306 1984 302 1985

GAME

GAME

40 — Dec. 20, 1982 at San Diego 33 — Nov. 19, 1989 vs. Detroit 32 — Nov. 10, 1991 vs. Pittsburgh

- 307 -

THE RECORD BOOK

(Bengals Team Records — cont'd)

	- ATTEMPTS	
SEASON (Total)	563 550 542 518	
GAME	56 — Dec. 20, 1982 at 54 — Dec. 25, 1989 at 53 — Nov. 22, 1987 vs	San Diego Minnesola s. Pittsburgh
	- HAD INTERCEP	TED
SEASON (Total)	25 23 22 22 22	
GAME	5 — 5 times; most rec	ent: Oct. 1, 1978 at S.F.
	INTERCEPTIC	DNS
SEASON (Total)	34 27 26 25	1971 1976
SEASON (Avg. per game)	1.86	1971
GAME	6 — Nov. 28, 1971 vs. 6 — Dec. 12, 1976 at M	San Diego N.Y. Jets
	PENALTIES	S
FEW	EST PENALTIES I	NCURRED
SEASON (Total)	50 55 56 71	
- LEAST	PENALTY YARDAG	SE INCURRED -
SEASON (Total)	475 556	
SEASON (Avg. per game)	38.5 39.2 39.7 39.8	
M0	OST PENALTIES IN	
	110	
SEASON (Total)	110	1986

- 11031	FENALIT TANDAGE INCORRED -
SEASON (Total)	956 1978 949 1980
SEASON (Avg. per game)	65.8 61.4 1977
GAME	133 — Oct. 1, 1978 at San Francisco

— 308 —

- Nov. 1, 1987 vs. Houston

BENGALS **SECTION 6**

BENGALS+CINCINNAI

NATI BENGALS•CINCINNAT

NGALSOCINUM

INNATI

LEAGUE INFORMATION

BENGALS

997 NFL REGULAR SEASON SCHEDULE

(ALL TIMES EASTERN)

WEEK 1 SUNDAY, AUGUST 31

Arizona at Cincinnati	1:00
Atlanta at Detroit	1:00
Dallas at Pittsburgh	1:00
Indianapolis at Miami	1:00
Minnesota at Buffalo	1.00
New Orleans at St. Louis	1.00
Oakland at Tennessee	1.00
Philadelphia at N.Y. Glants	1.00
San Diego at New England	1.00
Jacksonville at Baltimore	4:00
Kansas City al Denver	4:00
N.Y. Jets at Seattle	4:00
San Francisco at Tampa Bay	4:00
Washington at Carolina	8.00
MONDAY, SEPTEMBER 1	
Chicago at Green Bay	9.00

WEEK 2

SUNDAY, SEPTEMBER 7

Unitato di N. I. acta	1.40
Carolina at Atlanta	1:00
Cincinnati at Baltimore	1:00
Minnesota af Chicago	1.00
New England at Indianapolis	1:00
San Diego at New Orleans	1:00
San Francisco at St. Louis	1:00
Tampa Bay at Detroit	1:00
Tennessee at Miami	1:00
Washington at Pittsburgh	1:00
Denver at Seattle	
Green Bay at Philadelphia	4:00
N.Y. Giants at Jacksonville	4:00
Dallas at Arizona	8:00

MONDAY, SEPTEMBER 8

Kansas City at Oakland 9:00

WEEK 3

SUNDAY, SEPTEMBER 14

Arizona at Washington	1:00
Baltimore at N.Y. Giants	1.00
Buffalo at Kansas City	1:00
Detroit al Chicago	1:00
Miami at Green Bay	1.00
Oakland at Atlanta	
Tampa Bay at Minnesota	1:00
Carolina at San Diego	
New Orleans at San Francisco	4:00
St. Louis at Denver	4:00
Seattle at Indianapolis	4:00
N.Y. Jets at New Eppland	

MONDAY, SEPTEMBER 15

Philade	Iphia at	Dallas	10		500
IOPEN	DATES	Cinci	innati,	Jacksony	Uē,
Pittsbu	igh, Ter	nessee)	1		

WEEK 4

SUNDAY, SEPTEMBER 21 1:00 Baltimore at Tennessee Chicago at New England. 1:00 Detroit at New Orleans 1:00 Kansas City at Carolina 1:00 Minnesota at Green Bay 1:00 Oakland at N.Y. Jets Atlanta at San Francisco 1.00 . 4:00 Cincinnati at Denver 4:00 Indianapolis at Buffalo 4:00 N.Y. Giants at St. Louis ... 4:00

San Diego at Seattle 4:00 ... 8:00 Miami at Tampa Bay MONDAY, SEPTEMBER 22 Pittsburgh at Jacksonville 9:00

(OPEN DATES Arizona, Dallas, Philadelphia, Washington)

WEEK 5 SUNDAY, SEPTEMBER 28

Arizona at Tampa Bay	.1.00
Denver at Atlanta	1:00
Green Bay at Detroit	1:00
Jacksonville at Washington	1:00
New Orleans at N Y. Giants	1:00
Tennessee at Pittsburgh	1.00
Baltimore at San Diego	4:00
Chicago at Dallas	4.00
N.Y. Jets at Cincinnati	4:00
St. Louis at Oakland	4:00
Seattle at Kansas City	4:00
Philadelphia at Minnesota	.8.00
MONDAY, SEPTEMBER 29	
Can Eranalean of Carolina	

San Francisco at Carolina (OPEN DATES: Buttalo, Indianapolis, Miami, New England)

WEEK 6 CUMPAY OCTOPED E

SUNDAT, UGTOBER S	
Cincinnati at Jacksonville	1:00
Dallas at N.Y. Giants	1:00
Detroit at Buffalo	1.00
Kansas City at Miami	1:00
Pittsburgh at Baltimore	1.00
Tampa Bay at Green Bay	
Washington at Philadelphia	1:00
Minnesota at Arizona	4:00
N.Y. Jets at Indianapolis	4:00
San Diego at Oakland	4:00
Tennessee at Seattle	
New Orleans at Chicago	8:00
MONDAY, OCTOBER 6	

(OPEN DATES: Atlanta, Carolina, St. Louis. San Francisco)

WEEK 7

SUNDAY, OCTOBER 12

Atlanta at New Orleans	1.00
Buttalo at New England	1:00
Cincinnati at Tennessee	1:00
Detroit at Tampa Bay	1:00
Green Bay at Chicago	
Miami at N.Y. Jets	
Philadelphia at Jacksonville	1:00
Carolina at Minnesota	
N.Y. Giants at Arizona	
St. Louis at San Francisco	
Indianapolis at Pittsburgh	

MONDAY, OCTOBER 13

Dallas at Washington 9.00 IDPEN DATES: Baltimore, Denver, Kansas City, Dakland, San Diego, Seattle)

WEEK 8

THURSDAY, OCTOBER 16 San Diego at Kansas City

Seattle at St. Louis

Washington at Tennessee

Denver at Oakland

Miami at Baltimore.

N.Y. Giants at Detroit

Minnesota, Tampa Bay)

SUNDAY, OCTOBER 19	
Arizona at Philadelphia	. 1:00
Carolina at New Orleans	. 1:00
Jacksonville at Dallas	. 1:00
New England at N.Y. Jets	1:00
San Francisco at Atlanta	1.00

Pittsburgh at Cincinnati 4:00

MONDAY, OCTOBER 20

(OPEN DATES: Chicago, Green Bay

Buffalo at Indianapolis

8.00

1:00

1.00

4:00

4:00

4:00

9.00

WEEK 9

SUNDAY, OCTOBER 26 1:00 Ballimore at Washington Cincinnati at N.Y. Giants 1:00 Dallas at Philadelphia 1:00 Denver at Euffalo 1:00 Kansas City at St. Louis . 1.00 1:00 Minnesota at Tampa Bay 1:00 San Francisco at New Orleans . Chicago at Miami Indianapolis at San Diego 4:00 4:00 Jacksonville at Pittsburgh Oakland at Seattle _ 4:00 .. 4:00 Tennessee at Arizona 8:00 Atlanta at Carolina

MONDAY, OCTOBER 27

WEEK 10

SUNDAY, NOVEMBER 2

John Movemberr E	
Baltimore at N.Y. Jets	1:00
Miami at Bulfalo	
New England at Minnesota	1.00
Oakland at Carolina	
St. Louis at Atlanta	
San Diego at Cincinnati	
Tampa Bay at Indianapolis	
Washington at Chicago	
Dallas at San Francisco	
Jacksonville al Tennessee	
Philadelphia at Arizona	
Seattle at Denver	
Detroit at Green Bay	
MONDAY, NOVEMBER 3	
Pittsburgh at Kansas City	9:00

(OPEN DATES: New Orleans, N.Y. Giants)

WEEK 11

Treater 11	
SUNDAY, NOVEMBER 9	
Arizona at Dallas	. 1:00
Chicago at Minnesota	1:00
Cincinnati at Indianapolis	1:00
Detroit at Washington	1.00
Kansas City at Jacksonville	1:00
NY Jets at Miami	. 1:00
St. Louis at Green Bay	1:00
Tampa Bay at Atlanta	1:00
Carolina al Denver	4:00
New England at Bullalo	. 4:00
New Orleans at Oakland	4:00
N.Y. Giants at Tennessee	4:00
Seattle at San Diego	4:00
Baltimore at Pittsburgh	8:00
MONDAY, NOVEMBER 10	
internet, its satisfault is	

San Francisco at Philadelphia 9:00

WEEK 12

SUNDAY, NOVEMBER 16

Arizona at N.Y. Giants	1.00
Atlanta at 5t Louis	1:00
Cincinnati at Pittsburgh	1:00
Denver at Kansas City	1.00
Green Bay at Indianapolis	1.00
Minnesota at Detroit	1.00
New England at Tampa Bay	1:00
Philadelphia at Baltimore	.1.00
Seattle at New Orleans	1:00
Tennessee at Jacksonville	. 1:00
Washington at Dallas	1:00
Carolina at San Francisco	. 4:00
N.Y. Jets at Chicago	4:00
Oakland at San Diego	
MONDAY, NOVEMBER 17	
Buffalo at Miami	9:00

WEEK 13

SUNDAY, NOVEMBER 23	
Arizona at Baltimore	1:00
Buffalo at Tennessee	1:00
Dallas at Green Bay	1:00
Indianapolis at Detroit	1:00
Miami at New England	1:00
Minnesota at N.Y. Jets	1:00
New Orleans at Atlanta	1:00
Pittsburgh at Philadelphia	1:00
Tampa Bay at Chicago	1:00
Carolina at SL Louis	4:00
Jacksonville at Cincinnati	4:00
Kansas City at Seattle	4:00
San Diego at San Francisco	4:00
N.Y. Giants at Washington	8:00
MONDAY NOVEMBER 24	

WEEK 14

THURSDAY, NOVEMBER 27	
Chicago at Detroit	12:30
Tennessee at Dallas	4:00
SUNDAY, NOVEMBER 30	
Baltimore at Jacksonville	
Cincinnati at Philadelphia	1:00
Indianapolis at New England	1:00
New Orleans at Carolina	1.00
N.Y. Jets at Buffalo	
St. Louis at Washington	
San Francisco at Kansas City	
Atlanta at Seattle	
Miami at Oakland	4:00
Pittsburgh at Arizona	
Tampa Bay at N.Y. Giants	
Denver at San Diego	8:00
MONDAY, DECEMBER 1	

WEEK 15

THURSDAY, DECEMBER 4

JUNDAL, DECEMBER /	
Buffalo at Chicago	1:00
Deriver at Pittsburgh	1:00
Green Bay at Tampa Bay	1.00
New England at Jacksonville	1:00
N.Y. Giants at Philadelphia	
Oakland at Kansas City	1:00
St. Louis at New Orleans	
Seattle at Baltimore	
Atlanta at San Diego	
Indianapolis at N.Y. Jets	
Minnesota at San Francisco	
Washington at Arizona	4:00
Detroit at Miami	8:00
A MARY CONTRACTOR STATEMENT OF MARKET PROVIDENCES (1997) MARKET PROVID	

MONDAY, DECEMBER 8 Carolina at Dallas

9:00

WEEK 16

SATURDAY, DECEMBER 13	
Washington at N.Y. Giants	12:30
Pittsburgh at New England	4:00
SUNDAY, DECEMBER 14	
Dallas at Cincinnati	1:00
Detroit at Minnesota	. 1:00
Jacksonville at Bulfalo	1:00
Miami at Indianapolis	. 1.00
Philadelphia at Atlanta	1:00
Tampa Bay at N.Y. Jets	. 1:00
Tennessee at Baltimore	. 1:00
Arizona at New Orleans	4:00
Green Bay at Carolina	. 4:00
Kansas City at San Diego	4:00
Seattle at Oakland	. 4:00
Chicago at St. Louis	. 8:00
MONDAY, DECEMBER 15	
Donvar of Can Francisco	0.00

Denver at San Francisco

311 -

LEAGUE INFORMATION

(1997 NFL Schedule - cont'd)

WEEK 17

TTERT TT	
SATURDAY, DECEMBER 20	
Buttalo at Green Bay	12.30
St. Louis al Carolina	4.00
SUNDAY, DECEMBER 21	
Baltimore at Cincinnati	1:00
Chicago at Tampa Bay	1.00
Indianapolis at Minnesota	1.00
New Orleans at Kansas City	1.00
N.Y. Giants at Dallas	1.00
Philadelphia at Washington	1.00
Pittsburgh at Termessee	1.00
Atlanta at Arizona	4.00
Jacksonville at Oakland	4.00
N.Y. Jets at Detroit	4.00
San Diego at Denver	4:00
San Francisco at Seattle	8.00
HOURTH PROFILERS AS	

MONDAY, DECEMBER 22 New England at Miami 9:00

POSTSEASON

SATURDAY & SUNDAY, DECEMBER 27 & 28 AFC & NFC Wild-Card Games

SATURDAY & SUNDAY, JANUARY 3 & 4

AFC & NFC Divisional Playoffs

SUNDAY, JANUARY 11 AFC & NFC Championships

SUNDAY, JANUARY 25 Super Bowl XXXII, Jack Murphy Stadium, San Diego

SUNDAY, FEB. 1

AFC-NFC Pro Bowl, Honolulu



(ALL TIMES EASTERN)

SATURDAY, . Hall of Fame Game a Minnesota vs. Seattle	t Canton, Ohio
Miami at Green Bay	6:30
Buffalo at Deriver	9:00

SUNDAY, JULY 27

A/7	tetican	Bowl	at.	Dublin,	Ireland.	
Chicago	vs. Pit	15burg	h.			1:00

FIRST WEEK

THURSDAY, JULY 31	
New England at Green Bay	8:00
FRIDAY, AUGUST 1	
Atlanta at Detroit	. 7:30
Cincinnati at Indianapolis	. 7:30
SATURDAY, AUGUST 2	
Chicago al Bullalo	7.00
Washington at Tampa Bay	7.30
New Orleans vs. Tennessee at Momphis	8.00
N.Y. Giants at Baltimore	8:00
Philadelphia at N.Y. Jets	8:00
Pittsburgh at Kansas City	8:00
St. Louis at Minnesota	8:00
Arizona at Seattle	10:00
San Francisco al San Diego	10:00
SUNDAY, AUGUST 3	
Carolina at Jacksonville	3 00
Oakland at Dallas	8:00
MONDAY AUCULT A	

MONDAY, AUGUST 4

Ame	rican	ROMI	at	MEXICO	GIY.	MEXICO
Denver	VS. A	Miami			0.0	8:00

SECOND WEEK

Cincinnati at Detroit	. 7:30
Minnesota at Bullalo	7:30
Arizona at St. Louis	B 00 E
Baltimore at N.Y. Jets	00.6
Dailas at New England	8.00
Green Bay at Oakland	10:00
SATURDAY, AUGUST 9	
Tampa Bay at Atlanta	7:30
Denver at Carolina	00.6
Jacksonville at N.Y. Giants	8 00 8
Kansas City at New Orleans	00.8

Washington vs. Tennessee at Nashville _ 8 00.

Seattle at San Francisco

Indianapolis at San Diego

CASI CHIN)	
SUNDAY, AUGUST 10 Chicago at Miami	8:00
MONDAY, AUGUST 11 Philadelphia at Pittsburgh	8.00
THIRD WEEK	
THURSDAY, AUGUST 14 Carolina at Kansas City	. 8.00
FRIDAY, AUGUST 15 St. Louis at Dallas	. 8.00
SATURDAY, AUGUST 16 American Bowl at Toronto, Canad Buttalo vs. Green Bay	
New Orleans at Oakland	. 7:30
Minnesota at Cincinnati	
Arizona at Chicago	. 8:00
Baltimore at Philadeiphia N.Y. Jets at N.Y. Giants	8:00
San Diego vs. Tennessee at Nashville	. 8.00
Indianapolis at Seattle	10:00
SUNDAY, AUGUST 17	
Derver at New England Detroit at Pittsburgh	1:00
MONDAY, AUGUST 18	. 0.00
Jacksonv(ile at San Francisco	. 8:00
FOURTH WEEK	

FOURTH WEEK

THUNSDAT, AUGUST 21	
ew England at Philadelphia	8:00
Ashington at Miami	8:00
etrait at Indianapolis	B:30

FRIDAY, AUGUST 22

Atlanta at Jacksonville	7:30
Buffalo at Baltimore	7:30
N.Y. Jels vs. Tampa Bay at Orlando, FL .	7:30
Seattle at Cincinnati	. 7:30
Tennessee at Dallas	
Kansas City at St. Louis	8:00
N.Y. Giants vs. Green Bay at Madison. WI	_ 8:00
Pittsburgh at Carolina	8:00
San Diego at Minnesota	8:00
New Orleans at Chicago	8:30
Dakland at Arizona	10.00
the second se	

SATURDAY, AUGUST 23

Francisco		8:00

9.00

10:00

NW

1996 NFL STATISTICS

INDIVIDUAL STATISTICS

LEADING SCORERS, NONKICKERS

PLAYER TD	TDR	TDP	TDM	X2P	PTS
Allen, Was	21	0	0	0	126
Martin, N.E	14	3	0	1	104
Davis, Den 15	13	2	0	Ó	90
E. Smith, Dal 15	12	3	0	0	90
Jackson, Bal	0	14	0	2	88
Martin, S.D	0	14	0	0	84
Watters, Phi	13	0	0	0	78
Pickens, Cin 12	0	12	0	0	74
Abdul-Jabbar, Mia11	11	0	0	0	66
Bettis, Pit. 11	11	0	0	0	66
Fryar, Phi	0	11	0	0	66
Kennison, St.L	0	9	2	0	66
Sanders, Det	11	0	0	0	66

LEADING SCORERS, KICKERS

PLAYER XP	XPA	FG	FGA	LG	PTS
Kasay, Car	35	37	45	53	145
Blanchard, Ind	27	36	40	52	135
Del Greco, Hou	35	32	38	56	131
Wilkins, S.F	40	30	34	49	130
Boniol, Dal	25	32	36	52	120
Vinatieri, N.E	42	27	35	50	120
Blanton, Was 40	40	26	32	53	118
Carney, S.D	.31	29	36	53	118
Hollis, Jax	27	30	36	53	117
Anderson, Phi 40	40	25	29	46	115
Jacke, G.B	53	21	27	53	114
Peterson, Sea	27	28	34	54	111
Pelfrey, Cin	41	23	28	49	110
Elam, Den	46	21	28	51	109
Ford, Oak,	36	24	31	47	108

LEADING PASSERS

ATT	CMP	PCT	YDS	AVG GAIN	TD	PCT TD	LG	INT	PCT	RAT
S. Young, S.F	214	67.7	2410	7.63	14	4.4	52	6	1.9	97.2
Favre, G.B	325	59.9	3899	7.18	39	7.2	801	13	2.4	95.8
B. Johnson, Min 311	195	62.7	2258	7.26	17	5.5	821	10	3.2	89.4
Elway, Den	287	61.6	3328	7.14	26	5.6	51	14	3.0	89.2
Testaverde, Bal 549	325	59.2	4177	7.61	33	6.0	861	19	3.5	88.7
Marino, Mia 373	221	59.2	2795	7.49	17	4.6	741	9	2.4	87.8
Brunell, Jax 557	353	63.4	4367	7.84	19	3.4	62	-20	3.6	84.0
Bledsoe, N.E. 623	373	59.9	4086	6.56	27	4.3	841	15	2.4	83.7
Hostetler, Oak:	242	60.2	2548	6.34	23	5.7	621	14	3.5	83.2
Detmer, Phi 401	238	59.4	2911	7.25	15	3.7	42	13	32	80.8
Blake, Cin 549	308	56.1	3624	6.60	24	4.4	611	14	2.6	80.3
Aikman, Dal 465	296	63.7	3126	6.72	12	2.6	61	13	2.8	80.1
Chandler, Hou	184	57.5	2099	6.56	16	5.0	63t	11	3.4	79.7
Collins, Car 364	204	56.0	2454	6.74	14	3.8	55	9	2.5	79.4
Frerotte, Was 470	270	57.4	3453	7.35	12	2.6	521	11	2.3	79.3
Humphries, S.D416	232	55.8	2670	6.42	18	43	631	13	31	76.7
Krieg. Chi	226	59.9	2278	6.04	14	37	531	12	3.2	76.3
Harbaugh, Ind 405	232	57.3	2630	6.49	13	37	51	11	27	76.3
K Graham, Ariz 274	146	53.3	1624	5.93	12	4.4	69	7	2.6	75.1
Mitchell, Det 437	253	57.9	2917	6.68	17	3.9	62t	17	3.9	74.9

LEAGUE INFORMATION

(1996 NFL Statistics - cont'd)

LEADERS IN RECEPTIONS TD LG PLAYER REC YDS AVG 108 11.6 39 8 1254 RICE S.F. 9 1296 12.2 501 11.8 611 12 Pickens, Cin. 100 1180 7.7 39 7 766 1163 12.1 431 10 10.9 44 5 1021 1132 12.6 37t 6 9 12.3 42t 1104 1195 13.6 42 11 Martin, S.D. 85 McCardell, Jax 85 Bruce, St.L 84 1171 13.8 55 14 3 13.3 52 1129 7 1338 15.9 70 Chrebet, NY-J 84 Smith, Jax 83 909 10.8 44 3 7 62 1244 15.0 Conway, Chi 81 Sharpe, Den. 80 Jackson, Bal 76 7 1049 13.0 58t 51 1062 13.3 15.8 86t 14 1201 53 6 921 12.3 8 918 36 12.4 18.3 821 7 1320 38 6 739 10.3

LEADERS IN RECEIVING YARDS

PLAYER YDS	REC	AVG	LG	TD
Bruce, St.L	3 84	15.9	70	7
Reed, Min		18.3	82t	7
Moore, Det		12.2	50t	9
Rice, S.F		11.6	39	8
Smith, Jax		15.0	62	7
Jackson, Bal		15.8	861	14
Fryar, Phi		13.6	42	11
Pickens, Cin 1180		11.8	611	12
Martin, S.D		13.8	55	14
Carter, Min		12.1	43t	10
Glenn, N.E		12.6	37t	6
McCardell, Jax 112		13.3	52	3
T. Brown, Oak		12.3	421	9
Alexander, Bal		17.7	64t	9
Sharpe, Den		13.3	51	10
Conway, Chi	9 81	13.0	581	7
Reed, Buf	6 66	15.7	671	6
Perriman, Det	1 94	10.9	44	5
R. Moore, Ariz		17.5	69	4
Ellard, Was	1	19.5	51	2

LEADING RUSHERS

PLAYER	ATT	YDS	AVG	LG	TD
Sanders, Det	307	1553	5.1	54t	11
Davis Den.	345	1538	4.5	711	13
Bettis, Pit.		1431	4.5	50t	11
Watters, Phi		1411	4.0	56t	13
George, Hou		1368	4.1	76	8
Allen, Was.		1353	3.9	49t	21
Murrell, NY-J		1249	4.1	78	6
E. Smith, Dal		1204	3.7	42	12
Martin, N.E.		1152	3.6	57	14
Johnson, Car		1120	3.7	29	6
Abdul-Jabbar, Mia.		1116	3.6	29	11
Anderson, All	232	1055	4.5	32t	5
Thomas, But.		1033	3.7	36	8
Bennett, G.B.		899	4.0	23	2
Kaufman, Oak	. 150	874	5.8	77	1
Warren, Sea		855	4.2	51	5
Hearst, Cin		847	3.8	24	0
Allen K.C.	10.00	830	4.0	35	9

- 314 -

LEADERS IN TOTAL YARDS FROM SCRIMMAGE

PLAYER	TOTAL	RUSHING	RECEIVING
Watters, Phi.		1411	444
Davis, Den		1538	310
Sanders, Det	1700	1553	147
Bettis, Pit		1431	122
George, Hou		1368	182
Allen, Was	1547	1353	194
Anderson, All.	1528	1055	473
Martin, N.E.	1485	1152	333
E. Smith, Dat	1453	1204	249
E. Smith, Dal Bruce, St.L	1342	4	1338
Rice, S.F.	1331	77	1254
Rice, S.F. Murrell, NY-J	1330	1249	81
Reed, Min.	1320	0	1320
Johnson, Car.	1312	1120	192
Moore, Del.	1295	0	1296
Thomas, Buf	1287	1033	254
Abdul-Jabbar, Mia.	1255	1116	139
Smith, Jax		0	1244
Jackson, Bal.		0	1201
Centers, Ariz	1191	425	766
Fryar, Phi		-4	1195

LEADING PUNTERS

						OPP	RET	IN	NET
NO	YDS	LG	AVG	TB	BLK	RET	YDS	20	AVG
Kidd, Mia	3611	63	46.3	11	0	48	368	26	38.8
Gardocki, Ind	3105	61	45,7	2	0	38	413	23	39.0
Bennett, S.D	3967	66	45.6	6	0	51	612	23	37.2
L. Johnson, Cin 80	3630	67	45.4	17	1	38	502	16	34.4
Turk, Was	3386	63	45.1	11	0	34	224	24	39.2
Landeta, St.L	3491	70	44.8	9	0	41	495	23	36.1
Sauerbrun, Chi	3491	72	44.8	12	0	42	527	15	34.9
Hansen, NY-J	3293	69	44.5	8	0	40	429	13	36.5
Roby, Hou	2973	68	44.4	7	1	31	251	25	38.0
Tuten, Sea	3746	66	44.1	7	1	52	640	20	34.5
Thompson, S.F	3217	65	44.1	6	2	36	235	20	38.2
Montgomery, Bal	2980	67	43.8	5	1	27	273	23	37.8
Feagles, Ariz76	3328	68	43.8	6	1	37	403	23	36.4
Royals, Det69	3020	60	43.8	8	1	42	519	11	33.4
Barker, Jax69	3016	62	43.7	8	0	44	400	16	35.6

PUNT RETURN LEADERS

PLAYER	RET	YDS	AVG	LG	TD
Howard, G.B.	58.	875	15.1	92t	3
Da. Gordon, S.D.	36	537	14.9	811	1
Kennison, St.L	29	423	14.6	78t	2
R. Smith, Den	23	283	12.3	.36	Ó
Kinchen, Den.	26	300	11.5	40	õ
Oliver, Car	52	598	11.5	84t	Ť
Meggett, N.E.	52	588	11.3	60t	1
Mitchell, Was.	23	258	11.Z	71	0
Metcall, Atl.	27	296	11.0	39	0
Hudson, Jax	32	348	10.9	60	0

KICKOFF RETURN LEADERS

PLAYER	RET	YDS	AVG	LG	TD
Bates, Car.	33	998	30.2	93t	1
Walker, Dal.	27	779	28.9	89	0
Vanover, K.C.		854	25.9	971	1
Hughes, N.O.	70	1791	25.6	58	0
Milburn, Det.	64	1627	25.4	65	0
Gray, Hou	50	1224	24.5	88	0
Hebron, Den.	45	1099	24.4	59	0
Spikes, Mia	28	681	24.3	59	0
Bailey, Ind.	43	1041	24.2	951	1
Witherspoon, Phi	53	1271	24.0	971	2
and the second		215		1.11	1.0

- 315 -

(1996 NFL Statistics - cont'd)

PLAYER	INT	YDS	LG	TD
Lyle, St.L		152	68	0
Braxton, Den.		128	69t	1
Ambrose, Cin.	8	63	31t	1
Buckley, Mia.		164	911	1
Woodson, Pit.		121	431	1
E. Robinson, G.B.		107	39	0
Pope, S.F.	6	98	551	1
Williams, Anz		89	65t	1
Collins, K.C.		45	23	0
Woolford, Chi.		37	28t	1

INTERCEPTION LEADERS

LEADERS IN SACKS

PLAYER	SACKS
K. Greene, Car.	
Lathon, Car.	
McCrary, Sea.	
B. Smith, Buf.	
Brown, Pit.	13.0
W. Fuller, Phi.	13.0
Sinclair, Sea	13.0
Thomas, K.C.	
A. Williams, Den.	
Rice, Ariz	

TEAM STATISTICS

TAKE-AWAYS, GIVE-AWAYS

Т	AKE-A	WAYS	G	IVE-A	WAYS		
TEAM INT	FUM	TOTAL	INT	FUM	TOTAL		DIFF
Cincinnati 34	10	44	16	9	25	-	+19
Green Bay	13	39	13	11	24	=	+15
Carolina	16	38	11	14	25	=	+13
Miami	16	36	11	13	24	-	+12
Washington	.9	30	11	7	18	-	+12
San Francisco	14	34	16	8	24	-	+10
New England	11	34	15	12	27	-	+7
Pittsburgh	17	40	19	14	33	-	+7
Dallas	14	33	14	15	29	-	+4
San Diego	14	36	21	11	32	-	+4
Kansas City 17	10	27	14	10	24	-	+3
Minnesota	13	35	19	13	32	-	+3
Seattle	18	32	17	12	29	=	+3
Chicago	11	28	18	9	27	=	+1
New York Giants 22	13	35	21	13	34	+	+1
Denver	9	32	17	15	32	=	0
Indianapolis 13	10	23	11	13	24		- 1
Philadelphia 19	12	31	18	14	32	÷	-1
Jacksonville	14	27	20	10	30	=	-3
Houston 12	14	26	15	15	30	+	>4
Oakland	- 9	26	19	12	31	-	-5
St. Louis	13	-39	23	21	44	-	-5
Tampa Bay 17	12	29	20	14	34	-	-5
Detroit 11	8	19	21	5	26	-	-7
Buffalo	14	28	24	13	37	-	-9
Arizona11	14	25	21	14	35	-	-10
Baltimore15	7	22	20	13	33	~	-11
New Orleans12	10	22	17	20	37	-	-15
Atlanta 6	17	23	30	11	41	\sim	-18
New York Jets 11	15	26	30	16	-46	-	-20
NFL TOTALS 542	377	919	542	377	919	=	0

INSIDE 20-YARD LINE / OFFENSE

TEAM	POSSESSIONS	POINTS	TD	FG	TD PCT
Miami		251	31	12	62.0
Detroit		203	26	7	61.9
Denver		280	34	14	60.7
Baltimore		276	33	15	60.0
Kansas City		241	29	13	59.2
Green Bay		299	36	16	59.0
		250	30	14	56.6
Cincinnati		276	31	19	56.4
Washington		268	29	22	55.8
New England		303	35	20	55.6
	44	191	24	9	54.5
		236	27	16	51.9
		253	29	17	50.9
New York Jets	46	204	23	15	.50.0
		216	23	18	48.9
		149	16	13	48.5
St. Louis		177	18	17	46.2
		204	22	17	45.8
		232	24	21	45.3
Houston		213	21	22	44.7
		261	28	22	44.4
Pittsburgh		217	23	18	44.2
	45	188	19	18	42.2
Dallas		234	23	24	41.8
		250	24	27	41.4
		233	24	21	41.4
		185	19	18	41.3
		187	18	20	39.1
		169	17	17	37.8
	11s	140	12	19	34.3

INSIDE 20-YARD LINE / DEFENSE

TEAM	POSSESSIONS	POINTS	TD	FG	TD PCT
Dallas		162	15	20	35.7
		169	17	17	37.0
San Francisco		194	17	24	37.0
	52	212	21	21	40.4
Green Bay		121	13	10	40.6
Carolina		141	16	10	41.0
New Orleans		243	23	27	41.8
		211	22	18	42.3
Kansas City		191	21	15	44.7
		304	30	32	44.8
		185	20	15	45.5
		273	28	26	45.9
		232	26	17	47.3
Denver		199	22	15	48.9
		203	22	17	48.9
		237	25	21	49.0
		246	27	19	50.0
		211	23	17	52.3
		187	21	14	52.5
		257	29	19	54.7
		287	34	17	55.7
	s	201	24	11	55.8
and a second second		317	39	15	56.5
		331	38	20	56.7
	40	193	23	11	57.5
		282	32	19	58.2
		247	29	15	59.2
		284	34	16	59.6
		211	26	10	60.5
	51	255	31	13	60.8

LEAGUE INFORMATION

- 317

BENGALS RADIO NETWORK



PETE ARBOGAST



DAVE LAPHAM



BRUCE KOZERSKI

Pete Arbogast and Dave Lapham team up on the Bengals Radio Network for the first time in 1997 under the banner of the team's new radio flagship stations — WBOB-AM (All Sports 1160) and WUBE-FM (105.1).

Arbogasl, a five-time winner of the California Associated Press "Best Play-by-Play" award, was named the new voice of the Bengals on March 4. He was the voice of University of Southern California football and basketball from 1988-95, as well as the NBA Los Angeles Clippers from 1984-89. Arbogast was also the 1996 winner of the "Golden Mike" award while serving as the sports director and morning news anchor at KNNZ/ KNNS in Los Angeles.

Lapham, a former Bengals offensive lineman (1974-83), has been radio analyst for Bengals games since 1986. Rated highly for his ability to give listeners a football insider's perspective, he was color analyst for SEC and Big-Eight football for Prime Sports Network from 1990-95, and has been the color commentator for the national Big-12 football game of the week for Fox Sports Net since 1996. He also serves as a sports analyst for WCPO-TV (Channel 9) in Cincinnati.

Bengals radio broadcasts will feature a regular sideline reporter for the first time this season. Bruce Kozerski, a former Bengals offensive lineman (1984-95) will handle the duty. Kozerski also does regular Bengals reports for WUBE-FM.

At press time, there were 40 stations on the Bengals Radio Network:

- 318 --

	OHIO		
City	Station	Freq.	Ci
Bellevue	WNRR-FM	92.1	Ŵ
Bryan	WBNO-FM	100.9	
Canton	WCER-AM		
Celina			
	WCSM-FM		Ci
Chillicothe	WCHI-AM	1350	Da
	WBOB-AM .		Fr
	WUBE-FM	105.1	Le
Cleveland	WKNR-AM	1220	Lo
	WTVN-AM		0
Dayton	WONE-AM		
	WTUE-FM	104.7	W
Findlay	WFIN-AM WIRO-AM	1330	
Ironton	WIRO-AM	1230	
Kenton	WKTN-FM		
Lima	WIMA-AM	1150	C
Mansfield	WMAN-AM	1420	H
Marietta	WMOA-AM	1490	
Marion		1490	K
	WMRN-FM	106.9	M
Massillon	WTIG-AM		
	WJAW-FM		
Middleport	WMPO-AM	1390	
	WMPO-FM		
Norwalk	WLKR-FM		
	WVAC-AM	1510	
Portsmouth	WIOI-AM	1010	
Zanesville	WHIZ-AM	1240	

151	n	18	51	
IN	u	IA	N	A
	-			

City	Station	Freq.
Winchester	WZZY-FM	

KENTUCKY

City	Station	Freq.
Dariville	WHIR-AM	1230
Frankfort	WFKY-AM	1490
Lexington	WLAP-AM	630
Louisville	WWKY-AM	790
Owensboro	WVJS-AM	1420
	WOMI-AM	1490
Whitley City _	WHAY-FM	105.9

WEST VIRGINIA

City :	Station	Freq.
Huntington	WHRD-AM	1470
	WTCR-FM	103.3
Kenova	WTCR-AM	
Miltón	WZZW-AM	1600

LIST SUBJECT TO CHANGE

BENGALS PRESEASON TELEVISION



GEORGE

MUNOZ

SAM

SOLOMON

Anthony Munoz and Sam Wyche, two of the biggest names in Bengals history, will join play-by-play voice George Vogel in the broadcast booth for this season's Bengals preseason television package.

Rights for the team's four preseason games return this season to WLWT-TV (Channel 5), the NBC network affiliate in Cincinnati. WLWT was the first preseason flagship in 1968, and held those rights through 1987.

Other stations on the preseason network will be WDTN-TV (Channel 2) in Dayton, Ohio, and WLEX-TV (Channel 18) in Lexington, Ky.

Vogel, sports director and main sports anchor for WLWT, is in his 15th year at the station. He's a native of Georgetown, Ohio, and a graduate of the University of Cincinnati.

Munoz starred for the Bengals for 13 seasons (1980-92), and is regarded by many experts as the best offensive tackle in NFL history. He is in his first year of eligibility for election to the Pro Football Hall of Fame, with voting results due in January. He is a former NFL analyst for Fox Network TV.

Wyche was Bengals head coach from 1984-91, guiding the team to Super Bowl XXIII after the 1988 season. He was Tampa Bay Bucs head coach from 1992-95, and joined NBC Sports in 1996 as a game analyst on the network's NFL telecasts. Beginning this season, Wyche will move into the NBC studio as an analyst for the network's NFL on NBC pre-game show. Due to prior commitments, Wyche will work only Games 2 and 4 of the Bengals' preseason schedule.

This year's preseason telecasts also will feature sideline reporting by Solomon Wilcots, reporter and weekend anchor for WLWT. Wilcots, who has worked at Channel 5 since 1994, was a Bengals defensive back from 1987-90 and the starting free safety on Wyche's Super Bowl XXIII team.

NO TDs; NO PROBLEM

Three times in their history, the Bengals have won without scoring a touchdown:

 On Sept. 24, 1972, Horst Muhlmann's five field goals (41, 32, 20, 32, 34) fueled a 15–10 victory over Pittsburgh at Riverfront Stadium (now Cinergy Field).

 On Oct. 21, 1994, Jim Breech kicked four field goals (24, 23, 25, 33) for all the points in a 12-9 victory over Cleveland at Riverfront.

 On Nov. 6, 1994, the Bengals won their only road game without a TD. Cincinnati used Doug Pelfrey's club-record six field goals (36, 44, 36, 47, 28, 26) plus a safety by Alfred Williams to post a 20-17 overtime victory at Seattle.

MEDIA INFORMATION

Cincinnati Bengals One Bengals Drive Cincinnati, Ohio 45204 (513) 621-3550 FAX: (513) 621-3570

Training Camp (July 17-Aug. 16)

Georgetown (Ky.) College Switchboard: (502) 863-7088 Media Room: (502) 868-6351 Media Room FAX: (502) 868-6325

Jack Brennan

Public Relations Director Night: (513) 471-0387 Home: (513) 528-3884

Patrick J. Combs

Assistant Public Relations Director Night: (513) 471-0452, ext. 218 Home: (513) 631-2599

Inky Studley

Public Relations Assistant Night: (513) 471-0452, ext. 119

- GAME DAYS -

CREDENTIALS FOR HOME GAMES: All credential requests should be made in writing on letterhead by the media organization's manager — the sports editor of a newspaper, to example, or the sports director of a TV or radio station. Place all requests to the attention of Jack Brennan, Bengals public relations director. Submit all season-long credential requests oy mail or fax by July 31. All per-game requests stroutd be taxed by 5 p.m. on the Monday oreceding a Friday. Saturday or Sunday game, and by 5 p.m. on the Friday preceding a Thursday game. Please specify the types of credentials required — reporter, photographer or otherwise — and note whether locker room access is necessary. Also note whether you wish to have the credentials mailed or left at Press Will-Call. Credentials will not be issued to persons managing Internet sites, unless those sites are represented by an accredited media outlet or an accredited Internet service. Contact the Bengals' public relations department or the league office for information. Scouts from other NFL teams should contact the Bengals' public relations department for information regarding credential request will be granted.

PRESS WILL-CALL/MEDIA ENTRANCE: Press Will Call and the media entrance at Cinergy Field is located on the south side of the stadium (the river side) next to Gate 9.

PRESS BOX: To leach the press hox, take the elevator just inside the media entrance to Level 5. Turn right out of the elevator and walk approximately 75 yards. The football press box entrance will be on the right. Food, soft drinks and coffee are available to the media before the game and during halfime.

TELEPHONES IN PRESS BOX: To atrange for telephone lines and/or telephones in the press box, fax your request on letterhead to Karen Howard of Cincinnati Bell Telephone (FAX 513-621-0908, phone 513-565-7178) by 5 p.m. on the Tuesday before a Friday, Saturday or Sunday game, and by 5 p.m. on the Friday preceding a Thursday game.

POSTGAME INTERVIEWS/LOCKER ROOM ACCESS: For media with locker room access, the locker rooms will be open for interviews with players and coaches within 12 minutes after the conclusion of the game. The Bengais locker room has a separate interview room for the head coach's conference, with two mult boxes for television and radio reporters /V/radio media can access the interview room to set up equipment and conduct sound checks during a 15-minute window from 45 minutes prior to kickoff to 30 minutes prior to kickoff.

CREDENTIALS FOR AWAY GAMES: Bengals media who wish to request credentials for away games should fax those requests to the attention of Jack Brennan, Bengals public relations director, by 5 p.m. at least 10 days before the game. Media from outside the Greater Cincinnati region should submit requests to the home team.

HOTEL ACCOMMODATIONS FOR AWAY GAMES: To arrange hotel accommodationsthrough the team for away games, fax your request on letterhead to Bengals business manager Bill Connelly no later than 5 p.m. on the Tuesday before a Friday, Saturday (ir Sunday game, and by 5 p.m. on the Friday before a Thursday game. Please note the types of accommodations required.

- DURING THE WEEK -

MEDIA ROOM: The Bengals have a workroom at the team's Spinney Field practice facility that is available for media use during business hours. Electrical outlets: a telephone and reference materials are provided.

PRACTICES: All practices are open to the media. Call the Bengals' public relations tepartment for practice times. Reporters are asked to stand at least eight yards behind the sidelines. Television stations and visiting networks may only film the individual warm-up dnills during the first 15 minutes of practice.

HEAD COACH INTERVIEWS: Head coach Broce Costet is available for interviews in a presa conference setting at scheduled times during the week. Call the Bengals' public relations department for times. A mult box is available for felevision and radio reporters.

LOCKER ROOM/PLAYER INTERVIEWS: The leam's locker room at the Spinney Field practice facility is open to the media at scheduled times during the week. Call the Bengals public relations department for times. Media can approach all players in the locker room for interviews during those times.

TV INTERVIEW ROOM: An Interview room for visiting talevision networks is available upon request. The room has electrical outlets for lighting. Background materials are not provided — 320 —

Cinergy Field Seating Diagram



Cinergy Field seats 60,389 in its full football configuration. During dual-use periods with baseball, the stadium seats 56,750 for football.

Stadium seating is on four levels, which are easily distinguished by seat color. Seating distribution, by levels, in the full football configuration:

TOTAL	60,389
Red Level	29,483
Yellow Level	
Green Level	
Blue Level	
	Seals

TICKET PRICES

Loge Reserved (red level)	\$31.00
Field (blue level)	\$35.00
Stadium Club (yellow level)	\$37.00
Plaza (green level)	\$39.00
Loge Box (red level)	\$39.00
Club (yellow level)	\$43.00

Bengals tickets are available from 9 a.m. until 5 p.m., Monday through Friday, at the club's Cinergy Field office. The ticket office phone number is (513) 621-3550. The ticket office mailing address is 200 Cinergy Field, Cincinnati, OH 45202. Tickets are also available through any TicketMaster outlet. TicketMaster phones: (513) 749-4949 in Greater Cincinnati or (800) 529-5353 outside Cincinnati.

